
Virginia

January 2025 thru May 2025 Filings (Compared to January 2024 thru May 2024)



Filings by Division & Code

Division	Case Type Description	Code	Summary	Change	% Change	Absolute Change
riminal	Misdemeanor	M	71,356	▼	-4.7%	-3,55
IIIIIIII	Felony	F	33,785	▼	-5.2%	-1,858
	Capias	CA	10,648	▼	-4.8%	-53
	Show Cause	SC	5,758	A	+2.7%	+150
	Civil Violation	CV	2,972	▼	-7.5%	-242
	Restricted Operators License	RL	62	A	+47.6%	+20
	Motion	MO	49	▼	-31.9%	-23
	Total	•	124,630	▼	-4.6%	-6,039
Traffic	Infraction	I	446,720	A	+0.8%	+3,732
Hailic	Misdemeanor	M	104,190	▼	-1.1%	-1,137
	Capias	CA	3,726	▼	-5.7%	-225
	Show Cause	SC	2,715	▼	-15.3%	-491
	Civil Violation	CV	2,237	A	+20.9%	+386
	Felony	F	1,661	▼	-4.3%	-74
	Other	0	1,540	▼	-7.9%	-133
	Motion	MO	157	V	-18.7%	-36
	Restricted Operators License	RL	78	▼	-68.3%	-168
	Total		563,024	<u> </u>	0.3%	+1,854
Civil	Warrant in Debt	WD	128,000	A	+28.5%	+28,395
Civil	Garnishment	GA	79,552	_	+13.0%	+9,175
	Unlawful Detainer	UD	37,053	_	-36.5%	-21,290
	Other	ОТ	8,192	. ·	-1.8%	-15
	Admin License	AL	4,992	<u>.</u>	-5.4%	-284
	Preliminary Protective Order	PP	4,882	<u> </u>	-2.1%	-104
	Protective Order	PO	3,833	À	+1.4%	+52
	Show Cause	SC	3,306		+19.4%	+537
	Motion for Judgment	MJ	3,152	1	+14.8%	+406
	Detinue	DT	2,521	Ţ	-14.4%	-423
	Interrogatory	IN		X	+1.9%	+47
	Abstract	AJ	2,484		+6.8%	+155
			2,445			
	Impoundment	IM	1,554	<u> </u>	-6.3% -11.2%	-104
	Bond Forfeiture	BF	1,393			-176
	Zoning Violation	ZO	591	V	-10.5%	-69
	Tenants Assertion	TA	449	<u> </u>	+18.2%	+69
	Overweight	ОС	278		+11.6%	+29
	Counterclaim	CC	261	.	-9.4%	-27
	Capias	CA	131	_	+20.2%	+22
	Petition-Restore Arms	PR	94	▼	-6.0%	-(
	Motor Carrier	MC	90	A	+13.9%	+11
	Interrogatory-Not	IC	67	A	+6.3%	+4
	Restricted Operators License	RL	24	A	+20.0%	+4
	Third Party Claim	TH	16	▼	-11.1%	-2
	Crossclaim	CR	4	▼	-55.6%	-5
	Petition to Require Blood Test	ВТ	3	▼	-25.0%	-1
	Mechanic's Lien	ML	2	▼	-50.0%	-2
	Emergency Substantial Risk Order	SR	1	\leftrightarrow		-
	Attachment	AT	0	▼	-100.0%	-1
	Detinue Seizure	DZ	0	▼	-100.0%	-4
	Distress Seizure	DS	0	▼	-100.0%	-1
	Total		285,370	A	6.0%	+16,256

^{*} Compared to same time period as previous year

^{**} Case Type Categories are defined in the 2017 Virginia Judicial Workload Assessment

Virginia

January 2025 thru May 2025 Filings (Compared to January 2024 thru May 2024)

GRAND TOTAL

			Summary	Change	% Change	Absolute Change
Civil	Mental Commitment	MC	9,221	A	+0.7%	+68
Commitments	Temporary Detention Order	TD	6,946	A	+0.3%	+21
Committeetts	Emergency Custody Order	EC	3,075	▼	-6.1%	-201
	Other	OT	1,829	A	+0.4%	+7
	Medical Emergency Temporary Detention Order	MT	197	A	+27.1%	+42
	Petition	PT	131	A	+5.6%	+7
	Medical Emergency Custody Order	ME	8	\leftrightarrow		
	Total		21,407	▼	-0.3%	-56
	GRAND TOTAL		994,431	A	1.2%	+12,015
Filings by Major C Category			Summary	Change	% Change	Absolute Change
			35,446	▼	-5.2%	-1,932
Felony				· ·		
Garnishment			82,036	_	+12.7%	+9,222
General Civil			135,038	▼	+26.5%	+28,301
Infraction/Civil \	/iolation		453,837	A	+0.8%	+3,783
Involuntary Civil	Commitments		1,960	A	+0.7%	+14
Landlord /Tenar	nt		37,502	▼	-36.1%	-21,221
Misdemeanor			176,301	▼	-2.7%	-4,901
New to Workloa	ad Study		1	\Leftrightarrow		0
Other	•		63,595	▼	-1.9%	-1,199
Protective Orde	rs		8,715	▼	-0.6%	-52

994,431

1.2%

 $[\]ensuremath{^{*}}$ Compared to same time period as previous year

^{**} Case Type Categories are defined in the 2017 Virginia Judicial Workload Assessment

Chesapeake
District: 1 FIPS: 550

January 2025 thru May 2025 Filings (Compared to January 2024 thru May 2024)

2025 Overall GRAND TOTAL Distribution of Caseload Change* Percentage (%) of Caseload 2025 2024 12.3% +2,958 10% 10.4% Criminal -3.9% **▼** Criminal 2,530 -104 24,436 41% 40.8% 9,963 40.6% ▲ +2,87933.0% Civil Civil 11,466 47% 1.0% ▲ +113 52.9% 46.9% 2025 **Civil Commitments** 2% 2024 477 17.2% +70 **Civil Commitments** 1.9% 2.0% **GRAND TOTAL** 24,436 100% +2,958 13.8% **GRAND TOTAL** 100% 100%

Filings by Division & Code

Division	Case Type Description	Code	Summary	Change	% Change	Absolute Change
Criminal	Misdemeanor	M	1,252	▼	-9.3%	-128
Criminai	Felony	F	909	▼	-2.9%	-27
	Capias	CA	275	A	+10.9%	+27
	Show Cause	SC	57	A	+16.3%	+8
	Civil Violation	CV	37	A	+76.2%	+16
	Total		2,530	▼	-3.9%	-104
Traffic	Infraction	I	7,062	A	+61.0%	+2,676
Haine	Misdemeanor	M	2,362	A	+28.8%	+528
	Capias	CA	211	A	+16.6%	+30
	Civil Violation	CV	196	▼	-60.3%	-298
	Felony	F	64	▼	-15.8%	-12
	Show Cause	SC	54	A	+35.0%	+14
	Other	0	14	▼	-80.8%	-59
	Total		9,963	A	40.6%	+2,879
Civil	Warrant in Debt	WD	4,691	A	+0.9%	+42
CIVII	Garnishment	GA	4,372	A	+21.4%	+771
	Unlawful Detainer	UD	1,071	▼	-38.3%	-666
	Zoning Violation	ZO	217	▼	-9.6%	-23
	Show Cause	SC	216	A	+66.2%	+86
	Other	OT	159	A	-22.8%	-47
	Preliminary Protective Order	PP	155	▼	-8.8%	-15
	Protective Order	PO	126	▼	-14.3%	-21
	Admin License	AL	104	▼	-25.7%	-36
	Interrogatory	IN	80	A	+42.9%	+24
	Abstract	AJ	77	A	+20.3%	+13
	Detinue	DT	51	▼	-21.5%	-14
	Motion for Judgment	MJ	36	\leftrightarrow		-
	Bond Forfeiture	BF	35	▼	-32.7%	-17
	Impoundment	IM	24	▼	-4.0%	-1
	Overweight	OC	17	\leftrightarrow		_
	Tenants Assertion	TA	15	A	+66.7%	+6
	Counterclaim	CC	14	<u> </u>	+366.7%	+11
	Capias	CA	4	A	+300.0%	+3
	Petition-Restore Arms	PR	2	▼	-33.3%	-1
	Crossclaim	CR	0	· · · · · · · · · · · · · · · · · · ·	-100.0%	-1
	Third Party Claim	TH	Õ	· •	-100.0%	-1
	Total		11,466	A	1.0%	+113
Civil	Temporary Detention Order	TD	174	A	+14.5%	+22
	Francisco de Cueta de Oudan	EC	159	A	+16.1%	+22
Commitments	Mental Commitment	MC	137	A	+26.9%	+29
	Other	OT	6	\leftrightarrow		_
	Medical Emergency Temporary Detention Order	MT	1	▼	-66.7%	-2
	Petition	PT	0	▼	-100.0%	-1
	Total		477	A	17.2%	+70
	GRAND TOTAL		24,436	A	13.8%	+2,958

^{*} Compared to same time period as previous year

^{**} Case Type Categories are defined in the 2017 Virginia Judicial Workload Assessment

January 2025 thru May 2025 Filings (Compared to January 2024 thru May 2024)

ChesapeakeDistrict: 1 FIPS: 550

Filings by Major Case Category**				
Category	Summary	Change	% Change	Absolute Change
Felony	973	▼	-3.9%	-39
Garnishment	4,452	A	+21.7%	+795
General Civil	4,796	▼	+0.7%	+32
Infraction/Civil Violation	7,326	▼	+46.8%	+2,335
Involuntary Civil Commitments	6	▼	-14.3%	-1
Landlord /Tenant	1,086	A	-37.8%	-660
Misdemeanor	3,831	A	+10.9%	+377
Other	1,685	A	+10.1%	+155
Protective Orders	281	▼	-11.4%	-36
GRAND TOTAL	24,436	A	13.8%	+2,958

^{*} Compared to same time period as previous year

^{**} Case Type Categories are defined in the 2017 Virginia Judicial Workload Assessment

January 2025 thru May 2025 Filings (Compared to January 2024 thru May 2024)

Virginia Beach

District: 2 FIPS: 810

2025 Overall GRAND TOTAL	Distribution of Caseloa	d		Chang	e*	Percentage (%) of Caselo	Percentage (%) of Caseload	
52,372 ^{-1,286}	Criminal Traffic	5,684 21.313	11% 41%	-3.0% ▼ -4.7% ▼	-175 -1,059	Criminal Traffic	<u>2024</u> 10.9% 41.7%	2025 10.9% 40.7%
2025	Civil Commitments	24,603	47% 1%	-0.2% ▼ 0.1% ▲	-53 +1	Civil Commitments	46.0% 1.4%	47.0% 1.5%
2024	GRAND TOTAL	52,372	100%	-2.4% V	-1,286	GRAND TOTAL	100%	100%

Filings by Division & Code

Division	Case Type Description	Code	Summary	Change	% Change	Absolute Change
Criminal	Misdemeanor	M	3,262	▼	-5.1%	-176
Cilililiai	Felony	F	1,671	A	+2.9%	+47
	Capias	CA	419	A	+1.2%	+5
	Civil Violation	CV	216	▼	-26.5%	-78
	Show Cause	SC	116	A	+30.3%	+27
	Total		5,684	▼	-3.0%	-175
Traffic	Infraction	I	15,786	▼	-1.7%	-279
Hailic	Misdemeanor	M	4,838	▼	-11.3%	-615
	Capias	CA	421	▼	-14.9%	-74
	Show Cause	SC	172	▼	-10.9%	-21
	Other	0	84	▼	-45.5%	-70
	Civil Violation	CV	11	A	+22.2%	+2
	Restricted Operators License	RL	1	▼	-66.7%	-2
	Total		21,313	▼	-4.7%	-1,059
Civil	Garnishment	GA	9,814	A	+7.2%	+660
CIVII	Warrant in Debt	WD	8,322	A	+15.8%	+1,134
	Unlawful Detainer	UD	2,441	▼	-44.1%	-1,925
	Motion for Judgment	MJ	932	▼	-0.9%	-8
	Abstract	AJ	668	A	+17.8%	+101
	Admin License	AL	407	▼	-18.4%	-92
	Other	OT	358	▼	-2.7%	-10
	Show Cause	SC	324	▼	-0.6%	-2
	Preliminary Protective Order	PP	285	A	+2.2%	+6
	Interrogatory	IN	276	A	+40.1%	+79
	Protective Order	PO	267	A	+11.3%	+27
	Bond Forfeiture	BF	192	▼	-7.7%	-16
	Detinue	DT	169	▼	-5.6%	-10
	Tenants Assertion	TA	43	A	+34.4%	+11
	Impoundment	IM	42	▼	-20.8%	-11
	Counterclaim	CC	24	A	+14.3%	+3
	Overweight	OC	20	V	-9.1%	-2
	Capias	CA	14		+100.0%	+7
	Petition-Restore Arms	PR	4	▼	-20.0%	-1
	Restricted Operators License	RL	1		100.00/	-
	Crossclaim	CR	0		-100.0%	-1
	Third Party Claim	TH	0		-100.0%	-3
	Total		24,603	▼	-0.2%	-53
Civil	Mental Commitment	MC	475	<u> </u>	+3.7%	+17
Commitments	Temporary Detention Order	TD	212	V	-0.9%	-2
	Emergency Custody Order	EC	52		+67.7%	+21
	Other	ОТ	31	▼	-53.7%	-36
	Medical Emergency Temporary Detention Order	MT	<u>2</u>	_	+100.0%	+1
	Total		772	A	0.1%	+1
	GRAND TOTAL		52,372	▼	-2.4%	-1,286

^{*} Compared to same time period as previous year

^{**} Case Type Categories are defined in the 2017 Virginia Judicial Workload Assessment

January 2025 thru May 2025 Filings (Compared to January 2024 thru May 2024)

Virginia Beach
District: 2 FIPS: 810

Filings by Major Case Category**				
Category	Summary	Change	% Change	Absolute Change
Felony	1,671	A	+2.9%	+47
Garnishment	10,090	A	+7.9%	+739
General Civil	9,450	▼	+13.3%	+1,112
Infraction/Civil Violation	16,117	▼	-2.6%	-427
Involuntary Civil Commitments	31	▼	-53.7%	-36
Landlord /Tenant	2,484	▼	-43.5%	-1,914
Misdemeanor	8,102	▼	-8.9%	-793
Other	3,875	A	-1.2%	-47
Protective Orders	552	A	+6.4%	+33
GRAND TOTAL	52,372	▼	-2.4%	-1,286

^{*} Compared to same time period as previous year

^{**} Case Type Categories are defined in the 2017 Virginia Judicial Workload Assessment

Portsmouth

FIPS: 740

District: 3

January 2025 thru May 2025 Filings (Compared to January 2024 thru May 2024)

2025 Overall GRAND TOTAL Distribution of Caseload Change* Percentage (%) of Caseload 2024 13.5% 2025 +2,156 13% 13.1% 14,761 Criminal 13.6% ▲ Criminal 1,931 +231 52% 45.1% 51.6% 7,617 33.9% ▲ +1,927Civil Civil 4,923 33% 0.0% +2 39.0% 33.4% 2025 **Civil Commitments** 2% -1.4% **T** 2.0% 2024 290 **Civil Commitments** 2.3% -4 **GRAND TOTAL** 14,761 100% 17.1% ▲ +2,156 **GRAND TOTAL** 100% 100%

Filings by Division & Code

Criminal Felony M 1,147 ▲ +23.7% Felony F 492 ✓ -14,9% Capias CA 200 ▲ +43.9% Show Cause SC 50 ▲ +28.2% Civil Volation CV 41 ▲ +141.2% Restricted Operators License RL 1 ▲ -1 Restricted Operators License RL 1 ▲ -2 Traffic Infraction I 6,026 ▲ +23.7% Misdemeanor M 1,345 ♣ +118.0% Capias CA 118 ♣ +26.9% Show Cause SC 65 ▼ -36.3% Civil Violation CV 58 ♣ +5,700.0% Restricted Operators License RL 4 ▼ -33.3% Felony F 1 ▼ Total Total Total 7,617 Å Warrant in Debt WD 2,291 Å +54.1% Garnishment GA 988 Å +2.9%							
Critified Felony	Division	Case Type Description	Code	Summary	Change	% Change	Absolute Change
Critical Felony	Cuincinal	Misdemeanor	M	1.147	A	+23.7%	+220
Capias	Criminai	Felony	F		▼		-86
Show Cause SC 50 A +28.2%			CA		A	+43.9%	+61
Civil Violation CV			SC		A	+28.2%	+11
Restricted Operators License		Civil Violation	CV		A	+141.2%	+24
Traffic		Restricted Operators License	RL	1	A	-	+1
Misdemeanor		Total		1,931	A	13.6%	+231
Nisdefination Nister Nis	Traffic	Infraction	I		A		+1,156
Show Cause	Haine		M	1,345	A		+728
Civil Violation			CA		A		+25
Restricted Operators License Felony F 1 □					▼		-37
Felony F				58			+57
Total T,617		·		4	▼	-33.3%	-2
Civil Warrant in Debt Garnishment GA 988			F	1_			
Garnishment GA 988 A +2.9%							+1,927
Unlawful Detainer	Civil				A		+804
Other Preliminary Protective Order Preliminary Protective Order OT Preliminary Protective Order 218 Preliminary Protective Order Y -1.5% Protective Order Protective Order Protective Order PO 106 ▼ -1.5% Motion for Judgment MJ 44 A +120.0% Show Cause SC 41 SC 41 ▼ -25.5% Abstract AJ 40 W -18.4% Interrogatory IN 39 A +18.2% A +18.2% Admin License AL 30 A +42.9% A +29.6 Detinue DT 24 ▼ -29.4% Bond Forfeiture BF 6 A +100.0% A +20.0% Tenants Assertion TA 6 A +20.0% A +20.0% Counterclaim CC 2 ▼ -77.8% Total 2 A Overweight	CIVII	Garnishment					+28
Preliminary Protective Order PP 129 ▼ -1.5% Protective Order PO 106 ▼ -1.9% Motion for Judgment MJ 44 ▲ +120.0% Show Cause SC 41 ▼ -25.5% Abstract AJ 40 ▼ -18.4% Interrogatory IN 39 ▲ +18.2% Admin License AL 30 ▲ +42.9% Detinue DT 24 ▼ -29.4% Bond Forfeiture BF 6 ▲ +100.0% Tenants Assertion TA 6 ▲ +20.0% Counterclaim CC 2 ▼ -77.8% Impoundment IM 2 ▲ - Overweight OC 2 ▲ - Capias CA 0 ▼ -100.0% Petition-Restore Arms PR 0 ▼ -100.0% Petition-Restore Arms PR 0 ▼ -7.8% Mental Commitment MC 125 ▲ +12.6% Other OT <t< th=""><td></td><td></td><td></td><td></td><td></td><td></td><td>-796</td></t<>							-796
Protective Order			OT		▼		-34
Motion for Judgment MJ							-2
Show Cause							-2
Abstract Interrogatory Interro					_		+24
Interrogatory							-14
Admin License							-9
Detinue		3 ,					+6
Bond Forfeiture							+9
Tenants Assertion							-10
Counterclaim							+3
Impoundment					_		+1
Overweight Restricted Operators License RL Capias Petition-Restore Arms CA O V CA					▼	-77.8%	-7
Restricted Operators License RL 1 ▲					A	-	+2
Capias Petition-Restore Arms CA PR 0 ▼ -100.0% Total 4,923 ▲ 0.0% Civil Commitments Emergency Custody Order EC Properties EC Properties 153 Properties ▼ -7.8% Mental Commitment Other OT Properties MC Properties 125 Properties ▲ +12.6% Other Ottal 290 Properties ▼ -29.4%					A	-	+2
Petition-Restore Arms PR 0 ▼ -100.0% Total 4,923 ▲ 0.0% Civil Commitments Emergency Custody Order EC 153 ▼ -7.8% Mental Commitment Other MC 125 ▲ +12.6% Other OT 12 ▼ -29.4% Total 290 ▼ -1.4%				•	_	-	+1
Civil Commitments Emergency Custody Order EC 153 ▼ -7.8% Mental Commitment Other MC 125 ▲ +12.6% Other OT 12 ▼ -29.4% Total 290 ▼ -1.4%				_	•		-2
Civil Commitments Emergency Custody Order EC 153 ▼ -7.8% Mental Commitment Other MC 125 ▲ +12.6% Other OT 12 ▼ -29.4% Total 290 ▼ -1.4%			PR				-2
Commitments Mental Commitment Other MC 125 or 12 ▲ +12.6% or 12 Total 290 or -29.4%							+2
Other OT 12 ▼ -29.4% Total 290 ▼ -1.4%	Civil	3 , ,					-13
Total 12 ▼ -29.4% Total 290 ▼ -1.4%	Commitments						+14
			ОТ				-5
CRAND TOTAL 14 761		Total		290		-1.4%	-4
GRAND TOTAL 14,761 A 17.1%		GRAND TOTAL		14,761	A	17.1%	+2,156

Category	Summary	Change	% Change	Absolute Change
Felony	493	▼	-14.9%	-86
Garnishment	1,027	A	+3.4%	+34
General Civil	2,361	▼	+52.6%	+814

^{*} Compared to same time period as previous year

^{**} Case Type Categories are defined in the 2017 Virginia Judicial Workload Assessment

CPSS - GCMS CASELOAD STATISTICS OF THE GENERAL DISTRICT COUR
--

January 2025 thru May 2025 Filings (Compared to January 2024 thru May 2024)

PortsmouthDistrict: 3 FIPS: 740

GRAND TOTAL	14,761	A	17.1%	+2,156
Protective Orders	235	▼	-1.7%	-4
Other	1,048	A	+1.1%	+11
Misdemeanor	2,498	A	+61.2%	+948
Landlord /Tenant	960	▼	-45.3%	-795
Involuntary Civil Commitments	12	▼	-29.4%	-5
Infraction/Civil Violation	6,127	A	+25.3%	+1,239

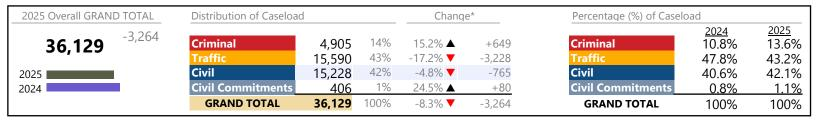
^{*} Compared to same time period as previous year

^{**} Case Type Categories are defined in the 2017 Virginia Judicial Workload Assessment

January 2025 thru May 2025 Filings (Compared to January 2024 thru May 2024)

District: 4 FIPS: 710

Norfolk



Filings by Division & Code

Division	Case Type Description	Code	Summary	Change	% Change	Absolute Change
Criminal	Misdemeanor	M	3,310	A	+17.3%	+488
Criminal	Felony	F	1,227	A	+3.4%	+40
	Show Cause	SC	211	A	+91.8%	+101
	Capias	CA	91	A	+9.6%	+8
	Civil Violation	CV	66	A	+22.2%	+12
	Total		4,905	A	15.2%	+649
Traffic	Infraction	I	13,425	▼	-18.2%	-2,988
Haine	Misdemeanor	M	1,863	▼	-15.0%	-328
	Show Cause	SC	142	A	+129.0%	+80
	Other	0	103	A	+24.1%	+20
	Felony	F	55	A	+12.2%	+6
	Capias	CA	2	\leftrightarrow		-
	Restricted Operators License	RL	0	▼	-100.0%	-18
	Total		15,590	▼	-17.2%	-3,228
Civil	Garnishment	GA	5,519	▼	-4.6%	-264
Civii	Warrant in Debt	WD	4,736	A	+22.3%	+864
	Unlawful Detainer	UD	2,370	▼	-38.9%	-1,507
	Other	OT	805	A	+16.0%	+111
	Preliminary Protective Order	PP	360	▼	-15.1%	-64
	Protective Order	PO	305	▼	-7.0%	-23
	Abstract	AJ	301	A	+7.5%	+21
	Show Cause	SC	224	▼	+11.4%	+23
	Bond Forfeiture	BF	144	A	+35.8%	+38
	Admin License	AL	99	A	+5.3%	+5
	Interrogatory	IN	98	A	+3.2%	+3
	Motion for Judgment	MJ	98	A	+48.5%	+32
	Detinue	DT	90	▼	-15.9%	-17
	Tenants Assertion	TA	47	A	+46.9%	+15
	Counterclaim	CC	16	▼	-11.1%	-2
	Impoundment	IM	9	▼	-18.2%	-2
	Third Party Claim	TH	5	A	+66.7%	+2
	Capias	CA	1	\leftrightarrow		-
	Petition-Restore Arms	PR	1	\leftrightarrow		-
	Total		15,228	▼	-4.8%	-765
Civil	Temporary Detention Order	TD	196	A	+402.6%	+157
Commitments	Mental Commitment	MC	95	▼	-19.5%	-23
	Emergency Custody Order	EC	67	▼	-49.2%	-65
	Petition	PT	28	A	+64.7%	+11
	Other	OT	15	▼	-21.1%	-4
	Medical Emergency Temporary Detention Order	MT	5		-	+5
	Medical Emergency Custody Order	ME	0	•	-100.0%	-1
	Total		406	A	24.5%	+80
	GRAND TOTAL		36,129	▼	-8.3%	-3,264

^{*} Compared to same time period as previous year

^{**} Case Type Categories are defined in the 2017 Virginia Judicial Workload Assessment

January 2025 thru May 2025 Filings (Compared to January 2024 thru May 2024)

Norfolk
District: 4 FIPS: 710

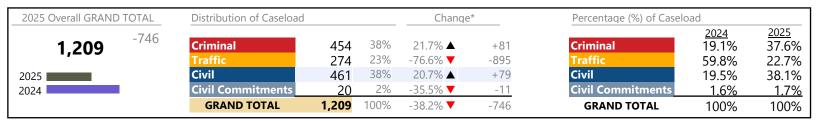
Filings by Major Case Category**				
Category	Summary	Change	% Change	Absolute Change
Felony	1,282	A	+3.7%	+46
Garnishment	5,617	A	-4.4%	-261
General Civil	5,008	A	+21.3%	+880
Infraction/Civil Violation	13,594	A	-17.9%	-2,956
Involuntary Civil Commitments	43	A	+19.4%	+7
Landlord /Tenant	2,417	A	-38.2%	-1,492
Misdemeanor	5,173	▼	+2.8%	+142
Other	2,330	A	+24.4%	+457
Protective Orders	665	▼	-11.6%	-87
GRAND TOTAL	36,129	▼	-8.3%	-3,264

^{*} Compared to same time period as previous year

^{**} Case Type Categories are defined in the 2017 Virginia Judicial Workload Assessment

Franklin City
District: 5 FIPS: 620

January 2025 thru May 2025 Filings (Compared to January 2024 thru May 2024)



Filings by Division & Code

Division	Case Type Description	Code	Summary	Change	% Change	Absolute Change
Criminal	Misdemeanor	M	265	A	+22.7%	+49
Criminai	Felony	F	124	A	+69.9%	+51
	Capias	CA	35	▼	-49.3%	-34
	Show Cause	SC	25	A	+108.3%	+13
	Civil Violation	CV	5	A	+66.7%	+2
	Total		454	A	21.7%	+81
Traffic	Infraction	I	185	▼	-79.6%	-721
Haine	Misdemeanor	M	87	▼	-65.6%	-166
	Show Cause	SC	2	A	-	+2
	Capias	CA	0	▼	-100.0%	-8
	Civil Violation	CV	0		-100.0%	-2
	Total		274	▼	-76.6%	-895
Civil	Garnishment	GA	236	A	+110.7%	+124
CIVII	Warrant in Debt	WD	130	A	+71.1%	+54
	Unlawful Detainer	UD	52	▼	-47.5%	-47
	Other	ОТ	22	▼	-35.3%	-12
	Preliminary Protective Order	PP	5	▼	-37.5%	-3
	Impoundment	IM	3	A	-	+3
	Protective Order	PO	3	\leftrightarrow		-
	Show Cause	SC	3	A	+50.0%	+1
	Bond Forfeiture	BF	2	▼	-60.0%	-3
	Interrogatory	IN	2	A	-	+2
	Abstract	AJ	1	▼	-50.0%	-1
	Detinue	DT	1	▼	-95.5%	-21
	Tenants Assertion	TA	1	A	-	+1
	Admin License	AL	0	▼	-100.0%	-10
	Motion for Judgment	MJ	0	▼	-100.0%	-7
	Third Party Claim	TH	0	▼	-100.0%	-2
	Total		461	A	20.7%	+79
Civil	Emergency Custody Order	EC	13	▼	-13.3%	-2
ommitments	Temporary Detention Order	TD	7	▼	-56.3%	-9
ominitalients	Total		20	▼	-35.5%	-11
	GRAND TOTAL		1,209	▼	-38.2%	-746

Category	Summary	Change	% Change	Absolute Change
Felony	124	A	+69.9%	+51
Garnishment	238	A	+112.5%	+126
General Civil	131	▼	+24.8%	+26
Infraction/Civil Violation	190	▼	-79.1%	-721
Landlord /Tenant	53	A	-46.5%	-46
Misdemeanor	352	▼	-24.9%	-117
Other	113	A	-35.4%	-62
Protective Orders	8	▼	-27.3%	-3
GRAND TOTAL	1,209	▼	-38.2%	-746

 $[\]ensuremath{^{*}}$ Compared to same time period as previous year

^{**} Case Type Categories are defined in the 2017 Virginia Judicial Workload Assessment

Franklin CityDistrict: 5 FIPS: 620

January 2025 thru May 2025 Filings (Compared to January 2024 thru May 2024)

^{*} Compared to same time period as previous year

January 2025 thru May 2025 Filings (Compared to January 2024 thru May 2024)

Isle of WightDistrict: 5 FIPS: 093

2025 Overall GRAND TOTAL Distribution of Caseload Change* Percentage (%) of Caseload 2024 10.1% 2025 +304 11% 11.5% Criminal 21.7% 🔺 Criminal 504 +90 4,398 64% 64.3% 2,827 0.4% +12 68.8% Civil Civil 1,043 24% 25.7% ▲ +213 20.3% 23.7% 2025 ■ Civil Commitments 1% -31.4% **T** 2024 -11 **Civil Commitments** 0.9% 0.5% 24 **GRAND TOTAL** 4,398 100% +304 7.4% ▲ **GRAND TOTAL** 100% 100%

Filings by Division & Code

Division	Case Type Description	Code	Summary	Change	% Change	Absolute Change
Criminal	Misdemeanor	M	277	A	+14.9%	+36
Cililina	Felony	F	176	A	+26.6%	+37
	Capias	CA	30	A	+36.4%	+8
	Show Cause	SC	13	A	+85.7%	+6
	Civil Violation	CV	8	A	+60.0%	+3
	Total		504		21.7%	+90
Traffic	Infraction	I	2,148	A	+1.8%	+37
Harric	Misdemeanor	M	605	A	+3.1%	+18
	Capias	CA	36	▼	-62.1%	-59
	Show Cause	SC	32	A	+88.2%	+15
	Felony	F	6		+20.0%	+1
	Total		2,827	A	0.4%	+12
Civil	Warrant in Debt	WD	543	A	+107.3%	+281
CIVII	Garnishment	GA	291	A	+40.6%	+84
	Unlawful Detainer	UD	93	▼	-63.2%	-160
	Admin License	AL	23	\Leftrightarrow		-
	Preliminary Protective Order	PP	22	A	+46.7%	+7
	Other	OT	18	A	-5.3%	-1
	Protective Order	PO	13	\Leftrightarrow		-
	Impoundment	IM	11	A	+57.1%	+4
	Detinue	DT	10	A	+11.1%	+1
	Abstract	AJ	5	\Leftrightarrow		-
	Interrogatory	IN	5	A	+66.7%	+2
	Show Cause	SC	3	▼	-57.1%	-4
	Motion for Judgment	MJ	2	▼	-33.3%	-1
	Tenants Assertion	TA	2	A	-	+2
	Bond Forfeiture	BF	1	\leftrightarrow		-
	Restricted Operators License	RL	1	A	-	+1
	Capias	CA	0	▼	-100.0%	-1
	Counterclaim	CC	0	▼	-100.0%	-1
	Interrogatory-Not	IC	0		-100.0%	-1
	Total		1,043	A	25.7%	+213
Civil	Temporary Detention Order	TD	22	▼	-18.5%	-5
Commitments	Emergency Custody Order	EC	2		-75.0%	-6
	Total		24	▼	-31.4%	-11
	GRAND TOTAL		4,398		7.4%	+304

Category	Summary	Change	% Change	Absolute Change
Felony	182	A	+26.4%	+38
Garnishment	296	A	+41.0%	+86
General Civil	561	A	+102.5%	+284
Infraction/Civil Violation	2,156	A	+1.9%	+40
Landlord /Tenant	95	A	-62.5%	-158
Misdemeanor	883	A	+6.6%	+55
Other	190	▼	-20.2%	-48

^{*} Compared to same time period as previous year

^{**} Case Type Categories are defined in the 2017 Virginia Judicial Workload Assessment

January 2025 thru May 2025 Filings (Compared to January 2024 thru May 2024)

Isle of WightDistrict: 5 FIPS: 093

Protective Orders	35	A	+25.0%	+7
GRAND TOTAL	4,398	A	7.4%	+304

^{*} Compared to same time period as previous year

^{**} Case Type Categories are defined in the 2017 Virginia Judicial Workload Assessment

Southampton

January 2025 thru May 2025 Filings (Compared to January 2024 thru May 2024)

District: 5 FIPS: 175



Filings by Division & Code

Division	Case Type Description	Code	Summary	Change	% Change	Absolute Change
Criminal	Misdemeanor	M	131	▼	-3.0%	-4
Cililliai	Felony	F	81	A	+39.7%	+23
	Show Cause	SC	9	A	+125.0%	+ 5
	Capias	CA	7	\leftrightarrow		
	Civil Violation	CV	4	▼	-50.0%	-4
	Total		232	A	9.4%	+20
Traffic	Infraction	I	2,899	▼	-6.5%	-202
Hairic	Misdemeanor	M	303	▼	-36.6%	-175
	Civil Violation	CV	61	A	-	+61
	Show Cause	SC	36	A	+200.0%	+24
	Capias	CA	34	▼	-66.7%	-68
	Felony	F	0	▼	-100.0%	-3
	Total		3,333	▼	-9.8%	-363
Civil	Warrant in Debt	WD	227	A	+41.9%	+67
CIVII	Garnishment	GA	142	A	+7.6%	+10
	Unlawful Detainer	UD	34	▼	-52.8%	-38
	Other	ОТ	20	A	-13.0%	-3
	Protective Order	PO	11	A	+83.3%	+5
	Preliminary Protective Order	PP	9	A	+80.0%	+4
	Admin License	AL	5	▼	-37.5%	-3
	Show Cause	SC	4	A	+100.0%	+2
	Abstract	AJ	2	A	-	+2
	Impoundment	IM	1	A	-	+1
	Interrogatory	IN	1	▼	-50.0%	-1
	Overweight	OC	1	▼	-50.0%	-1
	Tenants Assertion	TA	1	\Leftrightarrow		-
	Bond Forfeiture	BF	0	▼	-100.0%	-1
	Detinue	DT	0	▼	-100.0%	-2
	Total		458	A	10.1%	+42
Civil	Temporary Detention Order	TD	14	A	+16.7%	+2
Commitments	Emergency Custody Order	EC	9		+12.5%	+1
- Committee into	Total		23	A	15.0%	+3
	GRAND TOTAL		4,046	▼	-6.9%	-298

Category	Summary	Change	% Change	Absolute Change
Felony	81	▼	+32.8%	+20
Garnishment	143	▼	+6.7%	+9
General Civil	228	A	+40.7%	+66
Infraction/Civil Violation	2,965	A	-4.7%	-146
Landlord /Tenant	35	▼	-52.1%	-38
Misdemeanor	434	▼	-29.2%	-179
Other	140	A	-21.8%	-39
Protective Orders	20	A	+81.8%	+9
GRAND TOTAL	4,046	▼	-6.9%	-298

^{*} Compared to same time period as previous year

^{**} Case Type Categories are defined in the 2017 Virginia Judicial Workload Assessment

SouthamptonDistrict: 5 FIPS: 175

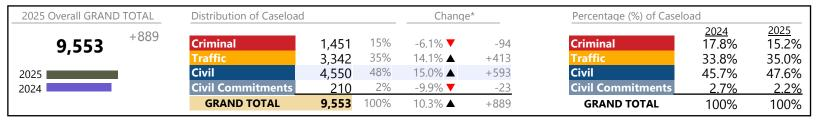
January 2025 thru May 2025 Filings (Compared to January 2024 thru May 2024)

^{*} Compared to same time period as previous year

January 2025 thru May 2025 Filings (Compared to January 2024 thru May 2024)

Suffolk

District: 5 FIPS: 800



Filings by Division & Code

Division	Case Type Description	Code	Summary	Change	% Change	Absolute Change
Criminal	Misdemeanor	M	776	▼	-17.2%	-161
Cilililiai	Felony	F	492		+7.7%	+35
	Capias	CA	92	A	+3.4%	+3
	Show Cause	SC	53	A	+43.2%	+16
	Civil Violation	CV	38	A	+52.0%	+13
	Total		1,451	▼	-6.1%	-94
Traffic	Infraction	I	1,930		+30.1%	+447
Harric	Misdemeanor	M	1,114	A	+38.6%	+310
	Civil Violation	CV	149		-72.4%	-390
	Capias	CA	90		+13.9%	+11
	Show Cause	SC	50		+177.8%	+32
	Felony	F	9		+50.0%	+3
	Total		3,342	A	14.1%	+413
Civil	Warrant in Debt	WD	2,121	A	+44.3%	+651
Civii	Garnishment	GA	1,333	A	+9.1%	+111
	Unlawful Detainer	UD	408		-40.8%	-281
	Other	OT	229		+110.1%	+120
	Protective Order	PO	93	A	+111.4%	+49
	Preliminary Protective Order	PP	78		+18.2%	+12
	Overweight	OC	58		+70.6%	+24
	Detinue	DT	42		-16.0%	-8
	Show Cause	SC	38	▼	-20.8%	-10
	Interrogatory	IN	33		+153.8%	+20
	Motor Carrier	MC	33		+120.0%	+18
	Zoning Violation	ZO	32		-41.8%	-23
	Abstract	AJ	25		-53.7%	-29
	Motion for Judgment	MJ	19	▼	-29.6%	-8
	Counterclaim	CC	4		+100.0%	+2
	Bond Forfeiture	BF	2		-	+2
	Admin License	AL	1	▼	-98.0%	-49
	Tenants Assertion	TA	1		-88.9%	-8
	Total		4,550	-	15.0%	+593
Civil	Temporary Detention Order	TD	120		+30.4%	+28
Commitments	Emergency Custody Order	EC	48		-32.4%	-23
Communents	Mental Commitment	MC	39		-41.8%	-28
	Medical Emergency Temporary Detention Order	MT	2	▼	-33.3%	-1
	Medical Emergency Custody Order	ME	1		-	+1
	Total		210	▼	-9.9%	-23
	GRAND TOTAL		9,553	A	10.3%	+889

Category	Summary	Change	% Change	Absolute Change
Felony	501	A	+8.2%	+38
Garnishment	1,366	A	+10.6%	+131
General Civil	2,279	A	+46.9%	+728
Infraction/Civil Violation	2,208	A	+5.3%	+112

^{*} Compared to same time period as previous year

^{**} Case Type Categories are defined in the 2017 Virginia Judicial Workload Assessment

CPSS - GCMS CASELOAD STATISTICS OF THE GENERAL January 2025 thru May 2025 Filings (Compared to January 2024 th	Suffol District: 5 FIPS: 80			
Landlord /Tenant	409	•	-41.4%	-289
Misdemeanor	1,922	▼	+7.0%	+126
Other	697	A	-2.5%	-18
Protective Orders	171	A	+55.5%	+61
GRAND TOTAL	9,553	A	10.3%	+889

^{*} Compared to same time period as previous year

^{**} Case Type Categories are defined in the 2017 Virginia Judicial Workload Assessment

Brunswick

FIPS: 025

District: 6

January 2025 thru May 2025 Filings (Compared to January 2024 thru May 2024)

2025 Overall GRAND TOTAL Distribution of Caseload Change* Percentage (%) of Caseload 2025 2024 2.0% +1,1842% Criminal -0.4% **T** Criminal 1.8% 237 13,180 95% 94.8% 12,495 10.0% +1,13494.7% Civil Civil 436 3% 15.6% ▲ +59 3.1% 3.3% 2025 **Civil Commitments** 0% -40.0% **▼** 2024 **Civil Commitments** 0.2% 0.1% 12 -8 **GRAND TOTAL** 13,180 100% 9.9% ▲ +1,184**GRAND TOTAL** 100% 100%

Filings by Division & Code

Division	Case Type Description	Code	Summary	Change	% Change	Absolute Change
Criminal	Misdemeanor	M	122	▼	-17.6%	-26
Criminal	Felony	F	62	\leftrightarrow		-
	Capias	CA	27	A	+350.0%	+21
	Show Cause	SC	14	▼	-6.7%	-1
	Civil Violation	CV	12	A	+71.4%	+5
	Total		237	▼	-0.4%	-1
Traffic	Infraction	I	10,113	A	+11.1%	+1,007
Trainic	Misdemeanor	M	2,320	A	+3.7%	+83
	Capias	CA	43		+2,050.0%	+41
	Show Cause	SC	9	A	-	+9
	Civil Violation	CV	4	A	+100.0%	+2
	Felony	F	4	▼	-63.6%	-7
	Restricted Operators License	RL	2	▼	-33.3%	-1
	Total		12,495	A	10.0%	+1,134
Civil	Warrant in Debt	WD	223	A	+62.8%	+86
CIVII	Garnishment	GA	112	▼	-10.4%	-13
	Unlawful Detainer	UD	24	▼	-64.2%	-43
	Other	OT	23	A	+187.5%	+15
	Admin License	AL	15	A	+50.0%	+5
	Detinue	DT	8		+700.0%	+7
	Preliminary Protective Order	PP	7	A	+40.0%	+2
	Motor Carrier	MC	5	▼	-28.6%	-2
	Overweight	OC	4	▼	-50.0%	-4
	Impoundment	IM	3	\leftrightarrow		-
	Motion for Judgment	MJ	3	A .	-	+3
	Show Cause	SC	3	A	+50.0%	+1
	Interrogatory	IN	2	A	+100.0%	+1
	Protective Order	PO	2	A	+100.0%	+1
	Abstract	AJ	1	A	-	+1
	Petition-Restore Arms	PR	1	A	-	+1
	Bond Forfeiture	BF	0	▼	-100.0%	-1
	Tenants Assertion	TA	0	▼	-100.0%	
	Total		436	<u> </u>	15.6%	+59
Civil	Temporary Detention Order	TD	11	V	-15.4%	-2
Commitments	Emergency Custody Order	EC	1		-83.3%	-5
	Mental Commitment	MC	0	<u> </u>	-100.0%	
	Total		12	▼	-40.0%	-8
	GRAND TOTAL		13,180	A	9.9%	+1,184

Category	Summary	Change	% Change	Absolute Change
Felony	66	▼	-9.6%	-7
Garnishment	114	A	-9.5%	-12
General Civil	239	A	+70.7%	+99
Infraction/Civil Violation	10,138	A	+11.0%	+1,008
Landlord /Tenant	24	▼	-64.7%	-44

^{*} Compared to same time period as previous year

^{**} Case Type Categories are defined in the 2017 Virginia Judicial Workload Assessment

CPSS - GCMS CA	ASELOAD S	STATISTICS	OF THE	GENERAL	DISTRICT	COURTS
----------------	-----------	------------	--------	---------	----------	--------

January 2025 thru May 2025 Filings (Compared to January 2024 thru May 2024)

Bru	ınswick
District: 6	FIPS: 025

Misdemeanor	2,444	▼	+2.3%	+56
Other	146	A	+124.6%	+81
Protective Orders	9	A	+50.0%	+3
GRAND TOTAL	13,180	A	9.9%	+1,184

^{*} Compared to same time period as previous year

^{**} Case Type Categories are defined in the 2017 Virginia Judicial Workload Assessment

January 2025 thru May 2025 Filings (Compared to January 2024 thru May 2024)

Emporia District: 6 FIPS: 595

2025 Overall GRAND TOTAL Distribution of Caseload Change* Percentage (%) of Caseload 2024 7.3% 2025 -293 7.0% 7% Criminal -12.1% **▼** Criminal 232 -32 3,315 2,508 76% -181 75.7% -6.7% **▼** 74.5% Civil Civil 554 17% -14.4% **T** -93 17.9% 16.7% 2025 **Civil Commitments** 1% 162.5% ▲ 2024 +13 **Civil Commitments** 0.2% 0.6% 21 **GRAND TOTAL** 3,315 100% -293 -8.1% **▼ GRAND TOTAL** 100% 100%

Filings by Division & Code

Division	Case Type Description	Code	Summary	Change	% Change	Absolute Change
Criminal	Misdemeanor	M	132	▼	-6.4%	-9
Criminai	Felony	F	56	\leftrightarrow		-
	Capias	CA	25	▼	-32.4%	-12
	Show Cause	SC	13	▼	-45.8%	-11
	Civil Violation	CV	6	\leftrightarrow		-
	Total		232	▼	-12.1%	-32
Traffic	Infraction	I	2,133	▼	-5.2%	-118
Hailic	Misdemeanor	M	363	▼	-14.8%	-63
	Show Cause	SC	5	A	+150.0%	+3
	Felony	F	3	A	-	+3
	Capias	CA	2	▼	-80.0%	-8
	Civil Violation	CV	1	A	-	+1
	Other	0	1	A	-	+1
	Total		2,508	▼	-6.7%	-181
Civil	Garnishment	GA	203	A	+75.0%	+87
CIVII	Warrant in Debt	WD	149	▼	-15.8%	-28
	Interrogatory	IN	128	▼	-39.3%	-83
	Detinue	DT	36	▼	-58.1%	-50
	Unlawful Detainer	UD	29	A	+3.6%	+1
	Preliminary Protective Order	PP	3	▼	-62.5%	-5
	Show Cause	SC	2	\leftrightarrow		-
	Admin License	AL	1	▼	-66.7%	-2
	Other	OT	1	▼	-88.9%	-8
	Protective Order	PO	1	▼	-50.0%	-1
	Tenants Assertion	TA	1	\Leftrightarrow		-
	Bond Forfeiture	BF	0	▼	-100.0%	-3
	Capias	CA	0	▼	-100.0%	-1
	Total		554		-14.4%	-93
Civil	Temporary Detention Order	TD	18	A	+260.0%	+13
Commitment	Emergency Custody Order	EC	3	\leftrightarrow		_
Commitment	Total		21	A	162.5%	+13
	GRAND TOTAL	•	3,315	▼	-8.1%	-293

Category	Summary	Change	% Change	Absolute Change
Felony	59	A	+5.4%	+3
Garnishment	331	A	+1.2%	+4
General Civil	185	▼	-30.7%	-82
Infraction/Civil Violation	2,141	_	-5.1%	-116
Landlord /Tenant	30	A	+3.4%	+1
Misdemeanor	495	▼	-12.7%	-72
Other	70	▼	-26.3%	-25
Protective Orders	4	▼	-60.0%	-6
GRAND TOTAL	3,315	▼	-8.1%	-293

^{*} Compared to same time period as previous year

^{**} Case Type Categories are defined in the 2017 Virginia Judicial Workload Assessment

January 2025 thru May 2025 Filings (Compared to January 2024 thru May 2024)

EmporiaDistrict: 6 FIPS: 595

^{*} Compared to same time period as previous year

GreensvilleDistrict: 6 FIPS: 081

January 2025 thru May 2025 Filings (Compared to January 2024 thru May 2024)

2025 Overall GRAND TOTAL Distribution of Caseload Change* Percentage (%) of Caseload 2024 2.0% 2025 -15 3% 2.8% Criminal 41.8% ▲ Criminal 190 +56 6,726 5,908 88% -2.4% **T** 87.8% -146 89.8% Civil Civil 601 9% 18.8% ▲ +95 7.5% 8.9% 2025 **Civil Commitments** 0% -42.6% **▼** 2024 -20 **Civil Commitments** 0.7% 0.4% 27 **GRAND TOTAL** 6,726 100% -15 -0.2% **▼ GRAND TOTAL** 100% 100%

Filings by Division & Code

Division	Case Type Description	Code	Summary	Change	% Change	Absolute Change
Criminal	Felony	F	108	A	+125.0%	+60
Criminai	Misdemeanor	M	59	A	+3.5%	+2
	Capias	CA	13	A	+8.3%	+1
	Show Cause	SC	8	▼	-50.0%	-8
	Civil Violation	CV	2	A	+100.0%	+1
	Total		190	A	41.8%	+56
Traffic	Infraction	I	4,046	▼	-1.0%	-41
Hailic	Misdemeanor	M	1,836	▼	-4.9%	-95
	Capias	CA	18	▼	-37.9%	-11
	Felony	F	5	A	+25.0%	+1
	Show Cause	SC	2	▼	-33.3%	-1
	Civil Violation	CV	1	A	-	+1
	Total		5,908	▼	-2.4%	-146
Civil	Interrogatory	IN	248	▼	-5.7%	-15
CIVII	Warrant in Debt	WD	163	A	+41.7%	+48
	Garnishment	GA	154	A	+116.9%	+83
	Unlawful Detainer	UD	14	▼	-53.3%	-16
	Preliminary Protective Order	PP	6	\leftrightarrow		-
	Other	OT	4	▼	-20.0%	-1
	Protective Order	PO	4	A	+100.0%	+2
	Show Cause	SC	3	▼	-50.0%	-3
	Admin License	AL	2	\leftrightarrow		-
	Abstract	AJ	1	A	-	+1
	Bond Forfeiture	BF	1	▼	-50.0%	-1
	Detinue	DT	1	▼	-66.7%	-2
	Motion for Judgment	MJ	0	▼	-100.0%	-1
	Total		601	A	18.8%	+95
Civil	Temporary Detention Order	TD	10	▼	-33.3%	-5
Commitments	Emergency Custody Order	EC	9	▼	-35.7%	-5
com minuments	Mental Commitment	MC	8	▼	-55.6%	-10
	Total		27	▼	-42.6%	-20
	GRAND TOTAL		6,726	▼	-0.2%	-15

Category	Summary	Change	% Change	Absolute Change
Felony	113	A	+117.3%	+61
Garnishment	402	A	+20.4%	+68
General Civil	164	▼	+36.7%	+44
Infraction/Civil Violation	4,049	A	-1.0%	-39
Landlord /Tenant	14	▼	-53.3%	-16
Misdemeanor	1,895	▼	-4.7%	-93
Other	79	A	-34.7%	-42
Protective Orders	10	A ,	+25.0%	+2
GRAND TOTAL	6,726	▼	-0.2%	-15

^{*} Compared to same time period as previous year

^{**} Case Type Categories are defined in the 2017 Virginia Judicial Workload Assessment

GreensvilleDistrict: 6 FIPS: 081

January 2025 thru May 2025 Filings (Compared to January 2024 thru May 2024)

^{*} Compared to same time period as previous year

Hopewell District: 6 FIPS: 670

January 2025 thru May 2025 Filings (Compared to January 2024 thru May 2024)

2025 Overall GRAND TOTAL Distribution of Caseload Change* Percentage (%) of Caseload 2025 2024 8.9% -1,080 8% Criminal -21.8% **T** Criminal 8.3% 464 -129 5,568 62% -19.1% **▼** 61.9% 3,449 -815 64.1% Civil Civil 1,389 25% -9.1% **▼** -139 23.0% 24.9% 2025 **Civil Commitments** 5% 2024 1.1% ▲ **Civil Commitments** 4.0% 4.8% 266 +3 **GRAND TOTAL** 5,568 100% -1,080 -16.2% **▼ GRAND TOTAL** 100% 100%

Filings by Division & Code

Division	Case Type Description	Code	Summary	Change	% Change	Absolute Change
Criminal	Misdemeanor	M	243	▼	-16.8%	-49
Criminal	Felony	F	151	▼	-27.1%	-56
	Capias	CA	49	▼	-23.4%	-15
	Show Cause	SC	20	▼	-23.1%	-6
	Civil Violation	CV	1	▼	-75.0%	-3
	Total		464	▼	-21.8%	-129
Traffic	Infraction	I	2,639	▼	-24.0%	-833
Hallic	Misdemeanor	M	637	▼	-12.3%	-89
	Civil Violation	CV	131	A	-	+131
	Capias	CA	28	▼	-39.1%	-18
	Felony	F	9	A	+28.6%	+2
	Show Cause	SC	5_	▼.	-61.5%	-8
	Total		3,449	▼	-19.1%	-815
Civil	Warrant in Debt	WD	610	A	+19.6%	+100
CIVII	Garnishment	GA	464	A	+9.2%	+39
	Unlawful Detainer	UD	198	▼	-52.5%	-219
	Show Cause	SC	32	A	+33.3%	+8
	Preliminary Protective Order	PP	25	▼	-32.4%	-12
	Protective Order	PO	20	▼	-13.0%	-3
	Other	ОТ	15	A	-63.4%	-26
	Abstract	AJ	6	▼	-40.0%	-4
	Motion for Judgment	MJ	6	▼	-25.0%	-2
	Interrogatory	IN	3	A	+200.0%	+2
	Admin License	AL	2	▼	-66.7%	-4
	Bond Forfeiture	BF	2	A	+100.0%	+1
	Petition-Restore Arms	PR	2	▼	-33.3%	-1
	Tenants Assertion	TA	2	\leftrightarrow		-
	Detinue	DT	1	▼	-92.9%	-13
	Mechanic's Lien	ML	1	A	-	+1
	Counterclaim	CC	0	▼	-100.0%	-1
	Crossclaim	CR	0	▼	-100.0%	-1
	Impoundment	IM	0		-100.0%	-4
	Total		1,389	▼	-9.1%	-139
Civil	Mental Commitment	MC	149	A	+6.4%	+9
Commitments	Emergency Custody Order	EC	53	▼.	-7.0%	-4
	Temporary Detention Order	TD	46	A	+15.0%	+6
	Other	ОТ	16	V	-36.0%	-9
	Medical Emergency Custody Order	ME	1	A	-	+1
	Medical Emergency Temporary Detention Order	MT	1_	\leftrightarrow		_
	Total		266	A	1.1%	+3
	GRAND TOTAL		5,568	▼	-16.2%	-1,080

Category	Summary	Change	% Change	Absolute Change
Felony	160	A	-25.2%	-54
Garnishment	467	A	+9.6%	+41
General Civil	622	A	+16.0%	+86

^{*} Compared to same time period as previous year

^{**} Case Type Categories are defined in the 2017 Virginia Judicial Workload Assessment

January 2025 thru May 2025 Filings (Compared to January 2024 thru May 2024)

Hopewell District: 6 FIPS: 670

Infraction/Civil Violation	2,771	A	-20.3%	-705
Involuntary Civil Commitments	16	▼	-36.0%	-9
Landlord /Tenant	200	▼	-52.3%	-219
Misdemeanor	880	▼	-13.6%	-138
Other	407	A	-14.1%	-67
Protective Orders	45	▼	-25.0%	-15
GRAND TOTAL	5,568	▼	-16.2%	-1,080

^{*} Compared to same time period as previous year

^{**} Case Type Categories are defined in the 2017 Virginia Judicial Workload Assessment

January 2025 thru May 2025 Filings (Compared to January 2024 thru May 2024)

Prince GeorgeDistrict: 6 FIPS: 149



Filings by Division & Code

Division Case Type Description Code Summary Change	% Change	Absolute Change
Niedemanner BA 225		_
Criminal Misdemeanor M 325	-5.2%	-18
Felony F 190 A	+9.8%	+17
Capias CA 59 ↔		
Show Cause SC 22	+4.8%	+
Civil Violation CV 21 ↔		
Restricted Operators License RL 1	-66.7%	-7
Total 618 ▼	-0.3%	-2
Traffic Infraction I 3,403	-16.4%	-66
Misdemeanor M 585 ▼	-31.0%	-26
Capias CA 22 ▼	-18.5%	-
Felony F 15 ▲	+36.4%	+-
Civil Violation CV 2	+100.0%	+
Show Cause SC 2 ▼	-66.7%	-
Restricted Operators License RL 0 ▼	-100.0%	-
	-18.9%	-93
Civil Warrant in Debt WD 669	+49.7%	+22
Garnishment GA 505	+32.5%	+12
Unlawful Detainer UD 157 ▼	-27.6%	-6
Admin License AL 31	+520.0%	+2
Preliminary Protective Order PP 20	+17.6%	+
Impoundment IM 17 ▲	+240.0%	+1
Show Cause SC 17	+142.9%	+1
Protective Order PO 16	-36.0%	-
Overweight OC 11	+1,000.0%	+1
Other OT 9	-71.0%	-2
Abstract AJ 6	+20.0%	+
Detinue DT 4	+100.0%	+
Motor Carrier MC 4 ▲	+100.0%	+
Interrogatory IN 2 ▼	-60.0%	-
Motion for Judgment MJ 1 ▼	-83.3%	-
Petition-Restore Arms PR 1 ↔		
Tenants Assertion TA 1 ↔		
Total 1,471 ▲	27.0%	+31
Civil Emergency Custody Order EC 193	+865.0%	+17
ommitments MC 0	-100.0%	-
Temporary Detention Order TD 0	-100.0%	-2
		4 =
Total 193 ▲	370.7%	+152

Category	Summary	Change	% Change	Absolute Change
Felony	205	A	+11.4%	+21
Garnishment	507	▼	+31.3%	+121
General Civil	683	A	+47.5%	+220
Infraction/Civil Violation	3,441	A	-16.0%	-653
Landlord /Tenant	158	▼	-27.5%	-60

^{*} Compared to same time period as previous year

^{**} Case Type Categories are defined in the 2017 Virginia Judicial Workload Assessment

CPSS - GCMS (CASELOAD	STATISTICS O	F THE GENERAL	DISTRICT COURTS
----------------------	----------	--------------	---------------	------------------------

January 2025 thru May 2025 Filings (Compared to January 2024 thru May 2024)

Prince GeorgeDistrict: 6 FIPS: 149

Misdemeanor Other	911 370	V	-23.9% +85.0%	-286 +170
Protective Orders	36	•	-14.3%	-6
GRAND TOTAL	6,311	▼	-7.0%	-473

^{*} Compared to same time period as previous year

^{**} Case Type Categories are defined in the 2017 Virginia Judicial Workload Assessment

January 2025 thru May 2025 Filings (Compared to January 2024 thru May 2024)

Surry
District: 6 FIPS: 181

2025 Overall GRAND TOTAL Distribution of Caseload Change* Percentage (%) of Caseload 2024 9.0% 2025 +95 7% 6.7% Criminal 45 -13.5% **T** -7 Criminal 672 71% 18.0% ▲ 71.1% 478 +73 70.2% Civil Civil 142 21% 24.6% ▲ +28 19.8% 21.1% 2025 **Civil Commitments** 1% 16.7% ▲ 2024 +1 **Civil Commitments** 1.0% 1.0% **GRAND TOTAL** 100% +95 672 16.5% ▲ **GRAND TOTAL** 100% 100%

Filings by Division & Code

Division	Case Type Description	Code	Summary	Change	% Change	Absolute Change
Criminal	Misdemeanor	M	30	A	+7.1%	+2
Criminal	Felony	F	9	A	+28.6%	+2
	Show Cause	SC	4	▼	-20.0%	-1
	Capias	CA	1	▼	-83.3%	-5
	Civil Violation	CV	1	▼	-83.3%	-5 - 7
	Total		45	▼	-13.5%	-7
Traffic	Infraction	I	410	A	+15.2%	+54
Hailic	Misdemeanor	M	65	A	+38.3%	+18
	Civil Violation	CV	1	A	-	+1
	Felony	F	1	A	-	+1
	Restricted Operators License	RL	1	A	-	+1
	Capias	CA	0	▼	-100.0%	-1
	Show Cause	SC	0	▼	-100.0%	-1
	Total		478	A	18.0%	+73
Civil	Warrant in Debt	WD	101	A	+55.4%	+36
CIVII	Garnishment	GA	31	A	+3.3%	+1
	Unlawful Detainer	UD	5	▼	-58.3%	-7
	Other	OT	2			-
	Admin License	AL	1	\Leftrightarrow		-
	Interrogatory	IN	1	A	-	+1
	Preliminary Protective Order	PP	1	A	-	+1
	Detinue	DT	0	▼	-100.0%	-2
	Motion for Judgment	MJ	0	▼	-100.0%	-2
	Total		142	A	24.6%	+28
Civil	Temporary Detention Order	TD	5	A	+25.0%	+1
ommitments	Emergency Custody Order	EC	2	\leftrightarrow		-
ominitinents	Total		7	A	16.7%	+1
	GRAND TOTAL		672	A	16.5%	+95

Category	Summary	Change	% Change	Absolute Change
Felony	10	A	+42.9%	+3
Garnishment	32	A	+6.7%	+2
General Civil	102	A	+47.8%	+33
Infraction/Civil Violation	412	A	+13.8%	+50
Landlord /Tenant	5	▼	-58.3%	-7
Misdemeanor	96	A	+28.0%	+21
Other	14	▼	-36.4%	-8
Protective Orders	1	A	-	+1
GRAND TOTAL	672	A	16.5%	+95

^{*} Compared to same time period as previous year

^{**} Case Type Categories are defined in the 2017 Virginia Judicial Workload Assessment

January 2025 thru May 2025 Filings (Compared to January 2024 thru May 2024)

Sussex

District: 6 FIPS: 183

2025 Overall GRAND TOTAL	Distribution of Caseload			Change	·*	Percentage (%) of Caseload		
6,720 -367	Criminal Traffic	209 6,108	3% 91%	8.9% ▲ -7.5% ▼	+17 -497	Criminal Traffic	2024 2.7% 93.2%	2025 3.1% 90.9%
2025	Civil Civil Commitments	391 12	6% 0%	39.6% ▲ 20.0% ▲	+111	Civil Commitments	4.0% 0.1%	5.8% 0.2%
	GRAND TOTAL	6,720	100%	-5.2% ▼	-367	GRAND TOTAL	100%	100%

Filings by Division & Code

Division	Case Type Description	Code	Summary	Change	% Change	Absolute Change
Criminal	Misdemeanor	M	116	A	+3.6%	+4
Criminai	Felony	F	46	\Leftrightarrow		-
	Capias	CA	21	A	+75.0%	+9
	Civil Violation	CV	15	▼	-6.3%	-1
	Show Cause	SC	11	A	+83.3%	+5
	Total		209	A	8.9%	+17
Traffic	Infraction	I	4,754	▼	-8.2%	-422
Hailic	Misdemeanor	M	1,202	▼	-10.1%	-135
	Civil Violation	CV	84	A	+171.0%	+53
	Capias	CA	52	A	+44.4%	+16
	Show Cause	SC	8	▼	-46.7%	-7
	Felony	F	7	▼	-30.0%	-3
	Other	0	1		-	+1
	Total		6,108	▼	-7.5%	-497
Civil	Warrant in Debt	WD	181	A	+26.6%	+38
CIVII	Garnishment	GA	145	A	+51.0%	+49
	Unlawful Detainer	UD	25	A	+25.0%	+5
	Admin License	AL	16	A	+300.0%	+12
	Other	ОТ	6	A	+50.0%	+2
	Impoundment	IM	4	A	+33.3%	+1
	Preliminary Protective Order	PP	4	\leftrightarrow		-
	Tenants Assertion	TA	4	A	-	+4
	Abstract	AJ	3	A	+200.0%	+2
	Overweight	OC	2	A	+100.0%	+1
	Motion for Judgment	MJ	1	\Leftrightarrow		-
	Detinue	DT	0	▼	-100.0%	-2
	Protective Order	PO	0	▼	-100.0%	-1
	Total		391	A	39.6%	+111
Civil	Temporary Detention Order	TD	11	A	+37.5%	+3
Commitments Commit	Emergency Custody Order	EC	1_	▼	-50.0%	-1
Commitments	Total		12	A	20.0%	+2

Category	Summary	Change	% Change	Absolute Change
Felony	53	▼	-5.4%	-3
Garnishment	145	A	+51.0%	+49
General Civil	182	▼	+24.7%	+36
Infraction/Civil Violation	4,856	A	-7.0%	-368
Landlord /Tenant	29	A	+45.0%	+9
Misdemeanor	1,318	▼	-9.0%	-131
Other	133	A	+46.2%	+42
Protective Orders	4	▼	-20.0%	-1
GRAND TOTAL	6,720	▼	-5.2%	-367

^{*} Compared to same time period as previous year

^{**} Case Type Categories are defined in the 2017 Virginia Judicial Workload Assessment

January 2025 thru May 2025 Filings (Compared to January 2024 thru May 2024)

Sussex
District: 6 FIPS: 183

January 2025 thru May 2025 Filings (Compared to January 2024 thru May 2024)

Newport News-Civil

District: 7 FIPS: 703

2025 Overall GRAND TOTAL Distribution of Caseload Change* Percentage (%) of Caseload <u>2024</u> 96.9% 2025 +2,313 Civil 97% Civil 97.0% 19.6% ▲ +2,253 13,762 14,185 **Civil Commitments Civil Commitments** 3.0% 423 16.5% ▲ 3.1% **GRAND TOTAL** 14,185 100% **GRAND TOTAL** 19.5% +2,313 100% 100% 2024

Filings by Division & Code

Division	Case Type Description	Code	Summary	Change	% Change	Absolute Change
Civil	Garnishment	GA	5,712	A	+97.9%	+2,826
CIVII	Warrant in Debt	WD	3,883	A	+37.1%	+1,051
	Unlawful Detainer	UD	2,543	▼	-44.7%	-2,057
	Motion for Judgment	MJ	355	A	+18.3%	+55
	Other	OT	334	▼	+5.7%	+18
	Show Cause	SC	265	A	+248.7%	+189
	Preliminary Protective Order	PP	197	A	+0.5%	+1
	Protective Order	PO	174	A	+54.0%	+61
	Abstract	AJ	136	A	+97.1%	+67
	Interrogatory	IN	110	A	+52.8%	+38
	Detinue	DT	35	A	+59.1%	+13
	Tenants Assertion	TA	13	▼	-38.1%	-8
	Petition-Restore Arms	PR	3	A	+200.0%	+2
	Emergency Substantial Risk Order	SR	1	A	-	+1
	Petition to Require Blood Test	ВТ	1	A	-	+1
	Counterclaim	СС	0		-100.0%	-5
	Total		13,762	A	19.6%	+2,253
Civil	Temporary Detention Order	TD	294	A	+24.1%	+57
Commitments	Emergency Custody Order	EC	129	A	+3.2%	+4
Commitments	Mental Commitment	MC	0		-100.0%	-1
	Total		423	A	16.5%	+60
	GRAND TOTAL		14,185	A	19.5%	+2,313

Category	Summary	Change	% Change	Absolute Change
Garnishment	5,822	A	+96.8%	+2,864
General Civil	4,282	A	+35.3%	+1,118
Landlord /Tenant	2,556	▼	-44.7%	-2,065
New to Workload Study	1	A	-	+1
Other	1,153	A	+40.6%	+333
Protective Orders	371	A	+20.1%	+62
GRAND TOTAL	14,185	A	19.5%	+2,313


^{*} Compared to same time period as previous year

^{**} Case Type Categories are defined in the 2017 Virginia Judicial Workload Assessment

Newport News-Criminal

January 2025 thru May 2025 Filings (Compared to January 2024 thru May 2024)

District: 7 FIPS: 701



Filings by Division & Code

Division	Case Type Description	Code	Summary	Change	% Change	Absolute Change
Criminal	Misdemeanor	M	2,779	A	+1.3%	+35
Criminai	Felony	F	1,211	A	+6.6%	+75
	Civil Violation	CV	86	A	+45.8%	+27
	Show Cause	SC	71	A	+6.0%	+4
	Capias	CA	64	A	+77.8%	+28
	Restricted Operators License	RL	1	A	-	+1
	Total		4,212	A	4.2%	+170
Traffic	Infraction	I	111	A	+7.8%	+8
Hailic	Misdemeanor	M	57	A	+9.6%	+5
	Felony	F	8	A	+33.3%	+2
	Capias	CA	0	▼	-100.0%	-1
	Total		176	A	8.6%	+14
Civil	Other	ОТ	2	A	-	+2
CIVII	Preliminary Protective Order	PP	1	A	-	+1
	Tenants Assertion	TA	1	A	-	+1
	Warrant in Debt	WD	1	A	-	+1
	Bond Forfeiture	BF	0	▼	-100.0%	-6
	Total		5	▼	-16.7%	-1
	GRAND TOTAL		4,393	A	4.3%	+183

Category	Summary	Change	% Change	Absolute Change
Felony	1,219	A	+6.7%	+77
General Civil	1	A	-	+1
Infraction/Civil Violation	197	A	+21.6%	+35
Landlord /Tenant	1	A	-	+1
Misdemeanor	2,837	A	+1.5%	+41
Other	137	A	+24.5%	+27
Protective Orders	1	A	-	+1
GRAND TOTAL	4,393	A	4.3%	+183


^{*} Compared to same time period as previous year

^{**} Case Type Categories are defined in the 2017 Virginia Judicial Workload Assessment

Newport News-Traffic

January 2025 thru May 2025 Filings (Compared to January 2024 thru May 2024)

District: 7 FIPS: 702



Filings by Division & Code

Division	Case Type Description	Code	Summary	Change	% Change	Absolute Change
Criminal	Misdemeanor	M	513	▼	-8.1%	-45
Criminai	Felony	F	109	A	+75.8%	+47
	Civil Violation	CV	91	▼	-2.2%	-2
	Show Cause	SC	37	▼	-28.8%	-15
	Capias	CA	22	A	+214.3%	+15
	Restricted Operators License	RL	10	▼	-16.7%	-2
	Total		782	▼	-0.3%	-2
Traffic	Infraction	I	5,460	▼	-6.7%	-392
Trairie	Misdemeanor	M	1,888	▼	-11.2%	-237
	Other	0	182	▼	-12.5%	-26
	Civil Violation	CV	40	▼	-34.4%	-21
	Felony	F	39	A	+11.4%	+4
	Show Cause	SC	4	▼	-20.0%	-1
	Capias	CA	2	A	+100.0%	+1
	Restricted Operators License	RL	1_	▼	-50.0%	-1
	Total		7,616	▼	-8.1%	-673
Civil	Admin License	AL	110	▼	-37.1%	-65
CIVII	Impoundment	IM	22	▼	-18.5%	-5
	Bond Forfeiture	BF	12	A	+50.0%	+4
	Other	OT	9	A	-18.2%	-2
	Restricted Operators License	RL	2		-	+2
	Total		155	▼	-29.9%	-66
	GRAND TOTAL		8,553	▼	-8.0%	-741
	0.55		0,555		0.070	

210		25.070	09
210	A	-23.6%	-65
2,414	_	-10.5%	-283
5,773	▼	-7.1%	-441
8	▼	-27.3%	-3
148	A	+52.6%	+51
Summary	Change	% Change	Absolute Change
	148 8 5,773	148 ▲ 8 ▼ 5,773 ▼	148

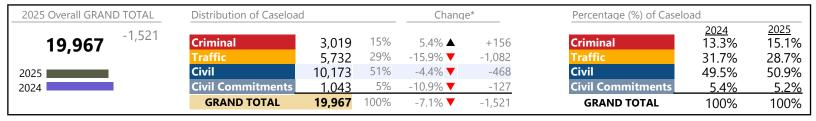
^{*} Compared to same time period as previous year

^{**} Case Type Categories are defined in the 2017 Virginia Judicial Workload Assessment

Hampton

January 2025 thru May 2025 Filings (Compared to January 2024 thru May 2024)

District: 8 FIPS: 650



Filings by Division & Code

Division	Case Type Description	Code	Summary	Change	% Change	Absolute Change
Criminal	Misdemeanor	M	1,803	▼	-1.3%	-23
G	Felony	F	908	A	+31.2%	+216
	Capias	CA	128	<u> </u>	-9.9%	-14
	Show Cause	SC	104	▼	-29.7%	-44
	Civil Violation	CV	76	<u> </u>	+38.2%	+21
	Total		3,019	<u> </u>	5.4%	+156
Traffic	Infraction	I	3,809	▼	-19.5%	-925
	Misdemeanor	M	1,616	▼	-17.6%	-344
	Civil Violation	CV	257	A	-	+257
	Felony	F	27	▼	-42.6%	-20
	Capias	CA	14	▼	-58.8%	-20
	Show Cause	SC	9	▼	-71.9%	-23
	Restricted Operators License	RL	0	<u>▼</u>	-100.0%	-7
	Total		5,732	▼	-15.9%	-1,082
Civil	Warrant in Debt	WD	4,277	A	+4.7%	+191
Civii	Garnishment	GA	2,968	A	+14.3%	+372
	Unlawful Detainer	UD	1,737	▼	-36.3%	-991
	Other	OT	273	A	+11.4%	+28
	Preliminary Protective Order	PP	167	▼	-12.6%	-24
	Show Cause	SC	153	A	+10.1%	+14
	Bond Forfeiture	BF	119	▼	-24.7%	-39
	Protective Order	PO	119	▼	-3.3%	-4
	Motion for Judgment	MJ	101	<u> </u>	+60.3%	+38
	Admin License	AL	77		-13.5%	-12
	Abstract	AJ	63	▼	-11.3%	-8
	Interrogatory	IN	50	A	+31.6%	+12
	Tenants Assertion	TA	24	<u> </u>	+50.0%	+8
	Detinue	DT	17	V	-78.8%	-63
	Counterclaim	CC	14	A	+16.7%	+2
	Impoundment	IM	8	A	+700.0%	+7
	Petition-Restore Arms	PR	3	A	+200.0%	+2
	Capias	CA	2	\leftrightarrow		-
	Third Party Claim	TH	1	<u> </u>	100.00/	+1
	Restricted Operators License	RL	0	▼	-100.0%	-2
	Total		10,173		-4.4%	-468
Civil	Mental Commitment	MC	530	A	+6.0%	+30
Commitments	Temporary Detention Order	TD	328	▼	-11.6%	-43
	Emergency Custody Order	EC	127	▼	-44.8%	-103
	Other	ОТ	44	▼	-17.0%	-9
	Medical Emergency Temporary Detention Order	MT	14		-12.5%	-2
	Total		1,043	▼	-10.9%	-127
	GRAND TOTAL		19,967	▼	-7.1%	-1,521

^{*} Compared to same time period as previous year

^{**} Case Type Categories are defined in the 2017 Virginia Judicial Workload Assessment

January 2025 thru May 2025 Filings (Compared to January 2024 thru May 2024)

HamptonDistrict: 8 FIPS: 650

Filings by Major Case Category**				
Category	Summary	Change	% Change	Absolute Change
Felony	935	•	+26.5%	+196
Garnishment	3,018	A	+14.6%	+384
General Civil	4,473	A	+3.9%	+166
Infraction/Civil Violation	4,142	A	-13.5%	-647
Involuntary Civil Commitments	44	▼	-17.0%	-9
Landlord /Tenant	1,761	A	-35.8%	-983
Misdemeanor	3,419	▼	-9.9%	-376
Other	1,889	A	-10.6%	-224
Protective Orders	286	▼	-8.9%	-28
GRAND TOTAL	19,967	▼	-7.1%	-1,521

^{*} Compared to same time period as previous year

Charles CityDistrict: 9 FIPS: 036

January 2025 thru May 2025 Filings (Compared to January 2024 thru May 2024)

2025 Overall GRAND TOTAL Distribution of Caseload		Change*		Percentage (%) of Caseload				
547 -139	Criminal Traffic	82 288	15% 53%	-4.7% ▼ -37.0% ▼	-4 -169	Criminal Traffic	<u>2024</u> 12.5% 66.6%	2025 15.0% 52.7%
2025	Civil Commitments	174	32% 1%	22.5% ▲ 200.0% ▲	+32	Civil Commitments	20.7% 0.1%	31.8% 0.5%
	GRAND TOTAL	547	100%	-20.3% ▼	-139	GRAND TOTAL	100%	100%

Filings by Division & Code

Division	Case Type Description	Code	Summary	Chango	% Change	Absolute Change
			,	Change	% Change	
Criminal	Misdemeanor	M	58	▼	-12.1%	-8
	Civil Violation	CV	10	A	+900.0%	+9
	Felony	F	8	▼	-20.0%	-2
	Show Cause	SC	5	A	+400.0%	+4
	Capias	CA	1	▼	-85.7%	-6
	Restricted Operators License	RL	0		-100.0%	-1
	Total		82	▼	-4.7%	-4
Traffic	Infraction	I	230	▼	-39.0%	-147
Hanne	Misdemeanor	M	46	▼	-36.1%	-26
	Show Cause	SC	5	\leftrightarrow		-
	Capias	CA	4	A	+300.0%	+3
	Civil Violation	CV	2	A	-	+2
	Felony	F	1	A	-	+1
	Restricted Operators License	RL	0	▼	-100.0%	-2
	Total		288	▼	-37.0%	-169
Civil	Warrant in Debt	WD	105	A	+56.7%	+38
CIVII	Garnishment	GA	54	A	+14.9%	+7
	Admin License	AL	4	A	+300.0%	+3
	Other	OT	3	▼	-50.0%	-3
	Preliminary Protective Order	PP	3	▼	-40.0%	-2
	Protective Order	PO	2	▼	-60.0%	-3
	Unlawful Detainer	UD	2	▼	-75.0%	-6
	Interrogatory	IN	1	A	-	+1
	Abstract	AJ	0	▼	-100.0%	-1
	Counterclaim	CC	0	▼	-100.0%	-1
	Detinue	DT	0	▼	-100.0%	
	Total		174	A	22.5%	+32
Civil	Temporary Detention Order	TD	2	A	-	+2
Commitment	Emergency Custody Order	EC	1	\leftrightarrow		-
Commitment	Total		3	A	200.0%	+2
	GRAND TOTAL		547	▼	-20.3%	-139

Category	Summary	Change	% Change	Absolute Change
Felony	9	A	-10.0%	-1
Garnishment	55	A	+17.0%	+8
General Civil	105	▼	+54.4%	+37
Infraction/Civil Violation	242	_	-36.0%	-136
Landlord /Tenant	2	▼	-75.0%	-6
Misdemeanor	104	▼	-26.2%	-37
Other	25	A	+4.2%	+1
Protective Orders	5	▼	-50.0%	-5
GRAND TOTAL	547	▼	-20.3%	-139

^{*} Compared to same time period as previous year

^{**} Case Type Categories are defined in the 2017 Virginia Judicial Workload Assessment

Gloucester

January 2025 thru May 2025 Filings (Compared to January 2024 thru May 2024)

District: 9 FIPS: 073

2025 Overall GRAND TOTAL	Distribution of Caseload	ribution of Caseload			e*	Percentage (%) of Caselo	Percentage (%) of Caseload	
5,221 -157	Criminal Traffic	576 3,335	11% 64%	-21.6% ▼ -7.8% ▼	-159 -283	Criminal Traffic	<u>2024</u> 13.7% 67.3%	2025 11.0% 63.9%
2025	Civil	1,269	24%	28.3% ▲	+280	Civil	18.4%	24.3%
2024	Civil Commitments	41	1%	13.9% ▲	+5	Civil Commitments	0.7%	0.8%
	GRAND TOTAL	5,221	100%	-2.9% ▼	-157	GRAND TOTAL	100%	100%

Filings by Division & Code

Division	Case Type Description	Code	Summary	/ Change	% Change	Absolute Change
Criminal	Misdemeanor	M	327	7	-34.5%	-172
Criminai	Felony	F	97		-17.1%	-20
	Capias	CA	68	} ▲	+38.8%	+19
	Show Cause	SC	57		+32.6%	+14
	Civil Violation	CV	27	\leftrightarrow		
	Total		576		=	-159
Traffic	Infraction	I	2,948			-290
Trairie	Misdemeanor	M	366		+1.1%	+4
	Felony	F	11		+120.0%	+6
	Show Cause	SC	8	▲	+100.0%	+4
	Capias	CA	2			-
	Civil Violation	CV	C		-100.0%	-5
	Restricted Operators License	RL	C	▼	-100.0%	-2
	Total		3,335	▼	-7.8%	-283
Civil	Warrant in Debt	WD	686		+66.9%	+275
CIVII	Garnishment	GA	241		+21.1%	+42
	Other	ОТ	64		+6.7%	+4
	Unlawful Detainer	UD	62		-45.6%	-52
	Admin License	AL	59		+11.3%	+6
	Impoundment	IM	58		+16.0%	+8
	Preliminary Protective Order	PP	41		-12.8%	-6
	Protective Order	PO	23		+27.8%	+5
	Show Cause	SC	8		+166.7%	+5
	Bond Forfeiture	BF	6		-25.0%	-2
	Detinue	DT	6	A	+50.0%	+2
	Abstract	AJ	4	T	-50.0%	-4
	Interrogatory	IN	4	1 🔺	+33.3%	+1
	Motion for Judgment	MJ	3		-50.0%	-3
	Petition-Restore Arms	PR	2		+100.0%	+1
	Capias	CA	1			-
	Tenants Assertion	TA	1	▼	-50.0%	-1
	Counterclaim	CC	C	V	-100.0%	-1
	Total		1,269	A	28.3%	+280
Civil	Temporary Detention Order	TD	25		+8.7%	+2
Commitments	Emergency Custody Order	EC	14		+27.3%	+3
Commitments	Medical Emergency Temporary Detention Order	MT	1	A	-	+1
	Mental Commitment	MC	1	▼	-50.0%	-1
	Total		41	_	13.9%	+5
	GRAND TOTAL		5,221	▼	-2.9%	-157

Category	Summary	Change	% Change	Absolute Change
category	Summary	Change	70 Change	Absolute Change
Felony	108	A	-11.5%	-14
Garnishment	245	A	+21.3%	+43
General Civil	704	A	+66.0%	+280
Infraction/Civil Violation	2,975	▼	-9.0%	-295

^{*} Compared to same time period as previous year

^{**} Case Type Categories are defined in the 2017 Virginia Judicial Workload Assessment

CPSS - GCMS CASELOAD STATISTICS OF THE (January 2025 thru May 2025 Filings (Compared to Jan			_	oucester
	,		District: 9	FIPS: 073
Landlord /Tenant	63	•	-45.7%	-53
Misdemeanor	693	▼	-19.7%	-170
Other	369	A	+16.8%	+53

64

5,221

-1.5%

-2.9%

Protective Orders


GRAND TOTAL

compared to same time period as previous year case type eategones are defined in the 2017 virginia sudicial workload Assessment	* Compared to same time period as previous year	** Case Type Categories are defined in the 2017 Virginia Judicial Workload Assessment
---	---	---

The data reported reflect the case management system. The case types reported may not necessitate judicial involvement.

January 2025 thru May 2025 Filings (Compared to January 2024 thru May 2024)

King & Queen
District: 9 FIPS: 097



Filings by Division & Code

Division	Case Type Description	Code	Summary	Change	% Change	Absolute Change
Criminal	Misdemeanor	M	86	A	+24.6%	+17
Criminai	Felony	F	12	▼	-29.4%	-5
	Show Cause	SC	12	A	+1,100.0%	+11
	Civil Violation	CV	2	A	+100.0%	+1
	Capias	CA	0	▼	-100.0%	-4
	Restricted Operators License	RL	0	▼	-100.0%	-1
	Total		112	A	20.4%	+19
Traffic	Infraction	I	1,227	A	+13.0%	+141
Irailic	Misdemeanor	M	220	A	+45.7%	+69
	Show Cause	SC	3	A	+50.0%	+1
	Capias	CA	1	▼	-75.0%	-3
	Felony	F	1	A	-	+1
	Restricted Operators License	RL	1	\leftrightarrow		-
	Total		1,453	A	16.8%	+209
Civil	Warrant in Debt	WD	242	A	+266.7%	+176
CIVII	Garnishment	GA	33	▼	-15.4%	-6
	Admin License	AL	8	A	+60.0%	+3
	Other	OT	7	▼	-36.4%	-4
	Detinue	DT	3	\Leftrightarrow		-
	Preliminary Protective Order	PP	3	▼	-50.0%	-3
	Unlawful Detainer	UD	3	▼	-57.1%	-4
	Protective Order	PO	2	▼	-50.0%	-2
	Counterclaim	CC	1	A	-	+1
	Impoundment	IM	1	A	-	+1
	Tenants Assertion	TA	1	A	-	+1
	Abstract	AJ	0	▼	-100.0%	-1
	Total		304	A	114.1%	+162
Civil	Temporary Detention Order	TD	4	A	+300.0%	+3
Commitments	Emergency Custody Order	EC	2	A	-	+2
Commitments	Total		6	A	500.0%	+5
	GRAND TOTAL		1,875	A	26.7%	+395

Category	Summary	Change	% Change	Absolute Change
Felony	13	A	-23.5%	-4
Garnishment	33	▼	-15.4%	-6
General Civil	245	A	+245.1%	+174
Infraction/Civil Violation	1,229	A	+13.1%	+142
Landlord /Tenant	4	A	-42.9%	-3
Misdemeanor	307	▼	+38.3%	+85
Other	39	A	+44.4%	+12
Protective Orders	5	▼	-50.0%	-5
GRAND TOTAL	1,875	A	26.7%	+395

^{*} Compared to same time period as previous year

^{**} Case Type Categories are defined in the 2017 Virginia Judicial Workload Assessment

January 2025 thru May 2025 Filings (Compared to January 2024 thru May 2024)

King WilliamDistrict: 9 FIPS: 101

2025 Overall GRAND TOTAL Distribution of Caseload		Change*		Percentage (%) of Caseload				
1,936 -125	Criminal Traffic	253 1,258	13% 65%	53.3% ▲ -17.2% ▼	+88	Criminal Traffic	2024 8.0% 73.8%	2025 13.1% 65.0%
2025	Civil	411	21%	10.8% ▲	+40	Civil	18.0%	21.2%
2024	Civil Commitments GRAND TOTAL	14 1,936	1%	180.0% ▲ -6.1% ▼	+9 -125	Civil Commitments GRAND TOTAL	<u>0.2%</u> 100%	<u>0.7%</u> 100%

Filings by Division & Code

Division	Case Type Description	Code	Summary	Change	% Change	Absolute Chang
Criminal	Misdemeanor	M	194	A	+74.8%	+8
Similiai	Felony	F	23	▼	-30.3%	-1
	Show Cause	SC	18	A	+200.0%	+1
	Capias	CA	12	A	+9.1%	+
	Civil Violation	CV	6	A	+100.0%	+
-	Restricted Operators License	RL	0		-100.0%	
	Total		253	A	53.3%	+88
Traffic	Infraction	I	1,070	▼	-18.4%	-24
Trairie	Misdemeanor	M	185	▼	-7.0%	-14
	Capias	CA	1	▼	-66.7%	-2
	Civil Violation	CV	1	▼	-80.0%	-2
	Show Cause	SC	1		-50.0%	-1
	Total		1,258	▼	-17.2%	-262
Civil	Warrant in Debt	WD	215	A	+22.2%	+39
CIVII	Garnishment	GA	121	A	+26.0%	+25
	Other	OT	21	▼	-36.4%	-12
	Unlawful Detainer	UD	17	▼	-54.1%	-2(
	Preliminary Protective Order	PP	13	A	+116.7%	+ 7
	Admin License	AL	12	A	+50.0%	+4
	Protective Order	PO	7	▼	-12.5%	-1
	Detinue	DT	1	\Leftrightarrow		
	Impoundment	IM	1	▼	-50.0%	-1
	Interrogatory	IN	1	A	-	+1
	Show Cause	SC	1	A	-	+1
	Tenants Assertion	TA	1	A	-	+1
	Abstract	AJ	0	▼	-100.0%	-2
	Counterclaim	CC	0	▼	-100.0%	-2
	Total		411	A	10.8%	+40
Civil	Emergency Custody Order	EC	7	A	+600.0%	+6
mmitments	Temporary Detention Order	TD	7	A	+75.0%	+3
miniments	Total		14	A	180.0%	+9
-	GRAND TOTAL		1,936	▼	-6.1%	-125

Category	Summary	Change	% Change	Absolute Change
Felony	23	▼	-30.3%	-10
Garnishment	122	A	+27.1%	+26
General Civil	217	▼	+20.6%	+37
Infraction/Civil Violation	1,077	A	-18.3%	-242
Landlord /Tenant	18	A	-51.4%	-19
Misdemeanor	379	▼	+21.9%	+68
Other	80	A	+12.7%	+9
Protective Orders	20	A	+42.9%	+6
GRAND TOTAL	1,936	▼	-6.1%	-125

^{*} Compared to same time period as previous year

^{**} Case Type Categories are defined in the 2017 Virginia Judicial Workload Assessment

January 2025 thru May 2025 Filings (Compared to January 2024 thru May 2024)


King WilliamDistrict: 9 FIPS: 101

^{*} Compared to same time period as previous year

Mathews

January 2025 thru May 2025 Filings (Compared to January 2024 thru May 2024)

District: 9 FIPS: 115



Filings by Division & Code

Division	Case Type Description	Code	Summary	Change	% Change	Absolute Change
Criminal	Misdemeanor	M	130	A	+83.1%	+59
Criminai	Felony	F	23	A	+130.0%	+13
	Capias	CA	7	A	+40.0%	+2
	Show Cause	SC	5	A	+66.7%	+2
	Civil Violation	CV	1	▼	-83.3%	-5
	Total		166	A	74.7%	+71
Traffic	Infraction	I	405	A	+8.0%	+30
Haine	Misdemeanor	M	86	▼	-4.4%	-4
	Capias	CA	1	▼	-50.0%	-1
	Felony	F	1	A	-	+1
	Total		493	A	5.6%	+26
Civil	Warrant in Debt	WD	48	▼	-5.9%	-3
CIVII	Garnishment	GA	30	▼	-11.8%	-4
	Other	OT	13	▼		-
	Preliminary Protective Order	PP	9	A	+50.0%	+3
	Unlawful Detainer	UD	7	▼	-41.7%	-5
	Admin License	AL	4	▼	-50.0%	-4
	Protective Order	РО	4	▼	-20.0%	-1
	Impoundment	IM	2	A	+100.0%	+1
	Abstract	AJ	0	▼	-100.0%	-1
	Interrogatory	IN	0		-100.0%	-1
	Total		117	▼	-11.4%	-15
Civil	Temporary Detention Order	TD	3	▼	-25.0%	-1
Commitments	Emergency Custody Order	EC	2	\leftrightarrow		
Commitments	Total		5	▼	-16.7%	-1
	GRAND TOTAL		781	A	11.6%	+81

Category	Summary	Change	% Change	Absolute Change
Felony	24	A	+140.0%	+14
Garnishment	30	▼	-14.3%	-5
General Civil	48	▼	-7.7%	-4
Infraction/Civil Violation	406	▼	+6.6%	+25
Landlord /Tenant	7	▼	-41.7%	-5
Misdemeanor	216	A	+34.2%	+55
Other	37	▼	-2.6%	-1
Protective Orders	13	A	+18.2%	+2
GRAND TOTAL	781	A	11.6%	+81


^{*} Compared to same time period as previous year

^{**} Case Type Categories are defined in the 2017 Virginia Judicial Workload Assessment

Middlesex

January 2025 thru May 2025 Filings (Compared to January 2024 thru May 2024)

District: 9 FIPS: 119



Filings by Division & Code

Division	Case Type Description	Code	Summary	Change	% Change	Absolute Change
Criminal	Misdemeanor	M	82	▼	-41.0%	-57
Criminal	Felony	F	15	▼	-25.0%	-5
	Capias	CA	8	A	+100.0%	+4
	Show Cause	SC	5	A	+150.0%	+3
	Civil Violation	CV	0	▼	-100.0%	3-
	Total		110	▼	-36.4%	-63
Traffic	Infraction	I	375	▼	-8.3%	-34
Hailic	Misdemeanor	M	76	▼	-20.8%	-20
	Show Cause	SC	3	A	-	+3
	Capias	CA	2	A	+100.0%	+1
	Felony	F	2	A	+100.0%	+1
	Civil Violation	CV	1	\leftrightarrow		-
	Total		459	▼	-9.6%	-49
Civil	Warrant in Debt	WD	98	A	+55.6%	+35
CIVII	Garnishment	GA	42	A	+10.5%	+4
	Unlawful Detainer	UD	10	▼	-44.4%	3-
	Other	OT	9	▼	-40.0%	-6
	Admin License	AL	7	A	+16.7%	+1
	Interrogatory	IN	3	A	-	+3
	Preliminary Protective Order	PP	3	▼	-50.0%	-3
	Abstract	AJ	1	▼	-50.0%	-1
	Protective Order	PO	1	▼	-66.7%	-2
	Show Cause	SC	1	A	-	+1
	Bond Forfeiture	BF	0	▼	-100.0%	-1
	Detinue	DT	0	▼	-100.0%	-2
	Impoundment	IM	0	▼	-100.0%	-2
	Motion for Judgment	MJ	0	▼	-100.0%	-1
	Petition-Restore Arms	PR	0	▼	-100.0%	-1
	Tenants Assertion	TA	0	▼	-100.0%	-1
	Total		175	A	7.4%	+12
Civil	Temporary Detention Order	TD	12	A	+100.0%	+6
Commitments	Emergency Custody Order	EC	4	\leftrightarrow		-
	Total		16	A	60.0%	+6
	GRAND TOTAL		760	▼	-11.0%	-94

Category	Summary	Change	% Change	Absolute Change
Felony	17	A	-19.0%	-4
Garnishment	45	A	+18.4%	+7
General Civil	98	▼	+36.1%	+26
Infraction/Civil Violation	376	▼	-10.0%	-42
Landlord /Tenant	10	▼	-47.4%	-9
Misdemeanor	158	▼	-32.8%	-77
Other	52	A	+23.8%	+10
Protective Orders	4	▼	-55.6%	-5

^{*} Compared to same time period as previous year

^{**} Case Type Categories are defined in the 2017 Virginia Judicial Workload Assessment

Middlesex

January 2025 thru May 2025 Filings (Compared to January 2024 thru May 2024)

District: 9 FIPS: 119


760 -94 **GRAND TOTAL** -11.0%

^{*} Compared to same time period as previous year

New Kent

January 2025 thru May 2025 Filings (Compared to January 2024 thru May 2024)

District: 9 FIPS: 127



Filings by Division & Code

Division	Case Type Description	Code	Summary	Change	% Change	Absolute Change
Criminal	Misdemeanor	M	328	▼	-0.3%	= "
Crimmai	Felony	F	92	▼	-24.6%	-30
	Capias	CA	48	A	+20.0%	+8
	Show Cause	SC	39	A	+95.0%	+1
	Civil Violation	CV	24	A	+20.0%	+4
	Total		531		0.0%	(
Traffic	Infraction	I	2,598	A	+25.3%	+52!
Hairic	Misdemeanor	M	1,294	A	+17.9%	+190
	Show Cause	SC	40	A	+29.0%	+ 9
	Capias	CA	36	▼	-23.4%	-1
	Civil Violation	CV	23	A	+91.7%	+11
	Felony	F	16	A	+60.0%	+(
	Other	0	1	A	-	+1
	Total		4,008	A	22.5%	+737
Civil	Warrant in Debt	WD	329	A	+49.5%	+109
CIVII	Garnishment	GA	141	A	+21.6%	+25
	Admin License	AL	49	A	+14.0%	+ (
	Other	OT	21	A	-8.7%	-2
	Impoundment	IM	14	A	+55.6%	+!
	Bond Forfeiture	BF	12	A	+140.0%	+ 7
	Protective Order	PO	12	A	+100.0%	+6
	Unlawful Detainer	UD	11	▼	-42.1%	3-
	Preliminary Protective Order	PP	9	▼	-52.6%	-1(
	Show Cause	SC	3	▼	-25.0%	-1
	Detinue	DT	2	\Leftrightarrow		
	Interrogatory	IN	2	▼	-60.0%	-3
	Motion for Judgment	MJ	2	▼	-33.3%	-1
	Abstract	AJ	1	▼	-80.0%	-4
	Total		608	A	26.9%	+129
Civil	Temporary Detention Order	TD	3	\Leftrightarrow		-
mmitments	Emergency Custody Order	EC	2		-33.3%	-1
minitine nts	Total		5	▼	-16.7%	-1
	GRAND TOTAL		5,152	A	20.2%	+865

Category	Summary	Change	% Change	Absolute Change
Felony	108	A	-18.2%	-24
Garnishment	143	▼	+18.2%	+22
General Civil	344	A	+47.6%	+111
Infraction/Civil Violation	2,646	A	+25.7%	+541
Landlord /Tenant	11	▼	-42.1%	-8
Misdemeanor	1,622	A	+13.7%	+195
Other	257	A	+14.2%	+32
Protective Orders	21	A	-16.0%	-4
GRAND TOTAL	5,152	A	20.2%	+865

^{*} Compared to same time period as previous year

^{**} Case Type Categories are defined in the 2017 Virginia Judicial Workload Assessment

New KentDistrict: 9 FIPS: 127

January 2025 thru May 2025 Filings (Compared to January 2024 thru May 2024)

^{*} Compared to same time period as previous year

January 2025 thru May 2025 Filings (Compared to January 2024 thru May 2024)

Williamsburg
District: 9 FIPS: 830

2025 Overall GRAND TOTAL	Distribution of Caseload			Change	e*	Percentage (%) of Caseload		
8,685 +473	Criminal Traffic	1,052 4.396	12% 51%	-13.4% ▼ 8.1% ▲	-163 +328	Criminal Traffic	2024 14.8% 49.5%	2025 12.1% 50.6%
2025	Civil Commitments	2,023 1,214	23% 14%	1.8% ▲ 28.9% ▲	+36 +272	Civil Commitments	24.2% 11.5%	23.3% 14.0%
2024	GRAND TOTAL	8,685	100%	5.8% ▲	+473	GRAND TOTAL	100%	100%

Filings by Division & Code

Division	Case Type Description Co	ode Sum	nmary Change	% Change	Absolute Change
Criminal	Misdemeanor	VI	550 ▼	-21.9%	-154
Criminal		F	233	-17.1%	-48
		A	150	+8.7%	+12
	·	C	82		+25
	Civil Violation	V	27		+8
		10	10 🔻	-37.5%	-6
	Total		,052 ▼		-163
Traffic			,330	+8.4%	+259
Trairic		VI	969	+8.6%	+77
	<u> </u>	A	36 ▲	+63.6%	+14
		C	33	-10.8%	-4
	,	F	16 ↔		-
		V	11	-60.7%	-17
		0	1 🔺	-	+1
	The state of the s	RL	0 🔻	1001070	-2
	Total	-	,396 ▲	8.1%	+328
Civil		/D	900		+137
CIVII		A	518 ▲	+33.5%	+130
		D	275	-44.2%	-218
		T	77	-17.2%	-16
		\L	53	+29.3%	+12
		P	44	-15.4%	-8
		C	32	+100.0%	+16
		0	31	001170	-18
		N	26	+8.3%	+2
		IJ	22	+175.0%	+14
		BF	12	-14.3%	-2
		M	12	-40.0%	-8
	1 1 1 1 1 1 1 1 1 1 1 1 1 1 1 1 1 1 1 1	NJ	12	+140.0%	+7
	'	A	4	-	+4
		T	2	00.170	-13
		C	1 ↔		-
	a rainiagini	C	1 ↔		-
		A	1	001170	-2
		R	0	100.070	
	Total	·	,023 ▲	1.8%	+36
Civil		IC	724 ▲		+154
Commitments		T	359	+40.2%	+103
	Temporary Detention Order	D	88	+1.1%	+1
	3 - 7	C	42	+44.8%	+13
		T	1 🔺	-	+1
	Total	1	,214 ▲	28.9%	+272
	GRAND TOTAL	8,	685 ▲	5.8%	+473

^{*} Compared to same time period as previous year

^{**} Case Type Categories are defined in the 2017 Virginia Judicial Workload Assessment

January 2025 thru May 2025 Filings (Compared to January 2024 thru May 2024)

Williamsburg
District: 9 FIPS: 830

Filings by Major Case Category**				
Category	Summary	Change	% Change	Absolute Change
Felony	249	▼	-16.2%	-48
Garnishment	544	A	+32.0%	+132
General Civil	923	▼	+15.8%	+126
Infraction/Civil Violation	3,370	A	+8.0%	+251
Involuntary Civil Commitments	360	A	+40.6%	+104
Landlord /Tenant	276	▼	-44.4%	-220
Misdemeanor	1,519	▼	-4.9%	-79
Other	1,369	A	+20.5%	+233
Protective Orders	75	▼	-25.7%	-26
GRAND TOTAL	8,685	•	5.8%	+473

^{*} Compared to same time period as previous year

^{**} Case Type Categories are defined in the 2017 Virginia Judicial Workload Assessment

January 2025 thru May 2025 Filings (Compared to January 2024 thru May 2024)

York

District: 9 FIPS: 199

2025 Overall GRAND TOTAL	Distribution of Caseload			Change*		Percentage (%) of Caselo	Percentage (%) of Caseload	
9,452 +325	Criminal Traffic	1,002 6.554	11% 69%	-2.3% ▼ 3.7% ▲	-24 +234	Criminal Traffic	<u>2024</u> 11.2% 69.2%	2025 10.6% 69.3%
2025	Civil Civil Commitments	1,846	20% 1%	6.5% ▲ 4.2% ▲	+113 +2	Civil Civil Commitments	19.0% 0.5%	19.5% 0.5%
	GRAND TOTAL	9,452	100%	3.6% ▲	+325	GRAND TOTAL	100%	100%

Filings by Division & Code

	- Code					
Division	Case Type Description	Code	Summary	Change	% Change	Absolute Change
Criminal	Misdemeanor	M	511	▼	-15.1%	-91
Criminal	Felony	F	289		+2.8%	+8
	Capias	CA	109	A	+31.3%	+26
	Show Cause	SC	79	A	+132.4%	+45
	Civil Violation	CV	14		-46.2%	-12
	Total		1,002		-2.3%	-24
Traffic	Infraction	I	5,156		+4.6%	+225
Tranne	Misdemeanor	M	1,317	▼	-2.9%	-39
	Civil Violation	CV	37		-	+37
	Felony	F	23	A	+109.1%	+12
	Capias	CA	11	▼	-26.7%	-4
	Show Cause	SC	10		+42.9%	+3
	Total		6,554		3.7%	+234
Civil	Warrant in Debt	WD	890	A	+23.3%	+168
CIVII	Garnishment	GA	477	A	+22.6%	+88
	Unlawful Detainer	UD	187		-40.4%	-127
	Other	OT	75	▼	-14.8%	-13
	Admin License	AL	52	▼	-3.7%	-2
	Preliminary Protective Order	PP	38	A	+15.2%	+5
	Impoundment	IM	33	▼	-19.5%	-8
	Protective Order	РО	29		+16.0%	+4
	Zoning Violation	ZO	21	A	+200.0%	+14
	Motion for Judgment	MJ	16		+128.6%	+9
	Abstract	AJ	10	▼	-64.3%	-18
	Interrogatory	IN	8	▼	-33.3%	-4
	Detinue	DT	3	▼	-40.0%	-2
	Show Cause	SC	2	▼	-60.0%	-3
	Counterclaim	CC	1	▼	-50.0%	-1
	Overweight	OC	1	A	-	+1
	Petition to Require Blood Test	ВТ	1	A	-	+1
	Petition-Restore Arms	PR	1	\leftrightarrow		-
	Tenants Assertion	TA	1	A		+1
	Total		1,846		6.5%	+113
Civil	Temporary Detention Order	TD	37		+12.1%	+4
Commitments	Emergency Custody Order	EC	10		-16.7%	-2
Commitments	Medical Emergency Temporary Detention Order	MT	2		-33.3%	-1
	Other	ОТ		A	-	+1
	Total		50	A	4.2%	+2
	GRAND TOTAL		9,452	A	3.6%	+325

Category	Summary	Change	% Change	Absolute Change
Felony	312	A	+6.8%	+20
Garnishment	485	▼	+20.9%	+84
General Civil	917	A	+23.1%	+172
Infraction/Civil Violation	5,208	A	+5.1%	+251

^{*} Compared to same time period as previous year

^{**} Case Type Categories are defined in the 2017 Virginia Judicial Workload Assessment

anuary 2025 thru May 2025 Filings (Compared to January 2024 thru May 2024)				FIPS: 199	
	4				
Involuntary Civil Commitments	1	A	-	+1	
Landlord /Tenant	188	A	-40.1%	-126	
Misdemeanor	1,849	A	-5.9%	-116	
Other	425	A	+7.6%	+30	
Protective Orders	67	A	+15.5%	+9	

GRAND TOTAL

9,452

3.6%

^{*} Compared to same time period as previous year

^{**} Case Type Categories are defined in the 2017 Virginia Judicial Workload Assessment

AppomattoxDistrict: 10 FIPS: 011

January 2025 thru May 2025 Filings (Compared to January 2024 thru May 2024)

2025 Overall GRAND TOTAL Distribution of Caseload		Change*		Percentage (%) of Caselo	Percentage (%) of Caseload			
2,409 +713	Criminal Traffic	191 1.712	8% 71%	7.9% ▲ 62.1% ▲	+14 +656	Criminal Traffic	<u>2024</u> 10.4% 62.3%	2025 7.9% 71.1%
2025	Civil Commitments	498	21% 0%	10.2% ▲	+46	Civil Commitments	26.7% 0.6%	20.7% 0.3%
	GRAND TOTAL	2,409	100%	42.0% ▲	+713	GRAND TOTAL	100%	100%

Filings by Division & Code

Case Type Description	Code	Summary	Change	% Change	Absolute Change
Misdemeanor	M	110	A	+6.8%	+7
Felony	F	36	A	+5.9%	+2
Capias	CA	16	▼	-20.0%	-4
Show Cause	SC	16	\leftrightarrow		-
Civil Violation	CV	13	A	+225.0%	+9
Total		191	A	7.9%	+14
Infraction	I	1,452	A	+65.4%	+574
Misdemeanor	M	241	A	+49.7%	+80
Felony	F	7	A	+133.3%	+4
Show Cause	SC	7	▼	-30.0%	-3
Capias	CA	5	A	+25.0%	+1
Total		1,712	A	62.1%	+656
Warrant in Debt	WD	224	▼	-7.8%	-19
Garnishment	GA	139	A	+59.8%	+52
Detinue	DT	29	▼	-19.4%	-7
Other	OT	28	A	+115.4%	+15
Admin License	AL	15	A	+200.0%	+10
Preliminary Protective Order	PP	15	▼	-11.8%	-2
Unlawful Detainer	UD	15	▼	-25.0%	-5
Protective Order	PO	14	▼	-22.2%	-4
Show Cause	SC	9	A	+50.0%	+3
Impoundment	IM	5	A	-	+5
Interrogatory	IN	3	A	+200.0%	+2
Abstract	AJ	1	▼	-50.0%	-1
Overweight	OC	1	A	-	+1
Bond Forfeiture	BF	0	▼	-100.0%	-3
Zoning Violation	ZO	0	▼	-100.0%	-1
Total		498	A	10.2%	+46
Temporary Detention Order	TD	5	A	+25.0%	+1
Emergency Custody Order	EC	3	▼	-57.1%	-4
Total		8	▼	-27.3%	-3
	Misdemeanor Felony Capias Show Cause Civil Violation Total Infraction Misdemeanor Felony Show Cause Capias Total Warrant in Debt Garnishment Detinue Other Admin License Preliminary Protective Order Unlawful Detainer Protective Order Show Cause Impoundment Interrogatory Abstract Overweight Bond Forfeiture Zoning Violation Total Temporary Detention Order Emergency Custody Order	Misdemeanor Felony Felony Capias CA Show Cause Civil Violation Total Infraction Infraction Misdemeanor Felony Felony Fohow Cause Capias Total Warrant in Debt Garnishment GA Detinue Other Admin License Preliminary Protective Order Unlawful Detainer Protective Order Protective Order Show Cause Impoundment Interrogatory Abstract AJ Overweight Bond Forfeiture Zoning Violation Total Temporary Detention Order Emergency Custody Order Total CA MA Total Temporary Detention Order Emergency Custody Order CA CA Total Temporary Detention Order Emergency Custody Order CA CA MA Total Temporary Detention Order ED Total Temporary Detention Order ED Total	Misdemeanor M 110 Felony F 36 Capias CA 16 Show Cause SC 16 Civil Violation CV 13 Total 191 Infraction I 1,452 Misdemeanor M 241 Felony F 7 Show Cause SC 7 Capias CA 5 Total 1,712 Warrant in Debt WD 224 Garnishment GA 139 Detinue DT 29 Other OT 28 Admin License AL 15 Preliminary Protective Order PP 15 Unlawful Detainer UD 15 Protective Order PP 15 Protective Order PO 14 Show Cause SC 9 Impoundment IM 5 Interrogatory <t< td=""><td>Misdemeanor M 110 ▲ Felony F 36 ▲ Capias CA 16 ▼ Show Cause SC 16 ⊕ Civil Violation CV 13 ▲ Total 191 ▲ Infraction I 1,452 ▲ Misdemeanor M 241 A Misdemeanor M 241 A <</td><td>Misdemeanor M 110 ▲ +6.8% Felony F 36 ▲ +5.9% Capias CA 16 ▼ -20.0% Show Cause SC 16 ▼ -20.0% Show Cause SC 16 ▼ -20.0% Infraction I 191 ▲ 7.9% Infraction I 1,452 ▲ +65.4% Misdemeanor M 241 ▲ +49.7% Felony F F 7 A +133.3% Show Cause SC 7 ▼ -30.0% Capias CA 5 A +25.0% Warrant in Debt WD 224 ▼ -7.8% Garnishment GA 139 A +59.8% Detinue DT 29 ▼ -19.4% Other OT 28 A +115.4% Admin License AL 15 A<</td></t<>	Misdemeanor M 110 ▲ Felony F 36 ▲ Capias CA 16 ▼ Show Cause SC 16 ⊕ Civil Violation CV 13 ▲ Total 191 ▲ Infraction I 1,452 ▲ Misdemeanor M 241 A Misdemeanor M 241 A <	Misdemeanor M 110 ▲ +6.8% Felony F 36 ▲ +5.9% Capias CA 16 ▼ -20.0% Show Cause SC 16 ▼ -20.0% Show Cause SC 16 ▼ -20.0% Infraction I 191 ▲ 7.9% Infraction I 1,452 ▲ +65.4% Misdemeanor M 241 ▲ +49.7% Felony F F 7 A +133.3% Show Cause SC 7 ▼ -30.0% Capias CA 5 A +25.0% Warrant in Debt WD 224 ▼ -7.8% Garnishment GA 139 A +59.8% Detinue DT 29 ▼ -19.4% Other OT 28 A +115.4% Admin License AL 15 A<

Category	Summary	Change	% Change	Absolute Change
Felony	43	A	+16.2%	+6
Garnishment	142	A	+61.4%	+54
General Civil	257	A	-8.2%	-23
Infraction/Civil Violation	1,466	A	+66.2%	+584
Landlord /Tenant	15	▼	-25.0%	-5
Misdemeanor	351	▼	+32.5%	+86
Other	106	A	+19.1%	+17
Protective Orders	29	▼	-17.1%	-6
GRAND TOTAL	2,409	A	42.0%	+713

^{*} Compared to same time period as previous year

^{**} Case Type Categories are defined in the 2017 Virginia Judicial Workload Assessment

January 2025 thru May 2025 Filings (Compared to January 2024 thru May 2024)

AppomattoxDistrict: 10 FIPS: 011

^{*} Compared to same time period as previous year

BuckinghamDistrict: 10 FIPS: 029

January 2025 thru May 2025 Filings (Compared to January 2024 thru May 2024)

2025 Overall GRAND TOTAL Distribution of Caseload Change* Percentage (%) of Caseload 2024 12.1% 2025 +227 14% 14.2% 33.8% ▲ Criminal Criminal 269 +68 1,892 63% 66.9% 1,184 6.3% ▲ +7062.6% Civil Civil 428 23% 26.6% ▲ +90 20.3% 22.6% 2025 **Civil Commitments** 1% -8.3% **T** 2024 **Civil Commitments** 0.7% 0.6% 11 -1 **GRAND TOTAL** 1,892 100% 13.6% ▲ +227 **GRAND TOTAL** 100% 100%

Filings by Division & Code

Division	Case Type Description	Code	Summary	Change	% Change	Absolute Change
Criminal	Misdemeanor	M	122	A	+2.5%	+
Crimmai	Felony	F	102	A	+92.5%	+4
	Show Cause	SC	24	A	+84.6%	+1
	Capias	CA	15	A	+50.0%	+
	Civil Violation	CV	6	\leftrightarrow		
	Total		269	A	33.8%	+6
Traffic	Infraction	I	950	A	+5.3%	+4
Hairic	Misdemeanor	M	200	▼	-1.0%	-
	Civil Violation	CV	23	A	+666.7%	+2
	Show Cause	SC	9	A	+80.0%	+
	Capias	CA	2	A	+100.0%	+
	Felony	F	0	▼	-100.0%	-
	Total		1,184	A	6.3%	+7
Civil	Warrant in Debt	WD	246	A	+54.7%	+8
CIVII	Garnishment	GA	91	A	+30.0%	+2
	Other	OT	21	▼	-4.5%	-
	Impoundment	IM	15	▼	-37.5%	-
	Unlawful Detainer	UD	13	▼	-35.0%	-
	Protective Order	PO	12	A	+20.0%	+
	Admin License	AL	10	▼	-28.6%	-
	Preliminary Protective Order	PP	9	▼	-18.2%	-
	Detinue	DT	5	\leftrightarrow		
	Show Cause	SC	4	A	+100.0%	+
	Interrogatory	IN	2	A	-	+
	Bond Forfeiture	BF	0		-100.0%	_
	Total		428	A	26.6%	+9
Civil	Temporary Detention Order	TD	9	▼	-18.2%	-
mmitments	Emergency Custody Order	EC	2		+100.0%	+
Timilanents	Total		11	▼	-8.3%	-
	GRAND TOTAL		1,892	A	13.6%	+22

Category	Summary	Change	% Change	Absolute Change
Felony	102	▼	+88.9%	+48
Garnishment	93	A	+32.9%	+23
General Civil	251	▼	+52.1%	+86
Infraction/Civil Violation	979	A	+7.5%	+68
Landlord /Tenant	13	▼	-35.0%	-7
Misdemeanor	322	A	+0.3%	+1
Other	111	A	+7.8%	+8
Protective Orders	21	A		0
GRAND TOTAL	1,892	A	13.6%	+227

^{*} Compared to same time period as previous year

^{**} Case Type Categories are defined in the 2017 Virginia Judicial Workload Assessment

Charlotte
District: 10 FIPS: 037

January 2025 thru May 2025 Filings (Compared to January 2024 thru May 2024)

2025 Overall GRAND TOTAL	Distribution of Caseload	eload		Change*		Percentage (%) of Caselo	oad	
1,682 +160	Criminal Traffic	122 1,262	7% 75%	-28.2% ▼ 12.9% ▲	-48 +144	Criminal Traffic	<u>2024</u> 11.2% 73.5%	2025 7.3% 75.0%
2025	Civil Civil Commitments	284	17% 1%	25.7% ▲ 75.0% ▲	+58 +6	Civil Commitments	14.8% 0.5%	16.9% 0.8%
2024	GRAND TOTAL	1,682	100%	10.5% ▲	+160	GRAND TOTAL	100%	100%

Filings by Division & Code

Case Type Description	Code	Summary	Change	% Change	Absolute Change
Misdemeanor	M	73	▼	-12.0%	-10
Felony	F		▼	-56.1%	-37
Show Cause	SC	10	▼	-23.1%	-3
Capias	CA	6	A	+20.0%	+1
Civil Violation	CV	4	A	+33.3%	+1
Total		122	▼	-28.2%	-48
Infraction	I	1,108	A	+19.3%	+179
Misdemeanor	M	141	▼	-18.0%	-31
Capias	CA	6	A	+100.0%	+3
Felony	F	4	▼	-33.3%	-2
Show Cause	SC	3	▼	-62.5%	-5
Total		1,262	A	12.9%	+144
Warrant in Debt	WD	155	A	+27.0%	+33
Garnishment	GA	69	A	+40.8%	+20
Other	OT	23	▼		-
Admin License	AL	9	A	+200.0%	+6
Unlawful Detainer	UD	6	▼	-40.0%	-4
Preliminary Protective Order	PP	5	A	+25.0%	+1
Protective Order	PO	5	\Leftrightarrow		-
Impoundment	IM	4	A	+33.3%	+1
Interrogatory	IN	3	A	-	+3
Bond Forfeiture	BF	2	▼	-50.0%	-2
Detinue	DT	2	\Leftrightarrow		-
Abstract	AJ	1	\leftrightarrow		-
Total		284	A	25.7%	+58
Temporary Detention Order	TD	11	A	+57.1%	+4
Emergency Custody Order	EC	3	A	+200.0%	+2
Total		14	A	75.0%	+6
GRAND TOTAL		1,682	A	10.5%	+160
	Misdemeanor Felony Show Cause Capias Civil Violation Total Infraction Misdemeanor Capias Felony Show Cause Total Warrant in Debt Garnishment Other Admin License Unlawful Detainer Preliminary Protective Order Protective Order Impoundment Interrogatory Bond Forfeiture Detinue Abstract Total Temporary Detention Order Emergency Custody Order Total	Misdemeanor Felony Felony Folow Cause Capias CA Civil Violation Total Infraction Infraction Misdemeanor Capias Felony Folow Cause Total Warrant in Debt Garnishment GA Other Admin License Unlawful Detainer Unlawful Detainer Preliminary Protective Order Protective Order Impoundment Interrogatory Bond Forfeiture Detinue Abstract AJ Total Temporary Detention Order Emergency Custody Order FC CA CA Civil Violation I I I I Folia	Misdemeanor M 73 Felony F 29 Show Cause SC 10 Capias CA 6 Civil Violation CV 4 Total 122 Infraction I 1,108 Misdemeanor M 141 Capias CA 6 Felony F 4 Show Cause SC 3 Total 1,262 Warrant in Debt WD 155 Garnishment GA 69 Other OT 23 Admin License AL 9 Unlawful Detainer UD 6 Vinlawful Detainer UD 6 Protective Order PP 5 Protective Order PP 5 Impoundment IM 4 Interrogatory IN 3 Bond Forfeiture BF 2 Detinue DT	Misdemeanor M 73 ▼ Felony F 29 ▼ Show Cause SC 10 ▼ Capias CA 6 ▲ Civil Violation CV 4 ▲ Total 122 ▼ Infraction I 1,108 ▲ Misdemeanor M 141 ▼ Capias CA 6 ▲ Felony F 4 ▼ Show Cause SC 3 ▼ Total 1,262 ▲ Warrant in Debt WD 155 ▲ Garnishment GA 69 ▲ Other OT 23 ▼ Admin License AL 9 ▲ Unlawful Detainer UD 6 ▼ Protective Order PP 5 → Impoundment IM 4 A Interrogatory IN 3 </td <td>Misdemeanor M 73 ▼ -12.0% Felony F 29 ▼ -56.1% Show Cause SC 10 ▼ -23.1% Capias CA 6 ▲ +20.0% Civil Violation CV 4 ▲ +33.3% Total 122 ▼ -28.2% Infraction I 1,108 ▲ +19.3% Misdemeanor M 141 ▼ -18.0% Capias CA 6 ▲ +10.00% Misdemeanor M 141 ▼ -18.0% Capias CA 6 A +10.00% Misdemeanor M 141 ▼ -18.0% Capias CA 6 A +10.00% Misdemeanor M 141 ▼ -18.0% Felony F 4 ▼ -33.3% Show Cause SC 3 ▼ -62.5% <t< td=""></t<></td>	Misdemeanor M 73 ▼ -12.0% Felony F 29 ▼ -56.1% Show Cause SC 10 ▼ -23.1% Capias CA 6 ▲ +20.0% Civil Violation CV 4 ▲ +33.3% Total 122 ▼ -28.2% Infraction I 1,108 ▲ +19.3% Misdemeanor M 141 ▼ -18.0% Capias CA 6 ▲ +10.00% Misdemeanor M 141 ▼ -18.0% Capias CA 6 A +10.00% Misdemeanor M 141 ▼ -18.0% Capias CA 6 A +10.00% Misdemeanor M 141 ▼ -18.0% Felony F 4 ▼ -33.3% Show Cause SC 3 ▼ -62.5% <t< td=""></t<>

Category	Summary	Change	% Change	Absolute Change
Felony	33	▼	-54.2%	-39
Garnishment	72	A	+46.9%	+23
General Civil	157	▼	+25.6%	+32
Infraction/Civil Violation	1,112	A	+19.3%	+180
Landlord /Tenant	6	▼	-40.0%	-4
Misdemeanor	214	▼	-16.1%	-41
Other	78	A	+11.4%	+8
Protective Orders	10	A	+11.1%	+1
GRAND TOTAL	1,682	A	10.5%	+160

^{*} Compared to same time period as previous year

^{**} Case Type Categories are defined in the 2017 Virginia Judicial Workload Assessment

Cumberland

January 2025 thru May 2025 Filings (Compared to January 2024 thru May 2024)

District: 10 FIPS: 049



Filings by Division & Code

Division	Case Type Description	Code	Summary	Change	% Change	Absolute Change
Criminal	Misdemeanor	M	114	A	+48.1%	+37
Criminal	Show Cause	SC	17	A	+70.0%	+ 7
	Capias	CA	11	A	+1,000.0%	+1(
	Felony	F	11	▼	-21.4%	-3
	Civil Violation	CV	0	▼	-100.0%	-1
	Total		153	A	48.5%	+50
Traffic	Infraction	I	468	▼	-38.7%	-295
Hailic	Misdemeanor	M	95	▼	-27.5%	-36
	Felony	F	2	A	-	+2
	Show Cause	SC	2	▼	-33.3%	-1
	Capias	CA	0		-100.0%	-2
	Total		567	▼	-36.9%	-332
Civil	Warrant in Debt	WD	143	A	+31.2%	+34
CIVII	Garnishment	GA	62	A	+12.7%	+ 7
	Other	OT	22	A	+37.5%	+6
	Unlawful Detainer	UD	8	▼	-42.9%	-6
	Preliminary Protective Order	PP	6	▼	-40.0%	-4
	Protective Order	PO	6	A	+100.0%	+3
	Abstract	AJ	2	▼	-33.3%	-1
	Bond Forfeiture	BF	2	A	-	+2
	Admin License	AL	1	▼	-50.0%	-1
	Capias	CA	1	A	-	+1
	Detinue	DT	1	▼	-50.0%	-1
	Interrogatory	IN	1	\leftrightarrow		-
	Restricted Operators License	RL	0	▼	-100.0%	-1
	Show Cause	SC	0		-100.0%	-1
	Total		255	A	17.5%	+38
Civil	Temporary Detention Order	TD	3	▼	-50.0%	-3
ommitments	Emergency Custody Order	EC	2	\leftrightarrow		-
	Total		5	▼	-37.5%	-3
	GRAND TOTAL		980	▼	-20.1%	-247

Category	Summary	Change	% Change	Absolute Change
Felony	13	A	-7.1%	-1
Garnishment	63	A	+12.5%	+7
General Civil	144	▼	+29.7%	+33
Infraction/Civil Violation	468	▼	-38.7%	-296
Landlord /Tenant	8	▼	-42.9%	-6
Misdemeanor	209	\blacksquare		0
Other	63	A	+37.0%	+17
Protective Orders	12	A	-7.7%	-1
GRAND TOTAL	980	▼	-20.1%	-247

^{*} Compared to same time period as previous year

^{**} Case Type Categories are defined in the 2017 Virginia Judicial Workload Assessment

January 2025 thru May 2025 Filings (Compared to January 2024 thru May 2024)

Halifax
District: 10 FIPS: 083

2025 Overall GRAND TOTAL Distribution of Caseload Change* Percentage (%) of Caseload 2024 15.4% 2025 +220 15% 15.0% Criminal 2.9% 🔺 Criminal 644 +18 4,281 62% +75 61.9% 2,651 2.9% ▲ 63.4% Civil Civil 949 22% 16.2% ▲ +132 20.1% 22.2% 2025 ■ **Civil Commitments** 1% -11.9% **▼** 2024 **Civil Commitments** 1.0% 0.9% 37 **GRAND TOTAL** 4,281 100% 5.4% ▲ +220 **GRAND TOTAL** 100% 100%

Filings by Division & Code

Division	Case Type Description	Code	Summary	Change	% Change	Absolute Change
Crimainal	Misdemeanor	M	336	▼	-12.5%	-48
Criminal	Felony	F	128	A	+14.3%	+16
	Capias	CA	81	A	+30.6%	+19
	Show Cause	SC	69	A	+53.3%	+24
	Civil Violation	CV	18	\leftrightarrow		-
	Restricted Operators License	RL	11	A	+120.0%	+6
	Motion	MO	1	A	-	+1
	Total		644	A	2.9%	+18
Traffic	Infraction	I	2,013	A	+0.4%	+9
Hairic	Misdemeanor	M	581	A	+14.4%	+73
	Capias	CA	25	A	+13.6%	+3
	Show Cause	SC	24	▼	-29.4%	-10
	Felony	F	6	A	+200.0%	+4
	Civil Violation	CV	1	\Leftrightarrow		-
	Restricted Operators License	RL	1	▼	-75.0%	-3
	Motion	MO	0	▼	-100.0%	-1
	Total		2,651	A	2.9%	+75
Civil	Warrant in Debt	WD	522	A	+54.0%	+183
CIVII	Garnishment	GA	249	A	+1.2%	+3
	Other	OT	56	▼	-6.7%	-4
	Unlawful Detainer	UD	25	▼	-46.8%	-22
	Bond Forfeiture	BF	21	A	+200.0%	+14
	Admin License	AL	20	▼	-52.4%	-22
	Preliminary Protective Order	PP	20	▼	-31.0%	-9
	Detinue	DT	13	▼	-51.9%	-14
	Impoundment	IM	9	A	+50.0%	+3
	Protective Order	PO	6	▼	-33.3%	-3
	Abstract	AJ	2	A	+100.0%	+1
	Interrogatory	IN	2	A	+100.0%	+1
	Show Cause	SC	2	▼	-33.3%	-1
	Capias	CA	1	A	-	+1
	Petition-Restore Arms	PR	1		-	+1
	Total		949	A	16.2%	+132
Civil	Temporary Detention Order	TD	26		+4.0%	+1
Commitments	Emergency Custody Order	EC	11	▼	-31.3%	-5
	Mental Commitment	MC	0	▼	-100.0%	-1
	Total		37	▼	-11.9%	-5
	GRAND TOTAL		4,281	A	5.4%	+220

Category	Summary	Change	% Change	Absolute Change
Felony	134	A	+17.5%	+20
Garnishment	251	A	+1.6%	+4
General Civil	538	A	+45.4%	+168
Infraction/Civil Violation	2,032	A	+0.4%	+9
Landlord /Tenant	25	▼	-46.8%	-22

^{*} Compared to same time period as previous year

^{**} Case Type Categories are defined in the 2017 Virginia Judicial Workload Assessment

CPSS - GCMS CASELOAD STATISTICS OF THE GENERAL January 2025 thru May 2025 Filings (Compared to January 2024 thr	District: 10	Halifax FIPS: 083		
Misdemeanor	929	A	+3.1%	+28
Other	346	A	+7.8%	+25
Protective Orders	26	▼	-31.6%	-12
GRAND TOTAL	4,281	A	5.4%	+220

^{*} Compared to same time period as previous year

LunenburgDistrict: 10 FIPS: 111

January 2025 thru May 2025 Filings (Compared to January 2024 thru May 2024)

2025 Overall GRAND TOTAL Distribution of Caseload Percentage (%) of Caseload Change* 2024 17.8% 2025 +269 9% 9.0% Criminal -35.3% ▼ Criminal 112 -61 1,241 +341 915 74% 59.4% ▲ 73.7% 59.1% Civil Civil 204 16% -8.9% ▼ -20 23.0% 16.4% 2025 **Civil Commitments** 1% 900.0% 🔺 2024 +9 **Civil Commitments** 0.1% 0.8% 10 **GRAND TOTAL** 1,241 100% 27.7% 🛦 +269 **GRAND TOTAL** 100% 100%

Filings by Division & Code

Division	Case Type Description	Code	Summary	Change	% Change	Absolute Change
Criminal	Misdemeanor	M	68	▼	-37.6%	-41
Criminai	Felony	F	23	▼	-37.8%	-14
	Show Cause	SC	12	▼	-25.0%	-4
	Capias	CA	5	▼	-28.6%	-2
	Civil Violation	CV	4	\leftrightarrow		
	Total		112	▼	-35.3%	-61
Traffic	Infraction	I	746	A	+64.3%	+292
Haine	Misdemeanor	M	168	A	+43.6%	+51
	Show Cause	SC	1	\Leftrightarrow		-
	Capias	CA	0	▼	-100.0%	-1
	Felony	F	0	▼	-100.0%	-1
	Total		915	A	59.4%	+341
Civil	Warrant in Debt	WD	97	▼	-10.2%	-11
CIVII	Garnishment	GA	55	A	+3.8%	+2
	Other	ОТ	16	A	-30.4%	-7
	Unlawful Detainer	UD	12	▼	-33.3%	-6
	Protective Order	PO	8	\leftrightarrow		_
	Preliminary Protective Order	PP	7	▼	-22.2%	-2
	Show Cause	SC	3	A	-	+3
	Admin License	AL	2	A	+100.0%	+1
	Detinue	DT	2	A	+100.0%	+1
	Bond Forfeiture	BF	1	A	-	+1
	Impoundment	IM	1	A	_	+1
	Abstract	AJ	0	▼	-100.0%	-1
	Interrogatory	IN	0	▼	-100.0%	-2
	Total		204	▼	-8.9%	-20
Civil	Temporary Detention Order	TD	9	A	+800.0%	+8
Commitments	Emergency Custody Order	EC	1		_	+1
Commitments	Total		10	A	900.0%	+9
	GRAND TOTAL		1,241	A	27.7%	+269

Category	Summary	Change	% Change	Absolute Change
Felony	23	▼	-39.5%	-15
Garnishment	55	\blacksquare		0
General Civil	101	A	-8.2%	-9
Infraction/Civil Violation	750	A	+63.8%	+292
Landlord /Tenant	12	▼	-33.3%	-6
Misdemeanor	236	A	+4.4%	+10
Other	49	A	-2.0%	-1
Protective Orders	15	▼	-11.8%	-2
GRAND TOTAL	1,241	A	27.7%	+269

^{*} Compared to same time period as previous year

^{**} Case Type Categories are defined in the 2017 Virginia Judicial Workload Assessment

Mecklenburg
District: 10 FIPS: 117

January 2025 thru May 2025 Filings (Compared to January 2024 thru May 2024)

2025 Overall GRAND TOTAL Distribution of Caseload Change* Percentage (%) of Caseload 2025 2024 9.2% -596 9% Criminal -13.6% **▼** -79 Criminal 8.8% 504 5,725 75% -11.6% **T** 77.2% 75.3% 4,313 -567 Civil Civil 869 15% 7.7% ▲ +62 12.8% 15.2% 2025 **Civil Commitments** 1% -23.5% **T** 2024 -12 **Civil Commitments** 0.8% 0.7% 39 **GRAND TOTAL** 5,725 100% -596 -9.4% **▼ GRAND TOTAL** 100% 100%

Filings by Division & Code

Division	Case Type Description	Code	Summary	Change	% Change	Absolute Change
Criminal	Misdemeanor	M	281	▼	-17.6%	-60
Crimina	Felony	F	94	▼	-19.0%	-22
	Show Cause	SC	72	A	+28.6%	+16
	Capias	CA	46	▼	-14.8%	-8
	Civil Violation	CV	11	▼	-31.3%	-5
	Total		504	▼	-13.6%	-79
Traffic	Infraction	I	3,242	▼	-11.1%	-405
Hairic	Misdemeanor	M	1,048	▼	-13.0%	-156
	Capias	CA	10	A	+25.0%	+2
	Show Cause	SC	7	▼	-50.0%	-7
	Felony	F	5	\Leftrightarrow		-
	Civil Violation	CV	1_		-50.0%	-1
	Total		4,313	▼	-11.6%	-567
Civil	Warrant in Debt	WD	433	A	+36.2%	+115
CIVII	Garnishment	GA	240	A	+20.0%	+40
	Other	OT	40	A	-16.7%	-8
	Detinue	DT	38	▼	-39.7%	-25
	Unlawful Detainer	UD	38	▼	-44.9%	-31
	Admin License	AL	19	A	+18.8%	+3
	Protective Order	PO	16	▼	-23.8%	-5
	Preliminary Protective Order	PP	14	▼	-30.0%	-6
	Bond Forfeiture	BF	13	▼	-40.9%	-9
	Impoundment	IM	9	▼	-18.2%	-2
	Interrogatory	IN	4	A	+33.3%	+1
	Abstract	AJ	1	▼	-85.7%	-6
	Motion for Judgment	MJ	1	▼	-80.0%	-4
	Overweight	OC	1	A	-	+1
	Show Cause	SC	1	▼	-66.7%	-2
	Tenants Assertion	TA	1	A	-	+1
	Petition-Restore Arms	PR	0		-100.0%	-1
	Total		869	A	7.7%	+62
Civil	Temporary Detention Order	TD	18	▼	-41.9%	-13
Commitments	Emergency Custody Order	EC	16	▼	-15.8%	-3
Committeents	Mental Commitment	MC	3	A	+200.0%	+2
	Medical Emergency Temporary Detention Order	MT	2	A	-	+2
	Total		39	▼	-23.5%	-12
	GRAND TOTAL		5,725	▼	-9.4%	-596

Category	Summary	Change	% Change	Absolute Change
Felony	99	▼	-18.2%	-22
Garnishment	244	A	+20.2%	+41
General Civil	476	▼	+22.4%	+87
Infraction/Civil Violation	3,255	A	-11.2%	-410
Landlord /Tenant	39	A	-43.5%	-30
Misdemeanor	1,329	▼	-14.0%	-216

^{*} Compared to same time period as previous year

^{**} Case Type Categories are defined in the 2017 Virginia Judicial Workload Assessment

CPSS - GCMS CASELOAD STATISTICS OF THE GENERAL DISTRICT COU

MecklenburgDistrict: 10 FIPS: 117

January 2025 thru May 2025 Filings (Compared to January 2024 thru May 2024)

Other	253	A	-12.2%	-35
Protective Orders	30	▼	-26.8%	-11
GRAND TOTAL	5,725	▼	-9.4%	-596

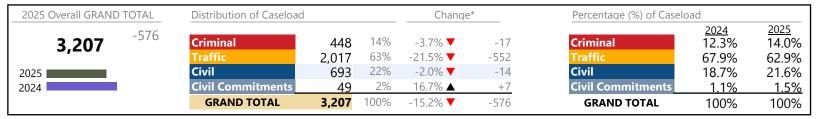
^{*} Compared to same time period as previous year

^{**} Case Type Categories are defined in the 2017 Virginia Judicial Workload Assessment

Prince Edward

January 2025 thru May 2025 Filings (Compared to January 2024 thru May 2024)

District: 10 FIPS: 147



Filings by Division & Code

Division	Case Type Description	Code	Summary	Change	% Change	Absolute Change
Criminal	Misdemeanor	M	255	▼	-13.9%	-41
Criminal	Felony	F	64	· ▼	-16.9%	-13
	Show Cause	SC	64	A	+3.2%	+2
	Civil Violation	CV	38	A	+280.0%	+28
	Capias	CA	27	A	+35.0%	+7
	Total		448	▼	-3.7%	-17
Traffic	Infraction	I	1,756	▼	-23.0%	-526
Hailic	Misdemeanor	M	253	▼	-5.9%	-16
	Capias	CA	3	▼	-57.1%	-4
	Felony	F	2	▼	-71.4%	-5
	Show Cause	SC	2	▼	-33.3%	-1
	Civil Violation	CV	1	\leftrightarrow		-
	Total		2,017	▼	-21.5%	-552
Civil	Warrant in Debt	WD	308	A	+24.2%	+60
CIVII	Garnishment	GA	190	A	+9.8%	+17
	Unlawful Detainer	UD	55	▼	-51.8%	-59
	Other	OT	54	A	+38.5%	+15
	Detinue	DT	37	▼	-41.3%	-26
	Admin License	AL	23	▼	-25.8%	-8
	Preliminary Protective Order	PP	15	A	+15.4%	+2
	Protective Order	PO	4	▼	-50.0%	-4
	Impoundment	IM	2	A	-	+2
	Show Cause	SC	2	▼	-75.0%	-6
	Interrogatory	IN	1	▼	-50.0%	-1
	Motion for Judgment	MJ	1	▼	-66.7%	-2
	Overweight	OC	1	A	-	+1
	Abstract	AJ	0	▼	-100.0%	-2
	Restricted Operators License	RL	0	▼	-100.0%	-1
	Tenants Assertion	TA	0	▼	-100.0%	-2
	Total		693	▼	-2.0%	-14
Civil	Temporary Detention Order	TD	29	A	+11.5%	+3
Commitments	Emergency Custody Order	EC	17	A	+13.3%	+2
	Mental Commitment	MC	2	A	-	+2
	Medical Emergency Temporary Detention Order	MT	1_	\Leftrightarrow		
	Total		49	A	16.7%	+7
	GRAND TOTAL		3,207	▼	-15.2%	-576

Category	Summary	Change	% Change	Absolute Change
Felony	66	▼	-21.4%	-18
Garnishment	191	▼	+9.1%	+16
General Civil	347	A	+10.5%	+33
Infraction/Civil Violation	1,796	A	-21.7%	-497
Landlord /Tenant	55	▼	-52.6%	-61
Misdemeanor	508	▼	-10.2%	-58
Other	225	A	+5.1%	+11

^{*} Compared to same time period as previous year

^{**} Case Type Categories are defined in the 2017 Virginia Judicial Workload Assessment

January 2025 thru May 2025 Filings (Compared to January 2024 thru May 2024)

Prince Edward
District: 10 FIPS: 147

 Protective Orders
 19
 ▼
 -9.5%
 -7

 GRAND TOTAL
 3,207
 ▼
 -15.2%
 -570

^{*} Compared to same time period as previous year

^{**} Case Type Categories are defined in the 2017 Virginia Judicial Workload Assessment

January 2025 thru May 2025 Filings (Compared to January 2024 thru May 2024)

Amelia

District: 11 FIPS: 007

2025 Overall GRAND TOTAL	Distribution of Caseload		Change*		Percentage (%) of Caseload			
2,081 +731	Criminal Traffic	243 1.475	12% 71%	78.7% ▲ 55.9% ▲	+107 +529	Criminal Traffic	<u>2024</u> 10.1% 70.1%	2025 11.7% 70.9%
2025	Civil Commitments	356	17% 0%	34.8% ▲ 75.0% ▲	+92	Civil Commitments	19.6% 0.3%	17.1% 0.3%
2024	GRAND TOTAL	2,081	100%	54.1% ▲	+731	GRAND TOTAL	100%	100%

Filings by Division & Code

Division	Case Type Description	Code	Summary	Change	% Change	Absolute Change
Criminal	Misdemeanor	M	163	A	+123.3%	+90
Criminai	Felony	F	35	A	+2.9%	+1
	Show Cause	SC	20	A	+66.7%	+8
	Civil Violation	CV	18	A	+200.0%	+12
	Capias	CA	7	▼	-36.4%	-4
	Total		243	A	78.7%	+107
Traffic	Infraction	I	993	A	+38.3%	+275
Hailic	Misdemeanor	M	402	A	+96.1%	+197
	Show Cause	SC	65	A	+490.9%	+54
	Capias	CA	12	A	+71.4%	+5
	Felony	F	3	A	+50.0%	+1
	Civil Violation	CV	0	▼	-100.0%	-1
	Restricted Operators License	RL	0	▼	-100.0%	-2
	Total		1,475	A	55.9%	+529
Civil	Warrant in Debt	WD	199	A	+35.4%	+52
Civii	Garnishment	GA	95	A	+30.1%	+22
	Other	OT	17	A	+325.0%	+13
	Admin License	AL	12	▼	-20.0%	-3
	Protective Order	PO	10	A	+400.0%	+8
	Preliminary Protective Order	PP	9	A	+350.0%	+7
	Interrogatory	IN	3	<u> </u>	-	+3
	Unlawful Detainer	UD	3	<u> </u>	-75.0%	-9
	Abstract	AJ	2	•	-50.0%	-2
	Impoundment	IM	2	↔		-
	Show Cause	SC	2	A	-	+2
	Capias	CA]	_	-	+1
	Detinue	DT	250		-66.7% 34.8%	-2
	Total		356			+92
Civil	Temporary Detention Order	TD	5	A	+66.7%	+2
Commitments	Emergency Custody Order	EC			+100.0%	+1
	Total		7	A	75.0%	+3
	GRAND TOTAL		2,081	A	54.1%	+731

Category	Summary	Change	% Change	Absolute Change
Felony	38	A	+5.6%	+2
Garnishment	98	A	+34.2%	+25
General Civil	201	▼	+33.1%	+50
Infraction/Civil Violation	1,011	A	+39.4%	+286
Landlord /Tenant	3	▼	-75.0%	-9
Misdemeanor	565	A	+101.8%	+285
Other	146	A	+111.6%	+77
Protective Orders	19	A	+375.0%	+15
GRAND TOTAL	2,081	A	54.1%	+731

^{*} Compared to same time period as previous year

^{**} Case Type Categories are defined in the 2017 Virginia Judicial Workload Assessment

District: 11 FIPS: 007

Amelia


January 2025 thru May 2025 Filings (Compared to January 2024 thru May 2024)

^{*} Compared to same time period as previous year

Dinwiddie

January 2025 thru May 2025 Filings (Compared to January 2024 thru May 2024)

District: 11 FIPS: 053



Filings by Division & Code

Division	Case Type Description	Code	Summary	Change	% Change	Absolute Change
Criminal	Misdemeanor	M	188	▼	-43.4%	-144
Cilililiai	Felony	F	78	▼	-35.0%	-42
	Capias	CA	23	▼	-54.9%	-28
	Show Cause	SC	11	▼	-8.3%	-1
	Civil Violation	CV	9	▼	-30.8%	-4
	Total		309	▼	-41.5%	-219
Traffic	Infraction	I	3,315	A	+10.9%	+327
Hairie	Misdemeanor	M	989	▼	-10.6%	-117
	Capias	CA	27	▼	-54.2%	-32
	Show Cause	SC	3	A	+200.0%	+2
	Civil Violation	CV	1	A	-	+ 1
	Restricted Operators License	RL	1		-	+1
	Total		4,336		4.4%	+182
Civil	Warrant in Debt	WD	508	A	+49.9%	+169
CIVII	Garnishment	GA	355	A	+20.3%	+60
	Unlawful Detainer	UD	51	▼	-46.9%	-4!
	Other	OT	19	▼	-48.6%	-18
	Preliminary Protective Order	PP	11	A	+10.0%	+ '
	Admin License	AL	9	\leftrightarrow		
	Abstract	AJ	8	A	+60.0%	+3
	Protective Order	PO	8	▼	-33.3%	-2
	Show Cause	SC	8	\Leftrightarrow		
	Detinue	DT	6	A	+20.0%	+
	Tenants Assertion	TA	2	A	-	+2
	Impoundment	IM	1	▼	-66.7%	-2
	Interrogatory-Not	IC	11	<u> </u>	-66.7%	-2
	Petition-Restore Arms	PR	1	▼	-66.7%	-2
	Motion for Judgment	MJ	0	▼	-100.0%	-[
	Total		988	A	19.0%	+158
Civil	Other	ОТ	176	A	+1.1%	+2
	Mental Commitment	MC	130	A	+15.0%	+17
	Temporary Detention Order	TD	18	A	+28.6%	+4
	Emergency Custody Order	EC	12		-25.0%	-4
	Total		336	A	6.0%	+19

Category	Summary	Change	% Change	Absolute Change
Felony	78	▼	-35.0%	-42
Garnishment	355	A	+20.3%	+60
General Civil	515	▼	+46.3%	+163
Infraction/Civil Violation	3,325	A	+10.8%	+324
Involuntary Civil Commitments	176	A	+1.1%	+2
Landlord /Tenant	53	A	-44.8%	-43
Misdemeanor	1,178	A	-18.1%	-260
Other	270	▼	-18.4%	-61

^{*} Compared to same time period as previous year

^{**} Case Type Categories are defined in the 2017 Virginia Judicial Workload Assessment

DinwiddieDistrict: 11 FIPS: 053

January 2025 thru May 2025 Filings (Compared to January 2024 thru May 2024)

-13.6% -3

GRAND TOTAL

Protective Orders

5,969

19

A

2.4%

. . . .

^{*} Compared to same time period as previous year

Nottoway
District: 11 FIPS: 135

January 2025 thru May 2025 Filings (Compared to January 2024 thru May 2024)

2025 Overall GRAND TOTAL Distribution of Caseload Change* Percentage (%) of Caseload 2024 11.2% 2025 +149 14% 13.9% Criminal 31.9% ▲ +79 Criminal 327 2,358 58% 61.2% 57.7% 1,360 0.6% +8 Civil Civil 453 19% 18.6% ▲ +71 17.3% 19.2% 2025 **Civil Commitments** 9% -4.0% **▼** 2024 218 -9 **Civil Commitments** 10.3% 9.2% **GRAND TOTAL** 2,358 100% +149 6.7% ▲ **GRAND TOTAL** 100% 100%

Filings by Division & Code

Division	Case Type Description	Code	Summary	Change	% Change	Absolute Change
Criminal	Misdemeanor	M	219	A	+49.0%	+72
Criminal	Felony	F	59	▼	-9.2%	-6
	Show Cause	SC	25	A	+47.1%	+8
	Capias	CA	17	A	+21.4%	+3
	Civil Violation	CV	7	A	+40.0%	+2
	Total		327	A	31.9%	+79
Traffic	Infraction	I	1,137	A	+5.5%	+59
Hailic	Misdemeanor	M	199	▼	-22.3%	-57
	Capias	CA	11	A	+57.1%	+4
	Show Cause	SC	10	A	+25.0%	+2
	Civil Violation	CV	1	A	-	+1
	Felony	F	1	▼	-66.7%	-2
	Other	0	1	A	-	+1
	Total		1,360	A	0.6%	+8
Civil	Warrant in Debt	WD	225	A	+39.8%	+64
CIVII	Garnishment	GA	101	A	+20.2%	+17
	Unlawful Detainer	UD	35	▼	-25.5%	-12
	Detinue	DT	28	▼	-12.5%	-4
	Other	OT	23	A	+4.5%	+1
	Admin License	AL	13	A	+225.0%	+9
	Protective Order	PO	12	\Leftrightarrow		
	Preliminary Protective Order	PP	10	A	+42.9%	+3
	Motion for Judgment	MJ	4	A	+300.0%	+3
	Abstract	AJ	1	▼	-66.7%	-2
	Show Cause	SC	1	▼	-75.0%	-3
	Bond Forfeiture	BF	0	▼	-100.0%	-1
	Counterclaim	CC	0	▼	-100.0%	-2
	Impoundment	IM	0	▼	-100.0%	-1
	Petition-Restore Arms	PR	0	▼	-100.0%	-1
	Total		453	A	18.6%	+71
Civil	Mental Commitment	MC	160	▼	-2.4%	-4
Commitments	Other	ОТ	36	▼	-14.3%	-6
	Temporary Detention Order	TD	15	\leftrightarrow		-
	Emergency Custody Order	EC	7		+16.7%	+1
	Total		218	▼	-4.0%	-9
	GRAND TOTAL		2,358		6.7%	+149

Category	Summary	Change	% Change	Absolute Change
Felony	60	▼	-11.8%	-8
Garnishment	101	A	+20.2%	+17
General Civil	259	A	+32.1%	+63
Infraction/Civil Violation	1,146	A	+5.8%	+63
Involuntary Civil Commitments	36	▼	-14.3%	-6
Landlord /Tenant	35	▼	-25.5%	-12
Misdemeanor	418	A	+3.7%	+15

^{*} Compared to same time period as previous year

^{**} Case Type Categories are defined in the 2017 Virginia Judicial Workload Assessment

	CPSS - GCMS	CASELOAD	STATISTICS	OF THE GENERAL	L DISTRICT COURTS
--	--------------------	-----------------	-------------------	-----------------------	-------------------

January 2025 thru May 2025 Filings (Compared to January 2024 thru May 2024)

NottowayDistrict: 11 FIPS: 135

Other	281	•	+5.2%	+14
Protective Orders	22	A	+15.8%	+3
GRAND TOTAL	2,358	A	6.7%	+149

^{*} Compared to same time period as previous year

PetersburgDistrict: 11 FIPS: 730

January 2025 thru May 2025 Filings (Compared to January 2024 thru May 2024)

2025 Overall GRAND TOTAL	Distribution of Caseload Change*		je*	Percentage (%) of Caseload				
11,068 +1,093	Criminal Traffic	1,120 4.640	10% 42%	-7.5% ▼ 35.3% ▲	-91 +1,210	Criminal Traffic	<u>2024</u> 12.1% 34.4%	2025 10.1% 41.9%
2025	Civil Civil Commitments	3,641 1,667	33% 15%	-1.8% ▼ 2.6% ▲	-68 +42	Civil Commitments	37.2% 16.3%	32.9% 15.1%
	GRAND TOTAL	11,068	100%	11.0% ▲	+1,093	GRAND TOTAL	100%	100%

Filings by Division & Code

<u> </u>						
Division	Case Type Description	Code	Summary	Change	% Change	Absolute Change
Criminal	Misdemeanor	M	619	A	+0.7%	+4
Cililia	Felony	F	338	A	+0.9%	+3
	Capias	CA	85	▼	-42.6%	-63
	Show Cause	SC	63	▼	-38.2%	-39
	Civil Violation	CV	15		+36.4%	+4
	Total		1,120	▼	-7.5%	-91
Traffic	Infraction	I	3,535	A	+57.9%	+1,296
Hairic	Misdemeanor	M	936	▼	-15.1%	-167
	Civil Violation	CV	100	A	+9,900.0%	+99
	Capias	CA	24	▼	-17.2%	-5
	Show Cause	SC	17	A	+325.0%	+13
	Felony	F	14	▼	-48.1%	-13
	Other	0	14	A	+40.0%	+4
	Restricted Operators License	RL	0	▼	-100.0%	-17
	Total		4,640	A	35.3%	+1,210
Civil	Warrant in Debt	WD	1,215	A	+35.9%	+321
CIVII	Garnishment	GA	1,209	A	+1.2%	+14
	Unlawful Detainer	UD	902	▼	-28.4%	-357
	Bond Forfeiture	BF	59	A	+13.5%	+7
	Show Cause	SC	50	A	+38.9%	+14
	Preliminary Protective Order	PP	47	▼	-4.1%	-2
	Other	OT	44	▼	-59.3%	-64
	Protective Order	PO	30	▼	-21.1%	-8
	Abstract	AJ	21	A	+23.5%	+4
	Detinue	DT	16	▼	-15.8%	-3
	Motion for Judgment	MJ	12	▼	-33.3%	-6
	Tenants Assertion	TA	12	A	+1,100.0%	+11
	Interrogatory	IN	11	▼	-15.4%	-2
	Petition-Restore Arms	PR	6	A	+200.0%	+4
	Admin License	AL	4	▼	-42.9%	-3
	Impoundment	IM	2	A	-	+2
	Capias	CA	1	A	_	+1
	Counterclaim	CC	0	▼	-100.0%	-1
	Total		3,641	▼	-1.8%	-68
Civil	Mental Commitment	MC	1,126	A	+2.6%	+28
Commitments	Other	OT	400	▼	-1.2%	-5
Communents	Temporary Detention Order	TD	103	A	+28.8%	+23
	Emergency Custody Order	EC	36	▼	-10.0%	-4
	Medical Emergency Temporary Detention Order	MT	2	\leftrightarrow		-
	Total		1,667	A	2.6%	+42
	GRAND TOTAL		11,068	A	11.0%	+1,093

Category	Summary	Change	% Change	Absolute Change
Felony	352	▼	-2.8%	-10
Garnishment	1,220	▼	+1.0%	+12
General Civil	1,251	A	+32.1%	+304

^{*} Compared to same time period as previous year

^{**} Case Type Categories are defined in the 2017 Virginia Judicial Workload Assessment

January 2025 thru May 2025 Filings (Compared to January 2024 thru May 2024)

PetersburgDistrict: 11 FIPS: 730

Infraction/Civil Violation	3,664	A	+62.1%	+1,403
Involuntary Civil Commitments	400	▼	-1.2%	-5
Landlord /Tenant	914	A	-27.5%	-346
Misdemeanor	1,555	▼	-10.4%	-180
Other	1,635	A	-4.4%	-75
Protective Orders	77	▼	-11.5%	-10
GRAND TOTAL	11,068	A	11.0%	+1,093

^{*} Compared to same time period as previous year

^{**} Case Type Categories are defined in the 2017 Virginia Judicial Workload Assessment

Powhatan

January 2025 thru May 2025 Filings (Compared to January 2024 thru May 2024)

District: 11 FIPS: 145

2025 Overall GRAND TOTAL	Distribution of Caseload			Change*		Percentage (%) of Caseload		
2,202 +23	Criminal Traffic	265 1.499	12% 68%	3.9% ▲ 1.6% ▲	+10 +23	Criminal Traffic	<u>2024</u> 11.7% 67.7%	2025 12.0% 68.1%
2025	Civil	427	19%	-3.8% ▼	-17	Civil	20.4%	19.4%
2024	Civil Commitments	11	0%	175.0% ▲	+7	Civil Commitments	0.2%	0.5%
	GRAND TOTAL	2,202	100%	1.1% ▲	+23	GRAND TOTAL	100%	100%

Filings by Division & Code

Division	Case Type Description	Code	Summary	Change	% Change	Absolute Change
Criminal	Misdemeanor	M	143	A	+4.4%	+6
	Felony	F	79	A	+14.5%	+10
	Show Cause	SC	18	▼	-14.3%	-3
	Capias	CA	15	A	+50.0%	+5
	Civil Violation	CV	10	▼	-44.4%	-8
	Total		265	A	3.9%	+10
Traffic	Infraction	I	1,248	A	+2.6%	+32
	Misdemeanor	M	229	▼	-5.4%	-13
	Capias	CA	8	▼	-11.1%	-1
	Felony	F	8	A	-	+8
	Show Cause	SC	6	▼	-33.3%	-3
	Total		1,499	A	1.6%	+23
Civil	Warrant in Debt	WD	230	▼	-14.5%	-39
CIVII	Garnishment	GA	115	A	+38.6%	+32
	Admin License	AL	22	A	+15.8%	+3
	Other	OT	13	A	+30.0%	+3
	Unlawful Detainer	UD	11	▼	-52.2%	-12
	Impoundment	IM	8	▼	-42.9%	-6
	Preliminary Protective Order	PP	7	▼	-36.4%	-4
	Protective Order	PO	6	▼	-14.3%	-1
	Abstract	AJ	3	A	+50.0%	+1
	Detinue	DT	3	▼	-25.0%	-1
	Interrogatory-Not	IC	3	A	-	+3
	Show Cause	SC	3	A	+200.0%	+2
	Interrogatory	IN	2	A	-	+2
	Zoning Violation	ZO	1	A	-	+1
	Motion for Judgment	MJ	0	▼	-100.0%	-1
	Total		427	▼	-3.8%	-17
Civil Commitments	Temporary Detention Order	TD	7	A	+133.3%	+4
	Other	OT	2	A	-	+2
	Emergency Custody Order	EC	1	\Leftrightarrow		-
	Mental Commitment	MC	1	A	-	+1
	Total		11	A	175.0%	+7
GRAND TOTAL			2,202	A	1.1%	+23

Category	Summary	Change	% Change	Absolute Change
Felony	87	A	+26.1%	+18
Garnishment	117	A	+41.0%	+34
General Civil	234	▼	-14.9%	-41
Infraction/Civil Violation	1,258	▼	+1.9%	+24
Involuntary Civil Commitments	2	A	-	+2
Landlord /Tenant	11	▼	-52.2%	-12
Misdemeanor	373	A	-1.6%	-6
Other	107	A	+9.2%	+9

^{*} Compared to same time period as previous year

^{**} Case Type Categories are defined in the 2017 Virginia Judicial Workload Assessment

Powhatan

January 2025 thru May 2025 Filings (Compared to January 2024 thru May 2024)

District: 11 FIPS: 145

Protective Orders	13	▼	-27.8%	-5
GRAND TOTAL	2,202	A	1.1%	+23

^{*} Compared to same time period as previous year

^{**} Case Type Categories are defined in the 2017 Virginia Judicial Workload Assessment

Chesterfield

January 2025 thru May 2025 Filings (Compared to January 2024 thru May 2024)

District: 12 FIPS: 041



Filings by Division & Code

Division	Case Type Description	Code	Summary	Change	% Change	Absolute Change
Criminal	Misdemeanor	M	2,322	▼	-5.9%	-14
Criminal	Felony	F	1,499	A	+5.5%	+7
	Capias	CA	474	▼	-0.6%	-
	Show Cause	SC	193	▼	-4.0%	-
	Civil Violation	CV	24	▼	-38.5%	-1
	Motion	MO	6	▼	-25.0%	-
	Restricted Operators License	RL	4		+300.0%	+3
	Total		4,522	▼	-2.0%	-93
Traffic	Infraction	I	9,761	A	+34.7%	+2,51
···a····c	Misdemeanor	M	5,614	A	+19.7%	+92
	Capias	CA	314	▼	-3.1%	-1
	Show Cause	SC	235	▼	-11.0%	-29
	Felony	F	126	▼	-10.0%	-14
	Motion	MO	68	▼	-10.5%	-{
	Civil Violation	CV	59	▼	-11.9%	-8
	Restricted Operators License	RL	8	▼	-77.8%	-28
	Other	0	2		-	+2
	Total		16,187	A	26.0%	+3,342
Civil	Warrant in Debt	WD	7,375	A	+18.1%	+1,131
	Garnishment	GA	4,417	A	+19.4%	+718
	Unlawful Detainer	UD	1,941	▼	-38.3%	-1,206
	Other	OT	423	A	+2.9%	+12
	Admin License	AL	245	A	+10.9%	+24
	Preliminary Protective Order	PP	236	A	+4.4%	+1(
	Protective Order	PO	234	A	+14.1%	+29
	Show Cause	SC	196	A	+7.7%	+14
	Abstract	AJ	153	A	+86.6%	+71
	Motion for Judgment	MJ	98	▼	-4.9%	-[
	Detinue	DT	60	A	+76.5%	+26
	Impoundment	IM	39	▼	-17.0%	-8
	Interrogatory	IN	27	▼	-71.0%	-66
	Bond Forfeiture	BF	25	▼	-35.9%	-14
	Interrogatory-Not	IC	22	A	+10.0%	+2
	Counterclaim	CC	15	A	+50.0%	+ [
	Tenants Assertion	TA	13	A	+8.3%	+1
	Capias	CA	8	▼	-27.3%	-3
	Petition-Restore Arms	PR	6	\leftrightarrow	200.00:	
	Third Party Claim	TH	4	A	+300.0%	+3
	Overweight	OC	1	<u> </u>	-	+1
	Mechanic's Lien	ML	0	<u> </u>	-100.0%	-[
	Petition to Require Blood Test	ВТ	0	•	-100.0%	-1
	Total		15,538		5.0%	+743
Civil	Temporary Detention Order	TD	128		-8.6%	-12
mmitments	Emergency Custody Order	EC	41	V	-12.8%	-(
	Medical Emergency Temporary Detention Order	MT	9	<u></u>	+350.0%	+]
	Mental Commitment	MC	0	<u> </u>	-100.0%	-2
	Total		178	*	-6.8%	-13
	GRAND TOTAL		36,425	A	12.3%	+3,979

 $[\]ensuremath{^{*}}$ Compared to same time period as previous year

^{**} Case Type Categories are defined in the 2017 Virginia Judicial Workload Assessment

Chesterfield

January 2025 thru May 2025 Filings (Compared to January 2024 thru May 2024)

District: 12 FIPS: 041

Filings by Major Case Category**				
Category	Summary	Change	% Change	Absolute Change
Felony	1,625	▼	+4.1%	+64
Garnishment	4,444	▼	+17.2%	+652
General Civil	7,700	A	+18.5%	+1,204
Infraction/Civil Violation	9,847	A	+33.9%	+2,494
Landlord /Tenant	1,954	▼	-38.1%	-1,205
Misdemeanor	7,948	A	+10.5%	+752
Other	2,437	A	-0.9%	-21
Protective Orders	470	A	+9.0%	+39
GRAND TOTAL	36,425	A	12.3%	+3,979

^{*} Compared to same time period as previous year

^{**} Case Type Categories are defined in the 2017 Virginia Judicial Workload Assessment

January 2025 thru May 2025 Filings (Compared to January 2024 thru May 2024)

Colonial Heights
District: 12 FIPS: 570

2025 Overall GRAND TOTAL Distribution of Caseload Change* Percentage (%) of Caseload 2025 20.6% 2024 25.1% +808 21% **Criminal** Criminal 928 0.3% +3 4,499 52% 2,352 45.1% ▲ +731 43.9% 52.3% Civil Civil 1,192 26% 6.7% ▲ +75 30.3% 26.5% 2025 ■ Civil Commitments 1% 2024 -3.6% **▼ Civil Commitments** 0.8% 0.6% 27 -1 **GRAND TOTAL** 4,499 100% 21.9% 🔺 +808 **GRAND TOTAL** 100% 100%

Filings by Division & Code

Division	Case Type Description	Code	Summary	Change	% Change	Absolute Change
Criminal	Misdemeanor	M	511	A	+4.7%	+23
Criminal	Felony	F	197	▼	-13.6%	-31
	Capias	CA	146	A	+9.0%	+12
	Show Cause	SC	67	A	+26.4%	+14
	Civil Violation	CV	7	▼	-68.2%	-15
	Total		928	A	0.3%	+3
Traffic	Infraction	I	1,700	A	+51.8%	+580
Haine	Misdemeanor	M	610	A	+37.1%	+165
	Capias	CA	19	▼	-44.1%	-15
	Felony	F	11	A	+57.1%	+4
	Show Cause	SC	10	▼	-23.1%	-3
	Civil Violation	CV	1	\Leftrightarrow		-
	Other	0	1	\leftrightarrow		-
	Total		2,352	A	45.1%	+731
Civil	Warrant in Debt	WD	535	A	+15.6%	+72
Civii	Garnishment	GA	357	A	+28.4%	+79
	Unlawful Detainer	UD	136	▼	-40.6%	-93
	Detinue	DT	50	A	+61.3%	+19
	Other	OT	29	A	+7.4%	+2
	Preliminary Protective Order	PP	18	A	+38.5%	+5
	Protective Order	PO	17	A	+41.7%	+5
	Admin License	AL	14	▼	-50.0%	-14
	Impoundment	IM	8	A	+166.7%	+5
	Show Cause	SC	7	A	+16.7%	+1
	Motion for Judgment	MJ	5	▼	-37.5%	-3
	Abstract	AJ	4	▼	-42.9%	-3
	Petition-Restore Arms	PR	4	A	+300.0%	+3
	Bond Forfeiture	BF	3	▼	-40.0%	-2
	Interrogatory	IN	3	▼	-25.0%	-1
	Tenants Assertion	TA	2	A	+100.0%	+1
	Interrogatory-Not	IC	0	▼	-100.0%	-1
	Total		1,192	A	6.7%	+75
Civil	Temporary Detention Order	TD	19	A	+11.8%	+2
Commitments	Financia m. Culata du Oudan	EC	8	▼	-27.3%	-3
communents	Total		27	▼	-3.6%	-1
	GRAND TOTAL		4,499		21.9%	+808

Category	Summary	Change	% Change	Absolute Change
Felony	208	A	-11.5%	-27
Garnishment	360	A	+27.7%	+78
General Civil	596	A	+18.3%	+92
Infraction/Civil Violation	1,709	▼	+49.4%	+565
Landlord /Tenant	138	A	-40.0%	-92
Misdemeanor	1,121	A	+20.2%	+188
Other	332	▼	-1.8%	-6

^{*} Compared to same time period as previous year

^{**} Case Type Categories are defined in the 2017 Virginia Judicial Workload Assessment

January 2025 thru May 2025 Filings (Compared to January 2024 thru May 2024)

Colonial Heights

District: 12 FIPS: 570

 Protective Orders
 35
 ▲
 +40.0%
 +10

 GRAND TOTAL
 4,499
 ▲
 21.9%
 +808


^{*} Compared to same time period as previous year

^{**} Case Type Categories are defined in the 2017 Virginia Judicial Workload Assessment

Richmond

January 2025 thru May 2025 Filings (Compared to January 2024 thru May 2024)

District: 13 FIPS: 760



Filings by Division & Code

Division	Case Type Description	Code	Summary	Change	% Change	Absolute Change
Cuircinal	Misdemeanor	M	2,064	▼	-2.5%	-52
Criminal	Felony	F	1,188	A	+13.4%	+140
	Capias	CA	397	▼	+5.3%	+20
	Show Cause	SC	145	▼	+22.9%	+27
	Civil Violation	CV	63	A	+53.7%	+22
	Restricted Operators License	RL	0	▼	-100.0%	-3
	Total		3,857	A	4.2%	+154
Traffic	Infraction	I	13,675	A	+31.5%	+3,279
Hailic	Misdemeanor	M	2,996	▼	-11.3%	-381
	Other	0	147	▼	-28.3%	-58
	Capias	CA	112	▼	-0.9%	-1
	Felony	F	61	▼	-28.2%	-24
	Show Cause	SC	40	▼	-32.2%	-19
	Restricted Operators License	RL	5	▼	-80.0%	-20
	Civil Violation	CV	3		+200.0%	+2
	Total		17,039	A .	19.5%	+2,778
Civil	Warrant in Debt	WD	8,105	▼	+25.1%	+1,628
Civii	Garnishment	GA	4,852	▼	-7.9%	-417
	Unlawful Detainer	UD	3,625	▼	-36.0%	-2,038
	Other	OT	591	▼	-5.9%	-37
	Motion for Judgment	MJ	237	A	+3.9%	+9
	Preliminary Protective Order	PP	224	A	+11.4%	+23
	Show Cause	SC	170	▼	-10.5%	-20
	Admin License	AL	78	A	+30.0%	+18
	Protective Order	PO	63	▼	-1.6%	-1
	Interrogatory	IN	62	<u> </u>	-31.1%	-28
	Detinue	DT	58	▼	-53.2%	-66
	Abstract	AJ	57	_	+16.3%	+8
	Tenants Assertion	TA	37	<u> </u>	-26.0%	-13
	Counterclaim	CC	17	_	-22.7%	-5
	Interrogatory-Not	IC	16	▼	-27.3%	-6
	Capias	CA	4		-63.6%	-7
	Impoundment	IM	1		-75.0%	-3
	Petition-Restore Arms	PR	1		-85.7%	-6
	Mechanic's Lien	ML	0		-100.0%	-1
	Total		18,198	<u> </u>	-5.0%	-962
Civil	Mental Commitment	MC	595	<u> </u>	-15.6%	-110
Commitments	Temporary Detention Order	TD	504	_	-7.2%	-39
	Emergency Custody Order	EC	48	<u> </u>	-33.3%	-24
	Total		1,147	V	-13.1%	-173
	GRAND TOTAL		40,241	A	4.7%	+1,797

Category	Summary	Change	% Change	Absolute Change
Felony	1,249	▼	+10.2%	+116
Garnishment	4,914	▼	-8.3%	-445
General Civil	8,607	▼	+21.3%	+1,510

^{*} Compared to same time period as previous year

^{**} Case Type Categories are defined in the 2017 Virginia Judicial Workload Assessment

January 2025 thru May 2025 Filings (Compared to January 2024 thru May 2024)

RichmondDistrict: 13 FIPS: 760

GRAND TOTAL	40,241	A	4.7%	+1,797
Protective Orders	287	A	+8.3%	+22
Other	2,569	_	-5.3%	-144
Misdemeanor	5,065	▼	-8.3%	-456
Landlord /Tenant	3,662	▼	-35.9%	-2,051
Infraction/Civil Violation	13,888	A	+30.5%	+3,245
Infraction/Civil Violation	12 888	A	120.5%	122

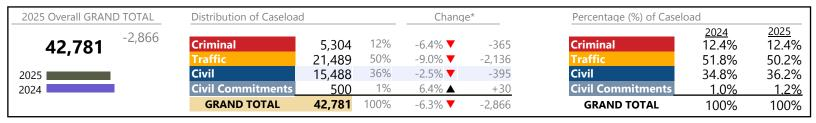
^{*} Compared to same time period as previous year

^{**} Case Type Categories are defined in the 2017 Virginia Judicial Workload Assessment

Henrico

January 2025 thru May 2025 Filings (Compared to January 2024 thru May 2024)

District: 14 FIPS: 087



Filings by Division & Code

Division	Case Type Description	Code	Summary	Change	% Change	Absolute Change
	Misdemeanor	M	,	▼	-2.0%	-59
Criminal	Felony	F	2,821 1,528	¥	-2.0% -16.5%	-301
	Capias	CA	751	Ă	+12.1%	+81
	Show Cause	SC		•	+ 12.1% -26.1%	-58
	Civil Violation		164		-26.1% -41.2%	
	Total	CV	40 5,304	▼	-41.2% - 6.4 %	-28 - 365
			•		-	
Traffic	Infraction	I	16,396	<u> </u>	-9.4%	-1,693
	Misdemeanor	M	4,798	*	-8.8%	-461
	Capias	CA	158	A	+9.0%	+13
	Felony	F	88	<u> </u>	+76.0%	+38
	Show Cause	SC	41		-24.1%	-13
	Restricted Operators License	RL	6	V	-78.6%	-22
	Civil Violation	CV	2	<u> </u>	- 0.00/	+2
	Total		21,489	▼	-9.0%	-2,136
Civil	Warrant in Debt	WD	7,073	A	+20.9%	+1,221
6	Garnishment	GA	4,677	A	+11.1%	+466
	Unlawful Detainer	UD	2,538	▼	-44.2%	-2,011
	Preliminary Protective Order	PP	189	A	+6.8%	+12
	Admin License	AL	180	▼	-16.3%	-35
	Protective Order	PO	149	▼	-0.7%	-1
	Other	OT	135	▼	-6.3%	-9
	Abstract	AJ	114	▼	-7.3%	-9
	Detinue	DT	89	▼	-20.5%	-23
	Motion for Judgment	MJ	85	▼	-17.5%	-18
	Show Cause	SC	78	A	+52.9%	+27
	Interrogatory	IN	33	▼	-35.3%	-18
	Bond Forfeiture	BF	31	A	+34.8%	+8
	Tenants Assertion	TA	31	A	+19.2%	+5
	Impoundment	IM	27	▼	-32.5%	-13
	Interrogatory-Not	IC	25	A	+66.7%	+10
	Counterclaim	CC	17	A	+13.3%	+2
	Overweight	OC	8	▼	-38.5%	-5
	Capias	CA	5	A	-	+5
	Petition-Restore Arms	PR	3	▼	-62.5%	-5
	Restricted Operators License	RL	1	▼	-66.7%	-2
	Crossclaim	CR	Ô	▼	-100.0%	-1
	Emergency Substantial Risk Order	SR	0	▼	-100.0%	-1
	Total		15,488	▼	-2.5%	-395
Civil	Temporary Detention Order	TD	283	A	+6.4%	+17
	Montal Commitment	MC	164	▼	-2.4%	-4
Commitments	Emergency Custody Order	EC	34	A	+47.8%	+11
	Other	ОТ	11	A	+83.3%	+5
	Medical Emergency Temporary Detention Order	MT	5	A	+25.0%	+1
	Medical Emergency Custody Order	ME	2	_	-33.3%	-1
	INTEGRAL EMERGENCY CUSTOOV CITOEL			•	55.570	
			1	A	_	+1
	Petition Total	PT	1 500	A	6.4%	+1 +30

^{*} Compared to same time period as previous year

^{**} Case Type Categories are defined in the 2017 Virginia Judicial Workload Assessment

January 2025 thru May 2025 Filings (Compared to January 2024 thru May 2024)

Henrico
District: 14 FIPS: 087

Filings by Major Case Category** Category % Change **Absolute Change** Summary Change Felony 1,616 -14.0% -263 Garnishment 4,710 +10.5% +448 General Civil 7,274 +19.1% +1,165 Infraction/Civil Violation 16,446 -9.5% -1,724 **Involuntary Civil Commitments** 12 +100.0% +6 Landlord /Tenant 2,569 -43.8% -2,006 Misdemeanor 7,626 -6.7% -544 New to Workload Study 0 -100.0% -1 2,190 Other +2.0% +42 **Protective Orders** 338 ▲ +3.4% +11 **GRAND TOTAL** -2,866 42,781 -6.3%


^{*} Compared to same time period as previous year

^{**} Case Type Categories are defined in the 2017 Virginia Judicial Workload Assessment

Caroline

January 2025 thru May 2025 Filings (Compared to January 2024 thru May 2024)

District: 15 FIPS: 033



Filings by Division & Code

Division	Case Type Description	Code	Summary	Change	% Change	Absolute Change
Criminal	Misdemeanor	M	294	▼	-12.5%	-42
Criminai	Felony	F	125	▼	-3.1%	-2
	Capias	CA	34	▼	-32.0%	-16
	Civil Violation	CV	20	A	+81.8%	+9
	Show Cause	SC	6	▼	-33.3%	-3
	Total		479	▼	-10.5%	-56
Traffic	Infraction	I	4,177	A	+88.4%	+1,960
Hailic	Misdemeanor	M	789	A	+41.1%	+230
	Capias	CA	46	A	+35.3%	+12
	Felony	F	8	▼	-33.3%	-2
	Show Cause	SC	8	A	+33.3%	+2
	Civil Violation	CV	0	▼	-100.0%	-2
	Total		5,028	A	77.7%	+2,198
Civil	Warrant in Debt	WD	700	A	+53.5%	+244
CIVII	Garnishment	GA	268	A	+34.0%	+68
	Other	OT	46	A	+27.8%	+1
	Unlawful Detainer	UD	35	▼	-45.3%	-2
	Admin License	AL	21	A	+23.5%	+
	Preliminary Protective Order	PP	20	A	+25.0%	+4
	Show Cause	SC	16	A	+128.6%	+
	Protective Order	PO	9	▼	-25.0%	-3
	Abstract	AJ	6	▼	-33.3%	-3
	Interrogatory	IN	6	A	+200.0%	+4
	Impoundment	IM	5	A	-	+!
	Detinue	DT	2	▼	-60.0%	-3
	Capias	CA	1	\leftrightarrow		
	Counterclaim	CC	1	A	-	+ '
	Petition-Restore Arms	PR	0	▼	-100.0%	
	Total		1,136	A	37.5%	+310
Civil Commitments	Temporary Detention Order	TD	27	\leftrightarrow		
	Emergency Custody Order	EC	2		-66.7%	-2
	Total		29	▼	-12.1%	-4
	GRAND TOTAL		6,672	A	58.0%	+2,448

Category	Summary	Change	% Change	Absolute Change
Felony	133	▼	-5.7%	-8
Garnishment	274	A	+35.6%	+72
General Civil	703	▼	+51.8%	+240
Infraction/Civil Violation	4,197	A	+88.2%	+1,967
Landlord /Tenant	35	▼	-45.3%	-29
Misdemeanor	1,083	A	+21.0%	+188
Other	218	A	+8.5%	+17
Protective Orders	29	\leftrightarrow	+3.6%	+1
GRAND TOTAL	6,672	A	58.0%	+2,448

^{*} Compared to same time period as previous year

^{**} Case Type Categories are defined in the 2017 Virginia Judicial Workload Assessment

Caroline
District: 15 FIPS: 033


January 2025 thru May 2025 Filings (Compared to January 2024 thru May 2024)

^{*} Compared to same time period as previous year

January 2025 thru May 2025 Filings (Compared to January 2024 thru May 2024)

Essex

District: 15 FIPS: 057



Filings by Division & Code

9,						
Division	Case Type Description	Code	Summary	Change	% Change	Absolute Change
Criminal	Misdemeanor	M	140	▼	-16.2%	-27
Criminai	Felony	F	29	▼	-3.3%	-1
	Capias	CA	23	A	+666.7%	+20
	Show Cause	SC	14	A	+180.0%	+9
	Civil Violation	CV	7	\Leftrightarrow		-
	Restricted Operators License	RL	1	A	-	+1
	Total		214	A	0.9%	+2
Traffic	Infraction	I	1,683	▼	-11.7%	-222
Trairie	Misdemeanor	M	248	▼	-16.8%	-50
	Capias	CA	7	A	+250.0%	+5
	Show Cause	SC	5	▼	-28.6%	-2
	Felony	F	3	A	+50.0%	+1
	Civil Violation	CV	0	▼	-100.0%	-1
	Total		1,946	▼	-12.1%	-269
Civil	Warrant in Debt	WD	181	A	+37.1%	+49
CIVII	Garnishment	GA	114	A	+16.3%	+16
	Detinue	DT	30	▼	-53.1%	-34
	Admin License	AL	11	A	+10.0%	+1
	Impoundment	IM	9	▼	-10.0%	-1
	Unlawful Detainer	UD	8	▼	-80.5%	-33
	Other	OT	4	▼	-88.2%	-30
	Protective Order	PO	4	▼	-73.3%	-11
	Abstract	AJ	2	▼	-33.3%	-1
	Interrogatory	IN	1	\leftrightarrow		-
	Motion for Judgment	MJ	1	A	-	+1
	Counterclaim	CC	0	▼	-100.0%	-1
	Show Cause	SC	0	▼	-100.0%	-2
	Total		365	▼	-11.2%	-46
Civil	Emergency Custody Order	EC	3	▼	-40.0%	-2
Commitments	Temporary Detention Order	TD	3	▼	-40.0%	-2
	Medical Emergency Temporary Detention Order	MT	2	A	-	+2
	Mental Commitment	MC	1	A	-	+1
	Total		9	▼	-10.0%	-1
	GRAND TOTAL		2,534	▼	-11.0%	-314

Category	Summary	Change	% Change	Absolute Change
Felony	32	A		0
Garnishment	115	A	+16.2%	+16
General Civil	212	A	+5.0%	+10
Infraction/Civil Violation	1,690	▼	-11.7%	-223
Landlord /Tenant	8	▼	-80.5%	-33
Misdemeanor	389	A	-16.3%	-76
Other	84	A	+3.7%	+3
Protective Orders	4	▼	-73.3%	-11

^{*} Compared to same time period as previous year

^{**} Case Type Categories are defined in the 2017 Virginia Judicial Workload Assessment

CPSS - GCMS CASELOAD STATISTICS OF THE GENERAL DISTRICT COURTS
January 2025 thru May 2025 Filings (Compared to January 2024 thru May 2024)

Essex

District: 15 FIPS: 057

GRAND TOTAL 2,534


-11.0%

-314

^{*} Compared to same time period as previous year

January 2025 thru May 2025 Filings (Compared to January 2024 thru May 2024)

Fredericksburg
District: 15 FIPS: 630



Filings by Division & Code

Division	Case Type Description	Code	Summary	Change	% Change	Absolute Change
Criminal	Misdemeanor	M	708	▼	-13.9%	-114
Criminal	Felony	F	320	A	+2.2%	+7
	Capias	CA	87	▼	-21.6%	-24
	Show Cause	SC	32	▼	-36.0%	-18
	Civil Violation	CV	19	▼	-36.7%	-11
	Restricted Operators License	RL	1	A	_	+1
	Total		1,167	▼	-12.0%	-159
Traffic	Infraction	I	1,956	▼	-19.5%	-475
Haine	Misdemeanor	M	499	▼	-25.2%	-168
	Civil Violation	CV	36	A	-	+36
	Capias	CA	34	▼	-26.1%	-12
	Felony	F	10	▼	-58.3%	-14
	Show Cause	SC	3	▼	-40.0%	-2
	Restricted Operators License	RL	0	▼	-100.0%	-4
	Total		2,538	▼	-20.1%	-639
Civil	Warrant in Debt	WD	1,302	A	+0.6%	+8
CIVII	Garnishment	GA	559	▼	-5.9%	-35
	Unlawful Detainer	UD	352	▼	-14.6%	-60
	Other	OT	58	A	+3.6%	+2
	Show Cause	SC	47	▼	-2.1%	-1
	Bond Forfeiture	BF	46	▼	-33.3%	-23
	Admin License	AL	44	▼	-42.9%	-33
	Abstract	AJ	37	A	+32.1%	+9
	Preliminary Protective Order	PP	36	A	+63.6%	+14
	Impoundment	IM	30	▼	-36.2%	-17
	Interrogatory	IN	15	A	+87.5%	+ 7
	Protective Order	PO	10	▼	-16.7%	-2
	Detinue	DT	3	▼	-81.3%	-13
	Motion for Judgment	MJ	1	A	-	+1
	Capias	CA	0	▼	-100.0%	-2
	Total		2,540	▼	-5.4%	-145
Civil	Mental Commitment	MC	266	▼	-9.5%	-28
ommitment	Temporary Detention Order	TD	78	A	+25.8%	+16
	Otner	OT	73	▼	-11.0%	- <u>G</u>
	Emergency Custody Order	EC	58	▼	-1.7%	-1
	Medical Emergency Temporary Detention Order	MT	0	▼	-100.0%	-1
	Total		475	▼	-4.6%	-23

Filings by Major Case Category**

Category	Summary	Change	% Change	Absolute Change
Felony	330	▼	-2.1%	-7
Garnishment	574	A	-4.7%	-28
General Civil	1,328	A	-0.1%	-1
Infraction/Civil Violation	2,011	A	-18.3%	-450
Involuntary Civil Commitments	73	▼	-11.0%	-9

6,720

GRAND TOTAL

-966

-12.6%

^{*} Compared to same time period as previous year

^{**} Case Type Categories are defined in the 2017 Virginia Judicial Workload Assessment

CPSS - GCMS CASELOAD STATISTICS OF THE GENERAL DISTRICT COURTS
January 2025 thru May 2025 Filings (Compared to January 2024 thru May 2024)

Fredericksburg
District: 15 FIPS: 630

Landlord /Tenant	352	▼	-14.6%	-60
Misdemeanor	1,208	_	-19.1%	-285
Other	798	▼	-14.7%	-138
Protective Orders	46		+35.3%	+12
GRAND TOTAL	6,720	▼	-12.6%	-966


^{*} Compared to same time period as previous year

^{**} Case Type Categories are defined in the 2017 Virginia Judicial Workload Assessment

Hanover

January 2025 thru May 2025 Filings (Compared to January 2024 thru May 2024)

District: 15 FIPS: 085



Filings by Division & Code

Criminal Felory Misdemeanor M 830 ▲ +8.1% Felory F 488 Å +14.3% Capias CA 139 Å +23.0% Show Cause SC 70 Å +37.3% Civil Violation CV 22 Y -42.1% Infaction I 4,030 Å +6.1% Misdemeanor M 2,010 Y -5.5% Capias CA 68 Å +11.1% Show Cause SC 16 Y -11.1% Felony F 15 Y -16.7% Restricted Operators License RL 7 Y -22.2% Civil Violation CV 4 A -1.9% Restricted Operators License RL 7 Y -22.2% Civil Violation CV 4 A -1.9% Civil Usolation CV 4 A -1.9% Civil	Division	Case Type Description	Code	Summary	Change	% Change	Absolute Change
Felony			M	-		_	+62
Capias Show Cause SC 70	Criminal						+61
Show Cause					_		+26
Civil Violation					_ _		+19
Total					▼		-16
Misdemeanor	,				A		+152
Misdemeanor	Troffic	Infraction	I	4,030	A	+6.1%	+231
Show Cause	Hailic	Misdemeanor	M	2,010	▼	-5.5%	-118
Felony F 15		Capias	CA	68	A	+11.5%	+7
Restricted Operators License		Show Cause	SC	16	▼	-11.1%	-2
Civil Violation			F	15	▼		-3
Total Civil		Restricted Operators License	RL	7	▼	-22.2%	-2
Civil Warrant in Debt WD 1,183			CV			-	+4
Garnishment		Total		6,150	A	1.9%	+117
Unlawful Detainer	Civil				A		+22
Other Preliminary Protective Order Protective Pro							+42
Preliminary Protective Order PP 59					▼		-81
Admin License					A		+4
Protective Order		· ·			-		+5
Show Cause					A		+4
Impoundment IM 39					A		+14
Bond Forfeiture					▼		-11
Motion for Judgment					_		+10
Detinue							-18
Abstract		_					-3
Interrogatory							-7
Counterclaim							-10
Tenants Assertion				6	▼	-62.5%	-10
Capias Third Party Claim TH 2 A +100.0% TH 2 Petition-Restore Arms PR 1 Interrogatory-Not IC 0 V -100.0% Total Civil Commitments Temporary Detention Order TD 36 A +5.9% Emergency Custody Order Mental Commitment MC 5 A +66.7% Petition PT 1 A +66.7% TEMPORARY TO				3	A	-	+3
Third Party Claim					_		+1
Petition-Restore Arms PR 1 ▲				2		+100.0%	+1
Interrogatory-Not IC 0 V -100.0%						-	+2
Civil Commitments Temporary Detention Order TD 36 ▲ +5.9% Commitments Emergency Custody Order EC 11 ▲ +22.2% Mental Commitment Petition MC 5 ▲ +66.7% Petition PT 1 ▲ -				-		-	+1
Civil Commitments Temporary Detention Order TD 36 ▲ +5.9% Commitments Emergency Custody Order EC 11 ▲ +22.2% Mental Commitment MC 5 ▲ +66.7% Petition PT 1 ▲ -			IC	V	•		
Commitments Emergency Custody Order Mental Commitment Petition EC 11 +22.2% Heber 11 +66.7% Petition T 11 A +22.2% A - Commitment D T T T T T T T T T T T T				·	<u> </u>		-32
Mental Commitment MC 5 ▲ +66.7% Petition PT 1 ▲ -	Civil						+2
Petition PT 1 \$\frac{1}{4} \frac{1}{6}.7\%	Commitments						+2
				5		+66.7%	+2
			PT	1_			+1
lotal 53 ▲ 15.2%		Total		53	A	15.2%	+7
GRAND TOTAL 10,228 ▲ 2.4%		GRAND TOTAL		10,228	A	2.4%	+244

Category	Summary	Change	% Change	Absolute Change
Felony	503	▼	+13.0%	+58
Garnishment	769	▼	+4.3%	+32
General Civil	1,221	A	+1.5%	+18

^{*} Compared to same time period as previous year

^{**} Case Type Categories are defined in the 2017 Virginia Judicial Workload Assessment

January 2025 thru May 2025 Filings (Compared to January 2024 thru May 2024)

Hanover
District: 15 FIPS: 085


Infraction/Civil Violation	4,056	A	+5.7%	+219
Involuntary Civil Commitments	1	A	-	+1
Landlord /Tenant	136	A	-37.0%	-80
Misdemeanor	2,847	▼	-2.0%	-58
Other	582	A	+6.4%	+35
Protective Orders	113	A	+20.2%	+19
GRAND TOTAL	10,228	A	2.4%	+244

^{*} Compared to same time period as previous year

^{**} Case Type Categories are defined in the 2017 Virginia Judicial Workload Assessment

January 2025 thru May 2025 Filings (Compared to January 2024 thru May 2024)

King GeorgeDistrict: 15 FIPS: 099



Filings by Division & Code

Division	Case Type Description	Code	Summary	Change	% Change	Absolute Change
Criminal	Misdemeanor	M	226	A	+10.2%	+21
Criminal	Felony	F	59	▼	-9.2%	-6
	Capias	CA	33	A	+65.0%	+13
	Show Cause	SC	30	A	+42.9%	+9
	Civil Violation	CV	10	▼	-69.7%	-23
	Total		358	A	4.1%	+14
Traffic	Infraction	I	1,838	A	+3.9%	+69
Hailic	Misdemeanor	M	357	▼	-2.7%	-10
	Capias	CA	15	A	+36.4%	+4
	Felony	F	12	▼	-14.3%	-2
	Show Cause	SC	2	▼	-50.0%	-2
	Civil Violation	CV	0	▼	-100.0%	-1
	Restricted Operators License	RL	0	▼	-100.0%	-1
	Total		2,224	A	2.6%	+57
Civil	Warrant in Debt	WD	288	A	+76.7%	+125
CIVII	Garnishment	GA	129	A	+19.4%	+21
	Unlawful Detainer	UD	51	▼	-31.1%	-23
	Admin License	AL	29	▼	-27.5%	-11
	Other	OT	12	A	-20.0%	-3
	Show Cause	SC	12	A	+50.0%	+4
	Preliminary Protective Order	PP	8	\leftrightarrow		-
	Interrogatory	IN	6	A	+50.0%	+2
	Protective Order	PO	5	▼	-37.5%	-3
	Detinue	DT	4	A	+300.0%	+3
	Impoundment	IM	4	▼	-33.3%	-2
	Abstract	AJ	2	▼	-66.7%	-4
	Overweight	OC	2	▼	-75.0%	-6
	Motion for Judgment	MJ	1	\leftrightarrow		-
	Tenants Assertion	TA	0	▼	-100.0%	-2
	Total		553	A	22.3%	+101
Civil	Temporary Detention Order	TD	5	▼	-44.4%	-4
Commitments	Emergency Custody Order	EC	0	▼	-100.0%	-3
	Total		5	▼	-58.3%	-7
· · · · · · · · · · · · · · · · · · ·						

Category	Summary	Change	% Change	Absolute Change
Felony	71	▼	-10.1%	-8
Garnishment	135	A	+20.5%	+23
General Civil	296	A	+78.3%	+130
Infraction/Civil Violation	1,850	▼	+2.2%	+39
Landlord /Tenant	51	▼	-32.9%	-25
Misdemeanor	583	▼	+1.7%	+10
Other	141	▼	-0.7%	-1
Protective Orders	13	▼	-18.8%	-3

^{*} Compared to same time period as previous year

^{**} Case Type Categories are defined in the 2017 Virginia Judicial Workload Assessment

January 2025 thru May 2025 Filings (Compared to January 2024 thru May 2024)

King GeorgeDistrict: 15 FIPS: 099

GRAND TOTAL 3,140 ▲ 5.5% +165


^{*} Compared to same time period as previous year

^{**} Case Type Categories are defined in the 2017 Virginia Judicial Workload Assessment

Lancaster

January 2025 thru May 2025 Filings (Compared to January 2024 thru May 2024)

District: 15 FIPS: 103



Filings by Division & Code

Division	Case Type Description Code	Summary	Change % Chang	e Absolute Change
Criminal	Misdemeanor M	157	-6.0	% -10
Criminal	Felony F	60	+53.89	% +21
	Capias	18	+125.09	
	Show Cause SC	12	+50.09	% +4
	Civil Violation CV	7	+16.79	% +1
	Restricted Operators License RL	1	A	- +1
	Total	255	▲ 11.89	
Traffic	Infraction I	807	+53.19	
Traine	Misdemeanor M	218	+165.99	
	Show Cause SC	9	+350.09	
	Felony F	5	+66.79	
	Capias CA	3	+200.09	
	Restricted Operators License RL	0	▼ -100.0°	
	Total	1,042	▲ 69.29	% + 426
Civil	Warrant in Debt WD	131	▼ -7.79	% -11
CIVII	Garnishment GA	71	+10.99	
	Admin License AL	18	+28.69	% +4
	Detinue DT	18	+80.09	
	Other OT	13	-23.59	
	Unlawful Detainer UD	12	-58.69	
	Preliminary Protective Order PP	7	-22.29	
	Impoundment IM	5	+400.09	% +4
	Abstract AJ	2	\leftrightarrow	-
	Capias	0	▼ -100.09	
	Interrogatory IN	0	-100.09	
	Show Cause SC	0	-100.09	
	Tenants Assertion TA	0	-100.09	
	Total	277	-6.79	6 -20
Civil	Mental Commitment MC	18	+50.09	+6
Commitments	Temporary Detention Order TD	7	\Leftrightarrow	-
	Other OT	3	+50.09	
	Emergency Custody Order EC	2	+100.09	
	Total	30	▲ 36.49	** +8
	GRAND TOTAL	1,604	▲ 37.99	6 +441
			· · · · · · · · · · · · · · · · · · ·	

Category	Summary	Change	% Change	Absolute Change
Felony	65	A	+54.8%	+23
Garnishment	71	▼	+4.4%	+3
General Civil	150	A	-2.6%	-4
Infraction/Civil Violation	814	A	+52.7%	+281
Involuntary Civil Commitments	3	A	+50.0%	+1
Landlord /Tenant	12	▼	-60.0%	-18
Misdemeanor	376	A	+50.4%	+126
Other	106	A	+41.3%	+31

^{*} Compared to same time period as previous year

^{**} Case Type Categories are defined in the 2017 Virginia Judicial Workload Assessment

January 2025 thru May 2025 Filings (Compared to January 2024 thru May 2024)

Lancaster
District: 15 FIPS: 103

 Protective Orders
 7
 ▼
 -22.2%

 GRAND TOTAL
 1,604
 ▲
 37.9%
 +44

^{*} Compared to same time period as previous year

^{**} Case Type Categories are defined in the 2017 Virginia Judicial Workload Assessment

Northumberland

FIPS: 133

District: 15

January 2025 thru May 2025 Filings (Compared to January 2024 thru May 2024)

2025 Overall GRAND TOTAL Distribution of Caseload Percentage (%) of Caseload Change* 2024 21.3% 2025 -34 19% Criminal Criminal 18.8% 124 -16.2% **▼** -24 660 51% -12.6% **T** 50.6% 334 -48 55.0% Civil Civil 196 30% 22.5% +36 23.1% 29.7% 2025 ■ **Civil Commitments** 1% 50.0% ▲ 0.9% 2024 +2 **Civil Commitments** 0.6% 6 **GRAND TOTAL** 660 100% -34 -4.9% **T GRAND TOTAL** 100% 100%

Filings by Division & Code

Division	Case Type Description	Code	Summary	Change	% Change	Absolute Change
Criminal	Misdemeanor	M	68	▼	-28.4%	-27
Criminai	Felony	F	41	A	+28.1%	+9
	Capias	CA	7	A	+16.7%	+1
	Show Cause	SC	5	▼	-50.0%	-5
	Civil Violation	CV	3	▼	-25.0%	-1
	Motion	MO	0	▼	-100.0%	-1
	Total		124	▼	-16.2%	-24
Traffic	Infraction	I	267	▼	-0.7%	-2
Hairic	Misdemeanor	M	65	▼	-38.7%	-41
	Capias	CA	1	\leftrightarrow		-
	Show Cause	SC	1	▼	-75.0%	-3
	Felony	F	0		-100.0%	-2
	Total		334	▼	-12.6%	-48
Civil	Warrant in Debt	WD	114	A	+58.3%	+42
CIVII	Garnishment	GA	39	A	+25.8%	+8
	Other	OT	10	▼	-28.6%	-4
	Unlawful Detainer	UD	10	▼	-41.2%	-7
	Admin License	AL	7	A	+250.0%	+5
	Protective Order	PO	6	▼	-14.3%	-1
	Preliminary Protective Order	PP	4	▼	-33.3%	-2
	Bond Forfeiture	BF	3	A	+200.0%	+2
	Interrogatory	IN	3	A	+50.0%	+1
	Abstract	AJ	0	▼	-100.0%	-2
	Detinue	DT	0	▼	-100.0%	-1
	Impoundment	IM	0	▼	-100.0%	-2
	Motion for Judgment	MJ	0	▼	-100.0%	-1
	Show Cause	SC	0	▼	-100.0%	-1
	Tenants Assertion	TA	0	▼	-100.0%	-1
	Total		196	A	22.5%	+36
Civil	Temporary Detention Order	TD	6		+50.0%	+2
<u>Commitment</u>	s Total		6		50.0%	+2
	GRAND TOTAL		660	▼	-4.9%	-34

Category	Summary	Change	% Change	Absolute Change
Felony	41	▼	+20.6%	+7
Garnishment	42	A	+27.3%	+9
General Civil	114	▼	+54.1%	+40
Infraction/Civil Violation	270	▼	-1.1%	-3
Landlord /Tenant	10	▼	-44.4%	-8
Misdemeanor	133	▼	-33.8%	-68
Other	40	▼	-16.7%	-8
Protective Orders	10	▼	-23.1%	-3
GRAND TOTAL	660	▼	-4.9%	-34

^{*} Compared to same time period as previous year

^{**} Case Type Categories are defined in the 2017 Virginia Judicial Workload Assessment

Northumberland
District: 15 FIPS: 133

January 2025 thru May 2025 Filings (Compared to January 2024 thru May 2024)

^{*} Compared to same time period as previous year

Richmond County
District: 15 FIPS: 159

January 2025 thru May 2025 Filings (Compared to January 2024 thru May 2024)

2025 Overall GRAND TOTAL Distribution of Caseload Change* Percentage (%) of Caseload 2024 13.3% 2025 +1497% 7.1% Criminal -41.1% **▼** -78 Criminal 1,581 112 757 48% +176 47.9% 30.3% ▲ 40.6% Civil Civil 710 45% 8.1% 🔺 +53 45.9% 44.9% 2025 **Civil Commitments** 0% -50.0% **▼** 2024 **Civil Commitments** 0.3% 0.1% **GRAND TOTAL** 1,581 100% +149 10.4% **GRAND TOTAL** 100% 100%

Filings by Division & Code

Case Type Description	Code	Summary	Change	% Change	Absolute Change
Misdemeanor	M	64	▼	-43.9%	-50
Felony	F	24	▼	-61.3%	-38
Capias	CA	15	A	+114.3%	+8
Show Cause	SC	8	A	+33.3%	+2
Motion	MO	1	A	-	+1
Restricted Operators License	RL	0		-100.0%	-1
Total		112	▼	-41.1%	-78
Infraction	I	656	A	+32.0%	+159
Misdemeanor	M	99	A	+19.3%	+16
Felony	F	1	\leftrightarrow		-
Show Cause	SC	1	A	-	+1
Total		757	A	30.3%	+176
Warrant in Debt	WD	649	A	+11.5%	+67
Garnishment	GA	33	A	+3.1%	+1
Unlawful Detainer	UD	10	▼	-50.0%	-10
Other	OT	8	▼	-11.1%	-1
	AL	5	A		+3
	IN	3	A	+200.0%	+2
	BF	1	A	-	+1
	PP	1	▼		-2
	CC	0	▼		-2
		0	▼		-3
		0	▼		-1
		0	▼		-1
	SC	0		-100.0%	-1
Total		710	A	8.1%	+53
Temporary Detention Order	TD	2	▼	-50.0%	-2
Total		2	▼	-50.0%	-2
GRAND TOTAL		1,581	A	10.4%	+149
	Misdemeanor Felony Capias Show Cause Motion Restricted Operators License Total Infraction Misdemeanor Felony Show Cause Total Warrant in Debt Garnishment Unlawful Detainer Other Admin License Interrogatory Bond Forfeiture Preliminary Protective Order Counterclaim Detinue Impoundment Motion for Judgment Show Cause Total Temporary Detention Order Total	Misdemeanor Felony Felony Capias CA Show Cause Motion Restricted Operators License Total Infraction Misdemeanor Felony Felony Fohow Cause Total Warrant in Debt Garnishment GA Unlawful Detainer Other Admin License Interrogatory Bond Forfeiture Preliminary Protective Order Counterclaim CCC Detinue Impoundment Motion for Judgment Show Cause Total Temporary Detention Order TD Total	Misdemeanor M 64 Felony F 24 Capias CA 15 Show Cause SC 8 Motion MO 1 Restricted Operators License RL 0 Total 112 Infraction I 656 Misdemeanor M 99 Felony F 1 Show Cause SC 1 Total 757 Warrant in Debt WD 649 Garnishment GA 33 Unlawful Detainer UD 10 Other OT 8 Admin License AL 5 Interrogatory IN 3 Bond Forfeiture BF 1 Preliminary Protective Order PP 1 Counterclaim CC 0 Detinue DT 0 Impoundment IM 0 Motion for Judgment	Misdemeanor M 64 Y Felony F 24 Y Capias CA 15 A Show Cause SC 8 A Motion MO 1 A Restricted Operators License RL 0 Y Restricted Operators License RL 0 Y Infraction I 656 A Misdemeanor M 99 A Felony F 1 9 Show Cause SC 1 A Total T57 A A Warrant in Debt WD 649 A Garnishment GA 33 A Unlawful Detainer UD 10 Y Other OT 8 Y Admin License AL 5 A Interrogatory IN 3 A Bond Forfeiture BF 1 A <tr< td=""><td>Misdemeanor M 64 ▼ -43.9% Felony F 24 ▼ -61.3% Capias CA 15 ▲ +114.3% Show Cause SC 8 ▲ +33.3% Motion MO 1 ▲ Restricted Operators License RL 0 ▼ -100.0% Total 112 ▼ -41.1% Infraction I 656 ▲ +32.0% Misdemeanor M 99 ▲ +19.3% Felony F 1 ● Felony F 1 ● Felony F 1 ● Felony F 1 ● Show Cause SC 1 ▲ -1.1% Merant in Debt WD 649 ▲ +11.5% Garnishment GA 33 ▲ +3.1% Unlawful Detainer UD 10 ▼ -50.0% Other OT 8 ▼ -11.1% Admin License AL 5</td></tr<>	Misdemeanor M 64 ▼ -43.9% Felony F 24 ▼ -61.3% Capias CA 15 ▲ +114.3% Show Cause SC 8 ▲ +33.3% Motion MO 1 ▲ Restricted Operators License RL 0 ▼ -100.0% Total 112 ▼ -41.1% Infraction I 656 ▲ +32.0% Misdemeanor M 99 ▲ +19.3% Felony F 1 ● Felony F 1 ● Felony F 1 ● Felony F 1 ● Show Cause SC 1 ▲ -1.1% Merant in Debt WD 649 ▲ +11.5% Garnishment GA 33 ▲ +3.1% Unlawful Detainer UD 10 ▼ -50.0% Other OT 8 ▼ -11.1% Admin License AL 5

Category	Summary	Change	% Change	Absolute Change
Felony	25	▼	-60.3%	-38
Garnishment	36	A	+9.1%	+3
General Civil	651	▼	+10.7%	+63
Infraction/Civil Violation	656	A	+32.0%	+159
Landlord /Tenant	10	▼	-50.0%	-10
Misdemeanor	163	▼	-17.7%	-35
Other	39	A	+30.0%	+9
Protective Orders	1	▼	-66.7%	-2
GRAND TOTAL	1,581	A	10.4%	+149

^{*} Compared to same time period as previous year

^{**} Case Type Categories are defined in the 2017 Virginia Judicial Workload Assessment

SpotsylvaniaDistrict: 15 FIPS: 177

January 2025 thru May 2025 Filings (Compared to January 2024 thru May 2024)

2025 Overall GRAND TOTAL	Distribution of Caseload			Change*		Percentage (%) of Caselo	Percentage (%) of Caseload		
12,358 +1,072	Criminal Traffic	1,595 5,622	13% 45%	6.3% ▲ -0.9% ▼	+94 -50	Criminal Traffic	<u>2024</u> 13.3% 50.3%	2025 12.9% 45.5%	
2025	Civil	5,004	40%	27.1% ▲	+1,067	Civil	34.9%	40.5%	
2024	Civil Commitments GRAND TOTAL	137 12,358	100%	-22.2% ▼ 9.5% ▲	-39 +1,072	Civil Commitments GRAND TOTAL	<u>1.6%</u> 100%	<u>1.1%</u> 100%	

Filings by Division & Code

Division	Case Type Description	Code	Summary	Change	% Change	Absolute Change
Criminal	Misdemeanor	M	1,025	A	+16.7%	+147
Criminal	Felony	F	403	▼	-6.1%	-26
	Capias	CA	103	▼	-27.0%	-38
	Show Cause	SC	36	A	+56.5%	+13
	Civil Violation	CV	28	▼	-6.7%	-2
	Total		1,595	A	6.3%	+94
Traffic	Infraction	I	4,201	▼	-4.2%	-184
Hame	Misdemeanor	M	1,383	A	+11.5%	+143
	Felony	F	24	A	+100.0%	+12
	Capias	CA	10	▼	-68.8%	-22
	Show Cause	SC	4	A	+100.0%	+2
	Civil Violation	CV	00		-100.0%	-1
	Total		5,622	▼	-0.9%	-50
Civil	Warrant in Debt	WD	2,742	A	+40.9%	+796
Civii	Garnishment	GA	1,271	A	+29.0%	+286
	Unlawful Detainer	UD	412	▼	-23.6%	-127
	Other	OT	109	A	+47.3%	+35
	Show Cause	SC	86	A	+65.4%	+34
	Interrogatory	IN	75	A	+47.1%	+24
	Admin License	AL	73	A	+23.7%	+14
	Preliminary Protective Order	PP	69	A	+11.3%	+7
	Protective Order	PO	61	A	+32.6%	+15
	Impoundment	IM	29	A	+123.1%	+16
	Abstract	AJ	26	▼	-23.5%	3-
	Motion for Judgment	MJ	21	▼	-4.5%	-1
	Detinue	DT	19	▼	-52.5%	-21
	Bond Forfeiture	BF	5	A	+25.0%	+1
	Capias	CA	4	\Leftrightarrow		-
	Counterclaim	CC	1	▼	-50.0%	-1
	Petition-Restore Arms	PR	1	▼	-50.0%	-1
	Overweight	OC	0	▼	-100.0%	-1
	Tenants Assertion	TA	0		-100.0%	-1
	Total		5,004	A	27.1%	+1,067
Civil	Temporary Detention Order	TD	84	▼	-16.8%	-17
Commitments	Emergency Custody Order	EC	35	▼	-20.5%	-9
	Mental Commitment	MC	18	▼	-35.7%	-10
	Other	OT	0		-100.0%	-3
	Total		137	▼	-22.2%	-39
	GRAND TOTAL		12,358	A	9.5%	+1,072

Category	Summary	Change	% Change	Absolute Change
Felony	427	A	-3.2%	-14
Garnishment	1,346	A	+29.9%	+310
General Civil	2,802	A	+38.7%	+782
Infraction/Civil Violation	4,229	▼	-4.3%	-188

^{*} Compared to same time period as previous year

^{**} Case Type Categories are defined in the 2017 Virginia Judicial Workload Assessment

January 2025 thru May 2025 Filings (Compared to January 2024 thru May 2024)

GRAND TOTAL

SpotsylvaniaDistrict: 15 FIPS: 177

9.5%

Involuntary Civil Commitments	0	▼	-100.0%	-3
Landlord /Tenant	412	▼	-23.7%	-128
Misdemeanor	2,408	A	+13.7%	+290
Other	604	A	+0.2%	+1
Protective Orders	130	A	+20.4%	+22

12,358


^{*} Compared to same time period as previous year

^{**} Case Type Categories are defined in the 2017 Virginia Judicial Workload Assessment

Stafford

January 2025 thru May 2025 Filings (Compared to January 2024 thru May 2024)

District: 15 FIPS: 179



Filings by Division & Code

Division	Case Type Description	Code	Summary	Change	% Change	Absolute Change
Criminal	Misdemeanor	M	1,289	A	+3.3%	+41
Criminal	Felony	F	591	▼	-17.3%	-124
	Capias	CA	225	▼	-14.8%	-39
	Civil Violation	CV	70	A	+7.7%	+5
	Show Cause	SC	54	▼	-5.3%	-3
	Total		2,229	▼	-5.1%	-120
Traffic	Infraction	I	4,805	A	+20.0%	+802
Hailic	Misdemeanor	M	1,471	A	+15.8%	+201
	Felony	F	58	A	+5.5%	+3
	Capias	CA	39	A	+2.6%	+1
	Civil Violation	CV	16	A	+45.5%	+5
	Show Cause	SC	7	A	+75.0%	+3
	Other	0	1	A	-	+1
	Total		6,397	A	18.9%	+1,016
Civil	Warrant in Debt	WD	2,198	A	+42.1%	+651
Civii	Garnishment	GA	1,041	A	+12.9%	+119
	Unlawful Detainer	UD	423	▼	-23.1%	-127
	Admin License	AL	163	A	+38.1%	+45
	Other	ОТ	134	A	+31.4%	+32
	Impoundment	IM	112	▼	-1.8%	-2
	Show Cause	SC	111	A	+13.3%	+13
	Interrogatory	IN	80	A	+142.4%	+47
	Preliminary Protective Order	PP	72	A	+10.8%	+7
	Abstract	AJ	26	▼	-21.2%	-7
	Protective Order	PO	26	A	+8.3%	+2
	Bond Forfeiture	BF	22	▼	-46.3%	-19
	Motion for Judgment	MJ	21	▼	-34.4%	-11
	Overweight	OC	12	A	+1,100.0%	+11
	Tenants Assertion	TA	7	\leftrightarrow		_
	Detinue	DT	6	\leftrightarrow		-
	Zoning Violation	ZO	5	▼	-54.5%	-6
	Counterclaim	CC	2	A	+100.0%	+1
	Restricted Operators License	RL	2	A	+100.0%	+1
	Attachment	AT	0	▼	-100.0%	-1
	Capias	CA	0		-100.0%	-4
	Total		4,463		20.3%	+752
Civil	Temporary Detention Order	TD	85	A	+37.1%	+23
Commitments	Emergency Custody Order	EC	30	▼	-26.8%	-11
	Total		115	A	11.7%	+12
	GRAND TOTAL		13,204	A	14.4%	+1,660
	GRAND TOTAL		13,204	A	14.4%	

Category	Summary	Change	% Change	Absolute Change
Felony	649	▼	-15.7%	-121
Garnishment	1,121	A	+17.4%	+166
General Civil	2,245	▼	+38.9%	+629

^{*} Compared to same time period as previous year

^{**} Case Type Categories are defined in the 2017 Virginia Judicial Workload Assessment

Stafford District: 15 FIPS: 179

January 2025 thru May 2025 Filings (Compared to January 2024 thru May 2024)	January	2025	thru ivia	y 2025	Filings	(Compared	to January	2024	thru May 2024)	
---	---------	------	-----------	--------	---------	-----------	------------	------	----------------	--

Infraction/Civil Violation 4,904 +20.2% +824 Landlord /Tenant 430 -22.8% -127 Misdemeanor 2,767 +9.4% +237 Other 990 +4.5% +43 **Protective Orders** 98 +10.1% **GRAND TOTAL** 13,204 14.4% +1,660

^{*} Compared to same time period as previous year

^{**} Case Type Categories are defined in the 2017 Virginia Judicial Workload Assessment

Westmoreland

January 2025 thru May 2025 Filings (Compared to January 2024 thru May 2024)

District: 15 FIPS: 193

2025 Overall GRAND TOTAL	Distribution of Caseload			Change*		Percentage (%) of Caselo	Percentage (%) of Caseload	
2,517 +531	Criminal	219	9%	-4.4% ▼	-10	Criminal	<u>2024</u> 11.5%	2025 8.7%
2,317	Traffic	1,766	70%	35.3% ▲	+461	Traffic	65.7%	70.2%
2025	Civil	505	20%	16.9% ▲	+73	Civil	21.8%	20.1%
2024	Civil Commitments	27	1%	35.0% ▲	+7	Civil Commitments	1.0%	1.1%
	GRAND TOTAL	2,517	100%	26.7% ▲	+531	GRAND TOTAL	100%	100%

Filings by Division & Code

Division	Case Type Description	Code	Summary	Change	% Change	Absolute Change
Criminal	Misdemeanor	M	132	▼	-12.0%	-18
Criminal	Felony	F	70	A	+9.4%	+ (
	Capias	CA	12	A	+71.4%	+ !
	Show Cause	SC	3	▼	-50.0%	-
	Civil Violation	CV	2	\leftrightarrow		
	Total		219	▼	-4.4%	-10
Traffic	Infraction	I	1,452	A	+36.9%	+39
Harric	Misdemeanor	M	286	A	+33.0%	+7
	Capias	CA	10	A	+11.1%	+
	Show Cause	SC	8	▼	-11.1%	-
	Felony	F	6	▼	-14.3%	-
	Civil Violation	CV	4	\leftrightarrow		
	Total		1,766	A	35.3%	+46
Civil	Warrant in Debt	WD	267	A	+31.5%	+6
Civii	Garnishment	GA	104	A	+28.4%	+2
	Impoundment	IM	29	\Leftrightarrow		
	Other	OT	23	▼	-8.0%	-
	Admin License	AL	20	A	+11.1%	+
	Unlawful Detainer	UD	20	▼	-61.5%	-3
	Protective Order	PO	14	A	+7.7%	+
	Preliminary Protective Order	PP	10	A	+233.3%	+
	Interrogatory	IN	6	A	+50.0%	+
	Show Cause	SC	6	A	+200.0%	+
	Detinue	DT	4	A	+300.0%	+
	Abstract	AJ	2		+100.0%	+
	Total		505	A	16.9%	+7
Civil	Temporary Detention Order	TD	19	A	+5.6%	+
ommitments	Emergency Custody Order	EC	7	A	+250.0%	+
	Medical Emergency Temporary Detention Order	MT	1_	A	-	+
	Total		27	A	35.0%	+7
	GRAND TOTAL		2,517	A	26.7%	+531

Category	Summary	Change	% Change	Absolute Change
Felony	76	▼	+7.0%	+5
Garnishment	110	A	+29.4%	+25
General Civil	275	A	+32.2%	+67
Infraction/Civil Violation	1,458	A	+36.6%	+391
Landlord /Tenant	20	▼	-61.5%	-32
Misdemeanor	418	A	+14.5%	+53
Other	136	A	+11.5%	+14
Protective Orders	24	A	+50.0%	+8
GRAND TOTAL	2,517	A	26.7%	+531

^{*} Compared to same time period as previous year

^{**} Case Type Categories are defined in the 2017 Virginia Judicial Workload Assessment

Albemarle

January 2025 thru May 2025 Filings (Compared to January 2024 thru May 2024)

District: 16 FIPS: 003

2025 Overall GRAND TOTAL	Distribution of Caseload	Distribution of Caseload		Change*		Percentage (%) of Caseload		
7,266 -136	Criminal	968	13%	-3.1% ▼	-31	Criminal	<u>2024</u> 13.5%	2025 13.3%
- ,	Traffic	3,664	50%	-3.2% ▼	-120	Traffic	51.1%	50.4%
2025	Civil	2,542	35%	1.5% ▲	+38	Civil	33.8%	35.0%
2024	Civil Commitments	92	1%	-20.0% ▼	-23	Civil Commitments	1.6%	1.3%
	GRAND TOTAL	7,266	100%	-1.8% ▼	-136	GRAND TOTAL	100%	100%

Filings by Division & Code

Criminal Felony M 541 ▼ - 4.2% -2-2 (20) Felony F 212 Å +2.4% +2.4% +4.24% -4.24 +4.24% +4.24% +4.24% +4.24% +4.24% +4.24% +4.24% +4.24% +4.24% +4.24% +4.24% +4.24% +4.24% +4.24% +3.250.0% +6.227% +11 -3.34 +10.25% -30.0% +6.226% +12.25% +11 -4.24% +2.24% +12.44% +2.26 -2.28.1% +1.24% +2.26 +1.24% +2.26 -2.28.1% +1.24							
Felony	Division	Case Type Description	Code	Summary	Change	% Change	Absolute Change
February February	Criminal	Misdemeanor	M	541	▼	-4.2%	-24
Show Cause	Cilililiai	Felony	F	212	A		+5
Traffic		Capias	CA	109	A	+1.9%	+2
Total		Show Cause	SC	79	▼	-19.4%	-19
Traffic		Civil Violation	CV	27	A		+5
Misdemeanor		Total		968	▼		-31
Misdefilation	Traffic	Infraction	I		▼		-308
Capias	Haine	Misdemeanor	M	800	A		+119
Show Cause F			CV	67	A		+65
Felony F 15			CA		A	+42.9%	+12
Total S,664 V -3.2% -12t		Show Cause	SC		▼		-9
Civil Warrant in Debt		Felony	F	15_		+7.1%	+1
Garnishment		Total		3,664		-3.2%	-120
Garnisment GA 663	Civil						+201
Detinue	C.V						+58
Other OT 108 ▼ -2.7% -2.7% Preliminary Protective Order PP 46 ▼ -9.8% Protective Order PO 46 ▼ -4.2% Admin License AL 38 ▲ +8.6% +- Interrogatory IN 38 ▲ +22.6% +- Abstract AJ 28 ▲ +40.0% +- Show Cause SC 18 ▲ +22.6% +- Motion for Judgment MJ 10 ▲ +150.0% +- Zoning Violation ZO 7 ▲ +133.3% +- Counterclaim CC 5 ▲ +25.0% + Bond Forfeiture BF 3 ▲ +200.0% + Impoundment IM 3 ▼ -50.0% - Restricted Operators License RL 1 A - + Restricted Operators License RL 1 Y -66.7% - Distress Seizure DS 0 </td <td></td> <td></td> <td></td> <td></td> <td>▼</td> <td></td> <td>-303</td>					▼		-303
Preliminary Protective Order							+64
Protective Order							-3
Admin License					•		-5
Interrogatory					•		-2
Abstract					A		+3
Show Cause					A		+7
Motion for Judgment				28	_		+8
Zoning Violation					A		+4
Counterclaim					A		+6
Bond Forfeiture				-			+4
Impoundment					_		+1
Restricted Operators License					-		+2
Tenants Assertion					V	-50.0%	-3
Distress Seizure				1	A	-	+1
Petition to Require Blood Test BT 0 ▼ -100.0% - Petition-Restore Arms PR 0 ▼ -100.0% - Total 2,542 ▲ 1.5% +36 Civil Commitments Temporary Detention Order TD 61 ▼ -19.7% -1 Emergency Custody Order Mental Commitment EC 31 ▼ -18.4% - Mental Commitment MC 0 ▼ -100.0% - Total 92 ▼ -20.0% -2				1	•		-2
Petition-Restore Arms PR 0 ▼ -100.0% - Total 2,542 ▲ 1.5% +36 Civil Commitments Temporary Detention Order TD 61 ▼ -19.7% -1 Emergency Custody Order Mental Commitment EC 31 ▼ -18.4% - Mental Commitment MC 0 ▼ -100.0% - Total 92 ▼ -20.0% -2							-1
Civil Commitments Temporary Detention Order Emergency Custody Order Mental Commitment TD MC 61 V -19.7% -18.4% -18.4% -100.0% -100.							-1
Civil Commitments Temporary Detention Order TD 61 V -19.7% -1 Commitments Emergency Custody Order Mental Commitment EC 31 V -18.4% Mental Commitment MC 0 V -100.0% Total 92 V -20.0% -2			PR				
Commitments Emergency Custody Order Mental Commitment EC 31 V -18.4% Mental Commitment MC 0 V -100.0% Total 92 V -20.0% -2							+38
Mental Commitment MC 0 ▼ -100.0% -	Civil						-15
Total 92 ▼ -20.0% -23					•		-7
		Mental Commitment	MC	<u> </u>			-1
GRAND TOTAL 7,266 ▼ -1.8% -130		Total		92	<u> </u>	-20.0%	-23
		GRAND TOTAL		7,266	▼	-1.8%	-136

Category	Summary	Change	% Change	Absolute Change
Felony	227	A	+2.7%	+6
Garnishment	701	A	+10.2%	+65
General Civil	1,302	A	+25.8%	+267

^{*} Compared to same time period as previous year

^{**} Case Type Categories are defined in the 2017 Virginia Judicial Workload Assessment

Albemarle District: 16 FIPS: 003

January 2025 thru May 2025 Filings (Compared to January 2024 thru May 2024)

Infraction/Civil Violation	2,813	_	-7.8%	-238
Landlord /Tenant	266	▼	-53.4%	-305
Misdemeanor	1,349	A	+8.0%	+100
Other	516	A	-4.4%	-24
Protective Orders	92	▼	-7.1%	-7
GRAND TOTAL	7,266	▼	-1.8%	-136

^{*} Compared to same time period as previous year

^{**} Case Type Categories are defined in the 2017 Virginia Judicial Workload Assessment

Charlottesville
District: 16 FIPS: 540

January 2025 thru May 2025 Filings (Compared to January 2024 thru May 2024)

2025 Overall GRAND TOTAL Distribution of Caseload Change* Percentage (%) of Caseload 2024 23.4% 2025 +427 19% Criminal -52 Criminal 19.0% 663 -7.3% **▼** 3,483 45% +590 44.8% 1,561 60.8% ▲ 31.8% Civil Civil 898 26% -13.9% **T** -145 34.1% 25.8% 2025 10.4% ▲ **Civil Commitments** 10% 2024 +34 **Civil Commitments** 10.7% 10.4% <u> 361</u> **GRAND TOTAL** 3,483 100% 14.0% 🛦 +427 **GRAND TOTAL** 100% 100%

Filings by Division & Code

Division	Case Type Description	Code	Summary	Change	% Change	Absolute Change
Criminal	Misdemeanor	M	398	▼	-5.0%	-21
Criminai	Felony	F	123		+10.8%	+12
	Capias	CA	80		-13.0%	-12
	Show Cause	SC	48		-39.2%	-31
	Civil Violation	CV	14			
	Total		663		-7.3%	-52
Traffic	Infraction	I	1,228		+58.0%	+451
Паппс	Misdemeanor	M	308		+84.4%	+141
	Capias	CA	12	▼	-7.7%	-1
	Show Cause	SC	8		-42.9%	-6
	Civil Violation	CV	3	A	-	+3
	Felony	F	2			+2
	Total		1,561	A	60.8%	+590
Civil	Warrant in Debt	WD	381		-8.9%	-37
CIVII	Garnishment	GA	194	. ▼	-20.2%	-49
	Unlawful Detainer	UD	123		-24.5%	-40
	Other	ОТ	88		-6.4%	-6
	Protective Order	PO	30	▼	-6.3%	-2
	Preliminary Protective Order	PP	28	▼	-22.2%	-8
	Interrogatory	IN	16	A	+23.1%	+3
	Admin License	AL	12		-40.0%	-8
	Impoundment	IM	7		+75.0%	+3
	Show Cause	SC	5			-
	Abstract	AJ	4		+100.0%	+2
	Motion for Judgment	MJ	4	▼	-50.0%	-4
	Detinue	DT	3		-25.0%	-1
	Counterclaim	CC	2	A	-	+2
	Capias	CA	1		-	+1
	Tenants Assertion	TA	Ö		-100.0%	-1
	Total		898		-13.9%	-145
Civil	Mental Commitment	MC	155	A	+22.0%	+28
Commitments	T D : : 0	TD	90		+3.4%	+3
Commitments	Emergency Custody Order	EC	61		-11.6%	-8
	Other	ОТ	53		+26.2%	+11
	Medical Emergency Temporary Detention Order	MT	2			
	Total		361	A	10.4%	+34
	GRAND TOTAL		3,483	A	14.0%	+427

Category	Summary	Change	% Change	Absolute Change
Felony	125	A	+12.6%	+14
Garnishment	210	A	-18.0%	-46
General Civil	400	▼	-11.9%	-54
Infraction/Civil Violation	1,245	A	+57.4%	+454
Involuntary Civil Commitments	53	A	+26.2%	+11
Landlord /Tenant	123	▼	-25.0%	-41

^{*} Compared to same time period as previous year

^{**} Case Type Categories are defined in the 2017 Virginia Judicial Workload Assessment

CPSS - GCMS CASELOAD STATISTICS OF THE GENERAL DISTRICT COURTS
January 2025 thru May 2025 Filings (Compared to January 2024 thru May 2024)

Charlottesville
District: 16 FIPS: 540

Misdemeanor	706	A	+20.5%	+120
Other	563	A	-3.6%	-21
Protective Orders	58	▼	-14.7%	-10
GRAND TOTAL	3,483	A	14.0%	+427


^{*} Compared to same time period as previous year

^{**} Case Type Categories are defined in the 2017 Virginia Judicial Workload Assessment

Culpeper

January 2025 thru May 2025 Filings (Compared to January 2024 thru May 2024)

District: 16 FIPS: 047



Filings by Division & Code

Division	Case Type Description	Code	Summary	Change	% Change	Absolute Change
Criminal	Misdemeanor	M	346	A	+9.5%	+30
Criminai	Felony	F	237	A	+65.7%	+94
	Show Cause	SC	68	A	+3.0%	+2
	Capias	CA	44	▼	-31.3%	-20
	Civil Violation	CV	3	▼	-70.0%	-7
	Total		698	A	16.5%	+99
Traffic	Infraction	I	2,640	A	+22.8%	+490
Hairic	Misdemeanor	M	869	▼	-8.5%	-81
	Show Cause	SC	93	A	+13.4%	+11
	Capias	CA	83	A	+18.6%	+13
	Felony	F	19	▼	-26.9%	-7
	Civil Violation	CV	17	A	+41.7%	+5
	Restricted Operators License	RL	5	A	+400.0%	+4
	Total		3,726	A	13.2%	+435
Civil	Warrant in Debt	WD	662	A	+6.8%	+42
CIVII	Garnishment	GA	423	A	+18.2%	+65
	Unlawful Detainer	UD	92	▼	-39.5%	-60
	Other	OT	42	lacktriangledown	+2.4%	+1
	Admin License	AL	33	A	+13.8%	+4
	Impoundment	IM	28	▼	-17.6%	-6
	Interrogatory	IN	25	A	+108.3%	+13
	Detinue	DT	23	A	+91.7%	+11
	Preliminary Protective Order	PP	17	A	+13.3%	+2
	Protective Order	PO	16	\Leftrightarrow		-
	Show Cause	SC	15	▼	-6.3%	-1
	Abstract	AJ	11	A	+10.0%	+1
	Bond Forfeiture	BF	6	▼	-33.3%	-3
	Motion for Judgment	MJ	3	A	+50.0%	+1
	Counterclaim	CC	2	A	-	+2
	Tenants Assertion	TA	1	A	-	+1
	Overweight	OC	0	▼	-100.0%	-3
	Petition-Restore Arms	PR	0	▼	-100.0%	-1
	Total		1,399	A	5.2%	+69
Civil Commitments	Temporary Detention Order	TD	20	▼	-44.4%	-16
	Emergency Custody Order	EC	12	A	+9.1%	+1
	Total		32	▼	-31.9%	-15
	GRAND TOTAL		5,855		11.2%	+588

Category	Summary	Change	% Change	Absolute Change
Felony	256	A	+51.5%	+87
Garnishment	448	A	+21.1%	+78
General Civil	696	A	+8.1%	+52
Infraction/Civil Violation	2,660	▼	+22.3%	+485
Landlord /Tenant	93	A	-38.8%	-59
Misdemeanor	1,220	A	-3.7%	-47

^{*} Compared to same time period as previous year

^{**} Case Type Categories are defined in the 2017 Virginia Judicial Workload Assessment

January 2025 thru May 2025 Filings (Compared to January 2024 thru May 2024)

CulpeperDistrict: 16 FIPS: 047

Other Protective Orders	449	A	-2.2% +6.5%	-10 +2
GRAND TOTAL	5,855		11.2%	+588

^{*} Compared to same time period as previous year

^{**} Case Type Categories are defined in the 2017 Virginia Judicial Workload Assessment

Fluvanna

January 2025 thru May 2025 Filings (Compared to January 2024 thru May 2024)

District: 16 FIPS: 065

2025 Overall GRAND TOTAL Distribution of Caseload Change* Percentage (%) of Caseload 2025 <u>2024</u> -325 12% Criminal -18.3% **▼** Criminal 11.8% 170 -38 11.8% 1,437 47% -40.9% **T** 46.8% 672 -466 64.6% Civil Civil 568 40% 44.9% ▲ +176 22.2% 39.5% 2025 ■ **Civil Commitments** 2% 12.5% 2024 **Civil Commitments** 1.4% 1.9% 27 +3 **GRAND TOTAL** 1,437 100% -325 -18.4% **T GRAND TOTAL** 100% 100%

Filings by Division & Code

Division	Case Type Description	Code	Summary	Change	% Change	Absolute Change
Criminal	Misdemeanor	M	91	▼	-24.2%	-29
Criminal	Felony	F	38	▼	-19.1%	-9
	Show Cause	SC	24	▼	-4.0%	-1
	Capias	CA	7	▼	-30.0%	-3
	Civil Violation	CV	7	A	+16.7%	+1
	Restricted Operators License	RL	2	A	_	+2
	Motion	MO	1	A	-	+1
	Total		170	▼	-18.3%	-38
Traffic	Infraction	I	470	▼	-47.1%	-419
Hairic	Misdemeanor	M	149	▼	-23.6%	-46
	Show Cause	SC	39	\leftrightarrow		-
	Capias	CA	6	▼	-57.1%	-8
	Other	0	5	A	-	+5
	Felony	F	2	A	+100.0%	+1
	Civil Violation	CV	1	A	-	+1
	Total		672	▼	-40.9%	-466
Civil	Warrant in Debt	WD	321	A	+66.3%	+128
Civii	Garnishment	GA	139	A	+32.4%	+34
	Impoundment	IM	22	▼	-24.1%	-7
	Other	OT	18	A	+20.0%	+3
	Preliminary Protective Order	PP	18	A	+5.9%	+1
	Unlawful Detainer	UD	15	A	+66.7%	+6
	Protective Order	PO	9	A	+200.0%	+6
	Show Cause	SC	7	A	+75.0%	+3
	Detinue	DT	6	A	+100.0%	+3
Admin License Interrogatory Abstract Motion for Judgment	Admin License	AL	5	\leftrightarrow		-
	Interrogatory	IN	3	▼	-57.1%	-4
		AJ	2	A	-	+2
	Motion for Judgment	MJ	2	A	+100.0%	+1
	Petition-Restore Arms	PR	1	\leftrightarrow		-
	Total		568	A	44.9%	+176
Civil	Temporary Detention Order	TD	20	A	+81.8%	+9
Commitments	Emergency Custody Order	EC	5	▼	-16.7%	-1
	Medical Emergency Temporary Detention Order	MT	1_	A	_	+1
	Mental Commitment	MC	1	▼	-85.7%	-6
	Total		27	A	12.5%	+3
	GRAND TOTAL		1,437	▼	-18.4%	-325

Category	Summary	Change	% Change	Absolute Change
Felony	40	A	-16.7%	-8
Garnishment	142	▼	+26.8%	+30
General Civil	336	A	+68.8%	+137
Infraction/Civil Violation	483	A	-46.0%	-412
Landlord /Tenant	15	A	+66.7%	+6
Misdemeanor	242	A	-23.2%	-73

^{*} Compared to same time period as previous year

^{**} Case Type Categories are defined in the 2017 Virginia Judicial Workload Assessment

January 2025 thru May 2025 Filings (Compared to January 2024 thru May 2024)

District: 16 FIPS: 065

Fluvanna

Other	152	_	-7.3%	-12

Other	152	_	-7.3%	-12
Protective Orders	27	A	+35.0%	+7
GRAND TOTAL	1,437	•	-18.4%	-325

^{*} Compared to same time period as previous year

^{**} Case Type Categories are defined in the 2017 Virginia Judicial Workload Assessment

Goochland

January 2025 thru May 2025 Filings (Compared to January 2024 thru May 2024)

District: 16 FIPS: 075

202	25 Overall GRAND	O TOTAL	Distribution of Caseload			Change*		Percentage (%) of Caseload		
		+230							2024	2025
	2,990	T230	Criminal	196	7%	-10.1% T	-22	Criminal	7.9%	6.6%
	_,,,,,		Traffic	2,365	79%	8.4% ▲	+183	Traffic	79.1%	79.1%
202	5	I	Civil	419	14%	18.7% ▲	+66	Civil	12.8%	14.0%
202	4		Civil Commitments	10	0%	42.9% ▲	+3	Civil Commitments	0.3%	<u>0.3%</u>
			GRAND TOTAL	2,990	100%	8.3% ▲	+230	GRAND TOTAL	100%	100%

Filings by Division & Code

Division	Case Type Description	Code	Summary	Change	% Change	Absolute Change
Criminal	Misdemeanor	M	118	▼	-20.3%	-3(
Criminai	Felony	F	29	▼	-27.5%	-11
	Show Cause	SC	21	A	+90.9%	+10
	Capias	CA	14	A	+180.0%	+9
	Civil Violation	CV	14	\leftrightarrow		-
	Total		196	▼	-10.1%	-22
Traffic	Infraction	I	1,895	A	+7.4%	+131
Trairie	Misdemeanor	M	462	A	+12.4%	+51
	Show Cause	SC	4	A	+100.0%	+2
	Felony	F	2	A	+100.0%	+1
	Capias	CA	1	\Leftrightarrow		-
	Other	0	1	\leftrightarrow		-
	Civil Violation	CV	0	▼	-100.0%	-2
	Total		2,365	A	8.4%	+183
Civil	Warrant in Debt	WD	246	A	+35.2%	+64
Civii	Garnishment	GA	84	A	+27.3%	+18
	Admin License	AL	24	▼	-35.1%	-13
	Unlawful Detainer	UD	19	▼	-24.0%	-6
	Other	OT	16	A	+60.0%	+6
	Impoundment	IM	7	▼	-36.4%	-4
	Motion for Judgment	MJ	6	\leftrightarrow		-
	Interrogatory	IN	5	A	+150.0%	+3
	Detinue	DT	4	A	+300.0%	+3
	Preliminary Protective Order	PP	3	\leftrightarrow		-
	Protective Order	PO	2	A	+100.0%	+1
	Counterclaim	CC	1	A	-	+1
	Show Cause	SC	1	▼	-75.0%	-3
	Tenants Assertion	TA	1	A	-	+1
	Abstract	AJ	0	▼	-100.0%	-1
	Overweight	OC	0	▼	-100.0%	-4
	Total		419		18.7%	+66
Civil	Mental Commitment	MC	5	A	-	+5
Commitments	Emergency Custody Order	EC	4	\Leftrightarrow		-
	Temporary Detention Order	TD	1	▼	-66.7%	-2
	Total		10	A	42.9%	+3
	GRAND TOTAL		2,990		8.3%	+230

Category	Summary	Change	% Change	Absolute Change
Felony	31	A	-24.4%	-10
Garnishment	89	A	+30.9%	+21
General Civil	261	A	+34.5%	+67
Infraction/Civil Violation	1,910	▼	+7.0%	+125
Landlord /Tenant	20	A	-20.0%	-5
Misdemeanor	580	▼	+3.8%	+21
Other	94	A	+11.9%	+10

^{*} Compared to same time period as previous year

^{**} Case Type Categories are defined in the 2017 Virginia Judicial Workload Assessment

January 2025 thru May 2025 Filings (Compared to January 2024 thru May 2024)

Goochland

District: 16 FIPS: 075

 Protective Orders
 5
 ▲
 +25.0%
 +7

 GRAND TOTAL
 2,990
 ▲
 8.3%
 +230

^{*} Compared to same time period as previous year

^{**} Case Type Categories are defined in the 2017 Virginia Judicial Workload Assessment

January 2025 thru May 2025 Filings (Compared to January 2024 thru May 2024)

Greene

District: 16 FIPS: 079

2025 Overall GRAND TOTAL	Distribution of Caseload	Distribution of Caseload			e*	Percentage (%) of Caselo	Percentage (%) of Caseload		
2,093 -901	Criminal Traffic	392 1.175	19% 56%	61.3% ▲ -49.4% ▼	+149 -1,146	Criminal Traffic	2024 8.1% 77.5%	2025 18.7% 56.1%	
2025	Civil	496	24%	19.8% ▲	+82	Civil	13.8%	23.7%	
2024	GRAND TOTAL	30 2,093	1%	87.5% ▲ -30.1% ▼	+14 -901	Civil Commitments GRAND TOTAL	0.5% 100%	<u>1.4%</u> 100%	

Filings by Division & Code

Division	Case Type Description	Code	Summary	Change	% Change	Absolute Change
Criminal	Misdemeanor	M	298	A	+93.5%	+144
Crimina	Felony	F	37	▼	-15.9%	-7
	Civil Violation	CV	25	A	+78.6%	+11
	Show Cause	SC	20	A	+42.9%	+6
	Capias	CA	12	▼	-29.4%	-5
	Total		392	A	61.3%	+149
Traffic	Infraction	I	1,007	▼	-51.1%	-1,051
Hairic	Misdemeanor	M	165	▼	-35.8%	-92
	Felony	F	3	\Leftrightarrow		-
	Capias	CA	0	▼	-100.0%	-2
	Show Cause	SC	0	▼	-100.0%	-1
	Total		1,175	▼	-49.4%	-1,146
Civil	Warrant in Debt	WD	243	A	+34.3%	+62
CIVII	Garnishment	GA	122	A	+8.0%	+9
	Unlawful Detainer	UD	25	▼	-30.6%	-11
	Other	OT	24	A	+60.0%	+9
	Admin License	AL	23	A	+27.8%	+5
	Preliminary Protective Order	PP	19	A	+58.3%	+7
	Protective Order	PO	16	A	+60.0%	+6
	Impoundment	IM	7	A	+16.7%	+1
	Show Cause	SC	7	▼	-12.5%	-1
	Interrogatory	IN	6	A	+100.0%	+3
	Abstract	AJ	3	▼	-25.0%	-1
	Motion for Judgment	MJ	1	▼	-50.0%	-1
	Tenants Assertion	TA	0	▼	-100.0%	-5
	Zoning Violation	ZO	0	▼	-100.0%	-1
	Total		496	A	19.8%	+82
Civil	Temporary Detention Order	TD	20	A	+81.8%	+9
Commitment	Emergency Custody Order	EC	10		+100.0%	+5
Committee	Total		30	A	87.5%	+14
	GRAND TOTAL		2,093	▼	-30.1%	-901

Category	Summary	Change	% Change	Absolute Change
Felony	40	▼	-14.9%	-7
Garnishment	128	A	+10.3%	+12
General Civil	250	A	+33.0%	+62
Infraction/Civil Violation	1,032	A	-50.2%	-1,040
Landlord /Tenant	25	▼	-39.0%	-16
Misdemeanor	463	▼	+12.4%	+51
Other	120	A	+25.0%	+24
Protective Orders	35	A	+59.1%	+13
GRAND TOTAL	2,093	▼	-30.1%	-901

^{*} Compared to same time period as previous year

^{**} Case Type Categories are defined in the 2017 Virginia Judicial Workload Assessment

January 2025 thru May 2025 Filings (Compared to January 2024 thru May 2024)

Louisa

District: 16 FIPS: 109

2025 Overall GRAND TOTAL	Distribution of Caseload	Distribution of Caseload			e*	Percentage (%) of Casel	Percentage (%) of Caseload		
3,157 -73	Criminal Traffic	511 1,586	16% 50%	3.9% ▲ -14.2% ▼	+19 -263	Criminal Traffic	<u>2024</u> 15.2% 57.2%	2025 16.2% 50.2%	
2025	Civil	1,034	33%	21.4% 🛦	+182	Civil	26.4%	32.8%	
2024	GRAND TOTAL	26 3,157	1%	-29.7% ▼ -2.3% ▼	<u>-11</u> -73	Civil Commitments GRAND TOTAL	<u>1.1%</u> 100%	<u>0.8%</u> 100%	

Filings by Division & Code

Division	Case Type Description	Code	Summary	Change	% Change	Absolute Change
Criminal	Misdemeanor	M	307	A	+11.6%	+32
Criminai	Felony	F	102	▼	-26.1%	-36
	Capias	CA	54	A	+63.6%	+21
	Show Cause	SC	33	A	+83.3%	+15
	Civil Violation	CV	15	▼	-46.4%	-13
	Total		511	A	3.9%	+19
Traffic	Infraction	I	1,269	▼	-15.4%	-231
Hailic	Misdemeanor	M	303	▼	-10.4%	-35
	Felony	F	7	A	+75.0%	+3
	Capias	CA	3	▼	-25.0%	-1
	Show Cause	SC	3	\leftrightarrow		-
	Civil Violation	CV	1	A	-	+1
	Total		1,586	▼	-14.2%	-263
Civil	Warrant in Debt	WD	587	A	+49.0%	+193
CIVII	Garnishment	GA	257	A	+33.9%	+65
	Other	OT	36	▼	-5.3%	-2
	Admin License	AL	35	A	+25.0%	+7
	Unlawful Detainer	UD	34	▼	-49.3%	-33
	Impoundment	IM	25	▼	-68.4%	-54
	Preliminary Protective Order	PP	22	A	+69.2%	+9
	Motion for Judgment	MJ	9	\leftrightarrow		-
	Detinue	DT	7	A	+16.7%	+1
	Interrogatory	IN	7	A	+133.3%	+4
	Show Cause	SC	7	\leftrightarrow		-
	Abstract	AJ	4	▼	-20.0%	-1
	Protective Order	PO	4	▼	-33.3%	-2
	Counterclaim	CC	0	▼	-100.0%	-3
	Tenants Assertion	TA	0	▼	-100.0%	-2
	Total		1,034	A .	21.4%	+182
Civil	Temporary Detention Order	TD	22	▼	-33.3%	-11
Commitments	Emergency Custody Order	EC	4	\leftrightarrow		_
Commitments	Total		26	▼	-29.7%	-11
	GRAND TOTAL		3,157	▼	-2.3%	-73

Category	Summary	Change	% Change	Absolute Change
Felony	109	A	-23.2%	-33
Garnishment	264	A	+35.4%	+69
General Civil	606	▼	+45.0%	+188
Infraction/Civil Violation	1,285	A	-15.9%	-243
Landlord /Tenant	34	▼	-50.7%	-35
Misdemeanor	610	A	-0.5%	-3
Other	223	▼	-9.3%	-23
Protective Orders	26	A	+36.8%	+7
GRAND TOTAL	3,157	▼	-2.3%	-73

^{*} Compared to same time period as previous year

^{**} Case Type Categories are defined in the 2017 Virginia Judicial Workload Assessment

January 2025 thru May 2025 Filings (Compared to January 2024 thru May 2024)

Louisa
District: 16 FIPS: 109

Madison

January 2025 thru May 2025 Filings (Compared to January 2024 thru May 2024)

District: 16 FIPS: 113



Filings by Division & Code

Division	Case Type Description	Code	Summary	Change	% Change	Absolute Change
Criminal	Misdemeanor	M	65	A	+30.0%	+15
Criminal	Felony	F	17	▼	-45.2%	-14
	Show Cause	SC	15	A	+400.0%	+12
	Civil Violation	CV	14	A	+40.0%	+4
	Capias	CA	9	A	+350.0%	+7
	Total		120	A	25.0%	+24
Traffic	Infraction	I	870	▼	-46.0%	-742
Hairic	Misdemeanor	M	165	▼	-41.3%	-116
	Capias	CA	9	▼	-10.0%	-1
	Show Cause	SC	4	▼	-50.0%	-4
	Civil Violation	CV	1	\leftrightarrow		-
	Felony	F	0	▼	-100.0%	-2
	Restricted Operators License	RL	0	▼	-100.0%	-3
	Total		1,049	▼	-45.3%	-868
Civil	Warrant in Debt	WD	146	A	+143.3%	+86
CIVII	Garnishment	GA	52	A	+73.3%	+22
	Admin License	AL	8	A	+100.0%	+4
	Other	ОТ	7	A	+75.0%	+3
	Unlawful Detainer	UD	7	A	+75.0%	+3
	Preliminary Protective Order	PP	4	▼	-50.0%	-4
	Protective Order	PO	4	▼	-42.9%	-3
	Impoundment	IM	3	A	+50.0%	+1
	Abstract	AJ	2	A	-	+2
	Interrogatory	IN	2	A	-	+2
	Show Cause	SC	2	A	-	+2
	Bond Forfeiture	BF	1	A	-	+1
	Overweight	OC	1	\leftrightarrow		-
	Zoning Violation	ZO	1	A	-	+1
	Counterclaim	CC	0	▼	-100.0%	-3
	Detinue	DT	0	▼	-100.0%	-1
	Total		240	A	93.5%	+116
Civil	Mental Commitment	MC	1	A	-	+1
Commitments	Emergency Custody Order	EC	0	▼	-100.0%	-1
Commitments	Temporary Detention Order	TD	0		-100.0%	-2
	Total		1	▼	-66.7%	-2
	GRAND TOTAL	-	1,410	▼	-34.1%	-730

Category	Summary	Change	% Change	Absolute Change
Felony	17	▼	-48.5%	-16
Garnishment	54	A	+80.0%	+24
General Civil	148	A	+138.7%	+86
Infraction/Civil Violation	886	▼	-45.4%	-738
Landlord /Tenant	7	A	+75.0%	+3
Misdemeanor	231	A	-30.8%	-103
Other	59	A	+55.3%	+21

^{*} Compared to same time period as previous year

^{**} Case Type Categories are defined in the 2017 Virginia Judicial Workload Assessment

January 2025 thru May 2025 Filings (Compared to January 2024 thru May 2024)

Madison

District: 16 FIPS: 113

 Protective Orders
 8
 ▼
 -46.7%
 -7

 GRAND TOTAL
 1,410
 ▼
 -34.1%
 -730

^{*} Compared to same time period as previous year

^{**} Case Type Categories are defined in the 2017 Virginia Judicial Workload Assessment

January 2025 thru May 2025 Filings (Compared to January 2024 thru May 2024)

Orange
District: 16 FIPS: 137

2025 Overall GRAND TOTAL Distribution of Caseload Change* Percentage (%) of Caseload 2024 9.1% 2025 +828 8% Criminal 8.5% **Criminal** 425 10.7% 🔺 +41 5,029 68% 68.0% 3,422 25.5% +695 64.9% Civil Civil 1,141 23% 8.5% 🛦 +89 25.0% 22.7% 2025 **Civil Commitments** 1% 7.9% ▲ **Civil Commitments** 0.9% 0.8% 2024 41 +3 **GRAND TOTAL** 5,029 100% 19.7% ▲ +828 **GRAND TOTAL** 100% 100%

Filings by Division & Code

Division	Case Type Description	Code	Summary	Change	% Change	Absolute Change
Criminal	Misdemeanor	M	225	A	+12.5%	+25
Criminal	Felony	F	121	A	+1.7%	+2
	Show Cause	SC	34	A	+9.7%	+3
	Capias	CA	29	A	+38.1%	+8
	Civil Violation	CV	16	A	+23.1%	+3
	Total		425	A	10.7%	+41
Traffic	Infraction	I	2,753	A	+31.8%	+665
Hairic	Misdemeanor	M	485	▼	-3.4%	-17
	Other	0	158	A	+22.5%	+29
	Felony	F	14	A	+250.0%	+10
	Show Cause	SC	7	A	+133.3%	+4
	Capias	CA	5	A	-	+5
	Civil Violation	CV	0	▼	-100.0%	-1
	Total	_	3,422	A	25.5%	+695
Civil	Warrant in Debt	WD	669	A	+20.3%	+113
Civii	Garnishment	GA	272	A	+22.0%	+49
	Unlawful Detainer	UD	47	▼	-44.0%	-37
	Detinue	DT	41	A	+13.9%	+5
	Other	OT	24	▼	-27.3%	-9
	Admin License	AL	21	▼	-12.5%	-3
	Impoundment	IM	21	▼	-8.7%	-2
	Preliminary Protective Order	PP	10	▼	-64.3%	-18
	Show Cause	SC	10	A	+11.1%	+1
	Interrogatory	IN	9	A	+80.0%	+4
	Protective Order	PO	7	▼	-66.7%	-14
	Abstract	AJ	6	A	+50.0%	+2
	Motion for Judgment	MJ	2	▼	-60.0%	-3
	Counterclaim	CC	1	A	-	+1
	Restricted Operators License	RL	1	A	-	+1
	Capias	CA	0	▼	-100.0%	-1
	Total		1,141		8.5%	+89
Civil	Temporary Detention Order	TD	27	▼	-25.0%	-9
Commitments	Emergency Custody Order	EC	13	A	+550.0%	+11
	Mental Commitment	MC	1		-	+1
	Total		41	A	7.9%	+3
	GRAND TOTAL		5,029	A	19.7%	+828

Category	Summary	Change	% Change	Absolute Change
Felony	135	A	+9.8%	+12
Garnishment	281	A	+23.2%	+53
General Civil	712	▼	+19.1%	+114
Infraction/Civil Violation	2,927	▼	+31.2%	+696
Landlord /Tenant	47	▼	-44.0%	-37
Misdemeanor	711	A	+1.3%	+9
Other	199	A	+7.0%	+13

^{*} Compared to same time period as previous year

^{**} Case Type Categories are defined in the 2017 Virginia Judicial Workload Assessment

January 2025 thru May 2025 Filings (Compared to January 2024 thru May 2024)

Orange
District: 16 FIPS: 137

 Protective Orders
 17
 ▼
 -65.3%
 -32

 GRAND TOTAL
 5,029
 ▲
 19.7%
 +828

^{*} Compared to same time period as previous year

ArlingtonDistrict: 17 FIPS: 013

January 2025 thru May 2025 Filings (Compared to January 2024 thru May 2024)

2025 Overall GRAND TOTAL Distribution of Caseload Change* Percentage (%) of Caseload 2024 20.6% 2025 +4,426 16% 15.8% -2.7% **▼** Criminal 21,018 Criminal 3,331 -93 62.3% 62% 55.7% 13,091 41.6% ▲ +3,845 Civil Civil 4,330 21% 19.3% ▲ +702 21.9% 20.6% 2025 **Civil Commitments** 1% -9.5% **▼** 2024 -28 **Civil Commitments** 1.8% 1.3% 266 **GRAND TOTAL** 21,018 100% 26.7% ▲ +4,426 **GRAND TOTAL** 100% 100%

Filings by Division & Code

Division	Case Type Description	Code	Summary	Change	% Change	Absolute Change
Criminal	Misdemeanor	M	1,913	A	+13.4%	+226
Criminal	Felony	F	822	▼	-13.6%	-129
	Capias	CA	293	▼	-10.7%	-35
	Civil Violation	CV	241	▼	-35.6%	-133
	Show Cause	SC	62	▼	-26.2%	-22
	Total		3,331	▼	-2.7%	-93
Traffic	Infraction	I	10,746	A	+46.6%	+3,415
Hallic	Misdemeanor	M	1,744	A	+20.4%	+296
	Other	0	387	A	+48.8%	+127
	Civil Violation	CV	65	A	+80.6%	+29
	Capias	CA	59	A	+1.7%	+1
	Show Cause	SC	49	A	+4.3%	+2
	Felony	F	40	▼	-39.4%	-26
	Restricted Operators License	RL	1	A	-	+1
	Total		13,091	A	41.6%	+3,845
Civil	Warrant in Debt	WD	1,250	A	+29.5%	+285
Civii	Unlawful Detainer	UD	1,184	▼	-5.9%	-74
	Motion for Judgment	MJ	863	A	+66.3%	+344
	Garnishment	GA	553	A	+11.7%	+58
	Admin License	AL	178	A	+26.2%	+37
	Preliminary Protective Order	PP	112	A	+77.8%	+49
	Protective Order	PO	59	\Leftrightarrow		-
	Other	OT	35	▼	-27.1%	-13
	Show Cause	SC	33	A	+37.5%	+9
	Interrogatory	IN	17	A	+30.8%	+4
	Impoundment	IM	14	▼	-17.6%	-3
	Counterclaim	CC	11	A	+10.0%	+1
	Detinue	DT	5	A	+400.0%	+4
	Tenants Assertion	TA	5	\leftrightarrow		-
	Bond Forfeiture	BF	4	\leftrightarrow		-
	Capias	CA	4	A	-	+4
	Petition-Restore Arms	PR	2	▼	-50.0%	-2
	Overweight	OC	1	A	-	+1
	Petition to Require Blood Test	ВТ	0	▼	-100.0%	-1
	Restricted Operators License	RL	0	▼	-100.0%	-1
	Total		4,330	A	19.3%	+702
Civil	Mental Commitment	MC	131	▼	-19.6%	-32
Commitments	Temporary Detention Order	TD	58	A	+23.4%	+11
	Emergency Custody Order	EC	34	▼	-5.6%	-2
	Other	ОТ	27	▼	-20.6%	-7
	Petition	PT	16	A	+23.1%	+3
	Medical Emergency Custody Order	ME	0	▼	-100.0%	-1
	Total		266	▼	-9.5%	-28
	GRAND TOTAL		21,018	A	26.7%	+4,426

^{*} Compared to same time period as previous year

^{**} Case Type Categories are defined in the 2017 Virginia Judicial Workload Assessment

January 2025 thru May 2025 Filings (Compared to January 2024 thru May 2024)

ArlingtonDistrict: 17 FIPS: 013

Filings by Major Case Category**				
Category	Summary	Change	% Change	Absolute Change
Felony	862	▼	-15.2%	-155
Garnishment	570	A	+12.2%	+62
General Civil	2,124	A	+41.4%	+622
Infraction/Civil Violation	11,440	A	+43.0%	+3,439
Involuntary Civil Commitments	43	A	-8.5%	-4
Landlord /Tenant	1,189	▼	-5.9%	-74
Misdemeanor	3,658	A	+16.6%	+522
Other	961	A	-3.5%	-35
Protective Orders	171	A	+40.2%	+49
GRAND TOTAL	21,018	A	26.7%	+4,426

^{*} Compared to same time period as previous year

Falls Church
District: 17 FIPS: 610

January 2025 thru May 2025 Filings (Compared to January 2024 thru May 2024)



Filings by Division & Code

Division	Case Type Description	Code	Summary	Change	% Change	Absolute Change
Criminal	Misdemeanor	M	51	▼	-42.0%	-37
Criminai	Felony	F	23	A	+15.0%	+3
	Capias	CA	19	▼	-20.8%	-5
	Show Cause	SC	4	A	+33.3%	+1
	Civil Violation	CV	3	A	-	+3
	Total		100	▼	-25.9%	-35
Traffic	Infraction	I	560	▼	-18.1%	-124
Traffic	Misdemeanor	M	58	▼	-32.6%	-28
	Other	0	46	A	+58.6%	+17
	Show Cause	SC	3	▼	-40.0%	-2
	Capias	CA	2	\leftrightarrow		-
	Civil Violation	CV	1	▼	-66.7%	-2
	Felony	F	1	\leftrightarrow		-
	Total		671	▼	-17.2%	-139
Civil	Warrant in Debt	WD	59	A	+73.5%	+25
CIVII	Unlawful Detainer	UD	26	▼	-57.4%	-35
	Garnishment	GA	25	A	+25.0%	+5
	Admin License	AL	3	▼	-57.1%	-4
	Other	OT	1	\leftrightarrow		-
	Preliminary Protective Order	PP	1	\leftrightarrow		-
	Protective Order	PO	1	\leftrightarrow		-
	Tenants Assertion	TA	1	▼	-50.0%	-1
	Counterclaim	CC	0	▼	-100.0%	-1
	Total		117	▼	-8.6%	-11
	GRAND TOTAL		888	▼	-17.2%	-185

Summary	Change	% Change	Absolute Change
24	A	+14.3%	+3
25	A	+25.0%	+5
59	A	+73.5%	+25
610	A	-14.8%	-106
27	▼	-57.1%	-36
109	▼	-37.4%	-65
32	▼	-25.6%	-11
2	\leftrightarrow		0
888	▼	-17.2%	-185
	24 25 59 610 27 109 32 2	24	24


^{*} Compared to same time period as previous year

^{**} Case Type Categories are defined in the 2017 Virginia Judicial Workload Assessment

Alexandria

January 2025 thru May 2025 Filings (Compared to January 2024 thru May 2024)

District: 18 FIPS: 510



Filings by Division & Code

Division	Case Type Description	Code	Summary	Change	% Change	Absolute Change
Criminal	Misdemeanor	M	898	▼	-16.8%	-181
Criminai	Felony	F	300	▼	-31.7%	-139
	Capias	CA	126	▼	-10.0%	-14
	Show Cause	SC	62	A	+6.9%	+4
	Civil Violation	CV	12	▼	-73.9%	-34
	Total		1,398	▼	-20.7%	-364
Traffic	Infraction	I	4,326	A	+50.8%	+1,458
Trairie	Misdemeanor	M	663	A	+2.2%	+14
	Other	0	227	▼	-38.8%	-144
	Felony	F	31	\leftrightarrow		-
	Show Cause	SC	28	A	+16.7%	+4
	Capias	CA	20	A	+81.8%	+9
	Civil Violation	CV	19	A	+18.8%	+3
	Total		5,314	A	33.9%	+1,344
Civil	Unlawful Detainer	UD	1,737	▼	-12.5%	-249
	Warrant in Debt	WD	1,375	A	+39.9%	+392
	Garnishment	GA	504	A	+18.3%	+78
	Other	OT	102	▼	-18.4%	-23
	Protective Order	PO	87	▼	-13.9%	-14
	Preliminary Protective Order	PP	69	▼	-14.8%	-12
	Bond Forfeiture	BF	38	A	+5.6%	+2
	Admin License	AL	24	A	+84.6%	+11
	Interrogatory	IN	17	▼	-37.0%	-10
	Motion for Judgment	MJ	10	▼	-9.1%	-1
	Counterclaim	CC	8	A	+33.3%	+2
	Tenants Assertion	TA	7	▼	-12.5%	-1
	Abstract	AJ	3	▼	-50.0%	-3
	Detinue	DT	2	A	+100.0%	+1
	Restricted Operators License	RL	2	A	-	+2
	Impoundment	IM	1	A	-	+1
	Petition-Restore Arms	PR	0		-100.0%	-1
	Total		3,986	A	4.6%	+175
Civil	Temporary Detention Order	TD	163	A	+2.5%	+4
Commitments	Mental Commitment	MC	115	▼	-8.7%	-11
	Emergency Custody Order	EC	61	A	+27.1%	+13
	Petition	PT	11	▼	-38.9%	-7
	Other	ОТ	9	▼	-25.0%	-3
	Total		359	▼	-1.1%	-4
	GRAND TOTAL		11,057	A	11.6%	+1,151

Category	Summary	Change	% Change	Absolute Change
Felony	331	•	-29.6%	-139
Garnishment	521	▼	+15.0%	+68
General Civil	1,390	A	+39.0%	+390
Infraction/Civil Violation	4,584	▼	+38.9%	+1,283

^{*} Compared to same time period as previous year

^{**} Case Type Categories are defined in the 2017 Virginia Judicial Workload Assessment

CPSS - GCMS CASELOAD STATISTICS OF THE GENERAL DISTRICT CO
--

Ale	xandria
District: 18	FIPS: 510

		Alexandria		
January 2025 thru May 2025 Filings (Compared to January 2	2024 thru May 2024)		District: 18	FIPS: 510
Involuntary Civil Commitments	20	▼	-33.3%	-10
Landlord /Tenant	1,744	▼	-12.5%	-250
Misdemeanor	1,563	A	-9.5%	-165
Other	748	_		0
Protective Orders	156	▼	-14.3%	-26
GRAND TOTAL	11,057	A	11.6%	+1,151

^{*} Compared to same time period as previous year

^{**} Case Type Categories are defined in the 2017 Virginia Judicial Workload Assessment

January 2025 thru May 2025 Filings (Compared to January 2024 thru May 2024)

Fairfax
District: 19 FIPS: 059

2025 Overall GRAND TOTAL Distribution of Caseload Change* Percentage (%) of Caseload 2024 13.7% 2025 -1,910 11.5% 11% -17.6% **▼** Criminal Criminal 10,818 -2,313 94,215 70% 69.5% 65,525 -2.1% **▼** -1,37369.6% Civil Civil 17.0% 16,012 17% 11.9% 🛦 +1,70514.9% 2025 **Civil Commitments** 2% 2024 1,860 4.0% ▲ +71 **Civil Commitments** 1.9% 2.0% **GRAND TOTAL** 94,215 100% -1,910 -2.0% **T GRAND TOTAL** 100% 100%

Filings by Division & Code

Division	Case Type Description	Code	Summary	Change	% Change	Absolute Change
Criminal	Misdemeanor	M	5,784	▼	-15.4%	-1,053
Criminai	Felony	F	3,640	▼	-23.9%	-1,144
	Capias	CA	872	▼	-20.6%	-226
	Show Cause	SC	332	A	+13.3%	+39
	Civil Violation	CV	180	A	+62.2%	+69
	Motion	MO	10		+25.0%	+2
	Total		10,818	▼	-17.6%	-2,313
Traffic	Infraction	I	57,018	▼	-2.6%	-1,494
Hairie	Misdemeanor	M	7,497	A	+2.4%	+176
	Capias	CA	316	▼	-2.2%	-7
	Show Cause	SC	257	▼	-1.5%	-2
	Felony	F	176	▼	-21.8%	-49
	Civil Violation	CV	172	<u> </u>	+22.0%	+31
	Motion	MO	81	V	-19.0%	-19
	Other	0	4		72.20/	+4
-	Restricted Operators License	RL	44		-73.3%	-11
	Total		65,525	▼	-2.1%	-1,373
Civil	Warrant in Debt	WD	8,746	A	+54.1%	+3,069
G. V	Unlawful Detainer	UD	2,917	▼	-29.8%	-1,237
	Garnishment	GA	2,430	▼	-2.2%	-54
	Admin License	AL	599	A	+0.2%	+1
	Preliminary Protective Order	PP	204	▼	-10.1%	-23
	Other	OT	189		-15.2%	-34
	Protective Order	PO	167		-6.7%	-12
	Show Cause	SC	152	V	-5.6%	-9
	Interrogatory	IN	136		+15.3%	+18
	Zoning Violation	ZO	91	<u> </u>	+15.2%	+12
	Bond Forfeiture	BF	87	· ·	-13.9%	-14
	Motion for Judgment	MJ	66	A	+1.5%	+1
	Impoundment Counterclaim	IM	64	A	+18.5%	+10
	Tenants Assertion	CC TA	45	•	-4.3% +115.0%	-2 +23
	Abstract	AJ	43	•	-17.8%	+23
	Detinue	DT	37 17	Ť	-48.5%	-d -16
	Overweight	OC	9	¥	-67.9%	-19
	Capias	CA	7	→	-22.2%	-13
	Crossclaim	CR	4	•	-22.270	+4
	Petition-Restore Arms	PR	2	-	-50.0%	-2
	Third Party Claim	TH	0	<u> </u>	-100.0%	-1
	Total		16,012	<u> </u>	11.9%	+1,705
Civil	Mental Commitment	MC	827	_	+5.4%	+42
Civil	Temporary Detention Order	TD	766	-	-4.0%	-32
ommitments	Emergency Custody Order	EC	153	· •	+19.5%	+25
	Other	OT	68	Ā	+21.4%	+12
	Medical Emergency Temporary Detention Order	MT	32	_	+88.2%	+15
	Petition	PT	14	_	+180.0%	+9
	Total		1,860	<u> </u>	4.0%	+71

 $[\]ensuremath{^{*}}$ Compared to same time period as previous year

^{**} Case Type Categories are defined in the 2017 Virginia Judicial Workload Assessment

January 2025 thru May 2025 Filings (Compared to January 2024 thru May 2024)


Fairfax
District: 19 FIPS: 059

Filings by Major Case Category**				
Category	Summary	Change	% Change	Absolute Change
Felony	3,816	▼	-23.8%	-1,193
Garnishment	2,566	A	-1.4%	-36
General Civil	8,845	▼	+52.6%	+3,050
Infraction/Civil Violation	57,383	A	-2.4%	-1,409
Involuntary Civil Commitments	82	A	+34.4%	+21
Landlord /Tenant	2,960	A	-29.1%	-1,214
Misdemeanor	13,376	▼	-6.1%	-876
Other	4,816	A	-4.3%	-218
Protective Orders	371	▼	-8.6%	-35
GRAND TOTAL	94,215	▼	-2.0%	-1,910

^{*} Compared to same time period as previous year

Fairfax CityDistrict: 19 FIPS: 600

January 2025 thru May 2025 Filings (Compared to January 2024 thru May 2024)



Filings by Division & Code

Division	Case Type Description	Code	Summary	Change	% Change	Absolute Change
Criminal	Misdemeanor	M	213	▼	-15.8%	-40
Criminal	Capias	CA	35	A	+2.9%	+1
	Show Cause	SC	8	A	+33.3%	+2
	Civil Violation	CV	2	A	-	+2
	Total	-	258	▼	-11.9%	-35
Traffic	Infraction	I	1,489	A	+4.0%	+57
Hailic	Misdemeanor	M	209	A	+1.5%	+3
	Civil Violation	CV	63	A	+117.2%	+34
	Capias	CA	11	▼	-21.4%	-3
	Show Cause	SC	7	\leftrightarrow		-
	Total		1,779	A	5.4%	+91
Civil	Admin License	AL	16	A	+60.0%	+6
CIVII	Impoundment	IM	1	▼	-50.0%	-1
	Protective Order	PO	0	▼	-100.0%	-1
	Zoning Violation	ZO	0	▼	-100.0%	-6
	Total		17	▼	-10.5%	-2
	GRAND TOTAL		2,054	A	2.7%	+54

Category	Summary	Change	% Change	Absolute Change
Infraction/Civil Violation	1,554	A	+6.4%	+93
Misdemeanor	422	▼	-9.2%	-43
Other	78	A	+6.8%	+5
Protective Orders	0	▼	-100.0%	-1
GRAND TOTAL	2,054	A	2.7%	+54

^{*} Compared to same time period as previous year

^{**} Case Type Categories are defined in the 2017 Virginia Judicial Workload Assessment

January 2025 thru May 2025 Filings (Compared to January 2024 thru May 2024)

Fauquier District: 20 FIPS: 061



Filings by Division & Code

Division	Case Type Description	Code	Summary	Change	% Change	Absolute Change
Criminal	Misdemeanor	M	383	▼	-27.2%	-143
Criminal	Felony	F	154	▼	-14.0%	-25
	Show Cause	SC	79	A	+23.4%	+15
	Civil Violation	CV	62	▼	-6.1%	-4
	Capias	CA	58	A	+20.8%	+10
	Restricted Operators License	RL	3	A	+50.0%	+1
	Total		739	▼	-16.5%	-146
Traffic	Infraction	I	6,455	▼	-5.9%	-407
Haine	Misdemeanor	M	882	▼	-17.3%	-184
	Civil Violation	CV	83	A	-	+83
	Capias	CA	27	A	+125.0%	+15
	Felony	F	20	A	+42.9%	+6
	Show Cause	SC	14	A	+180.0%	+9
	Other	0	0	▼	-100.0%	-1
	Total		7,481	▼	-6.0%	-479
Civil	Warrant in Debt	WD	669	A	+45.4%	+209
CIVII	Garnishment	GA	287	A	+10.4%	+27
	Admin License	AL	72	▼	-4.0%	-3
	Unlawful Detainer	UD	53	▼	-57.6%	-72
	Show Cause	SC	24	A	+71.4%	+10
	Interrogatory	IN	20	▼	-13.0%	-3
	Other	ОТ	16	▼	-33.3%	-8
	Preliminary Protective Order	PP	16	▼	-33.3%	-8
	Abstract	AJ	14	▼	-12.5%	-2
	Protective Order	PO	14	▼	-44.0%	-11
	Impoundment	IM	7	▼	-30.0%	-3
	Detinue	DT	6	▼	-14.3%	-1
	Capias	CA	5	A	+400.0%	+4
	Counterclaim	CC	3	▼	-25.0%	-1
	Overweight	OC	2	A	+100.0%	+1
	Tenants Assertion	TA	1	▼	-50.0%	-1
	Bond Forfeiture	BF	0	▼	-100.0%	-1
	Motion for Judgment	MJ	0	▼	-100.0%	-4
	Zoning Violation	ZO	0		-100.0%	-10
	Total		1,209	A	11.3%	+123
Civil	Temporary Detention Order	TD	14	▼	-56.3%	-18
Commitments	Emergency Custody Order	EC	1	▼	-92.9%	-13
Communication	Other	OT	1	A	-	+1
	Total		16	▼	-65.2%	-30
	GRAND TOTAL		9,445	▼	-5.3%	-532

Category	Summary	Change	% Change	Absolute Change
Felony	174	A	-9.8%	-19
Garnishment	307	▼	+8.5%	+24
General Civil	679	▼	+42.6%	+203

^{*} Compared to same time period as previous year

^{**} Case Type Categories are defined in the 2017 Virginia Judicial Workload Assessment

January 2025 thru May 2025 Filings (Compared to January 2024 thru May 2024)

Fauquier District: 20 FIPS: 061

Infraction/Civil Violation	6,602	_	-4.7%	-328
Involuntary Civil Commitments	1	A	-	+1
Landlord /Tenant	54	▼	-57.5%	-73
Misdemeanor	1,268	▼	-20.9%	-336
Other	330	A	+4.8%	+15
Protective Orders	30	▼	-38.8%	-19
GRAND TOTAL	9,445	▼	-5.3%	-532

^{*} Compared to same time period as previous year

^{**} Case Type Categories are defined in the 2017 Virginia Judicial Workload Assessment

Loudoun

January 2025 thru May 2025 Filings (Compared to January 2024 thru May 2024)

District: 20 FIPS: 107

2025 Overall GRAND TOTAL	Distribution of Caseload	d		Change*		Percentage (%) of Caselo	Percentage (%) of Caseload	
25,015 +2,964	Criminal Traffic	2,862 16.374	11% 65%	4.6% ▲ 16.2% ▲	+127 +2,280	Criminal Traffic	<u>2024</u> 12.4% 63.9%	2025 11.4% 65.5%
2025	Civil Commitments	5,385	22%	11.3% A 3.1% A	+545 +12	Civil Civil Commitments	21.9% 1.7%	21.5% 1.6%
	GRAND TOTAL	25,015	100%	13.4% ▲	+2,964	GRAND TOTAL	100%	100%

Filings by Division & Code

Division	Case Type Description	Code	Summary	Change	% Change	Absolute Change
Criminal	Misdemeanor	M	1,659	A	+13.5%	+197
Criminai	Felony	F	703	▼	-5.0%	-37
	Capias	CA	229	▼	-3.8%	-9
	Show Cause	SC	175	A	+1.2%	+2
	Civil Violation	CV	96	▼	-21.3%	-26
	Total		2,862	A	4.6%	+127
Traffic	Infraction	I	14,209	A	+16.2%	+1,976
Hame	Misdemeanor	M	2,051	A	+16.6%	+292
	Capias	CA	64	A	+60.0%	+24
	Felony	F	38	A	+8.6%	+3
	Show Cause	SC	8	▼	-66.7%	-16
	Civil Violation	CV	2	\leftrightarrow		-
	Restricted Operators License	RL	2		+100.0%	+1
	Total		16,374	A	16.2%	+2,280
Civil	Warrant in Debt	WD	2,822	A	+24.5%	+556
CIVII	Garnishment	GA	1,284	A	+14.1%	+159
	Unlawful Detainer	UD	550	▼	-21.9%	-154
	Admin License	AL	193	A	+6.6%	+12
	Preliminary Protective Order	PP	124	A	+39.3%	+35
	Show Cause	SC	94	▼	-28.2%	-37
	Interrogatory	IN	89	▼	-21.9%	-25
	Protective Order	PO	78	A	+16.4%	+11
	Other	OT	55	A	-1.8%	-1
	Impoundment	IM	29	A	+3.6%	+1
	Capias	CA	15	A	+36.4%	+4
	Abstract	AJ	13	▼	-13.3%	-2
	Counterclaim	CC	11	\leftrightarrow		-
	Tenants Assertion	TA	9	A	+12.5%	+1
	Detinue	DT	7	A	+16.7%	+1
	Overweight	OC	3	A	+50.0%	+1
	Petition-Restore Arms	PR	3	A	+200.0%	+2
	Bond Forfeiture	BF	2	▼	-90.0%	-18
	Motion for Judgment	MJ	2	\leftrightarrow		-
	Third Party Claim	TH	2	A	-	+2
	Crossclaim	CR	0	▼	-100.0%	-1
	Mechanic's Lien	ML	0	▼	-100.0%	-2
	Total		5,385	A	11.3%	+545
Civil	Temporary Detention Order	TD	174	A	+3.6%	+6
	Montal Commitment	MC	161	A	+0.6%	+1
Commitments	Emergency Custody Order	EC	40	▼	-2.4%	-1
	Other	ОТ	10	A	+42.9%	+3
	Medical Emergency Temporary Detention Order	MT	8	A	+100.0%	+4
	Petition	PT	1	▼	-50.0%	-1
	Total		394	A	3.1%	+12
	GRAND TOTAL		25,015	A	13.4%	+2,964

^{*} Compared to same time period as previous year

^{**} Case Type Categories are defined in the 2017 Virginia Judicial Workload Assessment

Loudoun
District: 20 FIPS: 107

January 2025 thru May 2025 Filings (Compared to January 2024 thru May 2024)

Filings by Major Case Category**				
Category	Summary	Change	% Change	Absolute Change
Felony	741	A	-4.4%	-34
Garnishment	1,373	▼	+10.8%	+134
General Civil	2,853	A	+24.5%	+562
Infraction/Civil Violation	14,310	A	+15.8%	+1,951
Involuntary Civil Commitments	11	▼	+22.2%	+2
Landlord /Tenant	559	▼	-21.5%	-153
Misdemeanor	3,712	A	+15.2%	+490
Other	1,254	A	-2.6%	-34
Protective Orders	202	A	+29.5%	+46
GRAND TOTAL	25,015	A	13.4%	+2,964

^{*} Compared to same time period as previous year

January 2025 thru May 2025 Filings (Compared to January 2024 thru May 2024)

Rappahannock
District: 20 FIPS: 157

2025 Overall GRAND TOTAL Distribution of Caseload Change* Percentage (%) of Caseload 2025 <u>2024</u> -438 7% 7.4% Criminal -46.5% **T** -93 Criminal 107 10.6% 1,449 84% -23.9% **T** -383 84.3% 1,222 85.1% Civil Civil 117 8% 48.1% ▲ +38 4.2% 8.1% 2025 ■ **Civil Commitments** 0% 0.0% 2024 0 **Civil Commitments** 0.2% 0.2% **GRAND TOTAL** 1,449 100% -23.2% **T** -438 **GRAND TOTAL** 100% 100%

Filings by Division & Code

Division	Case Type Description	Code	Summary	Change	% Change	Absolute Change
Criminal	Misdemeanor	M	65	▼	-42.0%	-47
Criminal	Felony	F	18	▼	-69.0%	-40
	Show Cause	SC	12	A	+20.0%	+2
	Capias	CA	11	▼	-21.4%	-3
	Restricted Operators License	RL	1	A	-	+1
	Civil Violation	CV	0	▼	-100.0%	-6
	Total		107	▼	-46.5%	-93
Traffic	Infraction	I	1,030	▼	-24.0%	-325
Hairie	Misdemeanor	M	184	▼	-24.3%	-59
	Felony	F	3	\leftrightarrow		-
	Capias	CA	2	A	+100.0%	+1
	Show Cause	SC	2	\leftrightarrow		-
	Restricted Operators License	RL	1_	\leftrightarrow		-
	Total		1,222	▼	-23.9%	-383
Civil	Warrant in Debt	WD	57	A	+78.1%	+25
CIVII	Garnishment	GA	33	A	+135.7%	+19
	Admin License	AL	13	▼	-7.1%	-1
	Impoundment	IM	6	▼	-25.0%	-2
	Unlawful Detainer	UD	6	A	+20.0%	+1
	Interrogatory	IN	1	A	-	+1
	Motion for Judgment	MJ	1	A	-	+1
	Abstract	AJ	0	▼	-100.0%	-1
	Counterclaim	CC	0	▼	-100.0%	-1
	Detinue	DT	0	▼	-100.0%	-1
	Other	OT	0	▼	-100.0%	-1
	Preliminary Protective Order	PP	0	▼	-100.0%	-1
	Protective Order	PO	0	▼	-100.0%	-1
	Total		117	A	48.1%	+38
Civil	Emergency Custody Order	EC	1	A	-	+1
Commitments	Petition	PT	1	A	-	+1
	Temporary Detention Order	TD	1_		-66.7%	-2
	Total		3		0.0%	0
	GRAND TOTAL		1,449	▼	-23.2%	-438

Category	Summary	Change	% Change	Absolute Change
Felony	21	▼	-65.6%	-40
Garnishment	34	A	+142.9%	+20
General Civil	58	A	+75.8%	+25
Infraction/Civil Violation	1,030	▼	-24.3%	-331
Involuntary Civil Commitments	1	A	-	+1
Landlord /Tenant	6	A	+20.0%	+1
Misdemeanor	251	_	-29.5%	-105
Other	48	A	-12.7%	-7
Protective Orders	0	▼	-100.0%	-2

^{*} Compared to same time period as previous year

^{**} Case Type Categories are defined in the 2017 Virginia Judicial Workload Assessment

January 2025 thru May 2025 Filings (Compared to January 2024 thru May 2024)

Rappahannock
District: 20 FIPS: 157

GRAND TOTAL 1,449 ▼ -23.2% -438

^{*} Compared to same time period as previous year

January 2025 thru May 2025 Filings (Compared to January 2024 thru May 2024)

Henry
District: 21 FIPS: 089

2025 Overall GRAND TOTAL Distribution of Caseload Change* Percentage (%) of Caseload 2025 2024 15.2% +189 15% 15.4% Criminal 4.8% ▲ Criminal 811 +37 5,268 56% 55.8% 2,937 2.4% ▲ +68 56.5% Civil Civil 1,453 28% 10.6% ▲ +139 25.9% 27.6% 2025 **Civil Commitments** 1% 2024 -45.1% **T** -55 **Civil Commitments** 2.4% 1.3% 67 **GRAND TOTAL** 5,268 100% +189 3.7% ▲ **GRAND TOTAL** 100% 100%

Filings by Division & Code

Division	Case Type Description Cod	e Summary	Change % Change	Absolute Change
Criminal	Misdemeanor M	486	+12.2%	+53
Criminal	Felony F	203	-16.5%	-40
	Civil Violation CV		+53.3%	+24
	Capias		▼ -16.7%	-6
	Show Cause SC		+35.3%	+6
	Total	811	▲ 4.8%	+37
Traffic	Infraction I	2,196	+4.1%	
Haine	Misdemeanor M	687	-5.0%	
	Show Cause SC	<u>-</u> '	+16.7%	+3
	Capias CA	• •	+240.0%	
	Felony F	13	+8.3%	
	Civil Violation CV	3	+50.0%	+1
	Total	2,937	▲ 2.4%	+68
Civil	Warrant in Debt	, 00	+49.0%	
Civii	Garnishment GA	550	+18.2%	
	Unlawful Detainer UE		-59.8%	
	Other O1	1.5	-3.9%	
	Detinue D1	50	▼ -44.6%	
	Preliminary Protective Order PP	30	+2.9%	
	Protective Order PC	9 1	-24.4%	
	Admin License AL		+5.3%	
	Bond Forfeiture BF	19	▼ -13.6%	
	Impoundment IM	4	+300.0%	
	Tenants Assertion TA	4	+33.3%	
	Abstract AJ	3	-25.0%	-1
	Interrogatory IN	3	-25.0%	-1
	Petition-Restore Arms PR	·	A -	+1
	Overweight	0	▼ -100.0%	
	Total	1,453	▲ 10.6%	+139
Civil	Temporary Detention Order TD	99	▼ -47.6%	
Commitments	Mental Commitment MC		+27.8%	
	Emergency Custody Order EC		▼ -73.2%	
	Total	67	-45.1%	-55
	GRAND TOTAL	5,268	▲ 3.7%	+189
		· ·		

Category	Summary	Change	% Change	Absolute Change
Felony	216	▼	-15.3%	-39
Garnishment	399	▼	+17.7%	+60
General Civil	801	A	+38.3%	+222
Infraction/Civil Violation	2,268	A	+5.0%	+109
Landlord /Tenant	92	▼	-58.6%	-130
Misdemeanor	1,173	A	+1.5%	+17
Other	252	A	-14.0%	-41
Protective Orders	67	▼	-11.8%	-9

^{*} Compared to same time period as previous year

^{**} Case Type Categories are defined in the 2017 Virginia Judicial Workload Assessment

January 2025 thru May 2025 Filings (Compared to January 2024 thru May 2024)

District: 21


Henry FIPS: 089

^{*} Compared to same time period as previous year

Martinsville

January 2025 thru May 2025 Filings (Compared to January 2024 thru May 2024)

District: 21 FIPS: 690



Filings by Division & Code

g ,						
Division	Case Type Description	Code	Summary	Change	% Change	Absolute Change
Criminal	Misdemeanor	M	187	▼	-2.1%	-2
Criminal	Felony	F	115	A	+23.7%	+22
	Capias	CA	27	A	+17.4%	+4
	Show Cause	SC	10	▼	-61.5%	-1
	Civil Violation	CV	6	A	+20.0%	+
	Total		345	A	2.1%	+
Traffic	Infraction	I	894	A	+50.5%	+30
Hailic	Misdemeanor	M	383	A	+73.3%	+16
	Civil Violation	CV	85	A	+4,150.0%	+8
	Show Cause	SC	11	▼	-15.4%	-
	Capias	CA	10	A	+400.0%	+
	Felony	F	4	▼	-20.0%	-
	Total		1,387	A	65.7%	+55
Civil	Warrant in Debt	WD	266	A	+57.4%	+9
CIVII	Garnishment	GA	145	A	+9.0%	+1
	Unlawful Detainer	UD	82	▼	-52.0%	-8
	Admin License	AL	17	▼	-19.0%	-
	Other	ОТ	15	▼	-16.7%	-
	Protective Order	PO	11	A	+83.3%	+
	Bond Forfeiture	BF	10	▼	-9.1%	-
	Preliminary Protective Order	PP	8	A	+33.3%	+
	Abstract	AJ	5	A	+400.0%	+
	Impoundment	IM	3	\Leftrightarrow		
	Interrogatory	IN	1	▼	-50.0%	-
	Petition-Restore Arms	PR	1	A	-	+
	Tenants Assertion	TA	1	A	-	+
	Detinue	DT	0	▼	-100.0%	-
	Show Cause	SC	0	▼	-100.0%	
	Total		565	A	4.1%	+2
Civil	Temporary Detention Order	TD	32	▼	-23.8%	-1
Commitments	Mental Commitment	MC	27	A	+12.5%	+
	Emergency Custody Order	EC	26	▼	-45.8%	-2
	Total		85	▼	-25.4%	-29
	GRAND TOTAL		2,382	A	30.0%	+550

Category	Summary	Change	% Change	Absolute Change
Felony	119	A	+21.4%	+21
Garnishment	146	▼	+8.1%	+11
General Civil	268	A	+56.7%	+97
Infraction/Civil Violation	985	A	+63.9%	+384
Landlord /Tenant	83	A	-51.5%	-88
Misdemeanor	570	A	+38.3%	+158
Other	192	A	-17.2%	-40
Protective Orders	19	A	+58.3%	+7

^{*} Compared to same time period as previous year

^{**} Case Type Categories are defined in the 2017 Virginia Judicial Workload Assessment

Martinsville

January 2025 thru May 2025 Filings (Compared to January 2024 thru May 2024)

District: 21 FIPS: 690

GRAND TOTAL 2,382 △ 30.0% +550

^{*} Compared to same time period as previous year

January 2025 thru May 2025 Filings (Compared to January 2024 thru May 2024)

District: 21 FIPS: 141

Patrick

_ 2025 Overall GRAND TOTAL_	Distribution of Caseload		Change*		Percentage (%) of Caselo	Percentage (%) of Caseload		
1,330 +4	Criminal Traffic	198 914	15% 69%	-11.2% ▼ 1.0% ▲	-25 +9	Criminal Traffic	<u>2024</u> 16.8% 68.3%	2025 14.9% 68.7%
2025	Civil	208	16%	7.8% ▲	+15	Civil	14.6%	15.6%
2024	Civil Commitments	10	1%	100.0% ▲	+5	Civil Commitments	0.4%	0.8%
	GRAND TOTAL	1,330	100%	0.3% ▲	+4	GRAND TOTAL	100%	100%

Filings by Division & Code

Division	Case Type Description	Code	Summary	Change	% Change	Absolute Change
Criminal	Misdemeanor	M	124	▼	-12.7%	-18
Criminal	Felony	F	50	▼	-20.6%	-13
	Capias	CA	11	▼	-8.3%	-1
	Show Cause	SC	9	A	+200.0%	+6
	Civil Violation	CV	4		+33.3%	+1
	Total		198	▼	-11.2%	-25
Traffic	Infraction	I	727	A	+1.3%	+9
Hailic	Misdemeanor	M	181	▼	-0.5%	-1
	Felony	F	3	▼	-40.0%	-2
	Civil Violation	CV	1	A	-	+1
	Other	0	1	A	-	+1
	Show Cause	SC	1		_	+1
	Total		914	A	1.0%	+9
Civil	Warrant in Debt	WD	119	A	+14.4%	+15
CIVII	Garnishment	GA	42	▼	-2.3%	-1
	Protective Order	PO	11	A	+37.5%	+3
	Other	OT	10	A	+66.7%	+4
	Preliminary Protective Order	PP	10	A	+42.9%	+3
	Unlawful Detainer	UD	8	▼	-33.3%	-4
	Admin License	AL	3	▼	-50.0%	-3
	Bond Forfeiture	BF	3	A	+50.0%	+1
	Abstract	AJ	1	▼	-50.0%	-1
	Interrogatory	IN	1	A	-	+1
	Counterclaim	CC	0	▼	-100.0%	-2
	Detinue	DT	0		-100.0%	-1
	Total		208	A	7.8%	+15
Civil	Temporary Detention Order	TD	7	A	+40.0%	+2
Commitments	Emergency Custody Order	EC	3	A	_	+3
Commitments	Total		10	A	100.0%	+5
	GRAND TOTAL		1,330	A	0.3%	+4

Category	Summary	Change	% Change	Absolute Change
Felony	53	▼	-22.1%	-15
Garnishment	43			0
General Civil	119	▼	+13.3%	+14
Infraction/Civil Violation	733	A	+1.7%	+12
Landlord /Tenant	8	▼	-33.3%	-4
Misdemeanor	305	▼	-5.9%	-19
Other	48	A	+26.3%	+10
Protective Orders	21	A	+40.0%	+6
GRAND TOTAL	1.330	A	0.3%	+4

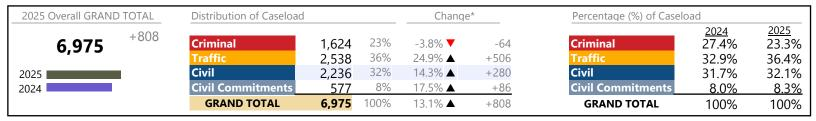
^{*} Compared to same time period as previous year

^{**} Case Type Categories are defined in the 2017 Virginia Judicial Workload Assessment

Danville

January 2025 thru May 2025 Filings (Compared to January 2024 thru May 2024)

District: 22 FIPS: 590



Filings by Division & Code

Division	Case Type Description	Code	Summary	Change	% Change	Absolute Change
Cuincinal	Misdemeanor	M	973	▼	-6.2%	-64
Criminal	Felony	F	407	▼	-12.5%	-58
	Capias	CA	171	A	+17.9%	+26
	Show Cause	SC	45	A	+87.5%	+21
	Civil Violation	CV	23	A	+64.3%	+9
	Restricted Operators License	RL	4	A	+300.0%	+3
	Motion	MO	1	▼	-50.0%	-1
	Total		1,624	▼	-3.8%	-64
Traffic	Infraction	I	1,892	A	+30.8%	+446
Haine	Misdemeanor	M	613	A	+12.5%	+68
	Capias	CA	16	▼	-40.7%	-11
	Felony	F	16	A	+45.5%	+5
	Show Cause	SC	1	\Leftrightarrow		-
	Other	0	0	▼	-100.0%	-1
	Restricted Operators License	RL	0		-100.0%	-1
	Total		2,538		24.9%	+506
Civil	Warrant in Debt	WD	977	A	+69.0%	+399
CIVII	Garnishment	GA	465	A	+10.5%	+44
	Unlawful Detainer	UD	298	▼	-41.8%	-214
	Detinue	DT	209	A	+19.4%	+34
	Other	OT	160	▼	+19.4%	+26
	Preliminary Protective Order	PP	49	A	+4.3%	+2
	Protective Order	РО	32	▼	-28.9%	-13
	Bond Forfeiture	BF	18	A	+80.0%	+8
	Admin License	AL	17	V	-26.1%	-6
	Abstract	AJ	3	<u> </u>	+200.0%	+2
	Petition-Restore Arms	PR	3	A	-	+3
	Counterclaim	CC	2	<u> </u>	-	+2
	Impoundment	IM	1		-75.0%	-3
	Interrogatory	IN	1	▼	-50.0%	-1
	Tenants Assertion	TA MJ	1	*	-66.7% -100.0%	-2
	Motion for Judgment Total	IVIJ	0 2,236	<u> </u>	14.3%	-1 +280
Ciril —	Mental Commitment	MC	269		+11.2%	+27
Civil	Temporary Detention Order	TD	157	<u> </u>	+51.0%	+53
Commitments	Other	OT	104		+3.0%	+3
	Emergency Custody Order	EC	44	-	+10.0%	+4
	Petition	PT	3	\leftrightarrow	. 10.070	-
	Medical Emergency Temporary Detention Order	MT	0	V	-100.0%	-1
	Total		577	<u> </u>	17.5%	+86
	GRAND TOTAL		6,975		13.1%	+808
	CANID IVIAL		0,313		13,170	1 000

Category	Summary	Change	% Change	Absolute Change
Felony	423	A	-11.1%	-53
Garnishment	466	▼	+10.2%	+43
General Civil	1,191	A	+57.3%	+434

^{*} Compared to same time period as previous year

^{**} Case Type Categories are defined in the 2017 Virginia Judicial Workload Assessment

January 2025 thru May 2025 Filings (Compared to January 2024 thru May 2024)

Danville District: 22 FIPS: 590

Other Protective Orders	903 81	A	+19.6% -12.0%	+148 -11
Misdemeanor	1,590	A	+0.4%	+6
Involuntary Civil Commitments Landlord /Tenant	107 299	A	+2.9% -41.9%	+3 -216
Infraction/Civil Violation	1,915	•	+31.1%	+454

^{*} Compared to same time period as previous year

^{**} Case Type Categories are defined in the 2017 Virginia Judicial Workload Assessment

January 2025 thru May 2025 Filings (Compared to January 2024 thru May 2024)

Franklin County
District: 22 FIPS: 067

2025 Overall GRAND TOTAL Distribution of Caseload Percentage (%) of Caseload Change* 2024 15.1% 2025 +411 17% 16.9% Criminal 21.0% 🔺 Criminal 5,231 883 +153 61% 61.7% 60.5% 3,166 6.4% ▲ +191 Civil Civil 1,114 21% 7.4% ▲ +77 21.5% 21.3% 2025 **Civil Commitments** 1% -12.8% **▼** 2024 68 -10 **Civil Commitments** 1.6% 1.3% **GRAND TOTAL** 5,231 100% +411 8.5% 🛦 **GRAND TOTAL** 100% 100%

Filings by Division & Code

Division	Case Type Description	Code	Summary	Change	% Change	Absolute Change
Criminal	Misdemeanor	M	586	A	+24.4%	+115
Criminal	Felony	F	224	A	+44.5%	+69
	Capias	CA	37	▼	-32.7%	-18
	Civil Violation	CV	21	▼	-12.5%	-3
	Show Cause	SC	15	▼	-40.0%	-10
	Total		883	A	21.0%	+153
Traffic	Infraction	I	2,588	A	+1.9%	+48
Hailic	Misdemeanor	M	557	A	+34.2%	+142
	Capias	CA	13	▼	-13.3%	-2
	Felony	F	5	A	+66.7%	+2
	Civil Violation	CV	3	A	+200.0%	+2
	Show Cause	SC	0	▼	-100.0%	-1
	Total		3,166	A	6.4%	+191
Civil	Warrant in Debt	WD	564	A	+17.7%	+85
CIVII	Garnishment	GA	268	A	+6.3%	+16
	Unlawful Detainer	UD	59	▼	-39.8%	-39
	Admin License	AL	43	A	+79.2%	+19
	Other	OT	40	▼	-29.8%	-17
	Detinue	DT	39	A	+25.8%	+8
	Interrogatory	IN	29	A	+163.6%	+18
	Preliminary Protective Order	PP	25	▼	-7.4%	-2
	Show Cause	SC	18	A	+80.0%	+8
	Bond Forfeiture	BF	9	▼	-43.8%	-7
	Impoundment	IM	7	▼	-46.2%	-6
	Abstract	AJ	5	▼	-37.5%	-3
	Protective Order	PO	4	▼	-20.0%	-1
	Counterclaim	CC	2	▼	-33.3%	-1
	Petition-Restore Arms	PR	1	\Leftrightarrow		-
	Tenants Assertion	TA	1	\Leftrightarrow		-
	Motion for Judgment	MJ	0	▼	-100.0%	-1
	Total		1,114	A	7.4%	+77
Civil	Temporary Detention Order	TD	38	▼	-11.6%	-5
Commitments	Emergency Custody Order	EC	25	▼	-19.4%	-6
Commitments	Mental Commitment	MC	4	A	+33.3%	+1
	Medical Emergency Temporary Detention Order	MT	1	A	-	+1
	Other	ОТ	0	▼	-100.0%	-1
	Total		68	▼	-12.8%	-10
	GRAND TOTAL		5,231	A	8.5%	+411

Category	Summary	Change	% Change	Absolute Change
Felony	229	A	+44.9%	+71
Garnishment	297	A	+12.9%	+34
General Civil	605	▼	+17.9%	+92
Infraction/Civil Violation	2,612	A	+1.8%	+47
Involuntary Civil Commitments	0	▼	-100.0%	-1

^{*} Compared to same time period as previous year

^{**} Case Type Categories are defined in the 2017 Virginia Judicial Workload Assessment

CPSS - GCMS CASELOAD STATISTICS OF THE GENERAL DISTRICT COURTS January 2025 thru May 2025 Filings (Compared to January 2024 thru May 2024)				Franklin County District: 22 FIPS: 067		
Landlord /Tenant	60	*	-39.4%	-39		
Misdemeanor	1,143	A	+29.0%	+257		
Other	256	A	-15.5%	-47		
Protective Orders	29	▼	-9.4%	-3		
GRAND TOTAL	5,231	A	8.5%	+411		

^{*} Compared to same time period as previous year

^{**} Case Type Categories are defined in the 2017 Virginia Judicial Workload Assessment

PittsylvaniaDistrict: 22 FIPS: 143

January 2025 thru May 2025 Filings (Compared to January 2024 thru May 2024)

2025 Overall GRAND TOTAL	Distribution of Caseload			Change	e*	Percentage (%) of Caselo	oad	
4,075 -598	Criminal Traffic	352 2,237	9% 55%	-5.1% ▼ -26.1% ▼	-19 -790	Criminal Traffic	2024 7.9% 64.8%	2025 8.6% 54.9%
2025	Civil	1,395	34%	17.7% ▲	+210	Civil	25.4%	34.2%
2024	Civil Commitments	91	2%	1.1% ▲	+1	Civil Commitments	1.9%	2.2%
	GRAND TOTAL	4,075	100%	-12.8% ▼	-598	GRAND TOTAL	100%	100%

Filings by Division & Code

Criminal Misdemeanor M							
Felony	Division	Case Type Description	Code	Summary	Change	% Change	Absolute Change
Felony	Criminal	Misdemeanor	M	223	▼	-9.0%	-22
Capias Show Cause SC 10	Criminai	Felony	F		A		+18
Show Cause SC 10		Capias			▼		-15
Traffic		Show Cause	SC		A	+100.0%	+5
Traffic		Civil Violation	CV		▼	-45.5%	-5
Misdemeanor		Total		352	V		-19
Misdefriearior Misd	Traffic		I		▼		-675
Felony F	Traine				▼		-113
Show Cause SC 5					▼		-1
Total 2,237 V -26.1%			F	6	▼		-3
Civil Warrant in Debt Garnishment WD 912 GA 4 +57.2% Foregregate Unlawful Detainer Other GA 279 ▼ -21.2% Foregregate Other OT 61 ▼ -42.9% Foregregate Other OT 61 ▼ +22.9% Foregregate Abstract AJ 11 ▼ -31.3% Foregregate Protective Order PO 10 A +150.0% Foregregate Impoundment IM 7 ▼ -12.5% Foregregate Admin License AL 5 ▼ -37.5% Foregregate Interrogatory IN 5 Foregregate Foregre		Show Cause	SC	5	A	+66.7%	+2
Garnishment GA 279 V -21.2%		Total		2,237	V	-26.1%	-790
Unlawful Detainer	Civil		WD		A		+332
Other Preliminary Protective Order OT Preliminary Protective Order 61 PPP 26 A +52.9% Abstract AJ 11 ✓ -31.3% ✓ -31.3% Protective Order PO 10 A +150.0% Impoundment IM 7 ✓ -12.5% Impoundment IM 7 ✓ -12.5% Admin License AL 5 ✓ -37.5% Interrogatory IN 5 ✓ -37.5% Bond Forfeiture BF 4 ✓ -37.5% Detinue DT 3 ✓ -66.7% Motion for Judgment MJ 1 ✓ -66.7% Motion For Judgment Petition-Restore Arms PR 1 ✓ -66.7% Show Cause SC 1 ✓ -80.0% Tenants Assertion TA 1 ✓ -80.0% Counterclaim CC 0 ✓ -100.0% Overweight Overweight OC 0 ✓ -100.0% Third Party Claim TH 0 ✓ -100.0% Total Third Detention Order TD 62 A +17.0% Emergency Custody Order EC 27 ✓ -25.0% Mental Commitment MC 1 A25.0% Mental Commitment Other Other Other Other Other Oth	Civii		GA		▼		-75
Preliminary Protective Order		Unlawful Detainer	UD	68	▼		-51
Abstract					▼		+11
Protective Order					A		+9
Impoundment			AJ		▼		-5
Admin License			PO	10	A		+6
Interrogatory IN 5		Impoundment	IM	7	▼		-1
Bond Forfeiture		Admin License	AL	5	▼	-37.5%	-3
Detinue		Interrogatory	IN	5	\Leftrightarrow		-
Motion for Judgment Petition-Restore Arms MJ 1 ▲ - Show Cause SC 1 ▼ -80.0% Tenants Assertion TA 1 ▼ -50.0% Counterclaim CC 0 ▼ -100.0% Overweight OC 0 ▼ -100.0% Third Party Claim TH 0 ▼ -100.0% Total 1,395 ▲ 17.7% Commitments Temporary Detention Order TD 62 ▲ +17.0% Emergency Custody Order EC 27 ▼ -25.0% Mental Commitment MC 1 ▲ - Other OT 1 ◆		Bond Forfeiture	BF	4	A		+1
Petition-Restore Arms			DT	3	▼	-66.7%	-6
Petition-Restore Arms		Motion for Judgment	MJ	1	A	-	+1
Tenants Assertion		Petition-Restore Arms	PR	1	\Leftrightarrow		_
Counterclaim		Show Cause	SC	1	▼	-80.0%	-4
Overweight Third Party Claim OC THIRD		Tenants Assertion	TA	1	▼	-50.0%	-1
Third Party Claim		Counterclaim	CC	0	▼	-100.0%	-2
Civil Commitments Temporary Detention Order Emergency Custody Order EC Other TD Emergency Custody Order EC Other 62 A +17.0% FC -25.0% FC OT TO		Overweight	ОС	0	▼	-100.0%	-1
Civil Commitments Temporary Detention Order Emergency Custody Order EC Other TD Emergency Custody Order EC Other 62 A +17.0% FC -25.0% FC OT TO			TH	0	▼	-100.0%	-1
Emergency Custody Order EC 27 -25.0%				1,395	A	17.7%	+210
Commitments Emergency Custody Order EC 27 ✓ -25.0% Mental Commitment MC 1 ▲ - Other OT 1 ↔	Civil	Temporary Detention Order	TD	62	A	+17.0%	+9
Mental Commitment MC 1 ▲ - Other OT 1 ↔			EC	27	▼	-25.0%	-9
	Communents	Mental Commitment	MC	1	A	-	+1
Total 91 ▲ 1.1%		Other	OT	1	\leftrightarrow		_
		Total		91	A	1.1%	+1
GRAND TOTAL 4,075 ▼ -12.8%		GRAND TOTAL		4,075	▼	-12.8%	-598

Category	Summary	Change	% Change	Absolute Change
Felony	101	▼	+17.4%	+15
Garnishment	284	▼	-20.9%	-75
General Civil	918	A	+54.3%	+323
Infraction/Civil Violation	1,861	▼	-26.8%	-681
Involuntary Civil Commitments	1	\leftrightarrow		0

^{*} Compared to same time period as previous year

^{**} Case Type Categories are defined in the 2017 Virginia Judicial Workload Assessment

PittsylvaniaDistrict: 22 FIPS: 143

-598

January 2025 thru May 2025 Filings (Compared to January 2024 thru May 2024)

		District. EE	111 3. 143
69	▼	-43.0%	-52
583	▼	-18.8%	-135
222	A	-3.5%	-8

+71.4%

GRAND	TOTAL

Landlord /Tenant

Protective Orders

Misdemeanor

Other

4,075

36

^{*} Compared to same time period as previous year

Roanoke

January 2025 thru May 2025 Filings (Compared to January 2024 thru May 2024)

District: 23 FIPS: 770



Filings by Division & Code

Division	Case Type Description	Code	Summary	Change	% Change	Absolute Change
Criminal	Misdemeanor	M	1,417	A	+2.8%	+38
Criminal	Felony	F	481	A	+1.3%	+6
	Show Cause	SC	59	A	+31.1%	+14
	Capias	CA	55	A	+7.8%	+4
	Civil Violation	CV	9	A	+28.6%	+2
	Motion	MO	0	▼	-100.0%	-1
	Restricted Operators License	RL	0	▼	-100.0%	-1
	Total		2,021	A	3.2%	+62
Traffic	Infraction	I	4,008	▼	-25.8%	-1,393
Hairic	Misdemeanor	M	1,379	▼	-18.5%	-312
	Felony	F	51	A	+10.9%	+5
	Show Cause	SC	26	▼	-16.1%	-5
	Civil Violation	CV	15	▼	-40.0%	-10
	Motion	MO	5	▼	-37.5%	-3
	Restricted Operators License	RL	5	A	+25.0%	+1
	Capias	CA	4	▼	-55.6%	-5
	Other Other	0	0	▼	-100.0%	-1
	Total		5,493	▼	-23.9%	-1,723
Civil	Warrant in Debt	WD	1,963	A	+30.5%	+459
CIVII	Garnishment	GA	986	▼	-0.6%	-6
	Unlawful Detainer	UD	744	▼	-39.6%	-487
	Other	ОТ	203	A	-2.4%	-5
	Detinue	DT	167	▼	-7.7%	-14
	Protective Order	PO	109	▼	-7.6%	-9
	Preliminary Protective Order	PP	87	▼	-26.9%	-32
	Interrogatory	IN	76	▼	-29.0%	-31
	Show Cause	SC	58	A	+20.8%	+10
	Admin License	AL	33	▼	-19.5%	-8
	Bond Forfeiture	BF	32	A	+45.5%	+10
	Tenants Assertion	TA	32	_	+52.4%	+11
	Abstract	AJ	22	_	+4.8%	+1
	Capias	CA	8	—	+700.0%	+7
	Impoundment	IM	7	\leftrightarrow	. 7 00.070	-
	Petition-Restore Arms	PR	5	A	+66.7%	+2
	Counterclaim	CC	4	-	-66.7%	-8
	Restricted Operators License	RL	1	<u> </u>	-	+1
	Motion for Judgment	MJ	0	-	-100.0%	-3
	Total	1110	4,537	▼	-2.2%	-102
Civil	Temporary Detention Order	TD	290	▼	-8.8%	-28
Civil Commitments	Mantal Cananitasant	MC	79	· ·	-38.3%	-49
	Emergency Custody Order	EC	77	<u> </u>	+8.5%	+6
	Medical Emergency Temporary Detention Order	MT	63	A	+26.0%	+13
	Other	OT	19	Ţ	-5.0%	-1
	Total	<u> </u>	528	<u> </u>	-10.1%	-59
	GRAND TOTAL		12,579	▼	-12.7%	-1,822

^{*} Compared to same time period as previous year

^{**} Case Type Categories are defined in the 2017 Virginia Judicial Workload Assessment

January 2025 thru May 2025 Filings (Compared to January 2024 thru May 2024)

District: 23 FIPS: 770

Roanoke

Filings by Major Case Category**				
Category	Summary	Change	% Change	Absolute Change
Felony	532	A	+2.1%	+11
Garnishment	1,062	▼	-3.4%	-37
General Civil	2,160	A	+26.6%	+454
Infraction/Civil Violation	4,032	▼	-25.8%	-1,402
Involuntary Civil Commitments	19	▼	-5.0%	-1
Landlord /Tenant	776	A	-38.0%	-476
Misdemeanor	2,802	A	-8.9%	-273
Other	1,000	A	-5.4%	-57
Protective Orders	196	▼	-17.3%	-41
GRAND TOTAL	12,579	▼	-12.7%	-1,822

^{*} Compared to same time period as previous year

^{**} Case Type Categories are defined in the 2017 Virginia Judicial Workload Assessment

January 2025 thru May 2025 Filings (Compared to January 2024 thru May 2024)

Roanoke County
District: 23 FIPS: 161

2025 Overall GRAND TOTAL Distribution of Caseload Percentage (%) of Caseload Change* 2024 10.2% 2025 -1,456 12.7% 13% Criminal 8.6% 🔺 Criminal 1,218 +96 9,595 62% 62.0% 5,947 -22.5% **T** -1,73169.5% Civil Civil 2,012 21% 12.9% ▲ +230 16.1% 21.0% 2025 **Civil Commitments** 4% -10.9% **T** 2024 418 -51 **Civil Commitments** 4.2% 4.4% **GRAND TOTAL** 100% 9,595 -1,456 -13.2% **▼ GRAND TOTAL** 100% 100%

Filings by Division & Code

Division	Case Type Description	Code	Summary	Change	% Change	Absolute Change
Criminal	Misdemeanor	M	781	A	+10.6%	+75
Criminai	Felony	F	322	A	+7.7%	+23
	Show Cause	SC	55	A	+48.6%	+18
	Capias	CA	48	▼	-36.8%	-28
	Civil Violation	CV	12	A	+200.0%	+8
	Total		1,218	A .	8.6%	+96
Traffic	Infraction	I	4,513	▼	-22.1%	-1,282
Hairic	Misdemeanor	M	1,361	▼	-21.8%	-379
	Show Cause	SC	38	▼	-25.5%	-13
	Civil Violation	CV	11	▼	-52.2%	-12
	Felony	F	11	▼	-38.9%	-7
	Capias	CA	10	▼	-78.3%	-36
	Restricted Operators License	RL	3	▼	-40.0%	-2
	Total		5,947	▼	-22.5%	-1,731
Civil	Warrant in Debt	WD	1,055	A	+40.3%	+303
CIVII	Garnishment	GA	464	A	+18.4%	+72
	Unlawful Detainer	UD	164	▼	-49.8%	-163
	Other	OT	63	A	+6.8%	+4
	Admin License	AL	48	▼	-7.7%	-4
	Preliminary Protective Order	PP	43	A	+2.4%	+1
	Interrogatory	IN	36	A	+9.1%	+3
	Protective Order	PO	36	A	+12.5%	+4
	Show Cause	SC	32	A	+77.8%	+14
	Bond Forfeiture	BF	29	A	+11.5%	+3
	Impoundment	IM	11	▼	-21.4%	-3
	Abstract	AJ	10	▼	-47.4%	-9
	Tenants Assertion	TA	6	A	+500.0%	+5
	Capias	CA	4	A	-	+4
	Counterclaim	CC	3	▼	-25.0%	-1
	Petition-Restore Arms	PR	3	A	+50.0%	+1
	Detinue	DT	2	▼	-66.7%	-4
	Motion for Judgment	MJ	2	A	+100.0%	+1
	Overweight	OC	1	A	-	+1
	Crossclaim	CR	0	▼	-100.0%	-1
	Third Party Claim	TH	0	▼	-100.0%	-1
	Total		2,012	A	12.9%	+230
Civil	Mental Commitment	MC	260	▼	-3.0%	-8
Commitments	Temporary Detention Order	TD	80	▼	-21.6%	-22
Committeents	Other	OT	51	▼	-17.7%	-11
	Emergency Custody Order	EC	25	▼	-32.4%	-12
	Medical Emergency Custody Order	ME	2	A	-	+2
	Total		418	▼	-10.9%	-51
	GRAND TOTAL		9,595	▼	-13.2%	-1,456

^{*} Compared to same time period as previous year

^{**} Case Type Categories are defined in the 2017 Virginia Judicial Workload Assessment

January 2025 thru May 2025 Filings (Compared to January 2024 thru May 2024)

Roanoke County
District: 23 FIPS: 161

Filings by Major Case Category**				
Category	Summary	Change	% Change	Absolute Change
Felony	333	▼	+5.0%	+16
Garnishment	500	A	+17.6%	+75
General Civil	1,076	A	+39.9%	+307
Infraction/Civil Violation	4,537	A	-22.1%	-1,285
Involuntary Civil Commitments	51	▼	-17.7%	-11
Landlord /Tenant	170	A	-48.2%	-158
Misdemeanor	2,145	▼	-12.5%	-306
Other	704	A	-12.3%	-99
Protective Orders	79	A	+6.8%	+5
GRAND TOTAL	9,595	▼	-13.2%	-1,456

^{*} Compared to same time period as previous year

^{**} Case Type Categories are defined in the 2017 Virginia Judicial Workload Assessment

January 2025 thru May 2025 Filings (Compared to January 2024 thru May 2024)

District: 23 FIPS: 775

Salem

2025 Overall GRAND TOTAL Distribution of Caseload Change* Percentage (%) of Caseload

-447							2024	2025
3,499	Criminal	473	14%	-34.6% ▼	-250	Criminal	18.3%	13.5%
	Traffic	1,862	53%	-10.4% T	-217	Traffic	52.7%	53.2%
2025	Civil	825	24%	3.5% ▲	+28	Civil	20.2%	23.6%
2024	Civil Commitments	339	10%	-2.3% ▼	-8	Civil Commitments	8.8%	9.7%
	GRAND TOTAL	3,499	100%	-11.3% ▼	-447	GRAND TOTAL	100%	100%

Filings by Division & Code

Division	Case Type Description	Code	e Summary	/ Change	% Change	Absolute Change
Criminal	Misdemeanor	M	307	7	-37.6%	-185
Criminal	Felony	F	85		10.070	-64
	Capias	CA	40		+11.1%	+4
	Show Cause	SC	24		-17.2%	-5
	Civil Violation	CV	17			
	Total		473	₹		-250
Traffic	Infraction	I	1,524	ļ v		-131
Trairie	Misdemeanor	M	301	▼	-24.8%	-99
	Show Cause	SC	26	, <u> </u>	+100.0%	+13
	Felony	F	7		+16.7%	+1
	Capias	CA	3	₹	-40.0%	-2
	Restricted Operators License	RL	1		_	+1
	Total		1,862			-217
Civil	Warrant in Debt	WD			+29.3%	+86
CIVII	Garnishment	GA	167	7 ▲	+22.8%	+31
	Unlawful Detainer	UD			-46.8%	-89
	Other	OT	36	T	-5.3%	-2
	Detinue	DT	29		0.570	-2
	Admin License	AL	26	5 v	-33.3%	-13
	Preliminary Protective Order	PP	14		_0.570	-5
	Show Cause	SC	13		+30.0%	+3
	Interrogatory	IN	12		+33.3%	+3
	Protective Order	PO	12		+9.1%	+1
	Abstract	AJ	11		+175.0%	+7
	Impoundment	IM	9		-25.0%	-3
	Tenants Assertion	TA	7	7 ▲	-	+7
	Bond Forfeiture	BF	2		+100.0%	+1
	Counterclaim	CC	2	<u>!</u>	-	+2
	Petition-Restore Arms	PR	2	2 ▲	+100.0%	+1
	Capias	CA	1	A	-	+1
	Motion for Judgment	MJ		▼	501070	-1
	Total		825	5 🔺	3.5%	+28
Civil	Mental Commitment	MC				
Commitments	Temporary Detention Order	TD	67		111070	-9
	Emergency Custody Order	EC	17			-6
	Medical Emergency Temporary Detention Order	MT	• •		+88.9%	+8
	Other	OT			0.570	-1
	Total		339	▼	-2.3%	-8
	GRAND TOTAL		3,499	_	-11.3%	-447
				4		

Category	Summary	Change	% Change	Absolute Change
Felony	92	▼	-40.6%	-63
Garnishment	179	A	+23.4%	+34
General Civil	414	A	+25.1%	+83
Infraction/Civil Violation	1,541	▼	-7.8%	-131

^{*} Compared to same time period as previous year

^{**} Case Type Categories are defined in the 2017 Virginia Judicial Workload Assessment

January 2025 thru May 2025 Filings (Compared to January 2024 thru May 2024)				Salem 3 FIPS: 775	
	45	_	6.204	4	
Involuntary Civil Commitments	15	•	-6.3%	-1	
Landlord /Tenant	108	A	-43.2%	-82	
Misdemeanor	609	A	-31.7%	-283	
Other	515			0	
Protective Orders	26	▼	-13.3%	-4	
GRAND TOTAL	3,499	▼	-11.3%	-447	

^{*} Compared to same time period as previous year

^{**} Case Type Categories are defined in the 2017 Virginia Judicial Workload Assessment

Amherst t: 24 FIPS: 009

January 2025 thru May 2025 Filings (Compared to January 2024 thru May 2024)

District: 24

2025 Overall GRAND TOTAL Distribution of Caseload Change* Percentage (%) of Caseload 2025 2024 13.0% +970 11% 11.1% Criminal 7.1% 🔺 Criminal 526 +35 4,741 69% +707 3,279 27.5% 68.2% 69.2% Civil Civil 888 19% 32.5% ▲ +218 17.8% 18.7% 2025 **Civil Commitments** 1% 26.3% 🔺 2024 +10 **Civil Commitments** 1.0% 1.0% 48 **GRAND TOTAL** 4,741 100% +970 25.7% ▲ **GRAND TOTAL** 100% 100%

Filings by Division & Code

Division	Case Type Description	Code	Summary	Change	% Change	Absolute Change
Criminal	Misdemeanor	M	308	A	+11.6%	+32
Criminal	Felony	F	135	A	+3.8%	+5
	Show Cause	SC	36	▼	-29.4%	-15
	Capias	CA	34		+17.2%	+5
	Civil Violation	CV	9	A	+350.0%	+7
	Motion	MO	3	A	+50.0%	+1
	Restricted Operators License	RL	1	\Leftrightarrow		
	Total		526	A	7.1%	+35
Traffic	Infraction	I	2,629		+25.7%	+538
Hairic	Misdemeanor	M	614		+40.2%	+176
	Show Cause	SC	17	A	+30.8%	+4
	Felony	F	8	▼	-11.1%	-1
	Capias	CA	7	▼	-46.2%	-6
	Civil Violation	CV	4		-20.0%	-1
	Motion	MO	0	▼	-100.0%	-3
	Total		3,279	A	27.5%	+707
Civil	Warrant in Debt	WD	430		+52.5%	+148
Civii	Garnishment	GA	215	A	+22.9%	+40
	Unlawful Detainer	UD	71	▼	-17.4%	-15
	Other	OT	37			-
	Detinue	DT	25	A	+78.6%	+11
	Admin License	AL	21	A	+61.5%	+8
	Preliminary Protective Order	PP	20		+25.0%	+4
	Interrogatory	IN	19		+58.3%	+7
	Protective Order	PO	15		+7.1%	+1
	Show Cause	SC	14	A	+100.0%	+7
	Bond Forfeiture	BF	7	A	+75.0%	+3
	Abstract	AJ	6		+20.0%	+1
	Capias	CA	3		+50.0%	+1
	Impoundment	IM	3	A	+50.0%	+1
	Motion for Judgment	MJ	2	A	-	+2
	Tenants Assertion	TA	0		-100.0%	-1
	Total		888	A	32.5%	+218
Civil	Temporary Detention Order	TD	40	A	+53.8%	+14
ommitments	Emergency Custody Order	EC	8	▼	-33.3%	-4
omminuments	Total		48	A	26.3%	+10
	GRAND TOTAL		4,741	A	25.7%	+970
			•			

Category	Summary	Change	% Change	Absolute Change
Felony	143	▼	+2.9%	+4
Garnishment	234	A	+25.1%	+47
General Civil	460	A	+51.8%	+157
Infraction/Civil Violation	2,642	A	+25.9%	+544
Landlord /Tenant	71	▼	-18.4%	-16
Misdemeanor	923	A	+29.1%	+208

^{*} Compared to same time period as previous year

^{**} Case Type Categories are defined in the 2017 Virginia Judicial Workload Assessment

January 2025 thru May 2025 Filings (Compared to January 2024 thru May 2024)

Amherst
District: 24 FIPS: 009

Other Protective Orders	233 35		+9.9% +16.7%	+5
GRAND TOTAL	4,741	A	25.7%	+970

^{*} Compared to same time period as previous year

^{**} Case Type Categories are defined in the 2017 Virginia Judicial Workload Assessment

BedfordDistrict: 24 FIPS: 019

January 2025 thru May 2025 Filings (Compared to January 2024 thru May 2024)

2025 Overall GRAND TOTAL Distribution of Caseload Change* Percentage (%) of Caseload 2024 19.7% 2025 +712 16% 15.6% Criminal Criminal 780 -7.3% **▼** -61 4,989 50% +555 45.4% 50.1% 2,497 28.6% ▲ Civil Civil 1,636 33% 15.9% ▲ +225 33.0% 32.8% 2025 **Civil Commitments** 2% 2024 -8.4% **▼ Civil Commitments** 1.9% 1.5% <u>76</u> **GRAND TOTAL** 4,989 100% 16.6% ▲ +712 **GRAND TOTAL** 100% 100%

Filings by Division & Code

- Illings by Divisio	ii & code					
Division	Case Type Description	Code	Summary	Change	% Change	Absolute Change
Criminal	Misdemeanor	M	427	▼	-7.4%	-34
Criminal	Felony	F	234	A	+3.1%	+7
	Capias	CA	54	▼	-16.9%	-11
	Show Cause	SC	49	▼	-32.9%	-24
	Civil Violation	CV	14	▼	-6.7%	-1
	Restricted Operators License	RL	2	A	-	+2
	Total		780	▼	-7.3%	-61
Traffic	Infraction	I	1,918	A	+35.3%	+500
Hailic	Misdemeanor	M	424	A	+10.7%	+41
	Show Cause	SC	83	A	+5.1%	+4
	Capias	CA	61	A	+24.5%	+12
	Felony	F	6	▼	-50.0%	-6
	Civil Violation	CV	4	A	-	+4
	Other	0	1	A	-	+1
	Restricted Operators License	RL	0	▼	-100.0%	-1
	Total		2,497	A	28.6%	+555
Civil	Warrant in Debt	WD	947	A	+35.5%	+248
Civii	Garnishment	GA	362	A	+8.7%	+29
	Unlawful Detainer	UD	91	▼	-8.1%	-8
	Other	ОТ	52	▼	-18.8%	-12
	Preliminary Protective Order	PP	37	▼	-33.9%	-19
	Interrogatory	IN	28	A	+21.7%	+5
	Impoundment	IM	26	▼	-16.1%	-5
	Protective Order	РО	25	▼	-51.0%	-26
	Show Cause	SC	18	A	+63.6%	+7
	Admin License	AL	16	A	+33.3%	+4
	Detinue	DT	16	\leftrightarrow		-
	Counterclaim	CC	4	A	+300.0%	+3
	Abstract	AJ	3	▼	-75.0%	-9
	Bond Forfeiture	BF	3	A	+200.0%	+2
	Capias	CA	3	A	+50.0%	+1
	Petition-Restore Arms	PR	2	A	-	+2
	Restricted Operators License	RL	2	A	-	+2
	Tenants Assertion	TA	1	A	-	+1
	Total		1,636	A	15.9%	+225
Civil	Temporary Detention Order	TD	48	▼	-5.9%	-3
Commitments		EC	28	▼	-12.5%	-4
Commitments	Total		76	▼	-8.4%	-7
	GRAND TOTAL		4,989	A	16.6%	+712

Category	Summary	Change	% Change	Absolute Change
Felony	240	▼	+0.4%	+1
Garnishment	390	A	+9.6%	+34
General Civil	972	A	+34.4%	+249
Infraction/Civil Violation	1,937	A	+35.2%	+504

^{*} Compared to same time period as previous year

^{**} Case Type Categories are defined in the 2017 Virginia Judicial Workload Assessment

	CPSS - GCMS CASELOAD STATISTICS OF THE GENERAL DISTRICT COURTS January 2025 thru May 2025 Filings (Compared to January 2024 thru May 2024)			
Landlord /Tenant	92	A	-7.1%	-7
Misdemeanor	855	A	+1.2%	+10
Other	441	A	-7.2%	-34
Protective Orders	62	▼	-42.1%	-45
GRAND TOTAL	4,989	A	16.6%	+712

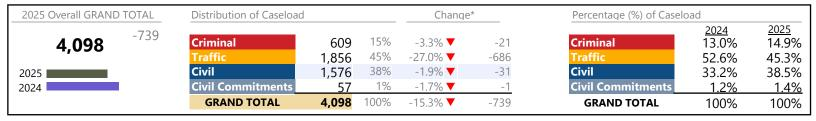
^{*} Compared to same time period as previous year

^{**} Case Type Categories are defined in the 2017 Virginia Judicial Workload Assessment

Campbell

January 2025 thru May 2025 Filings (Compared to January 2024 thru May 2024)

District: 24 FIPS: 031



Filings by Division & Code

Division	Case Type Description	Code	Summary	Change	% Change	Absolute Change
Criminal	Misdemeanor	M	367	A	+3.7%	+13
Criminal	Felony	F	150	▼	-18.9%	-35
	Show Cause	SC	48	A	+11.6%	+5
	Capias	CA	27	▼	-20.6%	-7
	Restricted Operators License	RL	11	A	+175.0%	+7
	Civil Violation	CV	6	▼	-40.0%	-4
	Total		609	▼	-3.3%	-21
Traffic	Infraction	I	1,463	▼	-29.5%	-612
Hailic	Misdemeanor	M	329	▼	-19.0%	-77
	Show Cause	SC	33	A	+17.9%	+5
	Capias	CA	16	▼	-5.9%	-1
	Felony	F	10	\leftrightarrow		-
	Civil Violation	CV	3	▼	-25.0%	-1
	Other	0	1	A	-	+1
	Restricted Operators License	RL	1		-50.0%	-1
	Total		1,856	▼	-27.0%	-686
Civil	Warrant in Debt	WD	894	A	+1.1%	+10
CIVII	Garnishment	GA	341	A	+31.7%	+82
	Unlawful Detainer	UD	133	▼	-50.2%	-134
	Other	OT	56	▼	+7.7%	+4
	Preliminary Protective Order	PP	35	▼	-10.3%	-4
	Protective Order	PO	21	A	+50.0%	+7
	Admin License	AL	18	▼	-14.3%	-3
	Show Cause	SC	17	A	+750.0%	+15
	Interrogatory	IN	15	▼	-16.7%	-3
	Detinue	DT	12	▼	-33.3%	-6
	Impoundment	IM	9	▼	-25.0%	-3
	Bond Forfeiture	BF	8	\leftrightarrow		-
	Abstract	AJ	6	▼	-14.3%	-1
	Tenants Assertion	TA	4	A	+100.0%	+2
	Capias	CA	2	A	-	+2
	Counterclaim	CC	2	\leftrightarrow		-
	Petition-Restore Arms	PR	2	A	-	+2
	Restricted Operators License	RL	1	A	-	+1
	Crossclaim	CR	0	▼	-100.0%	-1
	Third Party Claim	TH	0	▼	-100.0%	-1
	Total	, , , , , , , , , , , , , , , , , , , ,	1,576		-1.9%	-31
Civil	Temporary Detention Order	TD	29	▼	-27.5%	-11
Commitments	Emergency Custody Order	EC	25	A	+47.1%	+8
	Medical Emergency Custody Order	ME	1	A	-	+1
	Medical Emergency Temporary Detention Order	MT	1	\leftrightarrow		-
	Petition	PT	1			+1
	Total		57	▼	-1.7%	-1
	GRAND TOTAL		4,098	▼	-15.3%	-739

^{*} Compared to same time period as previous year

^{**} Case Type Categories are defined in the 2017 Virginia Judicial Workload Assessment

January 2025 thru May 2025 Filings (Compared to January 2024 thru May 2024)

CampbellDistrict: 24 FIPS: 031

Filings by Major Case Category**				
Category	Summary	Change	% Change	Absolute Change
Felony	160	▼	-17.9%	-35
Garnishment	356	A	+28.5%	+79
General Civil	912	A	+0.4%	+4
Infraction/Civil Violation	1,473	A	-29.5%	-616
Involuntary Civil Commitments	1	A	-	+1
Landlord /Tenant	137	A	-49.1%	-132
Misdemeanor	709	A	-7.4%	-57
Other	294	A	+5.0%	+14
Protective Orders	56	•	+5.7%	+3
GRAND TOTAL	4,098	▼	-15.3%	-739

^{*} Compared to same time period as previous year

^{**} Case Type Categories are defined in the 2017 Virginia Judicial Workload Assessment

LynchburgDistrict: 24 FIPS: 680

January 2025 thru May 2025 Filings (Compared to January 2024 thru May 2024)

2025 Overall GRAND TOTAL	Distribution of Caseload	1		Change	e*	Percentage (%) of Caselo	oad	
9,947 +840	Criminal Traffic	2,127 3,672	21% 37%	-1.5% ▼ 29.8% ▲	-32 +843	Criminal Traffic	2024 23.7% 31.1%	2025 21.4% 36.9%
2025	Civil Civil Commitments	3,738 410	38% 4%	1.2% ▲	+43 -14	Civil Civil Commitments	40.6% 4.7%	37.6% 4.1%
	GRAND TOTAL	9,947	100%	9.2% ▲	+840	GRAND TOTAL	100%	100%

Filings by Division & Code

Division	Case Type Description	Code	Summary	Change	% Change	Absolute Change
Criminal	Misdemeanor	M	1,228	A	+1.2%	+15
Criminai	Felony	F	574	▼	-0.5%	-3
	Capias	CA	156	▼	-8.2%	-14
	Show Cause	SC	140	▼	-12.5%	-20
	Civil Violation	CV	18	▼	-5.3%	-1
	Motion	MO	11	▼	-45.0%	-9
	Total		2,127	▼	-1.5%	-32
Traffic	Infraction	I	2,449	A	+24.8%	+487
Haine	Misdemeanor	M	1,028	A	+32.5%	+252
	Show Cause	SC	104	A	+188.9%	+68
	Capias	CA	66	A	+127.6%	+37
	Felony	F	22	A	+15.8%	+3
	Civil Violation	CV	1	A	-	+1
	Other	0	1	\leftrightarrow		-
	Restricted Operators License	RL	1	▼	-75.0%	-3
	Motion	МО	0	▼	-100.0%	-2
	Total		3,672	A	29.8%	+843
Civil	Warrant in Debt	WD	1,848	A	+27.3%	+396
CIVII	Garnishment	GA	619	A	+8.8%	+50
	Unlawful Detainer	UD	487	▼	-37.1%	-287
	Detinue	DT	214	A	+5.4%	+11
	Other	OT	155	A	-9.4%	-16
	Preliminary Protective Order	PP	92	▼	-15.6%	-17
	Protective Order	PO	84	A	+31.3%	+20
	Impoundment	IM	67	A	+21.8%	+12
	Interrogatory	IN	52	▼	-37.3%	-31
	Bond Forfeiture	BF	37	▼	-47.9%	-34
	Show Cause	SC	27	▼	-28.9%	-11
	Admin License	AL	24	▼	-33.3%	-12
	Abstract	AJ	23	▼	-36.1%	-13
	Capias	CA	5	▼	-54.5%	-6
	Motion for Judgment	MJ	2	▼	-33.3%	-1
	Counterclaim	CC	1	▼	-50.0%	-1
	Tenants Assertion	TA	1		-90.0%	-9
	Crossclaim	CR	0	<u> </u>	-100.0%	-1
	Petition-Restore Arms	PR	0		-100.0%	-5
	Third Party Claim	TH	0 700	<u> </u>	-100.0%	-2
	Total		3,738	A	1.2%	+43
Civil	Temporary Detention Order	TD	163	<u> </u>	+25.4%	+33
Commitments	Mental Commitment	MC	157		-15.1%	-28
	Emergency Custody Order	EC	85	V	-19.0%	-20
	Medical Emergency Temporary Detention Order	MT	3	A	+50.0%	+1
	Other	OT	1	A	-	+1
	Petition	PT	1	↔	100.007	-
	Medical Emergency Custody Order	ME	0	∀ _	-100.0% -3.3%	-1 - 14
	Total		410			
	GRAND TOTAL		9,947	A	9.2%	+840

^{*} Compared to same time period as previous year

^{**} Case Type Categories are defined in the 2017 Virginia Judicial Workload Assessment

January 2025 thru May 2025 Filings (Compared to January 2024 thru May 2024)

LynchburgDistrict: 24 FIPS: 680

Filings by Major Case Category**				
Category	Summary	Change	% Change	Absolute Change
Felony	596	A		0
Garnishment	671	•	+2.9%	+19
General Civil	2,084	▼	+24.3%	+408
Infraction/Civil Violation	2,469	A	+24.6%	+487
Involuntary Civil Commitments	2	A	+100.0%	+1
Landlord /Tenant	488	▼	-37.8%	-296
Misdemeanor	2,257	▼	+13.2%	+264
Other	1,204	▼	-3.7%	-46
Protective Orders	176	A	+1.7%	+3
GRAND TOTAL	9,947	A	9.2%	+840

^{*} Compared to same time period as previous year

Nelson

January 2025 thru May 2025 Filings (Compared to January 2024 thru May 2024)

District: 24 FIPS: 125

2025 Overall GRAND TOTAL	Distribution of Caseload		Change* Percentage (%) of Caseload		oad			
2,004 +65	Criminal Traffic	195 1,561	10% 78%	-3.5% ▼ 3.2% ▲	-7 +49	Criminal Traffic	2024 10.4% 78.0%	2025 9.7% 77.9%
2025	Civil	217	11%	11.3% ▲	+22	Civil	10.1%	10.8%
2024	Civil Commitments	31	2%	3.3% ▲	+1	Civil Commitments	1.5%	1.5%
	GRAND TOTAL	2,004	100%	3.4% ▲	+65	GRAND TOTAL	100%	100%

Filings by Division & Code

Division	Case Type Description	Code	Summary	Change	% Change	Absolute Change
Criminal	Misdemeanor	M	113	▼	-5.8%	-7
Criminai	Felony	F	57	A	+5.6%	+3
	Show Cause	SC	14	▼	-17.6%	-3
	Capias	CA	8	A	+14.3%	+1
	Civil Violation	CV	3	▼	-25.0%	-1
	Total		195	▼	-3.5%	-7
Traffic	Infraction	I	1,369	A	+6.1%	+79
Hailic	Misdemeanor	M	176	▼	-14.1%	-29
	Show Cause	SC	9	A	+125.0%	+5
	Capias	CA	2	▼	-50.0%	-2
	Felony	F	2	▼	-60.0%	-3
	Restricted Operators License	RL	2	A	+100.0%	+1
	Other	0	1	A	-	+1
	Civil Violation	CV	0	▼	-100.0%	-3
	Total		1,561	A	3.2%	+49
Civil	Warrant in Debt	WD	134	A	+69.6%	+55
CIVII	Garnishment	GA	50	▼	-7.4%	-4
	Unlawful Detainer	UD	10	▼	-28.6%	-4
	Other	ОТ	9	A	-30.8%	-4
	Preliminary Protective Order	PP	5	▼	-58.3%	-7
	Admin License	AL	2	▼	-50.0%	-2
	Interrogatory	IN	2	A	+100.0%	+1
	Show Cause	SC	2	A	-	+2
	Counterclaim	CC	1	A	-	+1
	Detinue	DT	1	▼	-66.7%	-2
	Protective Order	PO	1	▼	-87.5%	-7
	Abstract	AJ	0	▼	-100.0%	-3
	Impoundment	IM	0	▼	-100.0%	-3
	Overweight	OC	0	▼	-100.0%	-1
	Total		217	A .	11.3%	+22
Civil	Temporary Detention Order	TD	18	▼	-5.3%	-1
Commitments	Emergency Custody Order	EC	13	A	+18.2%	+2
Communicities	Total		31	A	3.3%	+1
	GRAND TOTAL		2,004	A	3.4%	+65

Category	Summary	Change	% Change	Absolute Change
Felony	59	\blacksquare		0
Garnishment	52	A	-5.5%	-3
General Civil	136	A	+65.9%	+54
Infraction/Civil Violation	1,373	A	+5.8%	+75
Landlord /Tenant	10	▼	-28.6%	-4
Misdemeanor	291	A	-10.7%	-35
Other	77	A	-9.4%	-8
Protective Orders	6	▼	-70.0%	-14

^{*} Compared to same time period as previous year

^{**} Case Type Categories are defined in the 2017 Virginia Judicial Workload Assessment

CPSS - GCMS CASELOAD STATISTICS OF THE GENERAL DISTRICT COURTS
January 2025 thru May 2025 Filings (Compared to January 2024 thru May 2024)

Nelson

District: 24 FIPS: 125

GRAND TOTAL 2,004

3.4%

+65

^{*} Compared to same time period as previous year

AlleghanyDistrict: 25 FIPS: 005

January 2025 thru May 2025 Filings (Compared to January 2024 thru May 2024)

2025 Overall GRAND TOTAL	Distribution of Caseload			Change	e*	Percentage (%) of Caselo	oad	
4,402 +918	Criminal Traffic	344 3,301	8% 75%	-27.7% ▼ 43.3% ▲	-132 +998	Criminal Traffic	<u>2024</u> 13.7% 66.1%	2025 7.8% 75.0%
2025	Civil Civil Commitments	614 143	14% 3%	14.6% ▲ -15.4% ▼	+78 -26	Civil Commitments	15.4% 4.9%	13.9% 3.2%
	GRAND TOTAL	4,402	100%	26.3% ▲	+918	GRAND TOTAL	100%	100%

Filings by Division & Code

n Total	M F CA CV SC	Summary 214 78 28 17	Change V	% Change -13.0% -58.5% +12.0%	Absolute Change -32 -110
n	F CA CV	78 28		-58.5%	-110
	CA CV	78 28	V		
	CV	28	A	+12.0%	2
					+3
Total	SC		A	+54.5%	+6
Total		7	A	+16.7%	+1
		344	▼	-27.7%	-132
	I	2,799	A	+50.2%	+935
or	M	461	A	+17.9%	+70
	CA	33	▼	-5.7%	-2
	SC	7	▼	-22.2%	-2
	F	1	▼	-50.0%	-1
	CV	0	▼	-100.0%	-2
Total		3,301	A	43.3%	+998
ebt	WD	300	A	+31.6%	+72
	GA		A	+26.7%	+32
	OT	58	A	+70.6%	+24
	UD	46	▼	-43.9%	-36
	PP	19	A	+26.7%	+4
der	PO	14	A	+27.3%	+3
se	AL	10	▼	-28.6%	-4
	AJ	4	A	+300.0%	+3
	DT	4	▼	-80.0%	-16
	SC	2	\leftrightarrow		-
rtion	TA	2	A	-	+2
	CA	1	A	-	+1
nt	IM	1	A	-	+1
/	IN	1	▼	-80.0%	-4
	OC	0	▼	-100.0%	-3
ore Arms	PR	0	▼	-100.0%	-1
Total		614	A	14.6%	+78
	OT	54	A	+35.0%	+14
nitment	MC	39	▼	-27.8%	-15
	TD	31	▼	-18.4%	-7
Custody Order	EC	19	▼		-14
rgency Temporary Detention Order	MT	0	▼	-100.0%	-4
Total		143	▼	-15.4%	-26
AND TOTAL		4,402	A	26.3%	+918
	ebt cainer Protective Order rder se ertion nt / core Arms Total mitment Detention Order custody Order rgency Temporary Detention Order	Total ebt WD GA OT cainer UD Protective Order PP rder PO se AL AJ DT SC ertion TA CA IM OC core Arms PR Total OT mitment MC custody Order EC regency Temporary Detention Order MT Total	F 1 CV 0 Total 3,301 ebt WD 300 GA 152 OT 58 cainer UD 46 Protective Order PP 19 rder PO 14 se AL 10 AJ 4 DT 4 SC 2 ertion TA 2 ertion TA 2 ertion TA 2 mit IM 1 CO 0 Core Arms PR 0 Total 614 OT 54 mitment MC 39 ertention Order TD 31 custody Order EC 19 regency Temporary Detention Order MT 0 Total 143	F	F

Category	Summary	Change	% Change	Absolute Change
Felony	79	▼	-58.4%	-111
Garnishment	153	▼	+22.4%	+28
General Civil	307	A	+23.3%	+58
Infraction/Civil Violation	2,816	▼	+49.8%	+936
Involuntary Civil Commitments	54	A	+35.0%	+14
Landlord /Tenant	48	A	-41.5%	-34

^{*} Compared to same time period as previous year

^{**} Case Type Categories are defined in the 2017 Virginia Judicial Workload Assessment

January 2025 thru May 2025 Filings (Compared to January 2024 thru May 2024)

AlleghanyDistrict: 25 FIPS: 005

Misdemeanor	675	A	+6.0%	+38
Other Protective Orders	237 33	A	-7.1% +26.9%	-18 +7
GRAND TOTAL	4,402	A	26.3%	+918

^{*} Compared to same time period as previous year

^{**} Case Type Categories are defined in the 2017 Virginia Judicial Workload Assessment

Augusta
District: 25 FIPS: 015

January 2025 thru May 2025 Filings (Compared to January 2024 thru May 2024)

2025 Overall GRAND TOTAL Distribution of Caseload Change* Percentage (%) of Caseload 2025 2024 13.0% +1,916 9% 9.1% Criminal -13.2% **▼** Criminal 911 -138 9,988 76% 35.5% ▲ 76.4% 7,634 +2,00269.8% Civil Civil 1,157 12% 9.7% ▲ +10213.1% 11.6% 2025 **Civil Commitments** 3% -14.9% **T** 2.9% 2024 -50 **Civil Commitments** 4.2% <u> 286</u> **GRAND TOTAL** 9,988 100% +1,916 23.7% 🔺 **GRAND TOTAL** 100% 100%

Filings by Division & Code

Division	Case Type Description	Code	Summary	Change	% Change	Absolute Change
Criminal	Misdemeanor	M	416	▼	-18.3%	-93
Chillinal	Felony	F	289	▼	-10.2%	-33
	Capias	CA	142	A	+21.4%	+25
	Show Cause	SC	38	▼	-44.1%	-30
	Civil Violation	CV	26	▼	-21.2%	-7
	Total		911	▼	-13.2%	-138
Traffic	Infraction	I	6,485	A	+39.0%	+1,820
Haine	Misdemeanor	M	1,062	A	+16.8%	+153
	Capias	CA	42	A	+13.5%	+5
	Show Cause	SC	24	A	+100.0%	+12
	Felony	F	17	A	+112.5%	+9
	Other	0	3	A	-	+3
	Civil Violation	CV	1	\leftrightarrow		
	Total		7,634	A	35.5%	+2,002
Civil	Warrant in Debt	WD	588	A	+25.4%	+119
CIVII	Garnishment	GA	244	A	+20.8%	+42
	Unlawful Detainer	UD	99	▼	-46.8%	-87
	Other	OT	48	▼	-20.0%	-12
	Admin License	AL	39	▼	-7.1%	-3
	Zoning Violation	ZO	35	A	_	+35
	Preliminary Protective Order	PP	33	\leftrightarrow		-
	Interrogatory	IN	19	A	+216.7%	+13
	Protective Order	PO	16	A	+45.5%	+5
	Abstract	AJ	11	\leftrightarrow		-
	Detinue	DT	10	▼	-37.5%	-6
	Impoundment	IM	9	A	+125.0%	+5
	Motion for Judgment	MJ	3	▼	-40.0%	-2
	Petition-Restore Arms	PR	2	\leftrightarrow		-
	Tenants Assertion	TA	1	\leftrightarrow		
	Bond Forfeiture	BF	0	▼	-100.0%	-1
	Counterclaim	CC	0	▼	-100.0%	-1
	Show Cause	SC	0	▼	-100.0%	-5
	Total		1,157	A	9.7%	+102
Civil	Mental Commitment	MC	127	▼	-15.9%	-24
Commitments	Temporary Detention Order	TD	68	▼	-15.0%	-12
Communents	Emergency Custody Order	EC	66	▼	-10.8%	-8
	Other	OT	11	▼	-8.3%	-1
	Petition	PT	8	▼	-42.9%	-6
	Medical Emergency Temporary Detention Order	MT	5	A	+25.0%	+1
	Medical Emergency Custody Order	ME	1	\leftrightarrow		
	Total		286	▼	-14.9%	-50
	GRAND TOTAL		9,988	A	23.7%	+1,916

^{*} Compared to same time period as previous year

^{**} Case Type Categories are defined in the 2017 Virginia Judicial Workload Assessment

Augusta
District: 25 FIPS: 015

January 2025 thru May 2025 Filings (Compared to January 2024 thru May 2024)

Filings by Major Case Category**				
Category	Summary	Change	% Change	Absolute Change
Felony	306	A	-7.3%	-24
Garnishment	263	A	+26.4%	+55
General Civil	606	▼	+22.4%	+111
Infraction/Civil Violation	6,515	A	+38.6%	+1,816
Involuntary Civil Commitments	19	▼	-26.9%	-7
Landlord /Tenant	100	▼	-46.5%	-87
Misdemeanor	1,513	A	+6.7%	+95
Other	617	▼	-7.2%	-48
Protective Orders	49	A	+11.4%	+5
GRAND TOTAL	9,988	A	23.7%	+1,916

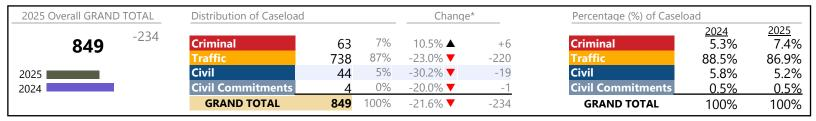
^{*} Compared to same time period as previous year

^{**} Case Type Categories are defined in the 2017 Virginia Judicial Workload Assessment

January 2025 thru May 2025 Filings (Compared to January 2024 thru May 2024)

Bath

District: 25 FIPS: 017



Filings by Division & Code

- Initigs by Division	711 CC COCC					
Division	Case Type Description	Code	e Summary	Change	% Change	Absolute Change
Criminal	Misdemeanor	M	46	\leftrightarrow		-
Criminal	Felony	F	14	A	+180.0%	+9
	Capias	CA	1	▼	-50.0%	-1
	Civil Violation	CV	1	▼	-66.7%	-2
	Show Cause	SC	1	\leftrightarrow		-
	Total		63	A	10.5%	+6
Traffic	Infraction	I	680	▼	-22.7%	-200
Haine	Misdemeanor	M	56	▼	-26.3%	-20
	Capias	CA	1	A	-	+1
	Other	0	1	A	-	+1
	Show Cause	SC	0		-100.0%	-2
	Total		738	V	-23.0%	-220
Civil	Warrant in Debt	WD	27	\leftrightarrow		
Civii	Garnishment	GA		A	+22.2%	+2
	Unlawful Detainer	UD		\leftrightarrow		-
	Admin License	AL	1	▼	-66.7%	-2
	Impoundment	IM	1	A	-	+1
	Other	ОТ	1	▼	-85.7%	-6
	Capias	CA	0	▼	-100.0%	-1
	Counterclaim	CC	0	▼	-100.0%	-1
	Detinue	DT	0	▼	-100.0%	-2
	Interrogatory	IN	0	▼	-100.0%	-2
	Preliminary Protective Order	PP	0	▼	-100.0%	-4
	Protective Order	РО	0	▼	-100.0%	-4
	Total		44	▼	-30.2%	-19
Civil	Emergency Custody Order	EC	2	▼	-33.3%	-1
Commitment	T D: :: 0.1	TD	2	\leftrightarrow		_
Commitment	Total		4	▼	-20.0%	-1
_	GRAND TOTAL	1	849	▼	-21.6%	-234

Category	Summary	Change	% Change	Absolute Change
Felony	14	A	+180.0%	+9
Garnishment	11	\blacksquare		0
General Civil	28	▼	-6.7%	-2
Infraction/Civil Violation	682	A	-22.8%	-201
Landlord /Tenant	3	\leftrightarrow		0
Misdemeanor	102	▼	-16.4%	-20
Other	9	A	-57.1%	-12
Protective Orders	0	▼	-100.0%	-8
GRAND TOTAL	849	▼	-21.6%	-234

^{*} Compared to same time period as previous year

^{**} Case Type Categories are defined in the 2017 Virginia Judicial Workload Assessment

Botetourt

January 2025 thru May 2025 Filings (Compared to January 2024 thru May 2024)

District: 25 FIPS: 023



Filings by Division & Code

Division	Case Type Description	Code	Summary	Change	% Change	Absolute Change
Criminal	Misdemeanor	M	252	▼	-32.6%	-122
Criminai	Felony	F	136		+61.9%	+52
	Capias	CA	27		+35.0%	+7
	Show Cause	SC	17		-22.7%	-5
	Civil Violation	CV	14		-17.6%	-3
	Total		446		-13.7%	-71
Traffic	Infraction	I	4,033	▼	-0.6%	-24
Hallic	Misdemeanor	M	832		+35.3%	+217
	Capias	CA	33	A	+371.4%	+26
	Show Cause	SC	15	A	+7.1%	+1
	Felony	F	10	A	+400.0%	+8
	Restricted Operators License	RL	2	A	-	+2
	Civil Violation	CV	1	\leftrightarrow		-
	Total		4,926	A	4.9%	+230
Civil	Warrant in Debt	WD	266	A	+17.2%	+39
CIVII	Garnishment	GA	115		+43.8%	+35
	Admin License	AL	27	A	+17.4%	+4
	Unlawful Detainer	UD	22	▼	-54.2%	-26
	Other	ОТ	21	A	-12.5%	-3
	Overweight	OC	16	A	+23.1%	+3
	Protective Order	PO	12			-
	Preliminary Protective Order	PP	11	A	+57.1%	+4
	Impoundment	IM	10	A	+11.1%	+1
	Interrogatory	IN	6			-
	Motor Carrier	MC	4		+300.0%	+3
	Show Cause	SC	3	A		+1
	Bond Forfeiture	BF	1	▼		-1
	Detinue	DT	1		-66.7%	-2
	Abstract	AJ	0	▼	-100.0%	-1
	Counterclaim	CC	0			-2
	Petition to Require Blood Test	ВТ	0		-100.0%	-1
	Tenants Assertion	TA	0			-2
	Total		515	A	11.2%	+52
Civil	Temporary Detention Order	TD	16	▼	-30.4%	-7
	Emergency Custody Order	EC	11	\leftrightarrow		-
Commitments	Medical Emergency Temporary Detention Order	MT	1	A	-	+1
	Total		28	▼	-17.6%	-6
	GRAND TOTAL		5,915	•	3.6%	+205
	*:=:::=::: :		5,515		3.370	. 209

Category	Summary	Change	% Change	Absolute Change
Felony	146	A	+69.8%	+60
Garnishment	121	A	+40.7%	+35
General Civil	273	A	+17.2%	+40
Infraction/Civil Violation	4,068	A	-0.5%	-21
Landlord /Tenant	22	▼	-56.0%	-28

^{*} Compared to same time period as previous year

^{**} Case Type Categories are defined in the 2017 Virginia Judicial Workload Assessment

CPSS - GCMS CASELOAD STATISTICS OF THE GENERAL DISTRICT COUR
--

January 2025 thru May 2025 Filings (Compared to January 2024 thru May 2024)

BotetourtDistrict: 25 FIPS: 023

Misdemeanor	1,086	A	+9.8%	+97
Other	176	A	+11.4%	+18
Protective Orders	23	A	+21.1%	+4
GRAND TOTAL	5,915	A	3.6%	+205

^{*} Compared to same time period as previous year

^{**} Case Type Categories are defined in the 2017 Virginia Judicial Workload Assessment

Buena Vista

FIPS: 530

District: 25

January 2025 thru May 2025 Filings (Compared to January 2024 thru May 2024)

2025 Overall GRAND TOTAL Distribution of Caseload Change* Percentage (%) of Caseload 2024 24.6% 2025 +374 12% 12.3% Criminal -12.8% **▼** Criminal 109 -16 883 68% 144.5% 🔺 +357 68.4% 604 48.5% Civil Civil 161 18% 22.9% +30 25.7% 18.2% 2025 **Civil Commitments** 1% 50.0% ▲ 2024 9 **Civil Commitments** 1.2% 1.0% +3 100% **GRAND TOTAL** 883 73.5% ▲ +374 **GRAND TOTAL** 100% 100%

Filings by Division & Code

Division	Case Type Description	Code	Summary	Change	% Change	Absolute Change
Criminal	Misdemeanor	M	62	▼	-22.5%	-18
Criminai	Felony	F	31	A	+14.8%	+4
	Show Cause	SC	8	\leftrightarrow		-
	Capias	CA	7	\leftrightarrow		-
	Civil Violation	CV	1	▼	-66.7%	-2
	Total		109	▼	-12.8%	-16
Traffic	Infraction	I	517	A	+215.2%	+353
Hailic	Misdemeanor	M	78	A	+41.8%	+23
	Capias	CA	6	▼	-72.7%	-16
	Show Cause	SC	2	▼	-60.0%	-3
	Felony	F	11	\leftrightarrow		_
	Total		604	A	144.5%	+357
Civil	Warrant in Debt	WD	91	A	+133.3%	+52
Civii	Garnishment	GA	45	A	+45.2%	+14
	Other	OT	11	\leftrightarrow		-
	Unlawful Detainer	UD	8	▼	-70.4%	-19
	Admin License	AL	4	▼	-60.0%	-6
	Interrogatory	IN	1	\leftrightarrow		-
	Show Cause	SC	1	\Leftrightarrow		-
	Bond Forfeiture	BF	0	▼	-100.0%	-1
	Capias	CA	0	▼	-100.0%	-1
	Impoundment	IM	0	▼	-100.0%	-2
	Preliminary Protective Order	PP	0	▼	-100.0%	-4
	Protective Order	PO	0	▼	-100.0%	-3
	Total		161	A	22.9%	+30
Civil	Mental Commitment	MC	4	A	-	+4
Commitments	Temporary Detention Order	TD	4	\Leftrightarrow		-
<u></u>	Medical Emergency Temporary Detention Order	MT	1	A	_	+1
	Emergency Custody Order	EC	0	▼	-100.0%	-2
	Total		9	A	50.0%	+3
	GRAND TOTAL		883	A	73.5%	+374

Category	Summary	Change	% Change	Absolute Change
Felony	32	A	+14.3%	+4
Garnishment	46	A	+43.8%	+14
General Civil	91	A	+133.3%	+52
Infraction/Civil Violation	518	A	+210.2%	+351
Landlord /Tenant	8	▼	-70.4%	-19
Misdemeanor	140	A	+3.7%	+5
Other	48	_	-35.1%	-26
Protective Orders	0	▼	-100.0%	-7
GRAND TOTAL	883	A	73.5%	+374

^{*} Compared to same time period as previous year

^{**} Case Type Categories are defined in the 2017 Virginia Judicial Workload Assessment

January 2025 thru May 2025 Filings (Compared to January 2024 thru May 2024)

Craig
District: 25 FIPS: 045

2025 Overall GRAND TOTAL Distribution of Caseload Change* Percentage (%) of Caseload 2024 15.4% 2025 -64 13% 13.2% Criminal -18 Criminal 48 -27.3% **T** 365 61% 224 -23.3% **T** -68 68.1% 61.4% Civil Civil 92 25% 35.3% ▲ +24 15.9% 25.2% 2025 **Civil Commitments** 0% -66.7% **T** 2024 **Civil Commitments** 0.7% 0.3% **GRAND TOTAL** 100% -64 365 -14.9% **T GRAND TOTAL** 100% 100%

Filings by Division & Code

Division	Case Type Description	Code	Summary	Change	% Change	Absolute Change
Criminal	Misdemeanor	M	28	▼	-36.4%	-16
Cililliai	Felony	F	8	▼	-50.0%	-8
	Capias	CA	7	A	+600.0%	+6
	Civil Violation	CV	3	A	-	+3
	Show Cause	SC	2	▼	-60.0%	-3
	Total		48	▼	-27.3%	-18
Traffic	Infraction	I	190	▼	-25.8%	-66
Hailic	Misdemeanor	M	28	▼	-15.2%	-5
	Capias	CA	3	A	+50.0%	+1
	Show Cause	SC	3	A	+200.0%	+2
	Total		224	▼	-23.3%	-68
Civil	Warrant in Debt	WD	55	A	+83.3%	+25
	Garnishment	GA	21	A	+110.0%	+11
	Other	OT	4	\Leftrightarrow		-
	Show Cause	SC	3	A	-	+3
	Admin License	AL	2	\leftrightarrow		-
	Impoundment	IM	2	\Leftrightarrow		-
	Unlawful Detainer	UD	2	▼	-83.3%	-10
	Interrogatory	IN	1	▼	-66.7%	-2
	Preliminary Protective Order	PP	1	\Leftrightarrow		-
	Protective Order	PO	1	▼	-50.0%	-1
	Detinue	DT	0	▼	-100.0%	-1
	Tenants Assertion	TA	0	▼	-100.0%	-1
	Total		92	A	35.3%	+24
Civil	Temporary Detention Order	TD	1	\leftrightarrow		-
Commitments	Emergency Custody Order	EC	0	▼	-100.0%	-2
	Total		1	▼	-66.7%	-2
	GRAND TOTAL		365	▼	-14.9%	-64

Category	Summary	Change	% Change	Absolute Change
Felony	8	▼	-50.0%	-8
Garnishment	22	A	+69.2%	+9
General Civil	56	▼	+75.0%	+24
Infraction/Civil Violation	193	A	-24.6%	-63
Landlord /Tenant	2	▼	-84.6%	-11
Misdemeanor	56	▼	-27.3%	-21
Other	26	A	+36.8%	+7
Protective Orders	2	▼	-33.3%	-1
GRAND TOTAL	365	▼	-14.9%	-64

^{*} Compared to same time period as previous year

^{**} Case Type Categories are defined in the 2017 Virginia Judicial Workload Assessment

HighlandDistrict: 25 FIPS: 091

January 2025 thru May 2025 Filings (Compared to January 2024 thru May 2024)

2025 Overall GRAND TOTAL	Distribution of Caseload			Change*		Percentage (%) of Caseload		
385 -84	Criminal	83	22%	137.1% 🛦	+48	Criminal	2024 7.5%	2025 21.6%
2025	Traffic Civil	275	71% 6%	-30.9% ▼ -28.6% ▼	-123 -10	Traffic Civil	84.9% 7.5%	71.4% 6.5%
2024	Civil Commitments	2	1%	100.0% ▲	+1	Civil Commitments	0.2%	0.5%
	GRAND TOTAL	385	100%	-17.9% ▼	-84	GRAND TOTAL	100%	100%

Filings by Division & Code

Division	Case Type Description	Code	Summary	Change	% Change	Absolute Change
Criminal	Felony	F	49	A	+1,533.3%	+46
Criminai	Misdemeanor	M	32	A	+10.3%	+3
	Capias	CA	1	▼	-50.0%	-1
	Show Cause	SC	1	A	-	+1
	Civil Violation	CV	0	▼	-100.0%	-1
	Total		83	A	137.1%	+48
Traffic	Infraction	I	244	▼	-33.9%	-125
Hailic	Misdemeanor	M	30	A	+11.1%	+3
	Capias	CA	1	▼	-50.0%	-1
	Total		275	▼	-30.9%	-123
Civil	Warrant in Debt	WD	10	▼	-61.5%	-16
CIVII	Garnishment	GA	5	A	+66.7%	+2
	Other	OT	5	A	-	+5
	Protective Order	PO	3	A	+200.0%	+2
	Preliminary Protective Order	PP	2	A	-	+2
	Abstract	AJ	0	▼	-100.0%	-1
	Admin License	AL	0	▼	-100.0%	-1
	Unlawful Detainer	UD	0	▼	-100.0%	-3
	Total		25	▼	-28.6%	-10
Civil	Emergency Custody Order	EC	1	A	-	+1
Commitments	Temporary Detention Order	TD	1_	\leftrightarrow		_
Commitments	Total		2	A	100.0%	+1
	GRAND TOTAL		385	▼	-17.9%	-84


Category	Summary	Change	% Change	Absolute Change
Felony	49	A	+1,533.3%	+46
Garnishment	5	A	+66.7%	+2
General Civil	10	▼	-61.5%	-16
Infraction/Civil Violation	244	▼	-34.1%	-126
Landlord /Tenant	0	▼	-100.0%	-3
Misdemeanor	62	A	+10.7%	+6
Other	10	A	+42.9%	+3
Protective Orders	5	A	+400.0%	+4
GRAND TOTAL	385	▼	-17.9%	-84

^{*} Compared to same time period as previous year

^{**} Case Type Categories are defined in the 2017 Virginia Judicial Workload Assessment

RockbridgeDistrict: 25 FIPS: 163

January 2025 thru May 2025 Filings (Compared to January 2024 thru May 2024)



Filings by Division & Code

Division	Case Type Description	Code	Summary	Change	% Change	Absolute Change
Criminal	Misdemeanor	M	326	▼	-9.9%	-36
Criminal	Felony	F	114	▼	-25.5%	-39
	Capias	CA	56	▼	-1.8%	-1
	Civil Violation	CV	10	A	+11.1%	+1
	Show Cause	SC	8	▼	-52.9%	-9
	Total		514	▼	-14.0%	-84
Traffic	Infraction	I	1,908	▼	-17.6%	-407
Hanne	Misdemeanor	M	569	▼	-15.2%	-102
	Capias	CA	11	▼	-26.7%	-4
	Felony	F	8	A	+14.3%	+1
	Show Cause	SC	1	▼	-85.7%	-6
	Total		2,497	▼	-17.2%	-518
Civil	Warrant in Debt	WD	256	A	+50.6%	+86
CIVII	Garnishment	GA	142	A	+18.3%	+22
	Other	OT	53	▼	+60.6%	+20
	Preliminary Protective Order	PP	31	A	+121.4%	+17
	Detinue	DT	30	▼	-6.3%	-2
	Unlawful Detainer	UD	21	▼	-64.4%	-38
	Admin License	AL	19	A	+137.5%	+11
	Protective Order	PO	16	A	+60.0%	+6
	Interrogatory	IN	6	A	+200.0%	+4
	Abstract	AJ	4	A	+33.3%	+1
	Zoning Violation	ZO	4	A	+100.0%	+2
	Overweight	OC	3	A	+200.0%	+2
	Petition-Restore Arms	PR	3	A	+50.0%	+1
	Bond Forfeiture	BF	2	A	+100.0%	+1
	Impoundment	IM	1	▼	-75.0%	-3
	Show Cause	SC	1	▼	-80.0%	-4
	Tenants Assertion	TA	1	\leftrightarrow		-
	Counterclaim	CC	0	▼	-100.0%	-2
	Total		593	A	26.4%	+124
Civil	Temporary Detention Order	TD	27	▼	-15.6%	-5
Commitments	Emergency Custody Order	EC	13	\leftrightarrow		-
	Total		40	▼	-11.1%	-5
	GRAND TOTAL		3,644	▼	-11.7%	-483

Category	Summary	Change	% Change	Absolute Change
Felony	122	▼	-23.8%	-38
Garnishment	148	A	+21.3%	+26
General Civil	289	▼	+41.0%	+84
Infraction/Civil Violation	1,921	A	-17.4%	-404
Landlord /Tenant	22	▼	-63.3%	-38
Misdemeanor	899	A	-13.1%	-136
Other	196	\blacksquare		0
Protective Orders	47	A	+95.8%	+23

^{*} Compared to same time period as previous year

^{**} Case Type Categories are defined in the 2017 Virginia Judicial Workload Assessment

January 2025 thru May 2025 Filings (Compared to January 2024 thru May 2024)

RockbridgeDistrict: 25 FIPS: 163

GRAND TOTAL 3,644 ▼ -11.7% -483

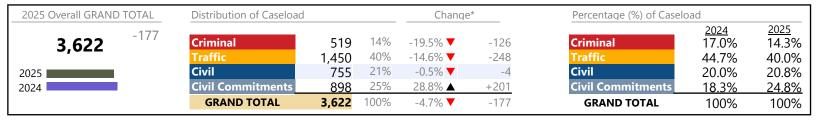
^{*} Compared to same time period as previous year

^{**} Case Type Categories are defined in the 2017 Virginia Judicial Workload Assessment

Staunton

January 2025 thru May 2025 Filings (Compared to January 2024 thru May 2024)

District: 25 FIPS: 790



Filings by Division & Code

Criminal Misdemeanor M 281 ▼ -8.5% Felony F 145 ▼ -24.1% Capias CA 47 ▼ -41.3% Show Cause SC 36 ▲ +5.9% Civil Violation CV 10 ▼ -67.7% Motion MO 0 ▼ -100.0% Restricted Operators License RL 0 ▼ -100.0% Total 519 ▼ -19.5% Traffic Infraction I 1,192 ▼ -14.6% Misdemeanor M 189 ▼ -14.9% Capias CA 43 ▼ -6.5%	-26 -46 -33 +2 -21 -1 -1 -126
Felony F 145 ▼ -24.1% Capias CA 47 ▼ -41.3% Show Cause SC 36 ▲ +5.9% Civil Violation CV 10 ▼ -67.7% Motion MO 0 ▼ -100.0% Restricted Operators License RL 0 ▼ -100.0% Total 519 ▼ -19.5% Traffic Infraction I 1,192 ▼ -14.6% Misdemeanor M 189 ▼ -14.9% Capias CA 43 ▼ -6.5%	-46 -33 +2 -21 -1 -1
Capias CA 47 ▼ -41.3% Show Cause SC 36 ▲ +5.9% Civil Violation CV 10 ▼ -67.7% Motion MO 0 ▼ -100.0% Restricted Operators License RL 0 ▼ -100.0% Total 519 ▼ -19.5% Traffic Infraction I 1,192 ▼ -14.6% Misdemeanor M 189 ▼ -14.9% Capias CA 43 ▼ -6.5%	-33 +2 -21 -1 -1 -126
Show Cause	+2 -21 -1 -1 -126
Civil Violation CV 10 ▼ -67.7% Motion MO 0 ▼ -100.0% Restricted Operators License RL 0 ▼ -100.0% Total 519 ▼ -19.5% Infraction I 1,192 ▼ -14.6% Misdemeanor M 189 ▼ -14.9% Capias CA 43 ▼ -6.5%	-21 -1 -1 - 126
Motion Restricted Operators License MO Restricted Operators License RL R	-1 -1 -126
Restricted Operators License RL 0 ▼ -100.0% Total 519 ▼ -19.5% Traffic Infraction Misdemeanor Misdemeanor Capias M 189 ▼ -14.9% Capias CA 43 ▼ -6.5%	-1 -126
Total 519 ▼ -19.5% Traffic Infraction I 1,192 ▼ -14.6% Misdemeanor M 189 ▼ -14.9% Capias CA 43 ▼ -6.5%	-126
Traffic Infraction Misdemeanor Capias I 1,192 ▼ -14.6% CA 43 ▼ -6.5%	
Misdemeanor M 189 ▼ -14.9% Capias CA 43 ▼ -6.5%	-/1/4
Capias CA 43 ▼ -6.5%	-33
	-3
Other 0 23 ▲ +64.3%	+9
Show Cause SC 3 ▼ -75.0%	-9
Felony F 0 ▼ -100.0%	-5
Motion MO 0 ▼ -100.0%	-1
Restricted Operators License RL 0 ▼ -100.0%	-2
Total 1,450 ▼ -14.6%	-248
	+69
Civil Warrant in Debt Garnishment WD 373 ▲ +22.7% Ga 214 ★ +15.1%	+28
Unlawful Detainer UD 69 ▼ -43.9%	-54
Other OT 19 ▼ -26.9%	-7
Admin License AL 16 ▲ +45.5%	+5
Preliminary Protective Order PP 16 ▼ -38.5%	-10
Show Cause	+11
Protective Order PO 10 ▼ -52.4%	-11
Detinue DT 7 -68.2%	-15
Abstract AJ 4 ▼ -50.0%	-4
Interrogatory IN 4 ▼ -71.4%	-10
Motion for Judgment MJ 3 ▼ -25.0%	-1
Impoundment IM 2 ▼ -66.7%	-4
Capias CA 1 ↔	-
Counterclaim CC 1 ▼ -50.0%	-1
Tenants Assertion TA 1 ↔	-
Total 755 ▼ -0.5 %	-4
Civil Mental Commitment MC 655 ▲ +56.7%	+237
Commitments Other OT 137 ▼ -13.8%	-22
A77/11111111111111111111111111111111111	-2
Temporary Detention Order 1D 61 ▼ -3.2%	-6
Emergency Custody Order EC 29 ▼ -17.1%	
Temporary Detention Order 1D 61 ▼ -3.2% Emergency Custody Order EC 29 ▼ -17.1% Petition PT 16 ▼ -27.3%	-6
Emergency Custody Order EC 29 ▼ -17.1%	+201

Category	Summary	Change	% Change	Absolute Change
Felony	145	▼	-26.0%	-51
Garnishment	218	▼	+9.0%	+18
General Civil	383	▼	+15.0%	+50

^{*} Compared to same time period as previous year

^{**} Case Type Categories are defined in the 2017 Virginia Judicial Workload Assessment

January 2025 thru May 2025 Filings (Compared to January 2024 thru May 2024)

StauntonDistrict: 25 FIPS: 790

Infraction/Civil Violation 1,225 -15.0% -216 **Involuntary Civil Commitments** 153 -15.5% -28 Landlord /Tenant 70 -43.5% -54 Misdemeanor 470 -11.7% -62 Other 932 +187 +25.1% **Protective Orders** 26 -44.7% -4.7% -177 **GRAND TOTAL** 3,622

^{*} Compared to same time period as previous year

^{**} Case Type Categories are defined in the 2017 Virginia Judicial Workload Assessment

WaynesboroDistrict: 25 FIPS: 820

January 2025 thru May 2025 Filings (Compared to January 2024 thru May 2024)

2025 Overall GRAND TOTAL Distribution of Caseload Change* Percentage (%) of Caseload 2024 16.1% 2025 +373 19% Criminal 33.2% ▲ Criminal 18.8% 554 +138 2,953 25% -2.9% **T** 24.8% 733 -22 29.3% Civil Civil 1,617 55% 22.2% +294 51.3% 54.8% 2025 **Civil Commitments** 2% -43.0% **▼** 2024 49 -37 **Civil Commitments** 3.3% 1.7% **GRAND TOTAL** 2,953 100% +373 14.5% ▲ **GRAND TOTAL** 100% 100%

Filings by Division & Code

Division	Case Type Description	Code	Summary	Change	% Change	Absolute Change
Criminal	Misdemeanor	M	253	A	+14.0%	+31
Criminal	Felony	F	181	A	+54.7%	+64
	Capias	CA	89	A	+61.8%	+34
	Show Cause	SC	29	A	+61.1%	+11
	Civil Violation	CV	2	▼	-50.0%	-2
	Total		554	A	33.2%	+138
Traffic	Infraction	I	496	A	+0.8%	+4
Hanne	Misdemeanor	M	192	▼	-1.0%	-2
	Capias	CA	25	▼	-51.0%	-26
	Felony	F	9	A	+125.0%	+5
	Show Cause	SC	9	\leftrightarrow		-
	Civil Violation	CV	2	▼	-50.0%	-2
	Restricted Operators License	RL	0	▼	-100.0%	-1
	Total		733	▼	-2.9%	-22
Civil	Warrant in Debt	WD	974	A	+25.4%	+197
CIVII	Garnishment	GA	389	A	+87.0%	+181
	Unlawful Detainer	UD	81	▼	-50.6%	-83
	Detinue	DT	60	A	+5.3%	+3
	Other	OT	36	A	+16.1%	+5
	Abstract	AJ	15	A	+50.0%	+5
	Preliminary Protective Order	PP	12	▼	-42.9%	-9
	Interrogatory	IN	11	A	+10.0%	+1
	Admin License	AL	9	▼	-30.8%	-4
	Impoundment	IM	8	A	+700.0%	+7
	Protective Order	PO	7	A	+16.7%	+1
	Show Cause	SC	7	▼	-50.0%	-7
	Bond Forfeiture	BF	2	A	-	+2
	Motion for Judgment	MJ	2	▼	-60.0%	-3
	Third Party Claim	TH	2	A	-	+2
	Counterclaim	CC	1	\leftrightarrow		-
	Petition-Restore Arms	PR	1	A	-	+1
	Capias	CA	0	▼	-100.0%	-1
	Detinue Seizure	DZ	0	▼	-100.0%	-4
	Total		1,617	A	22.2%	+294
Civil	Temporary Detention Order	TD	31	▼	-48.3%	-29
Commitment	Emergency Custody Order	EC	18	▼	-30.8%	-8
Communication	Total		49	▼	-43.0%	-37
	GRAND TOTAL		2,953	A	14.5%	+373

Category	Summary	Change	% Change	Absolute Change
Felony	190	A	+57.0%	+69
Garnishment	400	A	+83.5%	+182
General Civil	1,042	A	+23.6%	+199
Infraction/Civil Violation	500	▼		0
Landlord /Tenant	81	▼	-50.6%	-83

^{*} Compared to same time period as previous year

^{**} Case Type Categories are defined in the 2017 Virginia Judicial Workload Assessment

CPSS - GCMS CASELOAD STATISTICS OF THE GENERAL DISTRICT COURT

January 2025 thru May 2025 Filings (Compared to January 2024 thru May 2024)

WaynesboroDistrict: 25 FIPS: 820

Misdemeanor	445	▼	+6.7%	+28
Other	276	A	-4.8%	-14
Protective Orders	19	▼	-29.6%	-8
GRAND TOTAL	2,953	A	14.5%	+373

^{*} Compared to same time period as previous year

^{**} Case Type Categories are defined in the 2017 Virginia Judicial Workload Assessment

January 2025 thru May 2025 Filings (Compared to January 2024 thru May 2024)

Clarke
District: 26 FIPS: 043

2025 Overall GRAND TOTAL Distribution of Caseload Percentage (%) of Caseload Change* 2024 9.6% 2025 +559 7.5% 8% Criminal Criminal 160 6.7% ▲ +102,121 82% +492 81.9% 1,738 39.5% ▲ 79.8% Civil Civil 218 10% 36.3% ▲ +58 10.2% 10.3% 2025 Civil Commitments 0% 2024 -16.7% **T Civil Commitments** 0.4% 0.2% -1 **GRAND TOTAL** 2,121 100% 35.8% ▲ +559 **GRAND TOTAL** 100% 100%

Filings by Division & Code

Division	Case Type Description	Code	Summary	Change	% Change	Absolute Change
Cuincinal	Misdemeanor	М	91	▼	-2.2%	-2
Criminal	Felony	F	33	À	+43.5%	+10
	Capias	CA	13	<u> </u>	+85.7%	+6
	Show Cause	SC	11	▼	-21.4%	-3
	Civil Violation	CV	7	▼	-12.5%	-1
	Motion	MO	3	▼	-40.0%	-2
	Restricted Operators License	RL	2	A	-	+2
	Total		160	A	6.7%	+10
Traffic	Infraction	I	1,504	A	+41.5%	+441
Hailic	Misdemeanor	M	225	A	+30.1%	+52
	Capias	CA	5	A	+150.0%	+3
	Show Cause	SC	3	\leftrightarrow		-
	Felony	F	1	▼	-75.0%	-3
	Motion	MO	0	▼	-100.0%	-1
	Total		1,738	A	39.5%	+492
Civil	Warrant in Debt	WD	130	A	+75.7%	+56
Civii	Garnishment	GA	44	A	+25.7%	+9
	Admin License	AL	25	A	+4.2%	+1
	Other	OT	9	A	+28.6%	+2
	Unlawful Detainer	UD	4	▼	-55.6%	-5
	Bond Forfeiture	BF	3	A	-	+3
	Impoundment	IM	2	\Leftrightarrow		-
	Preliminary Protective Order	PP	1	▼	-80.0%	-4
	Abstract	AJ	0	▼	-100.0%	-1
	Detinue	DT	0	▼	-100.0%	-1
	Motion for Judgment	MJ	0	▼	-100.0%	-1
	Protective Order	PO	0	▼	-100.0%	-1
	Total		218		36.3%	+58
Civil	Temporary Detention Order	TD	3	▼	-40.0%	-2
Commitments	Emergency Custody Order	EC	2		+100.0%	+1
	Total		5	▼	-16.7%	-1
	GRAND TOTAL		2,121	A	35.8%	+559

Category	Summary	Change	% Change	Absolute Change
Felony	34	▼	+25.9%	+7
Garnishment	44	A	+25.7%	+9
General Civil	134	▼	+71.8%	+56
Infraction/Civil Violation	1,511	A	+41.1%	+440
Landlord /Tenant	4	▼	-55.6%	-5
Misdemeanor	318	A	+19.5%	+52
Other	75	A	+7.1%	+5
Protective Orders	1	▼	-83.3%	-5
GRAND TOTAL	2,121	A	35.8%	+559

^{*} Compared to same time period as previous year

^{**} Case Type Categories are defined in the 2017 Virginia Judicial Workload Assessment


January 2025 thru May 2025 Filings (Compared to January 2024 thru May 2024)

Clarke
District: 26 FIPS: 043

Frederick

January 2025 thru May 2025 Filings (Compared to January 2024 thru May 2024)

District: 26 FIPS: 069



Filings by Division & Code

Division	Case Type Description	Code	C	Change	º/ Change	Absolute Change
			J	Change 	% Change	Absolute Change
Criminal	Misdemeanor	M	512		-25.3%	-173
	Felony	F	232		-1.7%	-4
	Show Cause	SC	107	▼	-18.3%	-24
	Capias	CA	90	V	-14.3%	-15
	Civil Violation	CV	32	<u> </u>	+3.2%	+1
	Total		973		-18.1%	-215
Traffic	Infraction	I	4,073	A	+18.6%	+639
	Misdemeanor	M	1,037	A	+14.1%	+128
	Capias	CA	43	▼	-4.4%	-2
	Show Cause	SC	29	A	+3.6%	+1
	Felony	F	17	▼	-15.0%	-3
	Civil Violation	CV	3	A	+50.0%	+1
	Other	0	0	▼	-100.0%	-1
	Total		5,202	A	17.2%	+763
Civil	Warrant in Debt	WD	952	A	+30.2%	+221
CIVII	Garnishment	GA	504	A	+20.3%	+85
	Unlawful Detainer	UD	91	▼	-10.8%	-11
	Admin License	AL	76	A	+20.6%	+13
	Other	OT	41			-
	Overweight	OC	40	A	+33.3%	+10
	Show Cause	SC	36	A	+89.5%	+17
	Motor Carrier	MC	33	A	+6.5%	+2
	Preliminary Protective Order	PP	26	A	+18.2%	+4
	Impoundment	IM	24	A	+140.0%	+14
	Protective Order	PO	24	▼	-4.0%	-1
	Abstract	AJ	12	A	+50.0%	+4
	Bond Forfeiture	BF	10	\leftrightarrow		-
	Interrogatory	IN	9	▼	-18.2%	-2
	Detinue	DT	6	A	+100.0%	+3
	Tenants Assertion	TA	1	A	-	+1
	Petition-Restore Arms	PR	0	▼	-100.0%	-3
	Total		1,885	A	23.4%	+357
Civil	Temporary Detention Order	TD	34	A	+3.0%	+1
Commitments	Emergency Custody Order	EC	19	A	+58.3%	+7
Commitments	Total		53	A	17.8%	+8
	GRAND TOTAL		8,113	A	12.7%	+913

Category	Summary	Change	% Change	Absolute Change
Felony	249	▼	-2.7%	-7
Garnishment	513	A	+19.3%	+83
General Civil	966	A	+30.4%	+225
Infraction/Civil Violation	4,181	A	+18.5%	+652
Landlord /Tenant	92	A	-9.8%	-10
Misdemeanor	1,549	▼	-2.8%	-45
Other	513	A	+2.4%	± 12

^{*} Compared to same time period as previous year

^{**} Case Type Categories are defined in the 2017 Virginia Judicial Workload Assessment

January 2025 thru May 2025 Filings (Compared to January 2024 thru May 2024)

FrederickDistrict: 26 FIPS: 069

 Protective Orders
 50
 ▲
 +6.4%
 +3

 GRAND TOTAL
 8,113
 ▲
 12.7%
 +913

^{*} Compared to same time period as previous year

^{**} Case Type Categories are defined in the 2017 Virginia Judicial Workload Assessment

January 2025 thru May 2025 Filings (Compared to January 2024 thru May 2024)

Page District: 26 FIPS: 139

2025 Overall GRAND TOTAL	Distribution of Caseload			Change*		Percentage (%) of Caseload		
2,025 -761	Criminal Traffic	322 1.075	16% 53%	-1.2% ▼ -45.5% ▼	-4 -899	Criminal Traffic	<u>2024</u> 11.7% 70.9%	2025 15.9% 53.1%
2025	Civil	600	30%	32.7% ▲	+148	Civil	16.2%	29.6%
2024	Civil Commitments	28	1%	-17.6% T	-6	Civil Commitments	1.2%	1.4%
	GRAND TOTAL	2,025	100%	-27.3% ▼	-761	GRAND TOTAL	100%	100%

Filings by Division & Code

Division	Case Type Description	Code	Summary	Change	% Change	Absolute Change
Criminal	Misdemeanor	M	167	A	+15.2%	+22
Criminai	Felony	F	94	▼	-28.8%	-38
	Show Cause	SC	27	A	+17.4%	+4
	Capias	CA	25	A	+47.1%	+8
	Civil Violation	CV	9	A	+12.5%	+1
	Motion	MO	0	▼	-100.0%	-1
	Total		322	▼	-1.2%	-4
Traffic	Infraction	I	862	▼	-47.6%	-783
Haine	Misdemeanor	M	199	▼	-36.6%	-115
	Show Cause	SC	10	A	+11.1%	+ ′
	Capias	CA	2	▼	-50.0%	-2
	Felony	F	2	\leftrightarrow		
	Total		1,075	▼	-45.5%	-899
Civil	Warrant in Debt	WD	294	A	+83.8%	+134
	Garnishment	GA	175	A	+2.3%	+4
	Other	OT	30	A	+36.4%	+8
	Unlawful Detainer	UD	30	▼	-25.0%	-1
	Abstract	AJ	18	A	+200.0%	+17
	Preliminary Protective Order	PP	11	▼	-31.3%	-
	Admin License	AL	10	A	+42.9%	+
	Protective Order	PO	9	A	+28.6%	+;
	Interrogatory	IN	8	A	+700.0%	+
	Impoundment	IM	4	\leftrightarrow		
	Detinue	DT	3	▼	-72.7%	-
	Motion for Judgment	MJ	3	A	-	+3
	Show Cause	SC	3	▼	-25.0%	
	Petition-Restore Arms	PR	1	\leftrightarrow		
	Tenants Assertion	TA	1	A	-	+
	Counterclaim	СС	0	▼	-100.0%	-2
	Total		600	A	32.7%	+148
Civil	Temporary Detention Order	TD	16	▼	-38.5%	-1(
ommitments	Emergency Custody Order	EC	12	A	+50.0%	+4
	Total		28	▼	-17.6%	-6
·	GRAND TOTAL		2,025	▼	-27.3%	-761

Category	Summary	Change	% Change	Absolute Change
Felony	96	▼	-28.4%	-38
Garnishment	183	A	+6.4%	+11
General Civil	301	A	+75.0%	+129
Infraction/Civil Violation	871	▼	-47.3%	-782
Landlord /Tenant	31	A	-22.5%	-9
Misdemeanor	366	▼	-20.3%	-93
Other	157	A	+18.0%	+24
Protective Orders	20	▼	-13.0%	-3

^{*} Compared to same time period as previous year

^{**} Case Type Categories are defined in the 2017 Virginia Judicial Workload Assessment

CPSS - GCMS CASELOAD STATISTICS OF THE GENERAL DISTRICT COURTS
January 2025 thru May 2025 Filings (Compared to January 2024 thru May 2024)

Page
District: 26 FIPS: 139

GRAND TOTAL 2,025 ▼ -27.3% -761

^{*} Compared to same time period as previous year

RockinghamDistrict: 26 FIPS: 165

January 2025 thru May 2025 Filings (Compared to January 2024 thru May 2024)

2025 Overall GRAND TOTAL	Distribution of Caseload	l		Chang	e*	Percentage (%) of Caselo	oad	
15,543 +1,239	Criminal Traffic	2,248 9.488	14% 61%	-4.6% ▼ 12.2% ▲	-109 +1,029	Criminal Traffic	<u>2024</u> 16.5% 59.1%	2025 14.5% 61.0%
2025	Civil Civil Commitments	3,579	23% 1%	12.1% ▲ -22.4% ▼	+385	Civil Civil Commitments	22.3% 2.1%	23.0% 1.5%
	GRAND TOTAL	15,543	100%	8.7% ▲	+1,239	GRAND TOTAL	100%	100%

Filings by Division & Code

Division	Case Type Description	Code	Summary	Change	% Change	Absolute Change
Criminal	Misdemeanor	M	1,286	▼	-2.5%	-33
Criminal	Felony	F	609	▼	-1.6%	-10
	Capias	CA	156	▼	-20.8%	-41
	Show Cause	SC	145	▼	-5.8%	-9
	Civil Violation	CV	52	▼	-23.5%	-16
	Total		2,248	▼	-4.6%	-109
Traffic	Infraction	I	7,278	A	+17.0%	+1,058
Haine	Misdemeanor	M	2,058	A	+0.8%	+17
	Civil Violation	CV	43	▼	-62.6%	-72
	Show Cause	SC	38	A	+52.0%	+13
	Felony	F	37	A	+42.3%	+11
	Capias	CA	22	▼	-21.4%	-6
	Other	0	10	A	-	+10
	Restricted Operators License	RL	2		-50.0%	-2
	Total		9,488	A	12.2%	+1,029
Civil	Warrant in Debt	WD	1,859	A	+33.6%	+468
Civii	Garnishment	GA	696	A	+20.4%	+118
	Unlawful Detainer	UD	273	▼	-42.5%	-202
	Admin License	AL	128	▼	-3.8%	-5
	Detinue	DT	100	A	+35.1%	+26
	Impoundment	IM	92	▼	-20.0%	-23
	Other	OT	88	▼	-10.2%	-10
	Preliminary Protective Order	PP	82	A	+15.5%	+11
	Protective Order	PO	67	A	+28.8%	+15
	Show Cause	SC	66	A	+43.5%	+20
	Bond Forfeiture	BF	53	\leftrightarrow		-
	Interrogatory	IN	53	▼	-17.2%	-11
	Abstract	AJ	6	▼	-76.0%	-19
	Motion for Judgment	MJ	5	▼	-50.0%	-5
	Overweight	OC	5	A	+150.0%	+3
	Counterclaim	CC	3		+200.0%	+2
	Capias	CA	2		-33.3%	-1
	Tenants Assertion	TA	1	↔	100.00	-
	Petition-Restore Arms	PR	0		-100.0%	-2
	Total		3,579		12.1%	+385
Civil	Temporary Detention Order	TD	107	V	-12.3%	-15
Commitments	Mental Commitment	MC	54	▼	-26.0%	-19
	Emergency Custody Order	EC	35	▼	-46.2%	-30
	Petition	PT	26	A	+36.8%	+7
	Other	ОТ	5	<u> </u>	-61.5%	-8
	Medical Emergency Temporary Detention Order	MT	1	<u> </u>	-50.0%	-1
	Total		228	▼	-22.4%	-66
	GRAND TOTAL		15,543	A	8.7%	+1,239

^{*} Compared to same time period as previous year

^{**} Case Type Categories are defined in the 2017 Virginia Judicial Workload Assessment

January 2025 thru May 2025 Filings (Compared to January 2024 thru May 2024)

RockinghamDistrict: 26 FIPS: 165

Filings by Major Case Category**				
Category	Summary	Change	% Change	Absolute Change
Felony	646	A	+0.2%	+1
Garnishment	749	A	+16.7%	+107
General Civil	1,982	▼	+32.0%	+481
Infraction/Civil Violation	7,388	A	+15.3%	+983
Involuntary Civil Commitments	31	▼	-3.1%	-1
Landlord /Tenant	274	▼	-42.4%	-202
Misdemeanor	3,346	▼	-0.5%	-18
Other	978	▼	-12.4%	-138
Protective Orders	149	A	+21.1%	+26
GRAND TOTAL	15,543	A	8.7%	+1,239

^{*} Compared to same time period as previous year

Shenandoah

FIPS: 171

District: 26

January 2025 thru May 2025 Filings (Compared to January 2024 thru May 2024)

2025 Overall GRAND TOTAL Distribution of Caseload Percentage (%) of Caseload Change* 2025 <u>2024</u> +2,553 7% Criminal -14.1% **▼** Criminal 6.8% 537 -88 11.8% 7,848 6,279 80% 80.0% 63.4% ▲ +2,43772.6% Civil Civil 1,002 13% 26.0% 🛦 +207 15.0% 12.8% 2025 **Civil Commitments** 0% -9.1% **▼** 2024 **Civil Commitments** 0.6% 0.4% 30 **GRAND TOTAL** 7,848 100% 48.2% ▲ +2,553 **GRAND TOTAL** 100% 100%

Filings by Division & Code

Division Criminal	Case Type Description	Code	Summary	Change	% Change	Absolute Change
Criminal				9	3	And of the control of
	Misdemeanor	M	284	▼	-14.5%	-48
Cililina	Felony	F	168	A	+1.8%	+3
	Show Cause	SC	38	▼	-26.9%	-14
	Capias	CA	26	▼	-33.3%	-13
	Civil Violation	CV	19	▼	-36.7%	-11
	Motion	MO	2	▼	-71.4%	-[
	Total		537	▼	-14.1%	-88
Traffic	Infraction	I	5,199	A	+76.2%	+2,249
Hailic	Misdemeanor	M	1,040	A	+24.0%	+20
	Capias	CA	20	▼	-4.8%	
	Felony	F	9	▼	-30.8%	-2
	Show Cause	SC	7	▼	-58.8%	-1(
	Civil Violation	CV	3	A	+200.0%	+2
	Motion	MO	1	\leftrightarrow		
	Total		6,279	A	63.4%	+2,43
Civil	Warrant in Debt	WD	573	A	+65.6%	+22
	Garnishment	GA	253	▼	-0.8%	-
	Unlawful Detainer	UD	41	▼	-48.1%	-3
	Other	OT	34	A	+21.4%	+
	Abstract	AJ	32	A	+357.1%	+2
	Admin License	AL	20	▼	-28.6%	-
	Preliminary Protective Order	PP	11	A	+57.1%	+-
	Bond Forfeiture	BF	8	▼	-27.3%	-
	Interrogatory	IN	7	A	+75.0%	+
	Show Cause	SC	6	▼	-60.0%	-!
	Detinue	DT	5	A	+150.0%	+
	Protective Order	PO	5	▼	-16.7%	
	Impoundment	IM	3	▼	-40.0%	-7
	Motion for Judgment	MJ	2	A	-	+ 2
	Overweight	OC	1	A	-	+
	Tenants Assertion	TA	1	\leftrightarrow		
	Capias	CA	0	▼	-100.0%	
	Total		1,002	A	26.0%	+207
Civil	Emergency Custody Order	EC	15	A	+7.1%	+ 1
ommitments	Temporary Detention Order	TD	15	▼	-21.1%	-4
ommitments	Total		30	▼	-9.1%	-3

Category	Summary	Change	% Change	Absolute Change
Felony	177	▼	-0.6%	-1
Garnishment	260	A	+0.4%	+1
General Civil	584	A	+65.9%	+232
Infraction/Civil Violation	5,222	A	+75.2%	+2,241
Landlord /Tenant	42	▼	-47.5%	-38
Misdemeanor	1,324	A	+13.1%	+153

^{*} Compared to same time period as previous year

^{**} Case Type Categories are defined in the 2017 Virginia Judicial Workload Assessment

January 2025 thru May 2025 Filings (Compared to January 2024 thru May 2024)

Shenandoah District: 26 FIPS: 171

Other	223	▼	-14.6%	-38
Protective Orders	16	A	+23.1%	+3
GRAND TOTAL	7,848	A	48.2%	+2,553

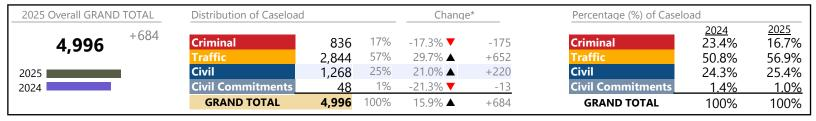
^{*} Compared to same time period as previous year

^{**} Case Type Categories are defined in the 2017 Virginia Judicial Workload Assessment

Warren

January 2025 thru May 2025 Filings (Compared to January 2024 thru May 2024)

District: 26 FIPS: 187



Filings by Division & Code

Division	Cons. Time Description	Carla			07.61	
Division	Case Type Description	Code	Summary	Change	% Change	Absolute Change
Criminal	Misdemeanor	M	478	▼	-15.4%	-87
	Felony	F	212	▼	-21.8%	-59
	Show Cause	SC	59	▼	-10.6%	- 7
	Capias	CA	58	▼	-12.1%	3-
	Civil Violation	CV	29	<u> </u>	-32.6%	-14
	Total		836	▼	-17.3%	-175
Traffic	Infraction	I	2,056	A	+24.7%	+407
Trairie	Misdemeanor	M	698	A	+36.3%	+186
	Civil Violation	CV	44	A	-	+44
	Show Cause	SC	20	A	+53.8%	+7
	Capias	CA	15	A	+25.0%	+3
	Felony	F	11_		+83.3%	+!
	Total		2,844	A	29.7%	+652
Civil	Warrant in Debt	WD	666	A	+53.8%	+23
CIVII	Garnishment	GA	319	A	+19.0%	+5
	Impoundment	IM	67	▼	-8.2%	-
	Unlawful Detainer	UD	62	▼	-35.4%	-3-
	Abstract	AJ	46	A	+283.3%	+34
	Admin License	AL	43	▼	-8.5%	
	Other	OT	23			
	Detinue	DT	10	▼	-54.5%	-1.
	Protective Order	PO	10	\Leftrightarrow		
	Preliminary Protective Order	PP	9	▼	-25.0%	-
	Show Cause	SC	6	▼	-68.4%	-1.
	Interrogatory	IN	3	▼	-87.0%	-2
	Tenants Assertion	TA	2	A	+100.0%	+
	Bond Forfeiture	BF	1	▼	-83.3%	-
	Counterclaim	CC	1	A	-	+
	Overweight	OC	0	▼	-100.0%	-7
	Petition-Restore Arms	PR	0	▼	-100.0%	
	Total		1,268	A	21.0%	+220
Civil	Temporary Detention Order	TD	33	▼	-5.7%	-2
ommitments	Emergency Custody Order	EC	15	▼	-42.3%	-1
	Total		48	▼	-21.3%	-13
	GRAND TOTAL		4,996	A	15.9%	+684

Category	Summary	Change	% Change	Absolute Change
Felony	223	A	-19.5%	-54
Garnishment	322	▼	+10.7%	+31
General Civil	682	▼	+47.9%	+221
Infraction/Civil Violation	2,129	A	+25.7%	+435
Landlord /Tenant	64	A	-34.0%	-33
Misdemeanor	1,176	A	+9.2%	+99
Other	381	_	-3.1%	-12
Protective Orders	19	▼	-13.6%	-3

^{*} Compared to same time period as previous year

^{**} Case Type Categories are defined in the 2017 Virginia Judicial Workload Assessment

January 2025 thru May 2025 Filings (Compared to January 2024 thru May 2024)

Warren
District: 26 FIPS: 187

GRAND TOTAL 4,996 ▲ 15.9% +684

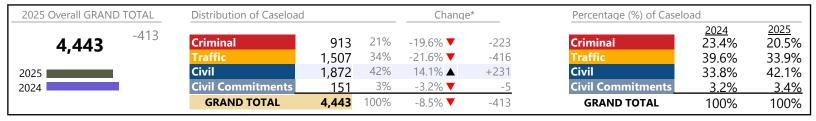
* Compared to same time period as previous year

** Case Type Categories are defined in the 2017 Virginia Judicial Workload Assessment

Winchester

January 2025 thru May 2025 Filings (Compared to January 2024 thru May 2024)

District: 26 FIPS: 840



Filings by Division & Code

Tillings by Divisio	on a code					
Division	Case Type Description	Code	Summary	Change	% Change	Absolute Change
Criminal	Misdemeanor	M	522	▼	-22.8%	-154
Criminal	Felony	F	164	▼	-36.9%	-96
	Capias	CA	111	A	+3.7%	+4
	Show Cause	SC	100	A	+28.2%	+22
	Civil Violation	CV	16	A	+6.7%	+1
	Total		913	▼	-19.6%	-223
Traffic	Infraction	I	1,149	▼	-15.8%	-216
Harric	Misdemeanor	M	290	▼	-33.8%	-148
	Other	0	53	▼	-35.4%	-29
	Show Cause	SC	6	▼	-62.5%	-10
	Capias	CA	5	▼	-64.3%	-9
	Felony	F	4		-50.0%	-4
	Total		1,507	V	-21.6%	-416
Civil	Garnishment	GA	829	A	+44.7%	+256
CIVII	Warrant in Debt	WD	724	A	+13.7%	+87
	Unlawful Detainer	UD	78	▼	-52.7%	-87
	Abstract	AJ	44	A	+41.9%	+13
	Detinue	DT	39	▼	-2.5%	-1
	Admin License	AL	34	▼	-57.0%	-45
	Other	OT	31	▼	+10.7%	+3
	Show Cause	SC	24	A	+166.7%	+15
	Preliminary Protective Order	PP	18	▼	-5.3%	-1
	Protective Order	PO	18	▼	-18.2%	-4
	Interrogatory	IN	13	A	+62.5%	+5
	Bond Forfeiture	BF	11	▼	-8.3%	-1
	Impoundment	IM	5	▼	-64.3%	-9
	Motion for Judgment	MJ	2	\leftrightarrow		-
	Tenants Assertion	TA	1	A	-	+1
	Zoning Violation	ZO	1		-50.0%	-1
	Total		1,872	A	14.1%	+231
Civil	Mental Commitment	MC	83	▼	-9.8%	-9
Commitments	Emergency Custody Order	EC	30	A	+57.9%	+11
	Temporary Detention Order	TD	27	▼	-22.9%	-8
	Other	OT	8	▼	-11.1%	-1
	Medical Emergency Temporary Detention Order	MT	3	A	+200.0%	+2
	Total		151	▼	-3.2%	-5
	GRAND TOTAL		4,443	▼	-8.5%	-413

Category	Summary	Change	% Change	Absolute Change
Felony	168	▼	-37.3%	-100
Garnishment	842	A	+44.9%	+261
General Civil	766	▼	+12.5%	+85
Infraction/Civil Violation	1,218	▼	-16.7%	-244
Involuntary Civil Commitments	8	▼	-11.1%	-1
Landlord /Tenant	79	A	-52.1%	-86

^{*} Compared to same time period as previous year

^{**} Case Type Categories are defined in the 2017 Virginia Judicial Workload Assessment

CPSS - GCMS CASELOAD STATISTICS OF THE GENERAL DISTRICT COURTS
--

January 2025 thru May 2025 Filings (Compared to January 2024 thru May 2024)

Win	chester
District: 26	FIPS: 840

Other Protective Orders	513 36	▼	-3.8% -12.2%	-20 -5
GRAND TOTAL	4,443	▼	-8.5%	-413

^{*} Compared to same time period as previous year

^{**} Case Type Categories are defined in the 2017 Virginia Judicial Workload Assessment

January 2025 thru May 2025 Filings (Compared to January 2024 thru May 2024)

District: 27 FIPS: 021

Bland



Filings by Division & Code

Division	Case Type Description	Code	Summary	Change	% Change	Absolute Change
Criminal	Misdemeanor	M	95	A	+6.7%	+6
Criminai	Felony	F	71	▼	-7.8%	-6
	Show Cause	SC	7	▼	-63.2%	-12
	Civil Violation	CV	5	A	+150.0%	+3
	Capias	CA	4	▼	-33.3%	-2
	Total		182	▼	-5.7%	-11
Traffic	Infraction	I	943	▼	-58.9%	-1,353
Traine	Misdemeanor	M	287	▼	-34.3%	-150
	Civil Violation	CV	29	A	+866.7%	+26
	Felony	F	4	A	-	+4
	Show Cause	SC	2	A	+100.0%	+1
	Total		1,265	▼	-53.8%	-1,472
Civil	Warrant in Debt	WD	130	A	+109.7%	+68
CIVII	Garnishment	GA	29	A	+52.6%	+10
	Overweight	OC	18	A	+63.6%	+7
	Motor Carrier	MC	10	▼	-33.3%	-5
	Other	ОТ	9	A	+50.0%	+3
	Admin License	AL	6	\leftrightarrow		-
	Unlawful Detainer	UD	4	▼	-55.6%	-5
	Preliminary Protective Order	PP	3	\leftrightarrow		-
	Impoundment	IM	2	A	-	+2
	Abstract	AJ	1	A	-	+1
	Detinue	DT	1	\leftrightarrow		-
	Protective Order	PO	1	\leftrightarrow		-
	Bond Forfeiture	BF	0	▼	-100.0%	-10
	Total		214	A	49.7%	+71
Civil	Temporary Detention Order	TD	5	A	+66.7%	+2
Commitments	Emergency Custody Order	EC	3	A	-	+3
Commitments	Petition	PT	0	▼	-100.0%	-1
	Total		8	A	100.0%	+4
	GRAND TOTAL		1,669	▼	-45.8%	-1,408
						,

Felony 75 ▲ -2.6% Garnishment 29 ▲ +52.6% General Civil 132 ▲ +109.5% Infraction/Civil Violation 1,005 ▲ -56.8% Involuntary Civil Commitments 0 ▼ -100.0% Landlord /Tenant 4 ▼ -55.6% Misdemeanor 382 ▼ -27.4% Other 38 ▲ -25.5% Protective Orders 4 ⊕					
Garnishment 29 ▲ +52.6% General Civil 132 ▲ +109.5% Infraction/Civil Violation 1,005 ▲ -56.8% Involuntary Civil Commitments 0 ▼ -100.0% Landlord /Tenant 4 ▼ -55.6% Misdemeanor 382 ▼ -27.4% Other 38 ▲ -25.5% Protective Orders 4 ⊕	Category	Summary	Change	% Change	Absolute Change
General Civil 132 ▲ +109.5% Infraction/Civil Violation 1,005 ▲ -56.8% Involuntary Civil Commitments 0 ▼ -100.0% Landlord /Tenant 4 ▼ -55.6% Misdemeanor 382 ▼ -27.4% Other 38 ▲ -25.5% Protective Orders 4 ⊕	Felony	75	A	-2.6%	-2
Infraction/Civil Violation1,005 \blacktriangle -56.8%Involuntary Civil Commitments0 \blacktriangledown -100.0%Landlord /Tenant4 \blacktriangledown -55.6%Misdemeanor382 \blacktriangledown -27.4%Other38 \blacktriangle -25.5%Protective Orders4 \ominus	Garnishment	29	A	+52.6%	+10
Involuntary Civil Commitments 0 ▼ -100.0% Landlord /Tenant 4 ▼ -55.6% Misdemeanor 382 ▼ -27.4% Other 38 ▲ -25.5% Protective Orders 4 ↔	General Civil	132	A	+109.5%	+69
Landlord /Tenant 4 ▼ -55.6% Misdemeanor 382 ▼ -27.4% Other 38 ▲ -25.5% Protective Orders 4 ↔	Infraction/Civil Violation	1,005	A	-56.8%	-1,322
Misdemeanor 382 ▼ -27.4% Other 38 ▲ -25.5% Protective Orders 4 ↔	Involuntary Civil Commitments	0	▼	-100.0%	-1
Other 38 ▲ -25.5% Protective Orders 4 ↔	Landlord /Tenant	4	▼	-55.6%	-5
Protective Orders 4 ↔	Misdemeanor	382	▼	-27.4%	-144
	Other	38	A	-25.5%	-13
GRAND TOTAL 1.669 ▼ -45.8%	Protective Orders	4	\leftrightarrow		0
	GRAND TOTAL	1,669	▼	-45.8%	-1,408

^{*} Compared to same time period as previous year

^{**} Case Type Categories are defined in the 2017 Virginia Judicial Workload Assessment

January 2025 thru May 2025 Filings (Compared to January 2024 thru May 2024)

District: 27 FIPS: 021

Bland

January 2025 thru May 2025 Filings (Compared to January 2024 thru May 2024)

Carroll
District: 27 FIPS: 035

2025 Overall GRAND TOTAL Distribution of Caseload Change* Percentage (%) of Caseload 2025 <u>2024</u> -1,202 5% -6.9% **▼** Criminal 4.5% 6,535 **Criminal** 297 -22 4.1% 86% 85.7% 5,598 -18.8% **T** -1,29689.1% Civil Civil 602 9% 21.9% 🔺 +108 6.4% 9.2% 2025 **Civil Commitments** 1% 2024 26.7% **Civil Commitments** 0.4% 0.6% +8 <u> 38</u> **GRAND TOTAL** 6,535 100% -15.5% **▼** -1,202**GRAND TOTAL** 100% 100%

Filings by Division & Code

Division	Case Type Description	Code	Summary	Change	% Change	Absolute Change
Criminal	Misdemeanor	M	176	▼	-1.1%	-2
Criminal	Felony	F	89	▼	-14.4%	-15
	Capias	CA	17	▼	-15.0%	-3
	Civil Violation	CV	9	A	+28.6%	+2
	Show Cause	SC	6	▼	-40.0%	-4
	Total		297	▼	-6.9%	-22
Traffic	Infraction	I	4,879	▼	-18.2%	-1,086
Hailic	Misdemeanor	M	706	▼	-22.2%	-201
	Felony	F	6	▼	-25.0%	-2
	Show Cause	SC	4	▼	-50.0%	-4
	Capias	CA	2	▼	-66.7%	-4
	Civil Violation	CV	11_	A	_	+1
	Total		5,598	▼	-18.8%	-1,296
Civil	Warrant in Debt	WD	295	A	+37.9%	+81
Civii	Garnishment	GA	156	A	+10.6%	+15
	Impoundment	IM	32	A	+45.5%	+10
	Unlawful Detainer	UD	31	▼	-32.6%	-15
	Other	OT	26	A	+44.4%	+8
	Bond Forfeiture	BF	12	▼	-7.7%	-1
	Preliminary Protective Order	PP	11	▼	-26.7%	-4
	Protective Order	PO	11	A	+37.5%	+3
	Overweight	OC	8	A	-	+8
	Admin License	AL	7	▼	-30.0%	-3
	Detinue	DT	6	A	+50.0%	+2
	Abstract	AJ	3	A	+200.0%	+2
	Interrogatory	IN	2	A	-	+2
	Petition-Restore Arms	PR	1	A	-	+1
	Tenants Assertion	TA	1	A	-	+1
	Show Cause	SC	0	▼	-100.0%	-2
	Total		602	A	21.9%	+108
Civil	Temporary Detention Order	TD	24	A	+41.2%	+7
Commitments	Emergency Custody Order	EC	14	A	+7.7%	+1
	Total		38	A	26.7%	+8
	GRAND TOTAL		6,535	▼	-15.5%	-1,202

Category	Summary	Change	% Change	Absolute Change
Felony	95	▼	-15.2%	-17
Garnishment	158	A	+12.1%	+17
General Civil	302	A	+38.5%	+84
Infraction/Civil Violation	4,897	A	-18.0%	-1,075
Landlord /Tenant	32	A	-30.4%	-14
Misdemeanor	882	▼	-18.7%	-203
Other	147	A	+5.0%	+7
Protective Orders	22	A	-4.3%	-1

^{*} Compared to same time period as previous year

^{**} Case Type Categories are defined in the 2017 Virginia Judicial Workload Assessment

January 2025 thru May 2025 Filings (Compared to January 2024 thru May 2024)

Carroll
District: 27 FIPS: 035

GRAND TOTAL 6,535 ▼ -15.5% -1,202

^{*} Compared to same time period as previous year

January 2025 thru May 2025 Filings (Compared to January 2024 thru May 2024)

Floyd
District: 27 FIPS: 063

2025 Overall GRAND TOTAL Distribution of Caseload Percentage (%) of Caseload Change* 2024 15.6% 2025 +61 7.7% 8% Criminal -47.9% **T** Criminal 88 -81 1,147 72% 20.4% 🛦 +140 827 63.3% 72.1% Civil Civil 222 19% 2.8% 🛦 +6 19.9% 19.4% 2025 ■ **Civil Commitments** 1% -28.6% **T** 0.9% 2024 **Civil Commitments** 1.3% 10 -4 **GRAND TOTAL** 1,147 100% 5.6% ▲ +61 **GRAND TOTAL** 100% 100%

Filings by Division & Code

Division	Case Type Description	Code	Summary	Change	% Change	Absolute Change
Criminal	Misdemeanor	M	57	▼	-52.5%	-63
Criminal	Felony	F	20	▼	-31.0%	-9
	Show Cause	SC	5	A	+66.7%	+2
	Capias	CA	3	▼	-57.1%	-4
	Civil Violation	CV	3	▼	-70.0%	-7
	Total		88	▼	-47.9%	-81
Traffic	Infraction	I	722	A	+20.1%	+121
Hallic	Misdemeanor	M	99	A	+19.3%	+16
	Capias	CA	2	\Leftrightarrow		-
	Felony	F	2	A	-	+2
	Show Cause	SC	2	A	+100.0%	+1
	Total		827	A	20.4%	+140
Civil	Warrant in Debt	WD	112	A	+4.7%	+5
Civii	Garnishment	GA	46	A	+17.9%	+7
	Other	OT	11	A	+120.0%	+6
	Admin License	AL	8	▼	-38.5%	-5
	Protective Order	PO	8	A	+14.3%	+1
	Preliminary Protective Order	PP	7	▼	-36.4%	-4
	Unlawful Detainer	UD	7	▼	-46.2%	-6
	Detinue	DT	5	A	+66.7%	+2
	Tenants Assertion	TA	5	A	-	+5
	Show Cause	SC	4	▼	-33.3%	-2
	Impoundment	IM	3	▼	-50.0%	-3
	Interrogatory	IN	3	▼	-40.0%	-2
	Abstract	AJ	2	A	-	+2
	Petition-Restore Arms	PR	1	A	-	+1
	Capias	CA	0	▼	-100.0%	-1
	Total		222	A	2.8%	+6
Civil	Temporary Detention Order	TD	7	▼	-12.5%	-1
Commitment	Emergency Custody Order	EC	3		-50.0%	-3
	Total		10	▼	-28.6%	-4
	GRAND TOTAL		1,147	A	5.6%	+61

Category	Summary	Change	% Change	Absolute Change
Felony	22	A	-24.1%	-7
Garnishment	49	▼	+11.4%	+5
General Civil	119	A	+7.2%	+8
Infraction/Civil Violation	725	▼	+18.7%	+114
Landlord /Tenant	12	A	-7.7%	-1
Misdemeanor	156	▼	-23.2%	-47
Other	49	_	-14.0%	-8
Protective Orders	15	▼	-16.7%	-3
GRAND TOTAL	1,147	A	5.6%	+61

^{*} Compared to same time period as previous year

^{**} Case Type Categories are defined in the 2017 Virginia Judicial Workload Assessment

January 2025 thru May 2025 Filings (Compared to January 2024 thru May 2024)

Floyd
District: 27 FIPS: 063

January 2025 thru May 2025 Filings (Compared to January 2024 thru May 2024)

GRAND TOTAL

District: 27 FIPS: 640

100%

Galax

100%

2025 Overall GRAND TOTAL Distribution of Caseload Percentage (%) of Caseload Change* 2024 29.9% 2025 +493 19% Criminal 18.9% Criminal 380 -16.1% **▼** -73 2,007 56% +472 55.6% 1,115 73.4% ▲ 42.5% Civil Civil 399 20% 12.4% ▲ +44 23.4% 19.9% 2025 **Civil Commitments** 6% 2024 79.4% ▲ +50 **Civil Commitments** 4.2% 5.6% 113

32.6% ▲

+493

GRAND TOTAL

2,007

100%

Filings by Division & Code

Division	Case Type Description	Code	Summary	Change	% Change	Absolute Change
Criminal	Misdemeanor	M	251	▼	-6.7%	-18
Criminal	Felony	F	73	▼	-24.0%	-23
	Capias	CA	32	▼	-25.6%	-11
	Show Cause	SC	23	▼	-41.0%	-16
	Civil Violation	CV	1	▼	-83.3%	-5
	Total		380	▼	-16.1%	-73
Traffic	Infraction	I	905	A	+70.4%	+374
Hailic	Misdemeanor	M	207	A	+86.5%	+96
	Felony	F	2	A	-	+2
	Capias	CA	1	A	-	+1
	Show Cause	SC	0	▼	-100.0%	-1
	Total		1,115	A	73.4%	+472
Civil	Warrant in Debt	WD	176	A	+64.5%	+69
CIVII	Garnishment	GA	96		-11.1%	-12
	Impoundment	IM	48		+17.1%	+7
	Other	ОТ	24		-7.7%	-2
	Detinue	DT	18	▼	-48.6%	-17
	Unlawful Detainer	UD	14	▼	-12.5%	-2
	Admin License	AL	8	\Leftrightarrow		-
	Protective Order	PO	6	A	+100.0%	+3
	Preliminary Protective Order	PP	5	▼	-16.7%	-1
	Show Cause	SC	2	A	+100.0%	+1
	Bond Forfeiture	BF	1	▼	-50.0%	-1
	Interrogatory	IN	1	A	-	+1
	Abstract	AJ	0		-100.0%	-2
	Total		399	A	12.4%	+44
Civil	Mental Commitment	MC	59	A	+43.9%	+18
Commitments	Temporary Detention Order	TD	32		+300.0%	+24
Commitments	Emergency Custody Order	EC	19	A	+90.0%	+9
	Other	OT	2	A	-	+2
	Medical Emergency Temporary Detention Order	MT	1	▼	-75.0%	-3
	Total		113	A	79.4%	+50
	GRAND TOTAL		2,007	A	32.6%	+493
			=, , , .			

Category	Summary	Change	% Change	Absolute Change
Felony	75	A	-21.9%	-21
Garnishment	97	A	-10.2%	-11
General Civil	201	▼	+32.2%	+49
Infraction/Civil Violation	906	▼	+68.7%	+369
Involuntary Civil Commitments	2	A	-	+2
Landlord /Tenant	14	▼	-12.5%	-2
Misdemeanor	458	A	+20.5%	+78
Other	243	A	+12.5%	+27
Protective Orders	11	A	+22.2%	+2

^{*} Compared to same time period as previous year

^{**} Case Type Categories are defined in the 2017 Virginia Judicial Workload Assessment

CPSS - GCMS CASELOAD STATISTICS OF THE GENERAL DISTRICT COURTS
January 2025 thru May 2025 Filings (Compared to January 2024 thru May 2024)

District: 27

Galax FIPS: 640

GRAND TOTAL

2,007

.

32.6%

+493

^{*} Compared to same time period as previous year

January 2025 thru May 2025 Filings (Compared to January 2024 thru May 2024)

District: 27 FIPS: 071

Giles

2025 Overall GRAND TOTAL Distribution of Caseload Change* Percentage (%) of Caseload 2024 9.3% 2025 -358 10% 10.3% Criminal Criminal 242 -4.3% **T** -11 2,356 1,701 72% -420 78.2% 72.2% -19.8% **T** Civil Civil 385 16% 20.7% +66 11.8% 16.3% 2025 **Civil Commitments** +7 2024 1% 33.3% **Civil Commitments** 0.8% 1.2% 28 **GRAND TOTAL** 2,356 100% -358 -13.2% **▼ GRAND TOTAL** 100% 100%

Filings by Division & Code

Division	Case Type Description	Code	Summary	Change	% Change	Absolute Change
Criminal	Misdemeanor	M	149	A	+1.4%	+2
Criminal	Felony	F	46	▼	-35.2%	-25
	Show Cause	SC	25	A	+78.6%	+11
	Civil Violation	CV	13	A	+44.4%	+4
	Capias	CA	9	▼	-25.0%	-3
	Total		242	▼	-4.3%	-11
Traffic	Infraction	I	1,535	▼	-19.3%	-368
Hairic	Misdemeanor	M	163	▼	-23.5%	-50
	Show Cause	SC	2	\Leftrightarrow		-
	Felony	F	1	▼	-50.0%	-1
	Restricted Operators License	RL	0	▼	-100.0%	-1
	Total		1,701	▼	-19.8%	-420
Civil	Warrant in Debt	WD	228	A	+67.6%	+92
Civii	Garnishment	GA	83	▼	-3.5%	-3
	Unlawful Detainer	UD	26	▼	-46.9%	-23
	Admin License	AL	12	A	+200.0%	+8
	Preliminary Protective Order	PP	12	▼	-7.7%	-1
	Other	ОТ	10	▼	-23.1%	-3
	Protective Order	PO	7	A	+16.7%	+1
	Bond Forfeiture	BF	4	\leftrightarrow		-
	Detinue	DT	1	\leftrightarrow		-
	Impoundment	IM	1	▼	-50.0%	-1
	Petition-Restore Arms	PR	1	A	-	+1
	Abstract	AJ	0	▼	-100.0%	-5
	Total		385	A	20.7%	+66
Civil	Temporary Detention Order	TD	20	A	+17.6%	+3
Commitments	Emergency Custody Order	EC	6	A	+50.0%	+2
Commitments	Medical Emergency Temporary Detention Order	MT	1	A	-	+1
	Mental Commitment	MC	1	A	-	+1
	Total		28	A	33.3%	+7
	GRAND TOTAL		2,356	▼	-13.2%	-358

Category	Summary	Change	% Change	Absolute Change
Felony	47	▼	-35.6%	-26
Garnishment	83	▼	-3.5%	-3
General Civil	231	A	+67.4%	+93
Infraction/Civil Violation	1,548	A	-19.0%	-364
Landlord /Tenant	26	▼	-46.9%	-23
Misdemeanor	312	▼	-13.6%	-49
Other	90	A	+18.4%	+14
Protective Orders	19	A		0
GRAND TOTAL	2,356	▼	-13.2%	-358

^{*} Compared to same time period as previous year

^{**} Case Type Categories are defined in the 2017 Virginia Judicial Workload Assessment

January 2025 thru May 2025 Filings (Compared to January 2024 thru May 2024)

GraysonDistrict: 27 FIPS: 077

2025 Overall GRAND TOTAL Distribution of Caseload Change* Percentage (%) of Caseload 2024 30.9% 2025 -144 28% Criminal -26.9% **T** Criminal 28.1% 166 -61 591 27% -45.6% **T** 27.4% 162 -136 40.5% Civil Civil 242 41% 23.5% 🛦 +46 26.7% 40.9% 2025 **Civil Commitments** 4% 50.0% ▲ 2024 21 +7 **Civil Commitments** 1.9% 3.6% **GRAND TOTAL** 100% 591 -19.6% **▼** -144 **GRAND TOTAL** 100% 100%

Filings by Division & Code

Division	Case Type Description	Code	Summary	Change	% Change	Absolute Change
Criminal	Misdemeanor	M	92	▼	-28.1%	-36
Criminai	Felony	F	52	▼	-34.2%	-27
	Show Cause	SC	11	A	+37.5%	+3
	Capias	CA	10	▼	-9.1%	-1
	Civil Violation	CV	1	\leftrightarrow		-
	Total		166	▼	-26.9%	-61
Traffic	Infraction	I	102	▼	-51.7%	-109
Hailic	Misdemeanor	M	53	▼	-36.1%	-30
	Felony	F	3	▼	-25.0%	-1
	Capias	CA	2	A	-	+2
	Other	0	1	A	-	+1
	Show Cause	SC	1	A	_	+1
	Total		162	▼	-45.6%	-136
Civil	Warrant in Debt	WD	152	A	+60.0%	+57
Civii	Garnishment	GA	49	A	+44.1%	+15
	Preliminary Protective Order	PP	10	▼	-9.1%	-1
	Other	OT	8	▼	-33.3%	-4
	Unlawful Detainer	UD	8	▼	-57.9%	-11
	Protective Order	PO	5	▼	-16.7%	-1
	Admin License	AL	3	A	+50.0%	+1
	Impoundment	IM	3	▼	-70.0%	-7
	Detinue	DT	2	▼	-33.3%	-1
	Bond Forfeiture	BF	11	▼	-75.0%	-3
	Interrogatory	IN	11		-	+1
	Total		242		23.5%	+46
Civil	Temporary Detention Order	TD	11	A	+37.5%	+3
Commitments	Emergency Custody Order	EC	9	A	+80.0%	+4
-committee its	Mental Commitment	MC	11	\leftrightarrow		_
	Total		21	A	50.0%	+7
	GRAND TOTAL		591	▼	-19.6%	-144

Category	Summary	Change	% Change	Absolute Change
Felony	55	▼	-33.7%	-28
Garnishment	50	A	+47.1%	+16
General Civil	155	▼	+55.0%	+55
Infraction/Civil Violation	104	A	-50.9%	-108
Landlord /Tenant	8	▼	-57.9%	-11
Misdemeanor	145	▼	-31.3%	-66
Other	59	A		0
Protective Orders	15	▼	-11.8%	-2
GRAND TOTAL	591	▼	-19.6%	-144

^{*} Compared to same time period as previous year

^{**} Case Type Categories are defined in the 2017 Virginia Judicial Workload Assessment

MontgomeryDistrict: 27 FIPS: 121

January 2025 thru May 2025 Filings (Compared to January 2024 thru May 2024)

2025 Overall GRAND TOTAL Distribution of Caseload Change* Percentage (%) of Caseload 2024 19.3% 2025 -1,225 21.7% 22% Criminal **Criminal** 1,847 -2.0% **▼** -37 8,530 48% -1,27048.5% 4,134 -23.5% **T** 55.4% Civil Civil 2,322 27% 11.6% ▲ +241 21.3% 27.2% 2025 -159 **Civil Commitments** 3% 2024 -41.2% **T Civil Commitments** 4.0% 227 2.7% **GRAND TOTAL** 8,530 100% -1,225 -12.6% **▼ GRAND TOTAL** 100% 100%

Filings by Division & Code

Division	Case Type Description	Code	Summary	Change	% Change	Absolute Change
Criminal	Misdemeanor	M	1,265	A	+9.5%	+110
Criminai	Felony	F	396	▼	-21.0%	-105
	Capias	CA	82	▼	-26.8%	-30
	Show Cause	SC	54	▼	-25.0%	-18
	Civil Violation	CV	49	A	+11.4%	+5
	Restricted Operators License	RL	1	A	-	+1
	Total		1,847	V	-2.0%	-37
Traffic	Infraction	I	3,495	▼	-22.5%	-1,017
Hailic	Misdemeanor	M	600	▼	-28.8%	-243
	Capias	CA	10	A	+11.1%	+1
	Show Cause	SC	10	A	+42.9%	+3
	Other	0	9	A	+12.5%	+1
	Felony	F	8	▼	-52.9%	-9
	Restricted Operators License	RL	2	▼	-50.0%	-2
	Civil Violation	CV	0	▼	-100.0%	-4
	Total		4,134	▼	-23.5%	-1,270
Civil	Warrant in Debt	WD	1,056	A	+56.9%	+383
CIVII	Garnishment	GA	576	▼	-3.5%	-21
	Unlawful Detainer	UD	227	▼	-36.9%	-133
	Admin License	AL	135	▼	-1.5%	-2
	Other	OT	84	\blacksquare		-
	Preliminary Protective Order	PP	65	A	+32.7%	+16
	Abstract	AJ	48	A	+65.5%	+19
	Protective Order	PO	45	A	+25.0%	+9
	Detinue	DT	27	A	+58.8%	+10
	Bond Forfeiture	BF	19	▼	-45.7%	-16
	Interrogatory	IN	17	\leftrightarrow		-
	Impoundment	IM	13	▼	-53.6%	-15
	Show Cause	SC	6	▼	-33.3%	-3
	Capias	CA	1	▼	-50.0%	-1
	Motion for Judgment	MJ	1	\Leftrightarrow		-
	Restricted Operators License	RL	1	A	-	+1
	Tenants Assertion	TA	1	▼	-75.0%	-3
	Counterclaim	CC	0	▼	-100.0%	-3
	Total		2,322	A	11.6%	+241
Civil	Mental Commitment	MC	88	▼	-52.2%	-96
Commitments	Temporary Detention Order	TD	79	▼	-24.8%	-26
Commitments	Emergency Custody Order	EC	33	▼	-31.3%	-15
	Other	OT	25	▼	-34.2%	-13
	Medical Emergency Temporary Detention Order	MT	2	▼	-81.8%	-9
	Total		227	▼	-41.2%	-159
	GRAND TOTAL		8,530	▼	-12.6%	-1,225

^{*} Compared to same time period as previous year

^{**} Case Type Categories are defined in the 2017 Virginia Judicial Workload Assessment

January 2025 thru May 2025 Filings (Compared to January 2024 thru May 2024)

MontgomeryDistrict: 27 FIPS: 121

Filings by Major Case Category**				
Category	Summary	Change	% Change	Absolute Change
Felony	404	▼	-22.0%	-114
Garnishment	593	▼	-3.4%	-21
General Civil	1,087	A	+55.1%	+386
Infraction/Civil Violation	3,553	▼	-22.2%	-1,015
Involuntary Civil Commitments	25	▼	-34.2%	-13
Landlord /Tenant	228	▼	-37.4%	-136
Misdemeanor	1,869	A	-6.6%	-133
Other	661	▼	-23.6%	-204
Protective Orders	110	A	+29.4%	+25
GRAND TOTAL	8,530	▼	-12.6%	-1,225

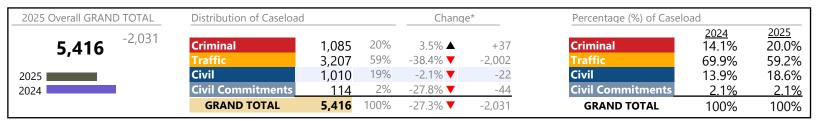
^{*} Compared to same time period as previous year

^{**} Case Type Categories are defined in the 2017 Virginia Judicial Workload Assessment

January 2025 thru May 2025 Filings (Compared to January 2024 thru May 2024)

District: 27 FIPS: 155

Pulaski



Filings by Division & Code

Division	Case Type Description	Code	Summary	Change	% Change	Absolute Change
Criminal	Misdemeanor	M	642	▼	-2.1%	-14
Criminal	Felony	F	253	<u> </u>	+18.8%	+40
	Show Cause	SC	103	A	+21.2%	+18
	Capias	CA	76	▼	-9.5%	-8
	Civil Violation	CV		▼	-10.0%	-1
	Restricted Operators License	RL	9	A	-	+2
	Total		1,085	A	3.5%	+37
Traffic	Infraction	I	2,730	▼	-39.4%	-1,772
Hairic	Misdemeanor	M	468	▼	-31.8%	-218
	Felony	F	3	▼	-66.7%	-6
	Motion	MO	2	A	-	+2
	Show Cause	SC	2	▼	-71.4%	-5
	Civil Violation	CV	1	\leftrightarrow		-
	Restricted Operators License	RL	1	A	-	+1
	Capias	CA	0	▼	-100.0%	-3
	Other	0	0	▼	-100.0%	-1
	Total		3,207	▼	-38.4%	-2,002
Civil	Warrant in Debt	WD	540	A	+28.9%	+121
CIVII	Garnishment	GA	199	A	+13.1%	+23
	Unlawful Detainer	UD	106	▼	-48.3%	-99
	Other	OT	54	▼	-28.0%	-21
	Protective Order	PO	30	▼	-14.3%	-5
	Preliminary Protective Order	PP	22	▼	-43.6%	-17
	Bond Forfeiture	BF	18	A	+12.5%	+2
	Interrogatory	IN	13	A	+333.3%	+10
	Show Cause	SC	9	A	+350.0%	+7
	Detinue	DT	7	▼	-84.1%	-37
	Admin License	AL	5	▼	-54.5%	-6
	Impoundment	IM	5	A	+150.0%	+3
	Abstract	AJ	1	\leftrightarrow		-
	Tenants Assertion	TA	1	A	-	+1
	Motion for Judgment	MJ	0		-100.0%	-3
	Petition-Restore Arms	PR	0	<u> </u>	-100.0%	-1
	Total		1,010	▼	-2.1%	-22
Civil	Mental Commitment	MC	56	A	+69.7%	+23
Commitments	Temporary Detention Order	TD	31	▼	-54.4%	-37
	Emergency Custody Order	EC	26	▼	-49.0%	-25
	Medical Emergency Temporary Detention Order	MT	1	▼	-50.0%	-1
	Other	ОТ	0		-100.0%	-4
	Total		114	▼	-27.8%	-44
	GRAND TOTAL		5,416	▼	-27.3%	-2,031

Category	Summary	Change	% Change	Absolute Change
Felony	256	▼	+15.3%	+34
Garnishment	212	A	+18.4%	+33
General Civil	548	▼	+16.6%	+78

^{*} Compared to same time period as previous year

^{**} Case Type Categories are defined in the 2017 Virginia Judicial Workload Assessment

January 2025 thru May 2025 Filings (Compared to January 2024 thru May 2024)

Pulaski
District: 27 FIPS: 155

Infraction/Civil Violation	2,740	▼	-39.3%	-1,774
Involuntary Civil Commitments	0	▼	-100.0%	-4
Landlord /Tenant	107	A	-47.8%	-98
Misdemeanor	1,113	_	-17.1%	-229
Other	388	A	-11.2%	-49
Protective Orders	52	▼	-29.7%	-22
GRAND TOTAL	5,416	▼	-27.3%	-2,031

^{*} Compared to same time period as previous year

Radford

January 2025 thru May 2025 Filings (Compared to January 2024 thru May 2024)

District: 27 FIPS: 750



Filings by Division & Code

Division	Case Type Description	Code	Summary	Change	% Change	Absolute Change
Criminal	Misdemeanor	M	227	▼	-26.8%	-83
Criminal	Felony	F	83	A	+196.4%	+55
	Show Cause	SC	15	▼	-34.8%	-8
	Civil Violation	CV	6	▼	-71.4%	-15
	Capias	CA	2	▼	-86.7%	-13
	Total		333	▼	-16.1%	-64
Traffic	Infraction	I	530	▼	-32.4%	-254
Harric	Misdemeanor	M	96	▼	-41.1%	-67
	Felony	F	1	A	-	+1
	Show Cause	SC	1	▼	-75.0%	-3
	Capias	CA	0	▼	-100.0%	-2
	Other	0	0		-100.0%	-7
	Total		628	▼	-34.6%	-332
Civil	Warrant in Debt	WD	169	A	+55.0%	+60
Civii	Garnishment	GA	67	▼	-8.2%	-6
	Unlawful Detainer	UD	55	▼	-61.0%	-86
	Admin License	AL	27	▼	-10.0%	-3
	Other	ОТ	21	▼		-
	Preliminary Protective Order	PP	15	▼	-37.5%	-9
	Protective Order	PO	11	▼	-42.1%	-8
	Show Cause	SC	2	A	-	+2
	Bond Forfeiture	BF	1	A	-	+1
	Detinue	DT	1	\leftrightarrow		-
	Tenants Assertion	TA	1	A	-	+1
	Capias	CA	0		-100.0%	-3
	Total		370	▼	-12.1%	-51
Civil	Emergency Custody Order	EC	27	A	+35.0%	+7
Commitments	Temporary Detention Order	TD	21	▼	-59.6%	-31
	Mental Commitment	MC	17	▼	-39.3%	-11
	Total		65	▼	-35.0%	-35
GRAND TOTAL			1,396	▼	-25.7%	-482

Category	Summary	Change	% Change	Absolute Change
Felony	84	A	+200.0%	+56
Garnishment	67	▼	-8.2%	-6
General Civil	170	▼	+53.2%	+59
Infraction/Civil Violation	536	▼	-34.0%	-276
Landlord /Tenant	56	A	-60.3%	-85
Misdemeanor	323	▼	-31.7%	-150
Other	134	_	-32.0%	-63
Protective Orders	26	▼	-39.5%	-17
GRAND TOTAL	1,396	▼	-25.7%	-482

^{*} Compared to same time period as previous year

^{**} Case Type Categories are defined in the 2017 Virginia Judicial Workload Assessment

January 2025 thru May 2025 Filings (Compared to January 2024 thru May 2024)

Wythe

District: 27 FIPS: 197

2025 Overall GRAND TOTAL	Distribution of Caseload			Change	e*	Percentage (%) of Caselo	oad	
6,203 -618	Criminal Traffic	883 4.285	14% 69%	0.5% ▲ -15.3% ▼	+4	Criminal Traffic	<u>2024</u> 12.9% 74.2%	2025 14.2% 69.1%
2025	Civil Commitments	963 72	16% 1%	26.7% ▲ -41.9% ▼	+203 -52	Civil Commitments	11.1% 1.8%	15.5% 1.2%
	GRAND TOTAL	6,203	100%	-9.1% ▼	-618	GRAND TOTAL	100%	100%

Filings by Division & Code

<i>y</i> : .y =						
Division	Case Type Description	Code	Summary	Change	% Change	Absolute Change
Criminal	Misdemeanor	M	515	▼	-10.6%	-61
Criminal	Felony	F	236	A	+26.2%	+49
	Civil Violation	CV	51	A	+240.0%	+36
	Show Cause	SC	45	A	+15.4%	+6
	Capias	CA	36	▼	-41.9%	-26
	Total		883	A	0.5%	+4
Traffic	Infraction	I	3,349	▼	-20.3%	-854
Hanne	Misdemeanor	M	894	A	+10.2%	+83
	Felony	F	15	A	+87.5%	+7
	Capias	CA	14	▼	-22.2%	-4
	Show Cause	SC	8	\leftrightarrow		-
	Civil Violation	CV	5	▼	-37.5%	-3
	Restricted Operators License	RL	0	▼	-100.0%	-2
	Total		4,285	▼	-15.3%	-773
Civil	Warrant in Debt	WD	533	A	+53.6%	+186
CIVII	Garnishment	GA	246	A	+17.7%	+37
	Unlawful Detainer	UD	48	A	+4.3%	+2
	Other	ОТ	39	A	-13.3%	-6
	Protective Order	PO	23	A	+4.5%	+1
	Preliminary Protective Order	PP	18	▼	-21.7%	-5
	Admin License	AL	17	A	+6.3%	+1
	Detinue	DT	13	▼	-43.5%	-10
	Bond Forfeiture	BF	6	▼	-40.0%	-4
	Abstract	AJ	5	▼	-50.0%	-5
	Motion for Judgment	MJ	5	A	+400.0%	+4
	Show Cause	SC	3	▼	-40.0%	-2
	Tenants Assertion	TA	3	A	-	+3
	Impoundment	IM	2	A	_	+2
	Mechanic's Lien	ML	1	A	-	+1
	Petition-Restore Arms	PR	1	A	-	+1
	Crossclaim	CR	0	▼	-100.0%	-1
	Interrogatory	IN	0	▼	-100.0%	-2
	Total		963	A	26.7%	+203
Civil	Emergency Custody Order	EC	37	▼	-36.2%	-21
Commitments	Temporary Detention Order	TD	35	▼	-47.0%	-31
Commitments	Total		72	▼	-41.9%	-52
	GRAND TOTAL		6,203	▼	-9.1%	-618
			•			

Category	Summary	Change	% Change	Absolute Change
Felony	251	A	+28.7%	+56
Garnishment	246	▼	+16.6%	+35
General Civil	554	A	+49.3%	+183
Infraction/Civil Violation	3,405	A	-19.4%	-821
Landlord /Tenant	51	A	+10.9%	+5
Misdemeanor	1,409	▼	+1.4%	+20

^{*} Compared to same time period as previous year

^{**} Case Type Categories are defined in the 2017 Virginia Judicial Workload Assessment

CPSS - GCMS	CASELOAD	STATISTICS O	F THE GENERAL	DISTRICT COURTS
--------------------	-----------------	--------------	---------------	------------------------

January 2025 thru May 2025 Filings (Compared to January 2024 thru May 2024)

Wythe
District: 27 FIPS: 197

Other	246	A	-27.2%	-92
Protective Orders	41	▼	-8.9%	-4
GRAND TOTAL	6,203	▼	-9.1%	-618

^{*} Compared to same time period as previous year

January 2025 thru May 2025 Filings (Compared to January 2024 thru May 2024)

District: 28 FIPS: 520

Bristol

2025 Overall GRAND TOTAL Distribution of Caseload Percentage (%) of Caseload Change* 2025 2024 20.3% +214 18% Criminal Criminal 18.4% 835 -4.6% **T** -40 4,526 63% 62.7% 2,840 8.7% 🛦 +227 60.6% Civil Civil 687 15% 7.5% 🛦 +48 14.8% 15.2% 2025 ■ **Civil Commitments** 4% 2024 -11.4% **T** -21 **Civil Commitments** 4.3% 3.6% 164 **GRAND TOTAL** 4,526 100% 5.0% ▲ +214 **GRAND TOTAL** 100% 100%

Filings by Division & Code

Division	Case Type Description	Code	Summary	Change	% Change	Absolute Change
Criminal	Misdemeanor	M	399	▼	-18.9%	-93
Criminai	Felony	F	304	A	+33.9%	+77
	Capias	CA	113	▼	-8.9%	-11
	Civil Violation	CV	11	▼	-38.9%	-7
	Show Cause	SC	8	▼	-42.9%	-6
	Total		835	▼	-4.6%	-40
Traffic	Infraction	I	2,231	A	+10.3%	+208
Hallic	Misdemeanor	M	572	A	+6.1%	+33
	Capias	CA	26	A	+52.9%	+9
	Felony	F	7	▼	-36.4%	-4
	Show Cause	SC	3	A	-	+3
	Civil Violation	CV	1		-95.7%	-22
	Total		2,840	A	8.7%	+227
Civil	Warrant in Debt	WD	324	A	+57.3%	+118
CIVII	Garnishment	GA	122	▼	-12.2%	-17
	Unlawful Detainer	UD	86	▼	-25.9%	-30
	Other	OT	51	A	+15.9%	+7
	Preliminary Protective Order	PP	28	▼	-26.3%	-10
	Protective Order	PO	26	▼	-18.8%	-6
	Admin License	AL	15	▼	-31.8%	-7
	Impoundment	IM	12	A	+1,100.0%	+11
	Show Cause	SC	10	A	+42.9%	+3
	Bond Forfeiture	BF	6	▼	-71.4%	-15
	Detinue	DT	3	▼	-62.5%	-5
	Petition-Restore Arms	PR	2	A	-	+2
	Abstract	AJ	1	▼	-66.7%	-2
	Petition to Require Blood Test	ВТ	1	A	-	+1
	Overweight	OC	0	▼	-100.0%	-1
	Tenants Assertion	TA	0		-100.0%	-1
	Total		687		7.5%	+48
Civil	Mental Commitment	MC	146	▼	-8.8%	-14
Commitments	Temporary Detention Order	TD	11	▼	-26.7%	-4
	Emergency Custody Order	EC	7	▼	-30.0%	-3
	Total		164	▼	-11.4%	-21
	GRAND TOTAL		4,526	A	5.0%	+214

Filings by Major Case Category**

Category	Summary	Change	% Change	Absolute Change
Felony	311	▼	+30.7%	+73
Garnishment	122	▼	-12.2%	-17
General Civil	331	A	+54.0%	+116
Infraction/Civil Violation	2,243	▼	+8.6%	+178
Landlord /Tenant	86	▼	-26.5%	-31
Misdemeanor	971	▼	-5.8%	-60
Other	408	A	-6.6%	-29
Protective Orders	54	▼	-22.9%	-16

^{*} Compared to same time period as previous year

^{**} Case Type Categories are defined in the 2017 Virginia Judicial Workload Assessment

January 2025 thru May 2025 Filings (Compared to January 2024 thru May 2024)

District: 28

Bristol FIPS: 520

GRAND TOTAL 4,526 ▲ 5.0% +214

January 2025 thru May 2025 Filings (Compared to January 2024 thru May 2024)

Smyth
District: 28 FIPS: 173

 Distribution of Caseload
 Change*
 Percentage (%) of Caseload

 Criminal
 651
 8% -24.4% ▼ -210
 Criminal
 8.5%
 8.3%

 Traffic
 5,985
 76% -23.5% ▼ -1,839
 Traffic
 77.3%
 76.2%

 Civil
 2021
 2022
 2025
 2024
 2025

1,050	Traffic	5,985	76%	-23.5% ▼	-1,839	Traffic	77.3%	76.2%
2025	Civil	807	10%	-10.3% ▼	-93	Civil	8.9%	10.3%
2024	Civil Commitments	413	5%	-23.8% T	-129	Civil Commitments	5.4%	5.3%
	GRAND TOTAL	7,856	100%	-22.4% ▼	-2,271	GRAND TOTAL	100%	100%

Filings by Division & Code

2025 Overall GRAND TOTAL

7 856

-2,271

Division	Case Type Description	Code	e Summary	Change	% Change	Absolute Change
Criminal	Misdemeanor	M	367	▼	-26.3%	-131
Crimina	Felony	F	190	▼	-14.8%	-33
	Capias	CA	53	▼	-41.1%	-37
	Show Cause	SC	27	▼	-12.9%	-4
	Civil Violation	CV	14	▼	-26.3%	-5
	Total		651	▼	-24.4%	-210
Traffic	Infraction	I	3,954	▼	-32.1%	-1,869
Trairie	Misdemeanor	M	1,946	A	+2.2%	+42
	Capias	CA	57	A	+11.8%	+6
	Show Cause	SC	14	▼	-48.1%	-13
	Civil Violation	CV	8	▼	-11.1%	-1
	Felony	F	5	▼	-50.0%	-5
	Restricted Operators License	RL	1	A		+1
	Total		5,985	▼	-23.5%	-1,839
Civil	Warrant in Debt	WD		A	+21.4%	+78
CIVII	Garnishment	GA	175	▼	-39.2%	-113
	Other	OT	58	A	-23.7%	-18
	Unlawful Detainer	UD	58	▼	-22.7%	-17
	Preliminary Protective Order	PP	21	▼	-19.2%	-5
	Protective Order	РО	21	▼	-25.0%	-7
	Admin License	AL	13	▼	-38.1%	-8
	Detinue	DT	7	A	+16.7%	+1
	Abstract	AJ	2	▼	-50.0%	-2
	Petition-Restore Arms	PR	2	A	-	+2
	Show Cause	SC	2	▼	-50.0%	-2
	Bond Forfeiture	BF	1	▼	-50.0%	-1
	Impoundment	IM	1	▼	-66.7%	-2
	Motion for Judgment	MJ	1	A	-	+1
	Overweight	OC	1	A	-	+1
	Tenants Assertion	TA	1	A	-	+1
	Restricted Operators License	RL	0	▼	-100.0%	-2
	Total		807	▼	-10.3%	-93
Civil	Mental Commitment	МС	334	▼	-24.9%	-111
Commitments	Emergency Custody Order	EC	31	▼	-3.1%	-1
Commitments	Other	OT	30	A	+3.4%	+1
	Temporary Detention Order	TD	18	▼	-47.1%	-16
	Medical Emergency Temporary Detention Order	MT		▼	-100.0%	-2
	Total		413	▼	-23.8%	-129
	GRAND TOTAL		7,856	▼	-22.4%	-2,271
						<u> </u>

Category	Summary	Change	% Change	Absolute Change
Felony	195	▼	-16.3%	-38
Garnishment	175	▼	-39.2%	-113
General Civil	455	A	+22.3%	+83
Infraction/Civil Violation	3,977	A	-32.0%	-1,874

^{*} Compared to same time period as previous year

^{**} Case Type Categories are defined in the 2017 Virginia Judicial Workload Assessment

	anuary 2025 thru May 2025 Filings (Compared to January 2024 thru May 2024)			
Involuntary Civil Commitments	30	A	+3.4%	+1
Landlord /Tenant	59	_	-21.3%	-16
Misdemeanor	2,314	A	-3.7%	-90
Other	609	▼	-25.8%	-212
Protective Orders	42	▼	-22.2%	-12
GRAND TOTAL	7 856	▼	-22.4%	-2 271

^{*} Compared to same time period as previous year

Washington
District: 28 FIPS: 191

January 2025 thru May 2025 Filings (Compared to January 2024 thru May 2024)

2025 Overall GRAND TOTAL Distribution of Caseload Percentage (%) of Caseload Change* 2024 12.7% 2025 -869 12% Criminal Criminal 11.9% 939 -15.6% **▼** -173 7,892 72% -12.2% **▼** 71.7% 5,660 -790 73.6% Civil Civil 1,171 15% 9.7% ▲ +104 12.2% 14.8% 2025 -7.6% **T Civil Commitments** 2% 2024 122 -10 **Civil Commitments** 1.5% 1.5% **GRAND TOTAL** 7,892 100% -869 -9.9% **T GRAND TOTAL** 100% 100%

Filings by Division & Code

Division	Case Type Description	Code	Summary	Change	% Change	Absolute Change
Criminal	Misdemeanor	M	502	▼	-17.2%	-104
Criminal	Felony	F	316	▼	-8.1%	-28
	Capias	CA	69	▼	-30.3%	-30
	Show Cause	SC	41	▼	-21.2%	-11
	Civil Violation	CV	11	\Leftrightarrow		-
	Total		939	▼	-15.6%	-173
Traffic	Infraction	I	4,952	▼	-13.6%	-777
Hairic	Misdemeanor	M	673	▼	-2.3%	-16
	Capias	CA	13	A	+44.4%	+4
	Felony	F	10	▼	-28.6%	-4
	Civil Violation	CV	8	A	-	+8
	Show Cause	SC	4		-55.6%	-5
	Total		5,660	▼	-12.2%	-790
Civil	Warrant in Debt	WD	628	A	+39.2%	+177
CIVII	Garnishment	GA	244	▼	-32.2%	-116
	Other	OT	65	A	+1.6%	+1
	Unlawful Detainer	UD	56	▼	-38.5%	-35
	Impoundment	IM	42	A	+200.0%	+28
	Preliminary Protective Order	PP	38	A	+46.2%	+12
	Protective Order	PO	37	A	+42.3%	+11
	Detinue	DT	23	A	+228.6%	+16
	Admin License	AL	22	A	+57.1%	+8
	Bond Forfeiture	BF	9	A	+350.0%	+7
	Show Cause	SC	4	A	-	+4
	Interrogatory	IN	2	A	-	+2
	Abstract	AJ	1	▼	-87.5%	-7
	Overweight	OC	0	▼	-100.0%	-1
	Petition-Restore Arms	PR	0	▼	-100.0%	-2
	Tenants Assertion	TA	0		-100.0%	-1
	Total		1,171	A	9.7%	+104
Civil	Temporary Detention Order	TD	62	▼	-11.4%	-8
Commitments	Emergency Custody Order	EC	59	▼	-4.8%	-3
Commitments	Medical Emergency Temporary Detention Order	MT	1	A	_	+1
	Total		122	▼	-7.6%	-10
	GRAND TOTAL		7,892	▼	-9.9%	-869

Category	Summary	Change	% Change	Absolute Change
Felony	326	▼	-8.9%	-32
Garnishment	246	A	-31.7%	-114
General Civil	654	A	+41.3%	+191
Infraction/Civil Violation	4,971	A	-13.4%	-770
Landlord /Tenant	56	▼	-39.1%	-36
Misdemeanor	1,175	▼	-9.3%	-120
Other	389	_	-2.8%	-11
Protective Orders	75	A	+44.2%	+23

^{*} Compared to same time period as previous year

^{**} Case Type Categories are defined in the 2017 Virginia Judicial Workload Assessment

WashingtonDistrict: 28 FIPS: 191

January 2025 thru May 2025 Filings (Compared to January 2024 thru May 2024)

GRAND TOTAL 7,892 ▼ -9.9% -869

^{*} Compared to same time period as previous year

^{**} Case Type Categories are defined in the 2017 Virginia Judicial Workload Assessment

Buchanan

January 2025 thru May 2025 Filings (Compared to January 2024 thru May 2024)

District: 29 FIPS: 027



Filings by Division & Code

Division	Case Type Description	Code	Summary	Change	% Change	Absolute Change
6	Misdemeanor	M	151	▼	-38.6%	-95
Criminal	Felony	F	61	À	+8.9%	+5
	Show Cause	SC	49	_	-52.9%	-55
	Capias	CA	40	V	-18.4%	_(
	Civil Violation	CV	6	A	+20.0%	+
	Total	-	307	▼	-33.3%	-153
Traffic	Infraction	I	666	▼	-10.2%	-76
Hailic	Misdemeanor	M	111	▼	-31.1%	-5(
	Capias	CA	20	▼	-64.3%	-36
	Show Cause	SC	3	▼	-99.2%	-386
	Felony	F	2	▼	-33.3%	-1
	Civil Violation	CV	0	▼	-100.0%	-1
	Total		802	▼	-40.7%	-550
Civil	Warrant in Debt	WD	628	A	+50.2%	+210
CIVII	Garnishment	GA	81	▼	-42.1%	-59
	Bond Forfeiture	BF	12	A	+33.3%	+3
	Other	OT	12	▼	-75.0%	-36
	Preliminary Protective Order	PP	12	▼	-52.0%	-13
	Protective Order	PO	12	▼	-7.7%	-1
	Detinue	DT	6	A	+200.0%	+4
	Admin License	AL	4	A	+100.0%	+2
	Show Cause	SC	3	A	+200.0%	+2
	Unlawful Detainer	UD	3	▼	-25.0%	-1
	Abstract	AJ	1	▼	-80.0%	-2
	Interrogatory	IN	1	A	-	+1
	Impoundment	IM	0	▼	-100.0%	-3
	Motion for Judgment	MJ	0	▼	-100.0%	-2
	Overweight	OC	0	▼	-100.0%	-1
	Tenants Assertion	TA	0		-100.0%	-1
	Total		775	A	15.0%	+101
Civil	Emergency Custody Order	EC	6	A	+20.0%	+1
Commitments	Temporary Detention Order	TD	6	▼	-33.3%	-3
	Total		12	▼	-14.3%	-2
	GRAND TOTAL		1,896	▼	-24.2%	-604

Category	Summary	Change	% Change	Absolute Change
Felony	63	•	+6.8%	+4
Garnishment	82	A	-41.4%	-58
General Civil	634	A	+49.5%	+210
Infraction/Civil Violation	672	▼	-10.3%	-77
Landlord /Tenant	3	▼	-40.0%	-2
Misdemeanor	262	▼	-35.6%	-145
Other	156	▼	-77.0%	-522
Protective Orders	24	▼	-36.8%	-14

^{*} Compared to same time period as previous year

^{**} Case Type Categories are defined in the 2017 Virginia Judicial Workload Assessment

Buchanan

January 2025 thru May 2025 Filings (Compared to January 2024 thru May 2024)

District: 29 FIPS: 027

GRAND TOTAL 1,896 ▼ -24.2% -604

^{*} Compared to same time period as previous year

^{**} Case Type Categories are defined in the 2017 Virginia Judicial Workload Assessment

Dickenson

January 2025 thru May 2025 Filings (Compared to January 2024 thru May 2024)

District: 29 FIPS: 051

2025 Overall GRAND TOTAL	Distribution of Caseload	ution of Caseload Change*			Percentage (%) of Caselo	Percentage (%) of Caseload		
1,032 +71	Criminal Traffic	330 374	32% 36%	-2.1% ▼ 25.1% ▲	-7 +75	Criminal Traffic	<u>2024</u> 35.1% 31.1%	2025 32.0% 36.2%
2025	Civil	256	25%	1.2% ▲	+3	Civil	26.3%	24.8%
2024	Civil Commitments	72	7%	0.0%	0	Civil Commitments	7.5%	7.0%
	GRAND TOTAL	1,032	100%	7.4% ▲	+71	GRAND TOTAL	100%	100%

Filings by Division & Code

Division	Case Type Description	Code	Summary	Change	% Change	Absolute Change
	Misdemeanor	M	170	▲	+1.2%	+2
Criminal	Felony	F	104		-18.8%	+2 -24
	Capias	CA	45	× ×	+40.6%	+13
	Show Cause	SC	10		+150.0%	+6
	Civil Violation	CV	10		-66.7%	-2
	Restricted Operators License	RL	0	▼	-100.0%	-2
	Total		330	▼	-2.1%	-7
Traffic	Infraction	I	294	A	+28.9%	+66
	Misdemeanor	M	74	A	+13.8%	+9
	Capias	CA	6	A	+20.0%	+1
	Felony	F	0	▼	-100.0%	-1
	Total		374	A	25.1%	+75
Civil	Warrant in Debt	WD	118	▼	-1.7%	-2
	Garnishment	GA	53	▼	-34.6%	-28
	Other	OT	26	A	+62.5%	+10
	Protective Order	PO	17	A	+750.0%	+15
	Unlawful Detainer	UD	13	▼	-7.1%	-1
	Preliminary Protective Order	PP	9	A	+350.0%	+7
	Admin License	AL	6	A	+200.0%	+4
	Detinue	DT	6	A	+100.0%	+3
	Impoundment	IM	5	▼	-54.5%	-6
	Abstract	AJ	1	A	-	+1
	Bond Forfeiture	BF	1	A	-	+1
	Motion for Judgment	MJ	1	A	-	+1
	Petition-Restore Arms	PR	0	▼	-100.0%	-1
	Show Cause	SC	0		-100.0%	-1
	Total		256	A	1.2%	+3
Civil Commitments	Mental Commitment	MC	35	▼	-16.7%	
	Temporary Detention Order	TD	24	A	+33.3%	+6
	Emergency Custody Order	EC	9	\leftrightarrow		-
	Other	ОТ	4		+33.3%	+1
	Total		72		0.0%	0
GRAND TOTAL			1,032	A	7.4%	+71

Category	Summary	Change	% Change	Absolute Change
Felony	104	▼	-19.4%	-25
Garnishment	53	▼	-34.6%	-28
General Civil	129	A		0
Infraction/Civil Violation	295	▼	+27.7%	+64
Involuntary Civil Commitments	4	A	+33.3%	+1
Landlord /Tenant	13	▼	-7.1%	-1
Misdemeanor	244	▼	+3.8%	+9
Other	164	A	+21.5%	+29
Protective Orders	26	A	+550.0%	+22

^{*} Compared to same time period as previous year

^{**} Case Type Categories are defined in the 2017 Virginia Judicial Workload Assessment

Dickenson

January 2025 thru May 2025 Filings (Compared to January 2024 thru May 2024)

District: 29 FIPS: 051

GRAND TOTAL 1,032 ▲ 7.4% +71

^{*} Compared to same time period as previous year

January 2025 thru May 2025 Filings (Compared to January 2024 thru May 2024)

District: 29 FIPS: 167

2025 Overall GRAND TOTAL	Distribution of Caseload	i		Change*		Percentage (%) of Caseload		
2,657 +23	Criminal Traffic	542 1.122	20% 42%	-3.4% ▼ -11.0% ▼	-19 -139	Criminal Traffic	<u>2024</u> 21.3% 47.9%	2025 20.4% 42.2%
2025	Civil	822	31%	24.5% ▲	+162	Civil	25.1%	30.9%
2024	Civil Commitments	171	6%	12.5% ▲	+19	Civil Commitments	5.8%	6.4%
	GRAND TOTAL	2,657	100%	0.9% ▲	+23	GRAND TOTAL	100%	100%

Filings by Division & Code

Case Type Description	Code	Summary	Change	% Change	Absolute Change
Misdemeanor	M	217	▼	-17.2%	-45
Show Cause	SC	157	A	+23.6%	+30
Felony	F	107	▼	-2.7%	-3
Capias	CA	53	▼	-10.2%	-6
Civil Violation	CV	8	A	+166.7%	+5
Total		542	▼	-3.4%	-19
Infraction	I	589	▼	-0.8%	-5
Misdemeanor	M	248	A		+70
Show Cause	SC	229	▼	-46.7%	-201
Capias	CA	44	\leftrightarrow		-
Felony	F	6	▼	-33.3%	-3
Civil Violation	CV	5	A	+25.0%	+1
Restricted Operators License	RL	1	▼	-50.0%	-1
Total		1,122	▼	-11.0%	-139
Warrant in Debt	WD	515	A	+45.5%	+161
Garnishment	GA	118	▼	-24.4%	-38
Other	ОТ	50	▼	-12.3%	-7
Bond Forfeiture	BF	34	A	+61.9%	+13
Preliminary Protective Order	PP	27	A	+3.8%	+1
Unlawful Detainer	UD	19	▼	-32.1%	-9
Protective Order	PO	17	A	+325.0%	+13
Detinue	DT	11	A	+175.0%	+7
Admin License	AL	10	A	+233.3%	+7
Impoundment	IM	9	A	+800.0%	+8
Show Cause	SC	4	A	-	+4
Abstract	AJ	2	A	+100.0%	+1
Counterclaim	CC	2	A	-	+2
Petition-Restore Arms	PR	2	\leftrightarrow		-
Overweight	OC	1	▼	-66.7%	-2
Tenants Assertion	TA	1	A	-	+1
Total		822	A	24.5%	+162
Mental Commitment	MC	110	▼	-5.2%	-6
	EC	27	A		+14
Temporary Detention Order	TD	25	A	+38.9%	+7
Other	ОТ	9	A	+80.0%	+4
Total		171	A	12.5%	+19
GRAND TOTAL		2,657	A	0.9%	+23
	Misdemeanor Show Cause Felony Capias Civil Violation Total Infraction Misdemeanor Show Cause Capias Felony Civil Violation Restricted Operators License Total Warrant in Debt Garnishment Other Bond Forfeiture Preliminary Protective Order Unlawful Detainer Protective Order Detinue Admin License Impoundment Show Cause Abstract Counterclaim Petition-Restore Arms Overweight Tenants Assertion Total Mental Commitment Emergency Custody Order Temporary Detention Order Other Total	Misdemeanor Show Cause Felony Felony Capias CA Civil Violation Total Infraction Misdemeanor Show Cause SC Capias Capias CA Civil Violation CV Total Misdemeanor Show Cause SC Capias CA Felony Ficivil Violation CV Restricted Operators License RL Total Warrant in Debt Garnishment GA Other OT Bond Forfeiture Preliminary Protective Order Unlawful Detainer Unlawful Detainer Protective Order PP Unlawful Detainer Und Protective Order Detinue Admin License AL Impoundment IM Show Cause Abstract AJ Counterclaim CC Petition-Restore Arms Overweight OC Tenants Assertion TA Total Mental Commitment Emergency Custody Order Temporary Detention Order Other Total	Misdemeanor M 217 Show Cause SC 157 Felony F 107 Capias CA 53 Civil Violation CV 8 Total 542 Infraction I 589 Misdemeanor M 248 Show Cause SC 229 Capias CA 44 Felony F 6 Civil Violation CV 5 Restricted Operators License RL 1 Restricted Operators License RL 1 Restricted Operators License RL 1 Garnishment GA 118 Other OT 50 Bond Forfeiture BF 34 Preliminary Protective Order PP 27 Unlawful Detainer UD 19 Protective Order PP 27 Detinue DT 11 Admin License AL	Misdemeanor M 217 ▼ Show Cause SC 157 ▲ Felony F 107 ▼ Capias CA 53 ▼ Civil Violation CV 8 ▲ Total 542 ▼ Infraction I 589 ▼ Misdemeanor M 248 ▲ Show Cause SC 229 ▼ Capias CA 44 ⊕ Felony F 6 ▼ Civil Violation CV 5 ▲ Restricted Operators License RL 1 ▼ Restricted Operators License RL 1 ▼ Marrant in Debt WD 515 ▲ Restricted Operators License RL 1 ▼ Warrant in Debt WD 515 ▲ Garnishment GA 118 ▼ Other OT 50 ▼	Misdemeanor M 217 ▼ -17.2% Show Cause SC 157 Å +23.6% Felony F 107 ▼ -2.7% Capias CA 53 ▼ -10.2% Civil Violation CV 8 Å +166.7% Total Total 542 ▼ -3.4% Infraction 1 589 ▼ -0.8% Misdemeanor M 248 Å +39.3% Show Cause SC 229 ▼ -6.7% Capias CA 44 Φ -73.3% Civil Violation CV 5 Å +25.0% Restricted Operators License RL 1 ▼ -33.3% Civil Violation CV 5 Å +25.0% Restricted Operators License RL 1 ▼ -33.3% Civil Violation CV 5 Å +25.0% Restricted Operators License

Category	Summary	Change	% Change	Absolute Change
Felony	113	▼	-5.0%	-6
Garnishment	118	▼	-24.4%	-38
General Civil	530	A	+44.8%	+164
Infraction/Civil Violation	603	A	-0.2%	-1
Involuntary Civil Commitments	9	A	+80.0%	+4
Landlord /Tenant	20	A	-28.6%	-8

^{*} Compared to same time period as previous year

^{**} Case Type Categories are defined in the 2017 Virginia Judicial Workload Assessment

January 2025 thru May 2025 Filings (Compared to January 2024 thr	m May 2024)			Russell
January 2025 thru May 2025 i mings (compared to January 2024 thr	ru iviay 2024)		District: 29	FIPS: 167
Misdemeanor	466	▼	+5.4%	+24
Other	754	A	-14.7%	-130
Protective Orders	44	A	+46.7%	+14
GRAND TOTAL	2,657	A	0.9%	+23

Russell


^{*} Compared to same time period as previous year

^{**} Case Type Categories are defined in the 2017 Virginia Judicial Workload Assessment

Tazewell

January 2025 thru May 2025 Filings (Compared to January 2024 thru May 2024)

District: 29 FIPS: 185



Filings by Division & Code

Division	Case Type Description	Code	Summary	Change	% Change	Absolute Change
Criminal	Misdemeanor	M	595	▼	-20.8%	-156
Criminai	Felony	F	260	▼	-3.0%	-8
	Capias	CA	114	\leftrightarrow		-
	Civil Violation	CV	49	▼	-15.5%	-9
	Show Cause	SC	9	▼	-55.0%	-11
	Restricted Operators License	RL	1	\leftrightarrow		-
	Total		1,028	▼	-15.2%	-184
Traffic	Infraction	I	1,725	A	+21.4%	+304
Hailic	Misdemeanor	M	421	A	+22.4%	+77
	Capias	CA	30	A	+25.0%	+6
	Civil Violation	CV	11	A	-	+11
	Felony	F	7	A	+75.0%	+3
	Show Cause	SC	4	A	+100.0%	+2
	Restricted Operators License	RL	0	▼	-100.0%	-2
	Total		2,198	A	22.3%	+401
Civil	Warrant in Debt	WD	584	A	+55.7%	+209
Civii	Garnishment	GA	241	▼	-3.6%	-9
	Other	OT	74	▼	-21.3%	-20
	Unlawful Detainer	UD	63	▼	-50.8%	-65
	Bond Forfeiture	BF	38	▼	-5.0%	-2
	Preliminary Protective Order	PP	29	▼	-23.7%	-9
	Detinue	DT	18	▼	-57.1%	-24
	Impoundment	IM	12	▼	-14.3%	-2
	Protective Order	PO	8	▼	-61.9%	-13
	Interrogatory	IN	7	A	-	+7
	Admin License	AL	6	▼	-25.0%	-2
	Show Cause	SC	4	A	-	+4
	Abstract	AJ	2	▼	-50.0%	-2
	Motion for Judgment	MJ	2	A	+100.0%	+1
	Petition-Restore Arms	PR	2	A	+100.0%	+1
	Total		1,090	A	7.3%	+74
Civil	Temporary Detention Order	TD	34	A	+3.0%	+1
Commitments	Emergency Custody Order	EC	33	A	+37.5%	+9
	Mental Commitment	MC	1	\leftrightarrow		_
	Total		68	A	17.2%	+10
	GRAND TOTAL		4,384	A	7.4%	+301
			•			

Category	Summary	Change	% Change	Absolute Change
Felony	267	A	-1.8%	-5
Garnishment	248	A	-0.8%	-2
General Civil	611	A	+43.4%	+185
Infraction/Civil Violation	1,785	A	+20.7%	+306
Landlord /Tenant	63	▼	-50.8%	-65
Misdemeanor	1,017	▼	-7.4%	-81
Other	356	A	-4.0%	-15

^{*} Compared to same time period as previous year

^{**} Case Type Categories are defined in the 2017 Virginia Judicial Workload Assessment

District: 29 FIPS: 185

Tazewell

January 2025 thru May 2025 Filings (Compared to January 2024 thru May 2024)

Protective Orders 37 -37.3% 7.4% **GRAND TOTAL** 4,384

^{*} Compared to same time period as previous year

^{**} Case Type Categories are defined in the 2017 Virginia Judicial Workload Assessment

January 2025 thru May 2025 Filings (Compared to January 2024 thru May 2024)

District: 30 FIPS: 105

Lee

2025 Overall GRAND TOTAL Distribution of Caseload Percentage (%) of Caseload Change* 2024 17.9% 2025 -234 25% 24.7% 24.0% 🔺 +97 Criminal Criminal 502 2,034 51% 50.9% 1,036 -29.1% **T** -425 64.4% Civil Civil 492 24% 29.8% ▲ +113 16.7% 24.2% 2025 **Civil Commitments** 0% -82.6% **T** 2024 -19 **Civil Commitments** 1.0% 0.2% 4 **GRAND TOTAL** 100% -234 2,034 -10.3% **T GRAND TOTAL** 100% 100%

Filings by Division & Code

Division	Case Type Description	Code	Summary	Change	% Change	Absolute Change
Criminal	Misdemeanor	M	326	A	+46.8%	+104
Criminal	Felony	F	123	\leftrightarrow		-
	Capias	CA	30	▼	-9.1%	-3
	Civil Violation	CV	16	A	+166.7%	+10
	Show Cause	SC	7	▼	-65.0%	-13
	Restricted Operators License	RL	0	▼	-100.0%	-1
	Total		502	A	24.0%	+97
Traffic	Infraction	I	833	▼	-30.8%	-371
Irailic	Misdemeanor	M	183	▼	-20.8%	-48
	Capias	CA	9	▼	-18.2%	-2
	Show Cause	SC	6	▼	-50.0%	-6
	Felony	F	5	A	+150.0%	+3
	Civil Violation	CV	0	▼	-100.0%	-1
	Total		1,036	▼	-29.1%	-425
Civil	Warrant in Debt	WD	228	A	+85.4%	+105
CIVII	Garnishment	GA	89	▼	-9.2%	-9
	Other	OT	56	▼	+7.7%	+4
	Preliminary Protective Order	PP	44	A	+46.7%	+14
	Unlawful Detainer	UD	31	▼	-16.2%	-6
	Protective Order	PO	30	A	+42.9%	+9
	Detinue	DT	4	\leftrightarrow		-
	Impoundment	IM	2	▼	-33.3%	-1
	Overweight	OC	2	\Leftrightarrow		-
	Abstract	AJ	1	A	-	+1
	Admin License	AL	1	▼	-50.0%	-1
	Capias	CA	1	A	-	+1
	Interrogatory	IN	1	▼	-50.0%	-1
	Restricted Operators License	RL	1	\Leftrightarrow		-
	Tenants Assertion	TA	1	A	-	+1
	Motion for Judgment	MJ	0	▼	-100.0%	-1
	Show Cause	SC	0	▼	-100.0%	-3
	Total		492	A	29.8%	+113
Civil	Temporary Detention Order	TD	3	▼	-66.7%	-6
Commitments	Medical Emergency Temporary Detention Order	MT	1	A	-	+1
Commitments	Emergency Custody Order	EC	0	▼	-100.0%	-14
	Total		4	▼	-82.6%	-19
	GRAND TOTAL		2,034	▼	-10.3%	-234

Category	Summary	Change	% Change	Absolute Change
Felony	128	A	+2.4%	+3
Garnishment	90	▼	-10.0%	-10
General Civil	235	▼	+78.0%	+103
Infraction/Civil Violation	851	A	-29.8%	-362
Landlord /Tenant	32	A	-13.5%	-5
Misdemeanor	510	▼	+12.1%	+55

^{*} Compared to same time period as previous year

^{**} Case Type Categories are defined in the 2017 Virginia Judicial Workload Assessment

January 2025 thru May 2025 Filings (Compared to January 2024 thru May 2024)

District: 30 FIPS: 105

Lee

Other	114	A	-26.5%	-41
Protective Orders	74	A	+45.1%	+23
GRAND TOTAL	2,034	▼	-10.3%	-234

^{*} Compared to same time period as previous year

^{**} Case Type Categories are defined in the 2017 Virginia Judicial Workload Assessment

January 2025 thru May 2025 Filings (Compared to January 2024 thru May 2024)

District: 30 FIPS: 169

Scott

2025 Overall GRAND TOTAL Distribution of Caseload Percentage (%) of Caseload Change* 2024 18.9% 2025 -531 17.1% 17% Criminal -25.0% **T** -144 Criminal 431 2,519 66% 70.0% 66.5% 1,675 -21.6% **T** -461 Civil Civil 397 16% 23.7% ▲ +76 10.5% 15.8% 2025 **Civil Commitments** 1% -11.1% **▼** 2024 **Civil Commitments** 0.6% 0.6% 16 **GRAND TOTAL** 2,519 100% -531 -17.4% **T GRAND TOTAL** 100% 100%

Filings by Division & Code

Division	Case Type Description	Code	Summary	Change	% Change	Absolute Change
Criminal	Misdemeanor	M	259	▼	-26.2%	-92
Criminal	Felony	F	115	▼	-31.1%	-52
	Capias	CA	44	A	+100.0%	+22
	Civil Violation	CV	6	▼	-71.4%	-15
	Show Cause	SC	6	▼	-57.1%	-8
	Restricted Operators License	RL	1_		_	+1
	Total		431	▼	-25.0%	-144
Traffic	Infraction	I	1,376	▼	-21.6%	-380
Haine	Misdemeanor	M	276	▼	-22.9%	-82
	Capias	CA	7	\leftrightarrow		-
	Felony	F	7	A	+133.3%	+4
	Show Cause	SC	5	▼	-54.5%	-6
	Civil Violation	CV	4	A	+300.0%	+3
	Total		1,675	▼	-21.6%	-461
Civil	Warrant in Debt	WD	231	A	+83.3%	+105
Civii	Garnishment	GA	74	▼	-41.7%	-53
	Other	ОТ	31	A	+72.2%	+13
	Preliminary Protective Order	PP	24	A	+100.0%	+12
	Unlawful Detainer	UD	13	▼	-27.8%	-5
	Protective Order	PO	6	A	+100.0%	+3
	Admin License	AL	5	\leftrightarrow		-
	Detinue	DT	3	▼	-50.0%	-3
	Impoundment	IM	3	A	-	+3
	Overweight	OC	3	A	+200.0%	+2
	Abstract	AJ	2	\leftrightarrow		-
	Restricted Operators License	RL	2		-33.3%	-1
	Total		397	A	23.7%	+76
Civil	Temporary Detention Order	TD	11	A	+57.1%	+4
Commitments	Emergency Custody Order	EC	5	▼	-50.0%	-5
	Mental Commitment	MC	0		-100.0%	-1
	Total		16	▼	-11.1%	-2
	GRAND TOTAL		2,519	▼	-17.4%	-531
			_/			

Category	Summary	Change	% Change	Absolute Change
Felony	122	A	-28.2%	-48
Garnishment	74	▼	-41.7%	-53
General Civil	235	A	+76.7%	+102
Infraction/Civil Violation	1,389	A	-21.9%	-390
Landlord /Tenant	13	▼	-27.8%	-5
Misdemeanor	538	A	-24.4%	-174
Other	118	A	+22.9%	+22
Protective Orders	30	A	+100.0%	+15
GRAND TOTAL	2,519	▼	-17.4%	-531

^{*} Compared to same time period as previous year

^{**} Case Type Categories are defined in the 2017 Virginia Judicial Workload Assessment

January 2025 thru May 2025 Filings (Compared to January 2024 thru May 2024)

District: 30 FIPS: 169

Scott

^{*} Compared to same time period as previous year

January 2025 thru May 2025 Filings (Compared to January 2024 thru May 2024)

District: 30 FIPS: 195

Wise

2025 Overall GRAND TOTAL Distribution of Caseload Percentage (%) of Caseload Change* 2024 26.1% 2025 -589 29% Criminal 28.6% Criminal 1,195 -3.9% **▼** -48 4,178 43% 42.7% 1,784 -24.6% **T** -581 49.6% Civil Civil 1,149 28% 3.4% ▲ +38 23.3% 27.5% 2025 ■ **Civil Commitments** 1% 2024 4.2% ▲ **Civil Commitments** 1.0% 1.2% 50 +2 100% **GRAND TOTAL** 4,178 -589 -12.4% **T GRAND TOTAL** 100% 100%

Filings by Division & Code

-97 = -710101						
Division	Case Type Description	Code	Summary	Change	% Change	Absolute Change
Criminal	Misdemeanor	M	667	▼	-18.1%	-147
Cililina	Felony	F	263	A	+57.5%	+96
	Capias	CA	150	▼	-6.8%	-11
	Show Cause	SC	95	A	+1.1%	+1
	Civil Violation	CV	20		+185.7%	+13
	Total		1,195	▼	-3.9%	-48
Traffic	Infraction	I	1,275	▼	-24.0%	-403
Haine	Misdemeanor	M	448	▼	-26.6%	-162
	Show Cause	SC	35	▼	-7.9%	-3
	Capias	CA	18	▼	-45.5%	-15
	Felony	F	7	A	+16.7%	+1
	Civil Violation	CV	1		-	+1
	Total		1,784		-24.6%	-581
Civil	Warrant in Debt	WD	519	A	+28.1%	+114
CIVII	Garnishment	GA	233	▼	-27.6%	-89
	Other	ОТ	143	▼	+10.0%	+13
	Unlawful Detainer	UD	120	A	+2.6%	+3
	Preliminary Protective Order	PP	45	▼	-6.3%	-3
	Protective Order	PO	38	A	+15.2%	+5
	Admin License	AL	12	▼	-14.3%	-2
	Detinue	DT	9	A	+28.6%	+2
	Impoundment	IM	9	A	+28.6%	+2
	Abstract	AJ	5	A	-	+5
	Motion for Judgment	MJ	4	A	+100.0%	+2
	Overweight	OC	4	A	+100.0%	+2
	Restricted Operators License	RL	4		+100.0%	+2
	Petition-Restore Arms	PR	2	A	-	+2
	Bond Forfeiture	BF	1	▼	-80.0%	-4
	Tenants Assertion	TA	1	▼	-66.7%	-2
	Counterclaim	CC	0	▼	-100.0%	-1
	Interrogatory	IN	0	▼	-100.0%	-3
	Show Cause	SC	0		-100.0%	-10
	Total		1,149	A	3.4%	+38
Civil	Emergency Custody Order	EC	32	A	+18.5%	+5
Commitments	Temporary Detention Order	TD	18	▼	-5.3%	-1
	Mental Commitment	MC	0	▼	-100.0%	-1
	Other	ОТ	0	▼	-100.0%	-1
	Total		50	A	4.2%	+2
	GRAND TOTAL		4,178	▼	-12.4%	-589

Category	Summary	Change	% Change	Absolute Change
Felony	270	A	+56.1%	+97
Garnishment	233	▼	-28.3%	-92
General Civil	554	A	+26.5%	+116
Infraction/Civil Violation	1,300	A	-22.9%	-387

^{*} Compared to same time period as previous year

^{**} Case Type Categories are defined in the 2017 Virginia Judicial Workload Assessment

CPSS - GCMS CASELOAD STATISTICS OF THE GENERAL DISTRICT COURTS
January 2025 thru May 2025 Filings (Compared to January 2024 thru May 2024)

Wise
District: 30 FIPS: 195

Involuntary Civil Commitments 0 -100.0% -1 Landlord /Tenant 121 +0.8% +1 Misdemeanor 1,119 -21.5% -307 Other 498 -3.5% -18 **Protective Orders** 83 ▲ +2.5% +2 -589 **GRAND TOTAL** 4,178 -12.4%

^{*} Compared to same time period as previous year

^{**} Case Type Categories are defined in the 2017 Virginia Judicial Workload Assessment

Prince William

FIPS: 153

District: 31

January 2025 thru May 2025 Filings (Compared to January 2024 thru May 2024)

2025 Overall GRAND TOTAL Distribution of Caseload Change* Percentage (%) of Caseload 2024 15.6% 2025 +686 14% Criminal 13.6% Criminal 6,820 -12.1% **▼** -940 50,296 58% 29,268 -1.2% **▼** -360 59.7% 58.2% Civil Civil 13,690 27% 16.0% ▲ +1,89323.8% 27.2% 2025 **Civil Commitments** 1% 21.9% 🔺 2024 518 +93 **Civil Commitments** 0.9% 1.0% **GRAND TOTAL** 50,296 100% 1.4% ▲ +686 **GRAND TOTAL** 100% 100%

Filings by Division & Code

Division	Case Type Description	Code	Summary	Change	% Change	Absolute Change
Criminal	Misdemeanor	M	3,511	▼	-9.1%	-35
Criminai	Felony	F	1,544	▼	-15.1%	-27
	Capias	CA	1,247	▼	-14.6%	-21
	Show Cause	SC	362	▼	-0.3%	-
	Civil Violation	CV	156	▼	-38.8%	-99
	Total		6,820	▼	-12.1%	-940
Traffic	Infraction	I	24,488	A	+0.0%	+ 9
Trairie	Misdemeanor	M	4,421	▼	-8.7%	-42
	Civil Violation	CV	116	A	+65.7%	+4
	Felony	F	81	▼	-16.5%	-1
	Capias	CA	77	A	+5.5%	+
	Other	0	54	A	+68.8%	+27
	Show Cause	SC	26	A	+23.8%	+ [
	Restricted Operators License	RL	5	▼	-61.5%	-{
	Total		29,268	▼	-1.2%	-360
Civil	Warrant in Debt	WD	6,672	A	+32.8%	+1,647
Civii	Garnishment	GA	3,448	A	+29.0%	+776
	Unlawful Detainer	UD	1,961	▼	-9.2%	-198
	Admin License	AL	306	▼	-23.9%	-96
	Show Cause	SC	274	A	+39.1%	+7
	Other	ОТ	211	▼	-27.2%	-79
	Zoning Violation	ZO	176	▼	-27.6%	-67
	Preliminary Protective Order	PP	167	▼	-15.7%	-3
	Interrogatory	IN	139	▼	-2.1%	-3
	Protective Order	PO	139	▼	-15.2%	-2!
	Abstract	AJ	62	▼	-53.4%	-71
	Impoundment	IM	55	▼	-24.7%	-18
	Detinue	DT	21	A	+40.0%	+6
	Tenants Assertion	TA	18	A	+5.9%	+ 1
	Overweight	oc	15	▼	-21.1%	-2
	Capias	CA	12	A	+140.0%	+ 7
	Counterclaim	CC	9	▼	-47.1%	-8
	Bond Forfeiture	BF	3	\leftrightarrow		
	Motion for Judgment	MJ	1	▼	-90.0%	-6
	Motor Carrier	MC	1	▼	-87.5%	-7
	Petition-Restore Arms	PR	0	▼	-100.0%	-2
	Restricted Operators License	RL	0	▼	-100.0%	-1
	Third Party Claim	TH	0	<u>▼</u>	-100.0%	-2
	Total		13,690	<u> </u>	16.0%	+1,893
Civil	Temporary Detention Order	TD	262	A	+33.0%	+65
mmitments	Mental Commitment	MC	199	A	+18.5%	+31
	Emergency Custody Order	EC	54	<u> </u>	+8.0%	+4
	Petition	PT	2	▼	-75.0%	-(
	Medical Emergency Temporary Detention Order	MT	1	⇔	400.00	
	Medical Emergency Custody Order	ME	0	<u> </u>	-100.0%	-1
	Total		518		21.9%	+93
	GRAND TOTAL		50,296	A	1.4%	+686

^{*} Compared to same time period as previous year

^{**} Case Type Categories are defined in the 2017 Virginia Judicial Workload Assessment

Prince William

District: 31 FIPS: 153

January 2025 thru May 2025 Filings (Compared to January 2024 thru May 2024)

Filings by Major Case Category**				
Category	Summary	Change	% Change	Absolute Change
Felony	1,625	▼	-15.1%	-290
Garnishment	3,587	A	+27.5%	+773
General Civil	6,778	▼	+29.6%	+1,549
Infraction/Civil Violation	24,830	▼	-0.1%	-33
Involuntary Civil Commitments	2	▼	-75.0%	-6
Landlord /Tenant	1,979	▼	-9.1%	-197
Misdemeanor	8,113	▼	-9.5%	-850
Other	3,076	▼	-6.2%	-204
Protective Orders	306	▼	-15.5%	-56
GRAND TOTAL	50,296	A	1.4%	+686

^{*} Compared to same time period as previous year

^{**} Case Type Categories are defined in the 2017 Virginia Judicial Workload Assessment

Accomack

January 2025 thru May 2025 Filings (Compared to January 2024 thru May 2024)

District: 32 FIPS: 001

2025 Overall GRAND TOTAL	Distribution of Caseload			Change	e*	Percentage (%) of Caseload		
+142							<u>2024</u>	2025
6,410	Criminal	650	10%	26.5% ▲	+136	Criminal	8.2%	10.1%
, , , , ,	Traffic	4,410	69%	-3.0% ▼	-137	Traffic	72.5%	68.8%
2025	Civil	1,314	20%	13.1% ▲	+152	Civil	18.5%	20.5%
2024	Civil Commitments	36	1%	-20.0% ▼	-9	Civil Commitments	0.7%	0.6%
	GRAND TOTAL	6,410	100%	2.3% ▲	+142	GRAND TOTAL	100%	100%

Filings by Division & Code

Division	Case Type Description	Code	Summary	Change	% Change	Absolute Change
Criminal	Misdemeanor	M	341	▼	-3.7%	-13
Criminai	Felony	F	236	A	+107.0%	+122
	Show Cause	SC	31	A	+40.9%	+9
	Capias	CA	27	A	+80.0%	+12
	Civil Violation	CV	15	A	+66.7%	+6
	Total		650	A	26.5%	+136
Traffic	Infraction	I	3,473	A	+1.0%	+33
Haine	Misdemeanor	M	921	▼	-13.4%	-143
	Capias	CA	6	▼	-62.5%	-10
	Felony	F	6	▼	-53.8%	-7
	Show Cause	SC	3	▼	-76.9%	-10
	Civil Violation	CV	1_	\leftrightarrow		_
	Total		4,410	▼	-3.0%	-137
Civil	Warrant in Debt	WD	666	A	+45.4%	+208
CIVII	Garnishment	GA	448	▼	-4.5%	-21
	Unlawful Detainer	UD	52	▼	-36.6%	-30
	Other	OT	45	▼	-6.3%	-3
	Preliminary Protective Order	PP	32	A	+68.4%	+13
	Abstract	AJ	17	A	+112.5%	+9
	Detinue	DT	17	▼	-41.4%	-12
	Admin License	AL	14	A	+27.3%	+3
	Protective Order	PO	12	▼	-36.8%	-7
	Impoundment	IM	3	▼	-62.5%	-5
	Interrogatory	IN	3	A	-	+3
	Show Cause	SC	2	A	-	+2
	Capias	CA	1	\Leftrightarrow		-
	Counterclaim	CC	1	▼	-50.0%	-1
	Overweight	OC	1	▼	-75.0%	-3
	Motion for Judgment	MJ	0	▼	-100.0%	-1
	Restricted Operators License	RL	0	▼	-100.0%	-1
	Tenants Assertion	TA	0	▼	-100.0%	-2
	Total		1,314	A	13.1%	+152
Civil	Temporary Detention Order	TD	30	▼	-14.3%	-5
Commitments	Emergency Custody Order	EC	6	▼	-33.3%	-3
	Medical Emergency Temporary Detention Order	MT	0	▼	-100.0%	-1
	Total		36	▼	-20.0%	-9
	GRAND TOTAL		6,410	A	2.3%	+142

Category	Summary	Change	% Change	Absolute Change
Felony	242	A	+90.6%	+115
Garnishment	451	A	-3.8%	-18
General Civil	685	▼	+38.4%	+190
Infraction/Civil Violation	3,490	▼	+1.0%	+36
Landlord /Tenant	52	▼	-38.1%	-32
Misdemeanor	1,262	▼	-11.1%	-157

^{*} Compared to same time period as previous year

^{**} Case Type Categories are defined in the 2017 Virginia Judicial Workload Assessment

January 2025 thru May 2025 Filings (Compared to January 2024 thru May 2024)

Accomack
District: 32 FIPS: 001

Other	184	A	+1.1%	+2
Protective Orders	44	A	+15.8%	+6
GRAND TOTAL	6,410	A	2.3%	+142

^{*} Compared to same time period as previous year

^{**} Case Type Categories are defined in the 2017 Virginia Judicial Workload Assessment

Northampton District: 32 FIPS: 131

January 2025 thru May 2025 Filings (Compared to January 2024 thru May 2024)

2025 Overall GRAND TOTAL	Distribution of Caseload	d		Chang	je*	Percentage (%) of Caselo	oad	
9.070 -2,89	Criminal	197	2%	-19.3% ▼	-47	Criminal	2024 2.0%	2025 2.2%
	Traffic	8,606	95%	-24.4% ▼	-2,776	Traffic	95.1%	94.9%
2025	Civil	260	3%	-21.5% ▼	-71	Civil	2.8%	2.9%
2024	Civil Commitments	7	0%	-12.5% ▼	-1	Civil Commitments	0.1%	0.1%
	GRAND TOTAL	9,070	100%	-24.2% ▼	-2,895	GRAND TOTAL	100%	100%

Filings by Division & Code

Division	Case Type Description	Code	Summary	Change	% Change	Absolute Change
Criminal	Misdemeanor	M	100	▼	-35.1%	-54
Criminai	Felony	F	66	A	+4.8%	+3
	Show Cause	SC	15	A	+7.1%	+1
	Capias	CA	12	A	+71.4%	+5
	Civil Violation	CV	4	▼	-33.3%	-2
	Total		197	▼	-19.3%	-47
Traffic	Infraction	I	7,255	▼	-24.3%	-2,333
Hailic	Misdemeanor	M	1,322	▼	-24.1%	-420
	Capias	CA	20	▼	-45.9%	-17
	Felony	F	5	A	+66.7%	+2
	Show Cause	SC	4		-66.7%	-8
	Total		8,606	▼	-24.4%	-2,776
Civil	Warrant in Debt	WD	112	A	+2.8%	+3
CIVII	Garnishment	GA	89	▼	-25.2%	-30
	Other	OT	26	▼	+8.3%	+2
	Preliminary Protective Order	PP	10	A	+25.0%	+2
	Protective Order	PO	9	A	+50.0%	+3
	Unlawful Detainer	UD	9	▼	-79.5%	-35
	Admin License	AL	3	▼	-62.5%	-5
	Abstract	AJ	2	▼	-33.3%	-1
	Detinue	DT	0	▼	-100.0%	-6
	Impoundment	IM	0		-100.0%	-4
	Total		260	▼	-21.5%	-71
Civil	Temporary Detention Order	TD	6	A	+20.0%	+1
Commitments	Emergency Custody Order	EC	1_		-66.7%	-2
Commitments	Total		7	▼	-12.5%	-1
	GRAND TOTAL		9,070	▼	-24.2%	-2,895

Category	Summary	Change	% Change	Absolute Change
Felony	71	A	+7.6%	+5
Garnishment	89	▼	-25.2%	-30
General Civil	112	▼	-4.3%	-5
Infraction/Civil Violation	7,259	▼	-24.3%	-2,335
Landlord /Tenant	9	▼	-79.5%	-35
Misdemeanor	1,422	▼	-25.0%	-474
Other	89	▼	-22.6%	-26
Protective Orders	19	A	+35.7%	+5
GRAND TOTAL	9,070	▼	-24.2%	-2,895

^{*} Compared to same time period as previous year

^{**} Case Type Categories are defined in the 2017 Virginia Judicial Workload Assessment