Virginia

January 2024 thru October 2024 Dispositions (Compared to January 2023 thru October 2023)

2024 Overall GRAND	TOTAL	Distribution of Caselo	ad		Chang	je*	Percentage (%) of Casel	oad	
2,036,019 ⁺¹	42,061	Criminal	269,906	13%	5.9% ▲	+15,107	Criminal	<u>2023</u> 13.5%	2024 13.3%
2,030,013	7.5%	Traffic	1,168,273	57%	8.6% ▲	+92,533	Traffic	56.8%	57.4%
2024	lack	Civil	555,754	27%	6.4% ▲	+33,228	Civil	27.6%	27.3%
2023		Civil Commitments	42,086	2%	2.9% ▲	+1,193	Civil Commitments	2.2%	2.1%
		GRAND TOTAL	2,036,019	100%	7.5% ▲ ⊣	+142,061	GRAND TOTAL	100%	100%

Dispositions by Division & Code

Division	Case Type Description	Code	Summary	Change	% Change	Absolute Change
riminal	Misdemeanor	M	154,368	A	+7.9%	+11,27
	Felony	F	70,614	A	+0.6%	+419
	Capias	CA	25,916	A	+10.5%	+2,46
	Show Cause	SC	12,068	A	+4.0%	+463
	Civil Violation	CV	6,721	A	+8.1%	+500
	Motion	MO	121	▼	-16.0%	-23
	Restricted Operators License	RL	98	A	+10.1%	+9
	Total		269,906	A	5.9%	+15,107
raffic	Infraction	I	922,618	A	+9.0%	+75,999
laille	Misdemeanor	M	218,255	A	+7.7%	+15,585
	Capias	CA	9,692	A	+4.6%	+423
	Show Cause	SC	6,273	A	+6.9%	+407
	Civil Violation	CV	4,015	A	+24.7%	+794
	Other	0	3,451	▼	-10.4%	-399
	Felony	F	3,290	A	+0.6%	+20
	Restricted Operators License	RL	360	▼	-28.3%	-142
	Motion	MO	319	▼	-32.6%	-154
	Total	-	1,168,273	A	8.6%	+92,533
Civil	Warrant in Debt	WD	221,413	A	+26.6%	+46,525
LIVII	Garnishment	GA	143,976	▼	-1.3%	-1,960
	Unlawful Detainer	UD	108,046	▼	-7.1%	-8,258
	Other	ОТ	17,009	▼	-0.7%	-124
	Preliminary Protective Order	PP	10,590	A	+3.0%	+307
	Admin License	AL	10,160	▼	-1.2%	-127
	Protective Order	PO	8,114	A	+7.3%	+550
	Show Cause	SC	5,957	<u>−</u> ▼	-7.2%	-463
	Detinue	DT	5,688	<u> </u>	-15.4%	-1,034
	Motion for Judgment	MJ	5,247	. ·	-12.1%	-721
	Interrogatory	IN	4,909	*	+3.2%	+152
	Abstract	AJ		-	-14.2%	-741
	Bond Forfeiture	BF	4,469	¥	-2.0%	
			3,077	¥	-2.0% -1.7%	-62
	Impoundment	IM	3,039			-52
	Zoning Violation	ZO	1,206	▼	-28.8%	-489
	Tenants Assertion	TA	900	<u> </u>	+3.0%	+26
	Overweight	OC	590		-17.9%	-129
	Counter Claim	СС	567		-11.3%	-72
	Capias	CA	211	▼	-22.7%	-62
	Petition-Restore Arms	PR	197		-19.3%	-47
	Motor Carrier	MC	170	▼	-1.2%	-2
	Interrogatory-Not	IC	86	▼	-3.4%	-3
	Third Party Claim	TH	51	A	+13.3%	+6
Re	Restricted Operators License	RL	34	▼	-24.4%	-11
	Cross Claim	CR	20	A	+122.2%	+11
	Mechanic's Lien	ML	9	A	+12.5%	+1
	Petition to Require Blood Test	BT	8	A	+60.0%	+3
	Detinue Seizure	DZ	6	A	+50.0%	+2
	Distress Seizure	DS	2	A	+100.0%	+1
	Emergency Substantial Risk Order	SR	2	\Leftrightarrow		-
	Attachment	AT	1	A	_	+1

^{*} Compared to same time period as previous year

^{**} Case Type Categories are defined in the 2017 Virginia Judicial Workload Assessment

The data reported reflect the case management system. The case types reported may not necessitate judicial involvement.



January 2024 thru October 2024 Dispositions (Compared to January 2023 thru October 2023)

			Summary	Change	% Change	Absolute Change
Civil	Temporary Detention Order	TD	13,443	A	+0.5%	+72
Commitments	Emergency Custody Order	EC	6,257	▼	-0.7%	-42
Commitments	Other	ОТ	3,576	A	+18.9%	+569
	Medical Emergency Temporary Detention Order	MT	313	▼	-8.5%	-29
	Petition	PT	238	A	+4.8%	+11
	Medical Emergency Custody Order	ME	21		-25.0%	-7
	Total		42,086	A	2.9%	+1,193
	GRAND TOTAL		2,036,019	A	7.5%	+142,061
	ajor Case Category**		Summary	Change	% Change	Absolute Change
Category	ajor case category		Summary 73 904	Change	% Change	Absolute Change
Category Felony	ajoi case category		73,904	Change	+0.6%	+439
Category Felony Garnishment	ajoi case category		73,904 148,885	_	+0.6%	+439 -1,808
Category Felony Garnishment General Civil			73,904 148,885 235,133	A	+0.6% -1.2% +23.4%	+439 -1,808 +44,521
Category Felony Garnishment General Civil Infraction/Civil \	/iolation		73,904 148,885 235,133 937,565	_	+0.6% -1.2% +23.4% +8.9%	+439 -1,808 +44,521 +76,769
Category Felony Garnishment General Civil Infraction/Civil \ Involuntary Civil	/iolation Commitments		73,904 148,885 235,133 937,565 3,814	A	+0.6% -1.2% +23.4%	+439 -1,808 +44,521
Category Felony Garnishment General Civil Infraction/Civil \	/iolation Commitments		73,904 148,885 235,133 937,565	A	+0.6% -1.2% +23.4% +8.9%	+439 -1,808 +44,521 +76,769
Category Felony Garnishment General Civil Infraction/Civil \ Involuntary Civil	/iolation Commitments		73,904 148,885 235,133 937,565 3,814	A	+0.6% -1.2% +23.4% +8.9% +17.9%	+439 -1,808 +44,521 +76,769 +580
Felony Garnishment General Civil Infraction/Civil \ Involuntary Civil Landlord /Tenar	/iolation Commitments at		73,904 148,885 235,133 937,565 3,814 108,946	A A A	+0.6% -1.2% +23.4% +8.9% +17.9% -7.0%	+439 -1,808 +44,521 +76,769 +580 -8,232
Category Felony Garnishment General Civil Infraction/Civil \ Involuntary Civil Landlord /Tenar Misdemeanor	/iolation Commitments at		73,904 148,885 235,133 937,565 3,814 108,946 374,321	A A V	+0.6% -1.2% +23.4% +8.9% +17.9% -7.0%	+439 -1,808 +44,521 +76,769 +580 -8,232

2,036,019

GRAND TOTAL

7.5%

Chesapeake District: 1 FIPS: 550

January 2024 thru October 2024 Dispositions (Compared to January 2023 thru October 2023)

2024 Overall GRAND TOTAL Distribution of Caseload Change* Percentage (%) of Caseload 2023 13.1% 2024 +2,619 13% 12.9% +259 Criminal Criminal 5,774 4.7% ▲ 44,764 6.2% 34% 15,042 13.7% ▲ +1,810 31.4% 33.6% Civil Civil 22,996 51% 2.4% ▲ +528 53.3% 51.4% **Civil Commitments** 2% 952 2.4% 🔺 +22 **Civil Commitments** 2.2% 2.1% **GRAND TOTAL** 44,764 100% 6.2% ▲ +2,619 **GRAND TOTAL** 100% 100%

Dispositions by Division & Code

2023

nter Claim ion-Restore Arms as I Party Claim s Claim rogatory-Not nanic's Lien Total corary Detention Order regency Custody Order tal Commitment r ical Emergency Temporary Detention Order ion ical Emergency Custody Order Total	CC PR CA TH CR IC ML TD EC MC OT MT PT ME	26 10 7 4 3 2 1 0 22,996 343 326 252 20 10 1	A A A V A A V A A V A A V A A V A V A V	+36.8% -23.1% -20.0% +50.0% -100.0% 2.4% +9.2% +3.8% -10.0% -16.7% -100.0% 2.4%	+7 -3 -1 -1 +1 +2 +1 -1 +528 +29 +12 -28 +12 -2 +1 -2 +1
nter Claim ion-Restore Arms as I Party Claim s Claim rogatory-Not nanic's Lien Total porary Detention Order regency Custody Order tal Commitment r ical Emergency Temporary Detention Order	CC PR CA TH CR IC ML TD EC MC OT MT PT	10 7 4 3 2 1 0 22,996 343 326 252 20 10	∀ ↓ <p< th=""><th>-23.1% -20.0% +50.0% +50.0% -100.0% 2.4% +9.2% +3.8% -10.0% +150.0% -16.7%</th><th>-3 -1 +1 +2 +1 -1 +528 +29 +12 -28 +12</th></p<>	-23.1% -20.0% +50.0% +50.0% -100.0% 2.4% +9.2% +3.8% -10.0% +150.0% -16.7%	-3 -1 +1 +2 +1 -1 +528 +29 +12 -28 +12
nter Claim ion-Restore Arms as I Party Claim s Claim rogatory-Not nanic's Lien Total porary Detention Order regency Custody Order tal Commitment r ical Emergency Temporary Detention Order	CC PR CA TH CR IC ML TD EC MC OT MT	10 7 4 3 2 1 0 22,996 343 326 252 20	 ♥ ↓ ↓ ↓ ↓ 	-23.1% -20.0% +50.0% -100.0% 2.4% +9.2% +3.8% -10.0% +150.0%	-3 -1 +1 +2 +1 -1 +528 +29 +12 -28 +12
nter Claim ion-Restore Arms as I Party Claim s Claim rogatory-Not nanic's Lien Total porary Detention Order regency Custody Order tal Commitment	CC PR CA TH CR IC ML TD EC MC OT	10 7 4 3 2 1 0 22,996 343 326 252 20	 ♥ ↓ ↓ ↓ ↓ 	-23.1% -20.0% +50.0% -100.0% 2.4% +9.2% +3.8% -10.0% +150.0%	-3 -1 +1 +2 +1 -1 +528 +29 +12 -28 +12
nter Claim ion-Restore Arms as I Party Claim s Claim rogatory-Not nanic's Lien Total porary Detention Order regency Custody Order tal Commitment	CC PR CA TH CR IC ML TD EC MC	10 7 4 3 2 1 0 22,996 343 326 252	 ♥ ↓ ↓ ↓ ↓ 	-23.1% -20.0% +50.0%	-3 -1 +1 +2 +1 -1 +528 +29 +12
nter Claim ion-Restore Arms as I Party Claim s Claim rogatory-Not nanic's Lien Total porary Detention Order	CC PR CA TH CR IC ML TD EC	10 7 4 3 2 1 0 22,996 343 326	 ♥ ↓ ↓ ↓ ↓ 	-23.1% -20.0% +50.0%100.0% 2.4% +9.2% +3.8%	-3 -1 +1 +2 +1 -1 +528 +29 +12
nter Claim ion-Restore Arms as I Party Claim s Claim rogatory-Not nanic's Lien Total porary Detention Order	CC PR CA TH CR IC ML	10 7 4 3 2 1 0 22,996 343	 ♥ ↓ ↓ ↓ ↓ 	-23.1% -20.0% +50.0%100.0% 2.4% +9.2%	-3 -1 +1 +2 +1 -1 +528 +29
nter Claim ion-Restore Arms as I Party Claim s Claim rogatory-Not nanic's Lien Total	CC PR CA TH CR IC ML	10 7 4 3 2 1 0 22,996	 ♥ ↓ ↓ ↓ ↓ 	-23.1% -20.0% +50.0% 100.0% 2.4%	-3 - -1 +1 +2 +1 -1 +528
nter Claim ion-Restore Arms as I Party Claim s Claim rogatory-Not nanic's Lien	CC PR CA TH CR IC	10 7 4 3 2 1 0	♥↓↓↓↓↓↓	-23.1% -20.0% +50.0%100.0%	-3 - -1 +1 +2 +1 -1
nter Claim ion-Restore Arms as I Party Claim s Claim rogatory-Not	CC PR CA TH CR IC	10 7 4 3 2 1	♥ ♥ ↓ ▲	-23.1% -20.0% +50.0%	-3 - -1 +1 +2 +1
nter Claim ion-Restore Arms as I Party Claim s Claim	CC PR CA TH CR	10 7 4 3	♥ ↔ ▼	-23.1% -20.0%	-3 - -1 +1 +2
nter Claim ion-Restore Arms as I Party Claim	CC PR CA TH	10 7 4 3	∀	-23.1% -20.0%	-3 - -1 +1
nter Claim ion-Restore Arms as	CC PR CA	10 7 4	\forall \leftrightarrow	-23.1% -20.0%	-3 - -1
nter Claim ion-Restore Arms	CC PR	10	▼	-23.1%	-3 -
	173	26	A	+36.8%	+/
nts Assertion	TA				
weight	ОС		A	+7.7%	+2
oundment	IM		▼	-27.9%	-17
l Forfeiture	BF		· ▼		-39
nue	DT		▼		-8
			-		-26
			*		+8
			•		+20 -87
					+15
					-68 +15
			•		-3 -68
					-322 -3
					-24
					-461
					-417 461
					+1,941
	WD		*		
	116	15 0/12		13 7%	+1,810
		00 1	\Leftrightarrow	1 / 0.0 /0	±30 -
					+38
					-19 -21
					+111 -19
					-700
					+262
		9,694	A		+2,139
					+259
	KL			4 70/	
		30 1		-10.070	+1
					-4
					+4
,	-		× ×		+189
					+140
	3.4	2.024	•		. 140
	l Forfeiture oundment weight	emeanor M ny F as CA v Cause SC Violation CV ricted Operators License RL Total ction I emeanor M Violation CV as CA ny F v Cause SC r O ricted Operators License RL Total Total ant in Debt WD ishment GA wful Detainer UD r OT ng Violation ZO minary Protective Order PP v Cause SC ective Order PP v Cause SC ective Order PO in License AL ract AJ rogatory IN on for Judgment MJ nue DT I Forfeiture BF oundment IM weight	M	emeanor M	emeanor M 2,824

^{*} Compared to same time period as previous year

^{**} Case Type Categories are defined in the 2017 Virginia Judicial Workload Assessment

The data reported reflect the case management system. The case types reported may not necessitate judicial involvement.

ChesapeakeDistrict: 1 FIPS: 550

January 2024 thru October 2024 Dispositions (Compared to January 2023 thru October 2023)

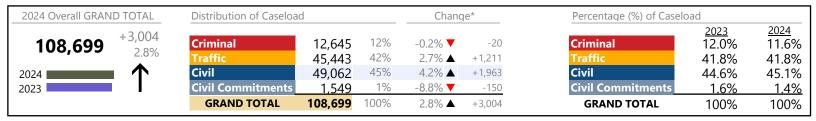
Category	Summary	Change	% Change	Absolute Change
Felony	2,312	▼	-3.7%	-90
Garnishment	7,436	A	-5.2%	-409
General Civil	9,835	▼	+24.0%	+1,903
Infraction/Civil Violation	10,628	A	+16.1%	+1,475
Involuntary Civil Commitments	21	A	+162.5%	+13
Landlord /Tenant	3,321	A	-12.0%	-454
Misdemeanor	7,019	A	+1.2%	+81
Other	3,534	A	+2.6%	+88
Protective Orders	658	A	+1.9%	+12
GRAND TOTAL	44,764	A	6.2%	+2,619

^{*} Compared to same time period as previous year

January 2024 thru October 2024 Dispositions (Compared to January 2023 thru October 2023)

Virginia Beach

District: 2 FIPS: 810



Dispositions by Division & Code

Division	Case Type Description	Code	Summary	Change	% Change	Absolute Change
	Misdemeanor	M	7,699	A	+1.8%	+136
	Felony	F	3,325	▼	-13.0%	-495
	Capias	CA	872	A	+38.2%	+241
	Civil Violation	CV	559	A	+24.2%	+109
	Show Cause	SC	190	▼ ▼	-5.5%	-11
	Total		12,645		-0.2%	-20
	Infraction	I	32,071	A	+2.7%	+844
	Misdemeanor	M	11,530	A	+3.3%	+366
	Capias	CA SC	1,030	A	+19.6% +21.9%	+169
	Show Cause Other	0	389	A	+21.9% -9.5%	+70 -33
	Civil Violation	CV	316	¥	-9.5% -65.8%	-33 -198
	Restricted Operators License	RL	103 4	· ·	-63.6%	-190
	Total	1/12	45,443	A	2.7%	+1,211
Civil	Garnishment	GA	18,466	A	+10.5%	+1,759
	Warrant in Debt	WD	14,500	_	+20.0%	+2,416
	Unlawful Detainer	UD	7,971		-20.6%	-2,066
	Motion for Judgment	MJ	1,859	▼	-3.5%	-67
	Abstract	AJ	1,150	A	+16.9%	+166
	Admin License	AL	988	▼	-16.1%	-189
	Other	OT	795	▼	-0.5%	-4
	Show Cause	SC	709	▼	-0.1%	-1
	Preliminary Protective Order	PP	600	A	+1.7%	+10
	Protective Order	PO	523	A	+4.0%	+20
	Interrogatory	IN	440	A	+14.0%	+54
	Bond Forfeiture	BF	426	A	+4.9%	+20
	Detinue	DT	340	▼	-23.6%	-105
	Impoundment	IM	91	▼	-29.5%	-38
	Tenants Assertion	TA	81	A	+5.2%	+4
	Counter Claim	CC	47	▼	-19.0%	-11
	Overweight	OC	43	<u> </u>	+30.3%	+10
	Capias	CA	13		-38.1%	-8
	Petition-Restore Arms	PR	11		-21.4%	-3
	Third Party Claim	TH	4	▼	-42.9%	-3
	Cross Claim	CR	2	↔		-
	Mechanic's Lien	ML RL	2	_	-50.0%	+2
	Restricted Operators License	BT	I	*	-50.0% -100.0%	
-	Petition to Require Blood Test Total	DI	0 49,062	<u> </u>	4.2%	-2 +1,963
G: :I	Mental Commitment	MC			-5.2%	-52
CIVII	Temporary Detention Order	TD	946 427	· ·	-18.4%	-96
	Other	OT	106		+30.9%	+25
	Emergency Custody Order	EC	69	-	-28.1%	-27
	Medical Emergency Temporary Detention Order	MT	1	↔	20.170	-
	Total		1,549	V	-8.8%	-150
	GRAND TOTAL		108,699	A	2.8%	+3,004

^{*} Compared to same time period as previous year

^{**} Case Type Categories are defined in the 2017 Virginia Judicial Workload Assessment

January 2024 thru October 2024 Dispositions (Compared to January 2023 thru October 2023)

Virginia Beach
District: 2 FIPS: 810

Dispositions by Major Case Category**				
Category	Summary	Change	% Change	Absolute Change
Felony	3,325	▼	-13.0%	-495
Garnishment	18,906	A	+10.6%	+1,813
General Civil	16,754	A	+15.4%	+2,242
Infraction/Civil Violation	33,092	▼	+2.3%	+732
Involuntary Civil Commitments	106	A	+30.9%	+25
Landlord /Tenant	8,052	▼	-20.4%	-2,062
Misdemeanor	19,234	▼	+2.6%	+494
Other	8,107	▼	+2.9%	+225
Protective Orders	1,123	A	+2.7%	+30
GRAND TOTAL	108,699	A	2.8%	+3,004


^{*} Compared to same time period as previous year

^{**} Case Type Categories are defined in the 2017 Virginia Judicial Workload Assessment

Portsmouth

January 2024 thru October 2024 Dispositions (Compared to January 2023 thru October 2023)

District: 3 FIPS: 740



Dispositions by Division & Code

	GRAND TOTAL		26,631	A	7.0%	+1,753
	Total		540	A	7.8%	+39
	Temporary Detention Order	TD	0	▼	-100.0%	-1
Commitments	Other	OT	28	Ţ	-12.5%	-4
Civil	M (10 '10 '1	MC	205	*	+34.9%	+53
C: 'I	Emergency Custody Order	EC	307	<u>_</u>	-2.8%	-9
	Total	AIVI	10,129	<u> </u>	-1.8%	-182
	Impoundment	IM	0	•	-100.0%	+ i -2
	Third Party Claim	TH	1	A	_	+1
	Petition-Restore Arms Overweight	OC PR	2	× A	-33.3%	- I + 1
	Capias	CA PR	6	*	-45.5%	-5 -1
	Bond Forfeiture	BF	9	<u> </u>	+12.5%	+1
	Tenants Assertion	TA	10	V	-37.5%	-6
	Counter Claim	CC	17	▼	-15.0%	-3
	Admin License	AL	21	▼	-22.2%	-6
	Detinue	DT	49	A	+206.3%	+33
	Motion for Judgment	MJ	57	▼	-80.2%	-231
	Interrogatory	IN	72	▼	-8.9%	- 7
	Show Cause	SC	86	▼	-19.6%	-21
	Abstract	AJ	89	▼	-24.6%	-29
	Protective Order	PO	188	▼	-6.5%	-13
	Preliminary Protective Order	PP	258	-	-10.1%	-29
	Other	OT	293	A	+168.8%	+184
	Garnishment	GA	3,296 2,270	Ť	-21.2%	-610
Civil	Unlawful Detainer	WD UD	3,404 3,296	•	+41.0% -11.5%	+985 -428
	Warrant in Debt	WD	3,404		+41.0%	+989
	Total		12,462		23.6%	+2,378
	Other	0	1	→	_	+1
	Restricted Operators License Felony	RL F	12	₩	-29.4%	_[
	Civil Violation	CV	130	<u> </u>	+12,900.0%	+129
	Show Cause	SC	150	V	-10.2%	-17
	Capias	CA	186	A	+22.4%	+34
Haine	Misdemeanor	M	1,358	A	+14.7%	+174
Traffic	Infraction	I	10,624	A	+24.1%	+2,062
	Total		3,500	▼	-12.1%	-482
	Civil Violation	CV	37	▼	-40.3%	-25
	Show Cause	SC	90	A	+73.1%	+38
	Capias	CA	353	▼	-5.9%	-22
Criminai	Felony	F	1,081	▼	-18.3%	-242
Criminal	Misdemeanor	M	1,939	▼	-10.6%	-231

Category	Summary	Change	% Change	Absolute Change
Felony	1,082	▼	-18.3%	-242
Garnishment	2,342	▼	-20.9%	-617

 $[\]ensuremath{^{*}}$ Compared to same time period as previous year

^{**} Case Type Categories are defined in the 2017 Virginia Judicial Workload Assessment

The data reported reflect the case management system. The case types reported may not necessitate judicial involvement.

CPSS - GCMS CASELOAD STATISTICS OF THE GENERAL DISTRICT COURTS
January 2024 thru October 2024 Dispositions (Compared to January 2023 thru October 2023)

Port	smouth
District: 3	FIDS: 7/0

GRAND TOTAL	26,631	A	7.0%	+1,753
Protective Orders	446	▼	-8.6%	-42
Other	1,808	A	+12.4%	+199
Misdemeanor	3,309	▼	-1.8%	-62
Landlord /Tenant	3,306	▼	-11.6%	-434
Involuntary Civil Commitments	28	▼	-12.5%	-4
Infraction/Civil Violation	10,793	A	+25.1%	+2,168
General Civil	3,517	A	+28.8%	+787


^{*} Compared to same time period as previous year

^{**} Case Type Categories are defined in the 2017 Virginia Judicial Workload Assessment

Norfolk

January 2024 thru October 2024 Dispositions (Compared to January 2023 thru October 2023)

District: 4 FIPS: 710



Dispositions by Division & Code

Division	Case Type Description	Code	Summary	Change	% Change	Absolute Change
Criminal	Misdemeanor	M	5,774	A	+5.6%	+308
Cililina	Felony	F	2,387	▼	+10.3%	+222
	Show Cause	SC	349	A	+21.6%	+62
	Capias	CA	199	▼	+6.4%	+12
	Civil Violation	CV	96	▼	-12.7%	-14
	Total		8,805	A	7.2%	+590
Traffic	Infraction	I	31,107	A	+77.4%	+13,575
Traine	Misdemeanor	M	3,952	A	+24.4%	+776
	Other	0	190	▼	-14.8%	-33
	Show Cause	SC	178	A	+42.4%	+53
	Felony	F	93	<u> </u>	+20.8%	+16
	Restricted Operators License	RL	26		-43.5%	-20
	Capias	CA	17	▼	-10.5%	-2
	Civil Violation	CV	1			-
	Total		35,564		67.8%	+14,365
Civil	Garnishment	GA	10,866	▼	-31.7%	-5,037
0.01	Warrant in Debt	WD	8,984	▼	+13.2%	+1,046
	Unlawful Detainer	UD	7,318	▼	-13.8%	-1,175
	Other	ОТ	1,550	▼	-2.4%	-38
	Preliminary Protective Order	PP	826	A	+1.3%	+11
	Protective Order	PO	715	<u> </u>	+10.5%	+68
	Abstract	AJ	561		-20.3%	-143
	Show Cause	SC	433		-34.8%	-231
	Bond Forfeiture	BF	238	V	-15.6%	-44
	Admin License	AL	198	A	+22.2%	+36
	Interrogatory Motion for Judgment	IN MJ	185	▼	+30.3%	+43 -32
	Motion for Judgment Detinue	DT	177	<u> </u>	-17.9%	-35 -35
	Tenants Assertion	TA	161 101		+27.8%	-55 +22
	Counter Claim	CC	35	A	+16.7%	+5
	Impoundment	IM	14	A	+55.6%	+5
	Third Party Claim	TH	9	~	+50.0%	+3
	Capias	CA	2		-60.0%	-3
	Overweight	OC	1	. ·	-50.0%	-1
	Petition-Restore Arms	PR	1	▼	-66.7%	-2
	Detinue Seizure	DZ	Ö	▼	-100.0%	-1
	Interrogatory-Not	IC	Õ	V	-100.0%	-1
	Restricted Operators License	RL	0	▼	-100.0%	-2
	Total		32,375	▼	-14.5%	-5,506
Civil	Emergency Custody Order	EC	220	A	+25.0%	+44
	Mantal Camanitus ant	MC	217	<u></u>	-19.9%	-54
ommitments	Temporary Detention Order	TD	83	A	+97.6%	+41
	Petition	PT	32	▼	-54.3%	-38
	Other	ОТ	28	▼	-53.3%	-32
	Medical Emergency Custody Order	ME	1	A	-	+1
	Medical Emergency Temporary Detention Order	MT	0	▼	-100.0%	-7
	Total		581	▼	-7.2%	-45
	GRAND TOTAL		77,325		13.8%	+9,404

^{*} Compared to same time period as previous year

^{**} Case Type Categories are defined in the 2017 Virginia Judicial Workload Assessment

January 2024 thru October 2024 Dispositions (Compared to January 2023 thru October 2023)

Norfolk
District: 4 FIPS: 710

Dispositions by Major Case Category**				
Category	Summary	Change	% Change	Absolute Change
Felony	2,480	▼	+10.6%	+238
Garnishment	11,051	▼	-31.1%	-4,994
General Civil	9,460	▼	+10.6%	+903
Infraction/Civil Violation	31,395	▼	+75.7%	+13,527
Involuntary Civil Commitments	60	▼	-53.8%	-70
Landlord /Tenant	7,419	A	-13.5%	-1,153
Misdemeanor	9,752	A	+12.2%	+1,062
Other	4,167	<u> </u>	-4.3%	-188
Protective Orders	1,541	A	+5.4%	+79
GRAND TOTAL	77.325	<u> </u>	13.8%	+9.404

^{*} Compared to same time period as previous year

Franklin CityDistrict: 5 FIPS: 620

January 2024 thru October 2024 Dispositions (Compared to January 2023 thru October 2023)

2024 Overall GRANI	D TOTAL	Distribution of Caseload			Chang	e*	Percentage (%) of Caselo	ad	
3,511	+869 32.9%	Criminal Traffic	797 1,867	23% 53%	31.7% ▲ 54.9% ▲	+192 +662	Criminal Traffic	<u>2023</u> 22.9% 45.6%	2024 22.7% 53.2%
2024	\uparrow	Civil Civil Commitments	791 56	23%	0.0% ← 36.6% △	0 +15	Civil Civil Commitments	29.9% 1.6%	22.5% 1.6%
2023	-	GRAND TOTAL	3,511	100%	32.9% ▲	+869	GRAND TOTAL	100%	100%

Dispositions by Division & Code

Division	Case Type Description	Code	Summary	Change	% Change	Absolute Change
Criminal	Misdemeanor	M	441	A	+33.6%	+111
	Felony	F	169	A	+35.2%	+44
	Capias	CA	136	A	+40.2%	+39
	Show Cause	SC	28	▼	-34.9%	-15
	Civil Violation	CV	23	A	+130.0%	+13
	Total		797	A	31.7%	+192
Traffic	Infraction	I	1,409	A	+61.8%	+538
Hailic	Misdemeanor	M	441	A	+33.2%	+11(
	Capias	CA	12	A	+500.0%	+10
	Civil Violation	CV	5	A	-	+5
	Show Cause	SC	0	▼	-100.0%	-1
	Total		1,867	A	54.9%	+662
Civil	Garnishment	GA	217	▼	-15.9%	-41
CIVII	Warrant in Debt	WD	209	A	+25.1%	+42
	Unlawful Detainer	UD	175	A	+4.2%	+ 7
	Other	OT	70	A	-16.7%	-14
	Detinue	DT	38	▼	-13.6%	-6
	Preliminary Protective Order	PP	24	A	+26.3%	+5
	Motion for Judgment	MJ	18	A	-	+18
	Protective Order	PO	13	A	+8.3%	+1
	Admin License	AL	9	▼	-30.8%	-2
	Abstract	AJ	6	▼	-25.0%	-2
	Show Cause	SC	6	▼	-25.0%	-2
	Bond Forfeiture	BF	2	▼	-71.4%	-5
	Impoundment	IM	2	A	-	+2
	Third Party Claim	TH	2	A	-	+2
	Interrogatory	IN	0	▼	-100.0%	-2
	Tenants Assertion	TA	0	▼	-100.0%	-1
	Total		791		0.0%	0
Civil	Emergency Custody Order	EC	28	A	+47.4%	+9
ommitments	Temporary Detention Order	TD	28	A	+75.0%	+12
—————	Mental Commitment	MC	0	▼	-100.0%	-6
	Total		56	A	36.6%	+15
	GRAND TOTAL		3,511	A	32.9%	+869

Dispositions by Major Case Category**

Category	Summary	Change	% Change	Absolute Change
Felony	169	A	+35.2%	+44
Garnishment	217	▼	-16.5%	-43
General Civil	267	A	+26.5%	+56
Infraction/Civil Violation	1,437	A	+63.1%	+556
Landlord /Tenant	175	▼	+3.6%	+6
Misdemeanor	882	A	+33.4%	+221
Other	327	A	+7.6%	+23
Protective Orders	37	A	+19.4%	+6

^{*} Compared to same time period as previous year

^{**} Case Type Categories are defined in the 2017 Virginia Judicial Workload Assessment

GRAND TOTAL

January 2024 thru October 2024 Dispositions (Compared to January 2023 thru October 2023)

Franklin City
District: 5 FIPS: 620

+869

32.9%

3,511

Isle of Wight
District: 5 FIPS: 093

January 2024 thru October 2024 Dispositions (Compared to January 2023 thru October 2023)

2024 Overall GRAND TOTAL Distribution of Caseload Change* Percentage (%) of Caseload 2023 8.1% 2024 +1,385 10% +243 Criminal 9.5% Criminal 895 37.3% ▲ 17.3% 70% 69.6% 6,541 16.6% ▲ +930 70.1% Civil Civil 1,896 20% 11.1% ▲ +190 21.3% 20.2% **Civil Commitments** 1% 2023 57.9% ▲ +22 **Civil Commitments** 0.5% 0.6% 60 **GRAND TOTAL** 9,392 100% +1,385 17.3% ▲ **GRAND TOTAL** 100% 100%

Dispositions by Division & Code

Division	Case Type Description	Code	Summary	Change	% Change	Absolute Change
Criminal	Misdemeanor	M	528	A	+29.7%	+121
Criminai	Felony	F	253	A	+58.1%	+93
	Capias	CA	63	A	+90.9%	+30
	Show Cause	SC	29	A	+3.6%	+1
	Civil Violation	CV	22	▼	-8.3%	-2
	Total		895	A	37.3%	+243
Traffic	Infraction	I	4,755	A	+12.3%	+519
Hailic	Misdemeanor	M	1,516	A	+34.8%	+391
	Capias	CA	228	A	+7.5%	+16
	Show Cause	SC	29	▼	-9.4%	-3
	Felony	F	12	A	+500.0%	+10
	Civil Violation	CV	1_	▼	-75.0%	-3
	Total		6,541	A	16.6%	+930
Civil	Warrant in Debt	WD	749	A	+42.4%	+223
CIVII	Garnishment	GA	470	A	+0.9%	+4
	Unlawful Detainer	UD	425	▼	-19.4%	-102
	Admin License	AL	57	A	+1.8%	+1
	Other	ОТ	50	A	+38.9%	+14
	Preliminary Protective Order	PP	32	A	+166.7%	+20
	Protective Order	PO	30	A	+150.0%	+18
	Abstract	AJ	18	A	+38.5%	+5
	Impoundment	IM	14	A	+27.3%	+3
	Show Cause	SC	14	A	+100.0%	+7
	Detinue	DT	13	▼	-23.5%	-4
	Interrogatory	IN	9	▼	-35.7%	-5
	Motion for Judgment	MJ	7	A	+600.0%	+6
	Bond Forfeiture	BF	4	A	+100.0%	+2
	Capias	CA	1	▼	-50.0%	-1
	Interrogatory-Not	IC	1	A	-	+1
	Overweight	OC	1	\leftrightarrow		-
	Petition-Restore Arms	PR	1	A	-	+1
	Counter Claim	CC	0	▼	-100.0%	-1
	Tenants Assertion	TA	0	▼	-100.0%	-2
	Total		1,896	A	11.1%	+190
Civil	Temporary Detention Order	TD	45	A	+40.6%	+13
Commitments	Emergency Custody Order	EC	15_		+150.0%	+9
	Total		60	A	57.9%	+22
	GRAND TOTAL		9,392	A	17.3%	+1,385

Dispositions by Major Case Category**

Category	Summary	Change	% Change	Absolute Change
Felony	265	A	+63.6%	+103
Garnishment	479	▼	-0.2%	-1
General Civil	779	A	+41.9%	+230
Infraction/Civil Violation	4,779	▼	+12.1%	+514
Landlord /Tenant	425	▼	-19.7%	-104
Misdemeanor	2,044	A	+33.4%	+512

^{*} Compared to same time period as previous year

^{**} Case Type Categories are defined in the 2017 Virginia Judicial Workload Assessment


January 2024 thru October 2024 Dispositions (Compared to January 2023 thru October 2023)

Isle of WightDistrict: 5 FIPS: 093

Other	559	A	+20.0%	+93
Protective Orders	62	A	+158.3%	+38
GRAND TOTAL	9,392	A	17.3%	+1,385

SouthamptonDistrict: 5 FIPS: 175

January 2024 thru October 2024 Dispositions (Compared to January 2023 thru October 2023)



Dispositions by Division & Code

Division	Case Type Description	Code	6	Classic	0/ 61	Alexal to Chance
			Summary	Change	% Change	Absolute Change
Criminal	Misdemeanor	M	256		-17.4%	-54
	Felony	F	95	<u> </u>	-20.2%	-24
	Capias	CA CV	22	Y	-45.0%	-18
	Civil Violation		13		+18.2%	+2
	Show Cause	SC	13	▼	-51.9%	-14
	Total		399	<u>·</u>	-21.3%	-108
Traffic	Infraction	I	7,359	▼	-11.1%	-921
	Misdemeanor	M	1,070	V	-2.9%	-32
	Capias	CA	214		+7.5%	+15
	Show Cause	SC	29	▼	-32.6%	-14
	Felony	F	4	\Leftrightarrow		-
	Civil Violation	CV	0		-100.0%	-9
	Restricted Operators License	RL	0	<u> </u>	-100.0%	-2
	Total		8,676	▼	-10.0%	-963
Civil	Warrant in Debt	WD	338	A	+26.6%	+71
CIVII	Garnishment	GA	247	▼	-2.0%	-5
	Unlawful Detainer	UD	138	A	+1.5%	+2
	Other	OT	67	A	+4.7%	+3
	Preliminary Protective Order	PP	28	▼	-3.4%	-1
	Admin License	AL	19	A	+171.4%	+12
	Protective Order	PO	15	▼	-37.5%	-9
	Impoundment	IM	7	A	+250.0%	+5
	Detinue	DT	4	▼	-50.0%	-4
	Show Cause	SC	4	A	+100.0%	+2
	Abstract	AJ	3	▼	-57.1%	-4
	Interrogatory	IN	3	▼	-50.0%	-3
	Bond Forfeiture	BF	2	\leftrightarrow		-
	Overweight	OC	2	A	-	+2
	Motion for Judgment	MJ	1	▼	-66.7%	-2
	Petition-Restore Arms	PR	1	\Leftrightarrow		-
	Tenants Assertion	TA	1		_	+1
	Total		880	A	8.6%	+70
Civil	Temporary Detention Order	TD	18	▼	-18.2%	-4
Commitments	Emergency Custody Order	EC	10	▼	-33.3%	-5
Communents	Total		28	▼	-24.3%	-9
	GRAND TOTAL		9,983	▼	-9.2%	-1,010

Category	Summary	Change	% Change	Absolute Change
Felony	99	▼	-19.5%	-24
Garnishment	250	▼	-3.1%	-8
General Civil	349	▼	+23.8%	+67
Infraction/Civil Violation	7,374	A	-11.2%	-926
Landlord /Tenant	139	A	+2.2%	+3
Misdemeanor	1,326	▼	-6.2%	-88
Other	403	A	-5.6%	-24

^{*} Compared to same time period as previous year

 $^{^{\}star\star}$ Case Type Categories are defined in the 2017 Virginia Judicial Workload Assessment

The data reported reflect the case management system. The case types reported may not necessitate judicial involvement.

District: 5 FIPS: 175

Southampton

January 2024 thru October 2024 Dispositions (Compared to January 2023 thru October 2023)

-18.9% -10

GRAND TOTAL

Protective Orders

9,983

43

▼ -9.2%

1,01

^{*} Compared to same time period as previous year

GRAND TOTAL

January 2024 thru October 2024 Dispositions (Compared to January 2023 thru October 2023)

Suffolk
District: 5 FIPS: 800

100%

100%

2024 Overall GRAND TOTAL Distribution of Caseload Change* Percentage (%) of Caseload 2024 2023 +783 15.9% 16% -361 Criminal 2,898 -11.1% **▼** Criminal 18.6% 18,267 4.5% 37% 36.8% 6,724 7.4% ▲ +464 35.8% Civil Civil 8,179 45% 9.2% ▲ +687 42.9% 44.8% **Civil Commitments** 3% -1.5% **T Civil Commitments** 2.7% 2.6% 2023 <u>466</u> -7

4.5% ▲

+783

GRAND TOTAL

100%

18,267

Dispositions by Division & Code

Division	Case Type Description	Code	Summary	Change	% Change	Absolute Change
Criminal	Misdemeanor	M	1,796	▼	-7.7%	-149
Criminal	Felony	F	764	▼	-17.8%	-165
	Capias	CA	197	▼	-6.2%	-13
	Show Cause	SC	86	▼	-21.8%	-24
	Civil Violation	CV	55	▼	-15.4%	-10
	Total		2,898	▼	-11.1%	-361
Traffic	Infraction	I	3,697	▼	-4.8%	-186
Haine	Misdemeanor	M	1,687	▼	-7.8%	-142
	Civil Violation	CV	1,060	A	+386.2%	+842
	Capias	CA	207	▼	-13.0%	-31
	Show Cause	SC	61	▼	-28.2%	-24
	Felony	F	12		+71.4%	+5
	Total		6,724	A	7.4%	+464
Civil	Warrant in Debt	WD	3,337	A	+28.1%	+733
CIVII	Garnishment	GA	2,295	A	+1.6%	+36
	Unlawful Detainer	UD	1,312	A	+4.2%	+53
	Other	OT	326	A	+14.8%	+42
	Preliminary Protective Order	PP	142	▼	-12.9%	-21
	Zoning Violation	ZO	112	▼	-11.1%	-14
	Detinue	DT	95	▼	-49.5%	-93
	Protective Order	PO	93	▼	-3.1%	-3
	Overweight	OC	87	A	+35.9%	+23
	Show Cause	SC	86	▼	-14.9%	-15
	Admin License	AL	85	A	+16.4%	+12
	Abstract	AJ	76	▼	-44.1%	-60
	Motor Carrier	MC	46	A	+9.5%	+4
	Motion for Judgment	MJ	38	A	+40.7%	+11
	Interrogatory	IN	31	▼	-29.5%	-13
	Tenants Assertion	TA	14	A	+250.0%	+10
	Capias	CA	2	▼	-60.0%	-3
	Counter Claim	CC	2	▼	-75.0%	-6
	Bond Forfeiture	BF	0	▼	-100.0%	-6
	Petition-Restore Arms	PR	0	▼	-100.0%	-2
	Third Party Claim	TH	0		-100.0%	-1
	Total		8,179	A	9.2%	+687
Civil	Temporary Detention Order	TD	190	▼	-13.6%	-30
Commitments	Emergency Custody Order	EC	148	A	+14.7%	+19
Committeetts	Mental Commitment	MC	121	A	+2.5%	+3
	Medical Emergency Temporary Detention Order	MT	4	A	+33.3%	+1
	Medical Emergency Custody Order	ME	3	\leftrightarrow		
	Total		466	▼	-1.5%	-7
	GRAND TOTAL		18,267	A	4.5%	+783

Dispositions by Major Case Category**

Category	Summary	Change	% Change	Absolute Change
Felony	776	A	-17.1%	-160
Garnishment	2,326	▼	+1.0%	+23

 $[\]ensuremath{^{*}}$ Compared to same time period as previous year

^{**} Case Type Categories are defined in the 2017 Virginia Judicial Workload Assessment

CDCC	CCNIC CACELOAD	CTATICTICS OF T		DISTRICT COURTS
LP33 -	GUIVIN CANFI CALL	STATISTICS OF	I MF (3FNFKAI	DISTRICT COURTS

January 2024 thru October 2024 Dispositions (Compared to January 2023 thru October 2023)

	Suffolk
District: 5	FIPS: 800


General Civil	3,522	▼	+23.1%	+662
Infraction/Civil Violation	4,945	A	+15.8%	+673
Landlord /Tenant	1,326	A	+5.0%	+63
Misdemeanor	3,595	▼	-7.8%	-305
Other	1,542	▼	-8.8%	-149
Protective Orders	235	▼	-9.3%	-24
GRAND TOTAL	18,267	A	4.5%	+783

11/15/2024 10:50:59AM

Brunswick

January 2024 thru October 2024 Dispositions (Compared to January 2023 thru October 2023)

District: 6 FIPS: 025



Dispositions by Division & Code

Division	Case Type Description	Code	Summary	Change	% Change	Absolute Change
Cuiroinal	Misdemeanor	M	330	A	+18.7%	+52
Criminal	Felony	F	119	A	+43.4%	+36
	Capias	CA	23	\leftrightarrow		-
	Show Cause	SC	22	A	+22.2%	+4
	Civil Violation	CV	11	A	+10.0%	+1
	Total		505	A .	22.6%	+93
Traffic	Infraction	I	18,666	A	+14.6%	+2,378
Hallic	Misdemeanor	M	4,765	A	+10.9%	+469
	Felony	F	21	A	+320.0%	+16
	Capias	CA	16	▼	-30.4%	-7
	Civil Violation	CV	4	\leftrightarrow		-
	Restricted Operators License	RL	3	A	-	+3
	Show Cause	SC	0	▼	-100.0%	-3
	Total		23,475	A	13.9%	+2,856
Civil	Warrant in Debt	WD	304	A	+22.6%	+56
CIVII	Garnishment	GA	229	A	+4.6%	+10
	Unlawful Detainer	UD	100	A	+40.8%	+29
	Admin License	AL	24	A	+60.0%	+9
	Other	OT	20	A	-28.6%	-8
	Overweight	OC	16	▼	-20.0%	-4
	Motor Carrier	MC	14	A	+75.0%	+6
	Preliminary Protective Order	PP	12	A	+9.1%	+1
	Impoundment	IM	6	A	+500.0%	+5
	Motion for Judgment	MJ	6	A	+100.0%	+3
	Bond Forfeiture	BF	3	▼	-70.0%	-7
	Detinue	DT	3	▼	-25.0%	-1
	Interrogatory	IN	3	A	+50.0%	+1
	Protective Order	PO	3	▼	-50.0%	-3
	Show Cause	SC	2	A	-	+2
	Tenants Assertion	TA	1	\leftrightarrow		-
	Abstract	AJ	0	▼	-100.0%	-2
	Petition-Restore Arms	PR	0		-100.0%	-1
	Total		746	A	14.8%	+96
Civil	Temporary Detention Order	TD	21	▼	-12.5%	-3
Commitments	Emergency Custody Order	EC	7	▼	-22.2%	-2
	Mental Commitment	MC	1	▼	-50.0%	-1
	Total		29	▼	-17.1%	-6
	GRAND TOTAL		24,755	A	14.0%	+3,039

Category	Summary	Change	% Change	Absolute Change
Felony	140	A	+59.1%	+52
Garnishment	232	A	+5.0%	+11
General Civil	319	A	+22.7%	+59
Infraction/Civil Violation	18,711	A	+14.6%	+2,381
Landlord /Tenant	101	A	+40.3%	+29
Misdemeanor	5,098	A	+11.5%	+524

^{*} Compared to same time period as previous year

^{**} Case Type Categories are defined in the 2017 Virginia Judicial Workload Assessment

The data reported reflect the case management system. The case types reported may not necessitate judicial involvement.

CPSS - GCMS CASELOAD STATISTICS OF THE GENERAL DISTRICT COURTS
January 2024 thru October 2024 Dispositions (Compared to January 2023 thru October 2023)

Brunswick District: 6 FIPS: 025

GRAND TOTAL	24,755	A	14.0%	+3,039
Protective Orders	15	▼	-11.8%	-2
Other	139	_	-9.7%	-15

Emporia

January 2024 thru October 2024 Dispositions (Compared to January 2023 thru October 2023)

District: 6 FIPS: 595

2024 Overall GRAND	TOTAL	Distribution of Caseload			Change*		Percentage (%) of Caseload		
7,283	+9 0.1%	Criminal Traffic	495 5,687	7% 78%	16.5% ▲ -4.4% ▼	+70 -262	Criminal Traffic	2023 5.8% 81.8%	2024 6.8% 78.1%
2024	个	Civil	1,085	15%	23.9% ▲	+209	Civil	12.0%	14.9%
2023		Civil Commitments	16	0%	-33.3% ▼	-8	Civil Commitments	0.3%	0.2%
		GRAND TOTAL	7,283	100%	0.1% ▲	+9	GRAND TOTAL	100%	100%

Dispositions by Division & Code

Division	Case Type Description	Code	Summary	Change	% Change	Absolute Change
Criminal	Misdemeanor	M	268	A	+25.2%	+54
Criminal	Felony	F	101	▼	-1.0%	-1
	Capias	CA	74	▼	-2.6%	-2
	Show Cause	SC	37	A	+94.7%	+18
	Civil Violation	CV	15	A	+7.1%	+1
	Total		495	A	16.5%	+70
Traffic	Infraction	I	4,762	▼	-0.7%	-32
Hanne	Misdemeanor	M	895	▼	-20.8%	-235
	Capias	CA	18	A	+63.6%	+7
	Show Cause	SC	5	▼	-16.7%	-1
	Felony	F	4	▼	-42.9%	-3
	Other	0	3		+200.0%	+2
	Total		5,687	▼	-4.4%	-262
Civil	Interrogatory	IN	343	A	+23.4%	+65
CIVII	Warrant in Debt	WD	272	A	+29.5%	+62
	Garnishment	GA	196	A	+18.1%	+30
	Detinue	DT	162	A	+86.2%	+75
	Unlawful Detainer	UD	63	▼	-32.3%	-30
	Other	OT	16	\leftrightarrow		-
	Preliminary Protective Order	PP	12	A	+200.0%	+8
	Protective Order	PO	7	A	-	+7
	Show Cause	SC	5	▼	-50.0%	-5
	Bond Forfeiture	BF	3	▼	-25.0%	-1
	Admin License	AL	2	▼	-66.7%	-4
	Capias	CA	1	A	-	+1
	Impoundment	IM	1	▼	-50.0%	-1
	Motion for Judgment	MJ	1	A	-	+1
	Tenants Assertion	TA	1		_	+1
	Total		1,085	A	23.9%	+209
Civil	Temporary Detention Order	TD	12	▼	-33.3%	-6
Commitments	Emergency Custody Order	EC	4	▼	-20.0%	-1
	Mental Commitment	MC	0	▼	-100.0%	-1
	Total		16	▼	-33.3%	-8
	GRAND TOTAL		7,283	A	0.1%	+9

Category	Summary	Change	% Change	Absolute Change
Felony	105	▼	-3.7%	-4
Garnishment	539	A	+21.4%	+95
General Civil	438	A	+46.0%	+138
Infraction/Civil Violation	4,780	A	-0.6%	-29
Landlord /Tenant	64	A	-31.2%	-29
Misdemeanor	1,163	A	-13.5%	-181
Other	175	A	+2.3%	+4
Protective Orders	19	A	+375.0%	+15

 $[\]ensuremath{^{*}}$ Compared to same time period as previous year

^{**} Case Type Categories are defined in the 2017 Virginia Judicial Workload Assessment

The data reported reflect the case management system. The case types reported may not necessitate judicial involvement.

January 2024 thru October 2024 Dispositions (Compared to January 2023 thru October 2023)

EmporiaDistrict: 6 FIPS: 595

GRAND TOTAL 7,283 ▲ 0.1% +9

GreensvilleDistrict: 6 FIPS: 081

January 2024 thru October 2024 Dispositions (Compared to January 2023 thru October 2023)

2024 Overall GRAND	TOTAL	Distribution of Caseload	d		Change* Percentage (%)		Percentage (%) of Casel	Caseload	
13,864	+506	Criminal	284	2%	-16.0% ▼	-54	Criminal	2023 2.5%	2024 2.0%
2024	• 1	Traffic Civil	12,459	90%	4.5% ▲ 1.9% ▲	+531	Traffic Civil	89.3% 7.7%	89.9% 7.6%
2023		GRAND TOTAL	13,864	1%	14.5% ▲ 3.8% ▲	+9	Civil Commitments GRAND TOTAL	<u>0.5%</u> 100%	<u>0.5%</u> 100%

Dispositions by Division & Code

Division	Case Type Description	Code	Summary	Change	% Change	Absolute Change
Criminal	Misdemeanor	M	128	▼	-5.9%	-8
Criminai	Felony	F	93	▼	-30.1%	-40
	Capias	CA	36	▼	-14.3%	-6
	Show Cause	SC	19	\Leftrightarrow		_
	Civil Violation	CV	8	\leftrightarrow		-
	Total		284	▼	-16.0%	-54
Traffic	Infraction	I	8,336	A	+4.6%	+369
Harric	Misdemeanor	M	4,057	A	+3.3%	+128
	Capias	CA	49	A	+122.7%	+27
	Felony	F	6	▼	-14.3%	-1
	Show Cause	SC	6	A	+200.0%	+4
	Other	0	5	A	-	+5
	Civil Violation	CV	0	▼	-100.0%	-1
	Total		12,459	A	4.5%	+531
Civil	Interrogatory	IN	563	A	+3.3%	+18
Civii	Warrant in Debt	WD	234	A	+23.2%	+44
	Garnishment	GA	131	▼	-21.1%	-35
	Unlawful Detainer	UD	61	▼	-14.1%	-10
	Other	OT	20	A	-16.7%	-4
	Show Cause	SC	10	\leftrightarrow		-
	Preliminary Protective Order	PP	9	▼	-10.0%	-1
	Bond Forfeiture	BF	5	A	+150.0%	+3
	Detinue	DT	4	A	+300.0%	+3
	Protective Order	PO	4	A	+33.3%	+1
	Admin License	AL	3	A	+50.0%	+1
	Tenants Assertion	TA	3	A	-	+3
	Impoundment	IM	1	\leftrightarrow		-
	Motion for Judgment	MJ	1	▼	-50.0%	-1
	Overweight	OC	1	▼	-50.0%	-1
	Capias	CA	0		-100.0%	-1
	Total		1,050	A	1.9%	+20
Civil	Temporary Detention Order	TD	27	A	+28.6%	+6
Commitments	Emergency Custody Order	EC	22	A	+57.1%	+8
——	Mental Commitment	MC	22	▼	-18.5%	-5
	Total		71	A	14.5%	+9

Category	Summary	Change	% Change	Absolute Change
Felony	99	▼	-29.3%	-41
Garnishment	694	▼	-2.4%	-17
General Civil	242	A	+25.4%	+49
Infraction/Civil Violation	8,350	A	+4.7%	+372
Landlord /Tenant	64	A	-9.9%	-7
Misdemeanor	4,185	▼	+3.0%	+120
Other	217	A	+16.0%	+30

 $[\]ensuremath{^{*}}$ Compared to same time period as previous year

^{**} Case Type Categories are defined in the 2017 Virginia Judicial Workload Assessment

The data reported reflect the case management system. The case types reported may not necessitate judicial involvement.

January 2024 thru October 2024 Dispositions (Compared to January 2023 thru October 2023)

GreensvilleDistrict: 6 FIPS: 081

 Protective Orders
 13
 ▲
 0

 GRAND TOTAL
 13,864
 ▲
 3.8%
 +506

Hopewell

January 2024 thru October 2024 Dispositions (Compared to January 2023 thru October 2023)

District: 6 FIPS: 670

2024 Overall GRAND TOTAL	Distribution of Caseload	d		Chang	je*	Percentage (%) of Caselo	oad	
13,388 -1,007 -7.0%	Criminal	1,237	9%	11.1% 🛦	+124	Criminal	2023 7.7%	2024 9.2%
-7.076	Traffic	8,699	65%	-15.1% ▼	-1,544	Traffic	71.2%	65.0%
2024	Civil	2,944	22%	15.4% ▲	+393	Civil	17.7%	22.0%
2023	Civil Commitments	508	4%	4.1% ▲	+20	Civil Commitments	3.4%	3.8%
	GRAND TOTAL	13,388	100%	-7.0% ▼	-1,007	GRAND TOTAL	100%	100%

Dispositions by Division & Code

Division	Case Type Description	Code	Summary	Change	% Change	Absolute Change
Criminal	Misdemeanor	M	630	A	+21.9%	+113
Criminal	Felony	F	408	A	+4.1%	+16
	Capias	CA	147	▼	-1.3%	-2
	Show Cause	SC	46	A	+21.1%	+8
	Civil Violation	CV	5	▼	-70.6%	-12
	Motion	MO	1	A	-	+1
	Total		1,237	A	11.1%	+124
Traffic	Infraction	I	6,906	▼	-14.6%	-1,176
Hailic	Misdemeanor	M	1,655	▼	-16.4%	-324
	Capias	CA	97	▼	-18.5%	-22
	Show Cause	SC	25	▼	-49.0%	-24
	Felony	F	16	A	+23.1%	+3
	Civil Violation	CV	0	▼	-100.0%	-1
	Total		8,699	▼	-15.1%	-1,544
Civil	Warrant in Debt	WD	1,061	A	+57.4%	+387
CIVII	Garnishment	GA	809	▼	-7.8%	-68
	Unlawful Detainer	UD	758	A	+5.0%	+36
	Preliminary Protective Order	PP	77	A	+26.2%	+16
	Other	OT	72	A	+56.5%	+26
	Protective Order	PO	40	A	+37.9%	+11
	Show Cause	SC	35	▼	-12.5%	-5
	Motion for Judgment	MJ	19	\leftrightarrow		-
	Abstract	AJ	18	A	+80.0%	+8
	Detinue	DT	16	▼	-44.8%	-13
	Admin License	AL	11	▼	-42.1%	-8
	Interrogatory	IN	7	A	+16.7%	+1
	Tenants Assertion	TA	5	A	+25.0%	+1
	Bond Forfeiture	BF	4	\leftrightarrow		-
	Impoundment	IM	4	A	-	+4
	Petition-Restore Arms	PR	4	\leftrightarrow		-
	Capias	CA	1	▼	-50.0%	-1
	Counter Claim	CC	1	\leftrightarrow		-
	Cross Claim	CR	1	A	-	+1
	Interrogatory-Not	IC	1	▼	-66.7%	-2
	Restricted Operators License	RL	0		-100.0%	-1
	Total		2,944		15.4%	+393
Civil	Mental Commitment	MC	277	▼	-8.6%	-26
Commitments	Emergency Custody Order	EC	118	A	+78.8%	+52
	Temporary Detention Order	TD	69	▼	-5.5%	-4
	Other	ОТ	42	\leftrightarrow		-
	Medical Emergency Temporary Detention Order	MT	2	▼	-33.3%	-1
	Medical Emergency Custody Order	ME	0	▼	-100.0%	-1
	Total		508	A	4.1%	+20
	GRAND TOTAL		13,388	▼	-7.0%	-1,007

^{*} Compared to same time period as previous year

^{**} Case Type Categories are defined in the 2017 Virginia Judicial Workload Assessment

January 2024 thru October 2024 Dispositions (Compared to January 2023 thru October 2023)

Hopewell District: 6 FIPS: 670


Dispositions by Major Case Category**				
Category	Summary	Change	% Change	Absolute Change
Felony	424	A	+4.7%	+19
Garnishment	816	A	-7.6%	-67
General Civil	1,104	A	+52.1%	+378
Infraction/Civil Violation	6,911	▼	-14.7%	-1,189
Involuntary Civil Commitments	42	\leftrightarrow		0
Landlord /Tenant	763	A	+5.1%	+37
Misdemeanor	2,285	▼	-8.5%	-212
Other	926			0
Protective Orders	117	A	+30.0%	+27
GRAND TOTAL	13,388	▼	-7.0%	-1,007

^{*} Compared to same time period as previous year

^{**} Case Type Categories are defined in the 2017 Virginia Judicial Workload Assessment

January 2024 thru October 2024 Dispositions (Compared to January 2023 thru October 2023)

Prince GeorgeDistrict: 6 FIPS: 149



Dispositions by Division & Code

Division	Case Type Description	Code	Summary	Change	% Change	Absolute Change
Cuincinal	Misdemeanor	M	624	A	+13.2%	+73
Criminal	Felony	F	339	<u></u>	-7.6%	-28
	Capias	CA	124	▼	-12.7%	-18
	Show Cause	SC	52	A	+23.8%	+10
	Civil Violation	CV	42	A	+133.3%	+24
	Restricted Operators License	RL	4	A	+300.0%	+3
	Total	-	1,185	A	5.7%	+64
Traffic	Infraction	I	7,543	A	+37.5%	+2,056
Hallic	Misdemeanor	M	1,566	A	+25.6%	+319
	Capias	CA	130	A	+9.2%	+11
	Felony	F	20	A	+150.0%	+12
	Show Cause	SC	14	▼	-57.6%	-19
	Restricted Operators License	RL	8	A	+300.0%	+6
	Civil Violation	CV	4	A	+300.0%	+3
	Motion	MO	0	▼	-100.0%	-3
	Total		9,285	A	34.6%	+2,385
Civil	Warrant in Debt	WD	931	A	+11.8%	+98
CIVII	Garnishment	GA	769	▼	-0.9%	-7
	Unlawful Detainer	UD	416	▼	-22.5%	-121
	Other	OT	49	▼	-33.8%	-25
	Preliminary Protective Order	PP	41	A	+13.9%	+5
	Protective Order	PO	40	A	+66.7%	+16
	Admin License	AL	19	A	+5.6%	+1
	Impoundment	IM	14	▼	-6.7%	-1
	Motion for Judgment	MJ	11	A	+37.5%	+3
	Show Cause	SC	11	▼	-68.6%	-24
	Abstract	AJ	9	▼	-30.8%	-4
	Detinue	DT	5	A	+150.0%	+3
	Interrogatory	IN	5	▼	-58.3%	-7
	Overweight	OC	5	▼	-28.6%	-2
	Tenants Assertion	TA	4	A	+33.3%	+1
	Motor Carrier	MC	3	A	+200.0%	+2
	Petition-Restore Arms	PR	1	\leftrightarrow		-
	Restricted Operators License	RL	1	▼	-80.0%	-4
	Capias	CA	0	▼	-100.0%	-1
	Emergency Substantial Risk Order	SR	0		-100.0%	-1
	Total		2,334	▼	-2.8%	-68
Civil	Emergency Custody Order	EC	20	A	-	+20
Commitments	Temporary Detention Order	TD	20	A	+100.0%	+10
	Mental Commitment	MC	1		_	+1
	Total		41	A	310.0%	+31
	GRAND TOTAL		12,845	A	23.1%	+2,412

Category	Summary	Change	% Change	Absolute Change
Felony	359	A	-4.3%	-16
Garnishment	774	▼	-1.8%	-14

^{*} Compared to same time period as previous year

^{**} Case Type Categories are defined in the 2017 Virginia Judicial Workload Assessment

The data reported reflect the case management system. The case types reported may not necessitate judicial involvement.

CPSS - GCMS CASELOAD STATISTICS OF THE GENERAL DISTRICT COURTS	CPSS -	GCMS	CASELOAD	STATISTICS	OF THE	GENERAL	DISTRICT	COURTS
--	--------	-------------	-----------------	-------------------	--------	----------------	----------	---------------

January 2024 thru October 2024 Dispositions (Compared to January 2023 thru October 2023)

Prince	George
District: 6	FIPS: 149

General Civil	957	A	+11.9%	+102
Infraction/Civil Violation	7,597	A	+37.8%	+2,083
Landlord /Tenant	420	A	-22.2%	-120
Misdemeanor	2,203	A	+22.0%	+397
New to Workload Study	0	▼	-100.0%	-1
Other	454	A	-8.1%	-40
Protective Orders	81		+35.0%	+21
GRAND TOTAL	12,845	A	23.1%	+2,412

^{*} Compared to same time period as previous year

January 2024 thru October 2024 Dispositions (Compared to January 2023 thru October 2023)

Surry
District: 6 FIPS: 181

2024 Overall GRAND	TOTAL	Distribution of Caseload			Change	e*	Percentage (%) of Caselo	oad	
1,160	+75 6.9%	Criminal Traffic	89 821	8% 71%	-31.5% ▼ 11.7% ▲	-41 +86	Criminal Traffic	2023 12.0% 67.7%	2024 7.7% 70.8%
2024	T	Civil Commitments	243 7	21% 1%	13.6% ▲ 16.7% ▲	+29	Civil Civil Commitments	19.7% 0.6%	20.9% 0.6%
		GRAND TOTAL	1,160	100%	6.9% ▲	+75	GRAND TOTAL	100%	100%

Dispositions by Division & Code

Division	Case Type Description	Code	Summary	Change	% Change	Absolute Change
Criminal	Misdemeanor	M	56	▼	-42.3%	-41
Criminal	Show Cause	SC	11	A	+83.3%	+5
	Civil Violation	CV	8	A	+100.0%	+4
	Capias	CA	7	A	+133.3%	+4
	Felony	F	77	V	-65.0%	-13
	Total		89	▼	-31.5%	-41
Traffic	Infraction	I	691	A	+12.7%	+78
Harric	Misdemeanor	M	123	A	+10.8%	+12
	Show Cause	SC	3	\leftrightarrow		_
	Capias	CA	2	A	+100.0%	+1
	Felony	F	2	A	-	+2
	Restricted Operators License	RL	0		-100.0%	-7
	Total		821	A	11.7%	+86
Civil	Warrant in Debt	WD	132	A	+45.1%	+41
CIVII	Garnishment	GA	70	▼	-7.9%	-6
	Unlawful Detainer	UD	24	A	+84.6%	+11
	Other	ОТ	6	▼	-60.0%	-9
	Admin License	AL	3	A	+50.0%	+1
	Motion for Judgment	MJ	2	A	+100.0%	+1
	Preliminary Protective Order	PP	2	▼	-71.4%	-5
	Detinue	DT	1	A	-	+1
	Protective Order	PO	1	▼	-83.3%	-5
	Show Cause	SC	1	\leftrightarrow		-
	Tenants Assertion	TA	1	\leftrightarrow		-
	Overweight	ОС	0		-100.0%	-1
	Total		243	A	13.6%	+29
Civil	Temporary Detention Order	TD	5	A	+66.7%	+2
Commitments	Emergency Custody Order	EC	2	▼	-33.3%	-1
Commitments	Total		7	A	16.7%	+1
	GRAND TOTAL		1,160	A	6.9%	+75

Category	Summary	Change	% Change	Absolute Change
Felony	9	A	-55.0%	-11
Garnishment	70	▼	-7.9%	-6
General Civil	135	A	+46.7%	+43
Infraction/Civil Violation	699	A	+13.1%	+81
Landlord /Tenant	25	A	+78.6%	+11
Misdemeanor	179	▼	-16.7%	-36
Other	40	A	+8.1%	+3
Protective Orders	3	▼	-76.9%	-10
GRAND TOTAL	1,160	A	6.9%	+75

^{*} Compared to same time period as previous year


^{**} Case Type Categories are defined in the 2017 Virginia Judicial Workload Assessment

The data reported reflect the case management system. The case types reported may not necessitate judicial involvement.

January 2024 thru October 2024 Dispositions (Compared to January 2023 thru October 2023)

Sussex

District: 6 FIPS: 183



Dispositions by Division & Code

Division	Case Type Description	Code	Summary	Change	% Change	Absolute Change
Crimainal	Misdemeanor	M	171	A	+7.5%	+12
Criminal	Felony	F	87	▼	-28.7%	-35
	Civil Violation	CV	23	A	+35.3%	+6
	Capias	CA	16	▼	-23.8%	-5
	Show Cause	SC	10	\Leftrightarrow		-
	Total		307	▼	-6.7%	-22
Traffic	Infraction	I	12,083	A	+46.8%	+3,850
Hairic	Misdemeanor	M	3,101	▼	-0.5%	-16
	Capias	CA	75	A	+19.0%	+12
	Civil Violation	CV	67	A	+1,240.0%	+62
	Show Cause	SC	27	▼	-34.1%	-14
	Felony	F	11	A	+57.1%	+4
	Other	0	2	A	-	+2
	Total		15,366	A	34.0%	+3,900
Civil	Warrant in Debt	WD	299	A	+52.6%	+103
CIVII	Garnishment	GA	194	▼	-6.3%	-13
	Unlawful Detainer	UD	43	▼	-18.9%	-10
	Other	OT	13	▼	+8.3%	+1
	Admin License	AL	9	▼	-18.2%	-2
	Preliminary Protective Order	PP	8	▼	-11.1%	-1
	Impoundment	IM	4	▼	-55.6%	-5
	Abstract	AJ	3	A	-	+3
	Overweight	OC	3	▼	-25.0%	-1
	Detinue	DT	2	▼	-33.3%	-1
	Motion for Judgment	MJ	2	A	+100.0%	+1
	Protective Order	PO	2	▼	-71.4%	-5
	Bond Forfeiture	BF	1	▼	-75.0%	-3
	Tenants Assertion	TA	1	A	-	+1
	Capias	CA	0	▼	-100.0%	-1
	Mechanic's Lien	ML	0	▼	-100.0%	-1
	Show Cause	SC	0		-100.0%	-1
	Total		584	A	12.5%	+65
Civil	Temporary Detention Order	TD	19	A	+46.2%	+6
Commitments	Emergency Custody Order	EC	5	▼	-16.7%	-1
Committeetts	Medical Emergency Custody Order	ME	1	\Leftrightarrow		-
	Mental Commitment	MC	1		-	+1
	Total		26	A	30.0%	+6
	GRAND TOTAL		16,283	A	32.0%	+3,949

Category	Summary	Change	% Change	Absolute Change
Felony	98	A	-24.0%	-31
Garnishment	194	▼	-6.3%	-13
General Civil	305	▼	+49.5%	+101
Infraction/Civil Violation	12,178	A	+47.5%	+3,919
Landlord /Tenant	44	A	-17.0%	-9
Misdemeanor	3,272	A	-0.1%	-4

^{*} Compared to same time period as previous year

^{**} Case Type Categories are defined in the 2017 Virginia Judicial Workload Assessment

The data reported reflect the case management system. The case types reported may not necessitate judicial involvement.

CDCC -	CCMC	CASELOAD	CTATICTICS	OF THE GENERAL	. DISTRICT COURTS
CF 33 -	CIVIS	CAJLLUAD	2 I WITS LICS	OI THE GENERAL	. DISTRICT COOKIS

January 2024 thru October 2024 Dispositions (Compared to January 2023 thru October 2023)


Sussex District: 6 FIPS: 183

Protective Orders GRAND TOTAL	16,283		-37.5% 32.0%	+3,949
Other Protective Orders	182	<u> </u>	-4.2%	-8

Newport News-Civil

January 2024 thru October 2024 Dispositions (Compared to January 2023 thru October 2023)

District: 7 FIPS: 703



Dispositions by Division & Code

Di titi	Control Description	C I .			07.01	
Division	Case Type Description	Code	Summary	Change	% Change	Absolute Change
Criminal	Show Cause	SC	0		-100.0%	-1
Cililina	Total		0	▼	-100.0%	-1
Civil	Unlawful Detainer	UD	8,380	▼	-2.7%	-229
CIVII	Garnishment	GA	8,176	▼	-16.5%	-1,612
	Warrant in Debt	WD	6,564	A	+22.5%	+1,206
	Other	OT	665	A	-9.0%	-66
	Motion for Judgment	MJ	583	▼	-5.5%	-34
	Preliminary Protective Order	PP	394	A	+5.1%	+19
	Show Cause	SC	278	▼	-56.8%	-365
	Protective Order	PO	277	A	+7.8%	+20
	Interrogatory	IN	150	▼	-31.5%	-69
	Abstract	AJ	117	▼	-46.8%	-103
	Detinue	DT	64	▼	-55.6%	-80
	Tenants Assertion	TA	39	A	+44.4%	+12
	Counter Claim	CC	7	▼	-36.4%	-4
	Petition-Restore Arms	PR	2	\leftrightarrow		-
	Bond Forfeiture	BF	1	A	-	+1
	Emergency Substantial Risk Order	SR	1	A	-	+1
	Third Party Claim	TH	1	\leftrightarrow		-
	Petition to Require Blood Test	ВТ	0		-100.0%	-1
	Total		25,699	▼	-4.8%	-1,304
Civil	Temporary Detention Order	TD	359	▼	-42.5%	-265
Commitments	Emergency Custody Order	EC	221	▼	-27.5%	-84
Committeetts	Medical Emergency Temporary Detention Order	MT	1	A	-	+1
	Mental Commitment	MC	1	A	-	+1
	Total		582	▼	-37.4%	-347
	GRAND TOTAL		26,281	▼	-5.9%	-1,652

Category	Summary	Change	% Change	Absolute Change
Garnishment	8,326	▼	-16.8%	-1,681
General Civil	7,230	A	+17.9%	+1,097
Landlord /Tenant	8,419	A	-2.5%	-217
New to Workload Study	1	A	-	+1
Other	1,634	A	-35.3%	-891
Protective Orders	671	A	+6.2%	+39
GRAND TOTAL	26,281	▼	-5.9%	-1,652

^{*} Compared to same time period as previous year

^{**} Case Type Categories are defined in the 2017 Virginia Judicial Workload Assessment

Newport News-Criminal District: 7 FIPS: 701

January 2024 thru October 2024 Dispositions (Compared to January 2023 thru October 2023)

District: 7

2024 Overall GRAND TOTAL Distribution of Caseload Change* Percentage (%) of Caseload 2023 96.3% 2024 +687 96% 95.8% Criminal 7.9% ▲ +620 Criminal 8,454 8,825 8.4% 4% +71 4.1% 363 24.3% 3.6% Civil Civil 0% 0.1% 0.1% 2024 8 **GRAND TOTAL GRAND TOTAL** 2023 8,825 100% +687 100% 8.4% 🛦 100%

Dispositions by Division & Code

Division	Case Type Description	Code	Summary	Change	% Change	Absolute Change
Criminal	Misdemeanor	M	5,637	A	+12.0%	+605
Criminal	Felony	F	2,388	▼	-0.3%	-8
	Show Cause	SC	160	A	+15.1%	+21
	Capias	CA	140	▼	-0.7%	-1
	Civil Violation	CV	129	A	+7.5%	+9
	Restricted Operators License	RL	0	▼	-100.0%	-6
	Total		8,454	A	7.9%	+620
Traffic	Infraction	I	229	A	+36.3%	+61
Hailic	Misdemeanor	M	108	\leftrightarrow		-
	Felony	F	23	A	+43.8%	+7
	Capias	CA	2	A	-	+2
	Civil Violation	CV	1_	A	_	+1
	Total		363	A	24.3%	+71
Civil	Bond Forfeiture	BF	5	▼	-58.3%	-7
CIVII	Other	OT	2	A	-	+2
	Impoundment	IM	1	A	-	+1
	Total		8	▼	-33.3%	-4
	GRAND TOTAL		8,825	A	8.4%	+687

Dispositions by Major Case Category**


Category	Summary	Change	% Change	Absolute Change
Felony	2,411	A	0.0%	-1
General Civil	2	A	-	+2
Infraction/Civil Violation	359	A	+24.7%	+71
Misdemeanor	5,745	▼	+11.6%	+599
Other	308	A	+5.5%	+16
GRAND TOTAL	8,825	A	8.4%	+687

^{*} Compared to same time period as previous year

Newport News-Traffic

January 2024 thru October 2024 Dispositions (Compared to January 2023 thru October 2023)

District: 7 FIPS: 702



Dispositions by Division & Code

Division	Case Type Description	Code	Summary	Change	% Change	Absolute Change
Criminal	Misdemeanor	M	1,245	A	+5.4%	+64
Criminai	Civil Violation	CV	223	A	+23.9%	+43
	Felony	F	123	\Leftrightarrow		-
	Show Cause	SC	95	A	+26.7%	+20
	Capias	CA	26	▼	-29.7%	-11
	Restricted Operators License	RL	23	A	+109.1%	+12
	Motion	MO	4	A	+300.0%	+3
	Total		1,739	A	8.1%	+131
Traffic	Infraction	I	11,642	A	+23.6%	+2,223
Hailic	Misdemeanor	M	4,441	A	+22.7%	+821
	Other	0	477	▼	-20.4%	-122
	Civil Violation	CV	138	A	+475.0%	+114
	Felony	F	80	A	+29.0%	+18
	Show Cause	SC	12	A	+20.0%	+2
	Capias	CA	9	▼	-10.0%	-1
	Restricted Operators License	RL	2	\Leftrightarrow		-
	Total		16,801	A	22.2%	+3,055
Civil	Admin License	AL	333	▼	-32.3%	-159
CIVII	Impoundment	IM	51	▼	-7.3%	-4
	Other	OT	18	\leftrightarrow		-
	Bond Forfeiture	BF	16	A	+14.3%	+2
	Total		418	▼	-27.8%	-161
	GRAND TOTAL		18,958	A	19.0%	+3,025

18,958			
546	A	-21.3%	-148
5,711	A	+18.6%	+897
12,480	A	+22.1%	+2,258
18	\leftrightarrow		0
203	A	+9.7%	+18
Summary	Change	% Change	Absolute Change
	203 18 12,480	203 ▲ 18 ↔ 12,480 ▲	203

^{*} Compared to same time period as previous year

Hampton

January 2024 thru October 2024 Dispositions (Compared to January 2023 thru October 2023)

District: 8 FIPS: 650

2024 Overall GRAND TOTAL	Distribution of Caseload		Overall GRAND TOTAL Distribution of Caseloa		Change* Percentage (%)			Percentage (%) of Casel	oad	
+5,967							2023	2024		
1 17217	Criminal	5,765	14%	20.9% ▲	+995	Criminal	13.1%	13.6%		
42,342 16.4%	Traffic	13,677	32%	30.5% ▲	+3,196	Traffic	28.8%	32.3%		
2024	Civil	20,643	49%	8.8% ▲	+1,673	Civil	52.2%	48.8%		
2023	Civil Commitments	2,257	5%	4.8% ▲	+103	Civil Commitments	5.9%	5.3%		
	GRAND TOTAL	42,342	100%	16.4% ▲	+5,967	GRAND TOTAL	100%	100%		

Dispositions by Division & Code

Division	Case Type Description	Code	Summary	Change	% Change	Absolute Change
Criminal	Misdemeanor	M	3,611	A	+20.4%	+611
Criminai	Felony	F	1,436	A	+30.3%	+334
	Show Cause	SC	310	▼	-11.9%	-42
	Capias	CA	284	A	+50.3%	+95
	Civil Violation	CV	124	▼	-2.4%	-3
	Total		5,765	A	20.9%	+995
Traffic	Infraction	I	9,565	A	+29.2%	+2,159
	Misdemeanor	M	3,893	A	+31.2%	+926
	Felony	F	87	A	+55.4%	+31
	Capias	CA	62	A	+520.0%	+52
	Show Cause	SC	58	A	+163.6%	+36
	Restricted Operators License	RL	12	▼	-33.3%	-6
	Civil Violation	CV	0	▼	-100.0%	-2
	Total		13,677	A	30.5%	+3,196
Civil	Warrant in Debt	WD	8,352	A	+26.5%	+1,748
	Unlawful Detainer	UD	4,942	▼	-15.2%	-886
	Garnishment	GA	4,761	A	+19.7%	+784
	Other	OT	495	A	-1.4%	-7
	Preliminary Protective Order	PP	427	▼	-13.0%	-64
	Protective Order	PO	298	▼	-3.9%	-12
	Bond Forfeiture	BF	288	A	+76.7%	+125
	Show Cause	SC	245	A	+31.0%	+58
	Motion for Judgment	MJ	192	A	+21.5%	+34
	Admin License	AL	190	▼	-8.7%	-18
	Abstract	AJ	143	▼	-15.4%	-26
	Interrogatory	IN	114	▼	-17.4%	-24
	Detinue	DT	97	▼	-32.2%	-46
	Tenants Assertion	TA	54	A	+12.5%	+6
	Counter Claim	CC	31	A	+19.2%	+5
	Impoundment	IM	6	A	+50.0%	+2
	Capias	CA	4	▼	-42.9%	-3
	Restricted Operators License	RL	3	A	-	+3
	Petition-Restore Arms	PR	1	▼	-80.0%	-4
	Third Party Claim	TH	0	▼	-100.0%	-2
	Total		20,643	A	8.8%	+1,673
Civil Commitments	Mental Commitment	MC	978	▼	-19.3%	-234
	Temporary Detention Order	TD	751	A	+12.4%	+83
	Emergency Custody Order	EC	400	A	+164.9%	+249
	Other	OT	96	A	+11.6%	+10
	Medical Emergency Temporary Detention Order	MT	32	▼	-11.1%	-4
	Medical Emergency Custody Order	ME	0	▼	-100.0%	-1
	Total		2,257	A	4.8%	+103
<u> </u>	GRAND TOTAL			A	16.4%	+5,967

^{*} Compared to same time period as previous year

^{**} Case Type Categories are defined in the 2017 Virginia Judicial Workload Assessment

January 2024 thru October 2024 Dispositions (Compared to January 2023 thru October 2023)


Hampton District: 8 FIPS: 650

Dispositions by Major Case Category**				
Category	Summary	Change	% Change	Absolute Change
Felony	1,523	A	+31.5%	+365
Garnishment	4,875	A	+18.5%	+760
General Civil	8,777	▼	+25.2%	+1,769
Infraction/Civil Violation	9,689	▼	+28.6%	+2,154
Involuntary Civil Commitments	96	A	+11.6%	+10
Landlord /Tenant	4,996	▼	-15.0%	-880
Misdemeanor	7,519	A	+25.6%	+1,534
Other	4,142	A	+8.7%	+331
Protective Orders	725	▼	-9.5%	-76
GRAND TOTAL	42,342	A	16.4%	+5,967

^{*} Compared to same time period as previous year

Charles City
District: 9 FIPS: 036

January 2024 thru October 2024 Dispositions (Compared to January 2023 thru October 2023)



Dispositions by Division & Code

Division	Case Type Description	Code	Summary	Change	% Change	Absolute Change
Criminal	Misdemeanor	M	93	▼	-26.8%	-34
Criminai	Capias	CA	19	A	+35.7%	+5
	Felony	F	18	▼	-10.0%	-2
	Civil Violation	CV	11	A	+83.3%	+5
	Show Cause	SC	2	▼	-50.0%	-2
	Restricted Operators License	RL	1	A	_	+1
	Total		144	▼	-15.8%	-27
Traffic	Infraction	I	708	A	+111.3%	+373
Haine	Misdemeanor	M	131	A	+44.0%	+40
	Show Cause	SC	9	A	+80.0%	+4
	Capias	CA	4	▼	-20.0%	-1
	Restricted Operators License	RL	2	\Leftrightarrow		-
	Felony	F	1_	▼	-50.0%	-1
	Total		855	A	94.3%	+415
Civil	Warrant in Debt	WD	147	A	+47.0%	+47
C.V.	Garnishment	GA	82	A	+6.5%	+5
	Unlawful Detainer	UD	16	▼	-15.8%	-3
	Other	OT	12	▼	-7.7%	-1
	Preliminary Protective Order	PP	8	▼	-33.3%	-4
	Protective Order	PO	8	▼	-27.3%	-3
	Interrogatory	IN	4	A	+300.0%	+3
	Abstract	AJ	3	A	+200.0%	+2
	Detinue	DT	3	A	+200.0%	+2
	Admin License	AL	1	\leftrightarrow		-
	Bond Forfeiture	BF	1	▼	-50.0%	-1
	Counter Claim	CC	1	\Leftrightarrow		-
	Show Cause	SC	0	▼	-100.0%	-1
	Tenants Assertion	TA	0	▼	-100.0%	-2
	Total		286	A	18.2%	+44
Civil	Emergency Custody Order	EC	3	A	-	+3
	Temporary Detention Order	TD	1_	\leftrightarrow		_
	Total		4	A	300.0%	+3
	GRAND TOTAL		1,289	A	50.9%	+435

Category	Summary	Change	% Change	Absolute Change
Felony	19	▼	-13.6%	-3
Garnishment	86	A	+10.3%	+8
General Civil	150	A	+47.1%	+48
Infraction/Civil Violation	719	A	+110.9%	+378
Landlord /Tenant	16	▼	-23.8%	-5
Misdemeanor	227	A	+3.2%	+7
Other	56	A	+19.1%	+9
Protective Orders	16	▼	-30.4%	-7
GRAND TOTAL	1,289	A	50.9%	+435

 $[\]ensuremath{^{*}}$ Compared to same time period as previous year

^{**} Case Type Categories are defined in the 2017 Virginia Judicial Workload Assessment

The data reported reflect the case management system. The case types reported may not necessitate judicial involvement.


Charles CityDistrict: 9 FIPS: 036

January 2024 thru October 2024 Dispositions (Compared to January 2023 thru October 2023)

Gloucester

January 2024 thru October 2024 Dispositions (Compared to January 2023 thru October 2023)

District: 9 FIPS: 073



Dispositions by Division & Code

Division	Case Type Description	Code	Summary	Change	% Change	Absolute Change
Criminal	Misdemeanor	M	926	A	+11.3%	+94
Criminal	Felony	F	253	▼	-22.2%	-72
	Capias	CA	133	▼	-2.2%	-3
	Show Cause	SC	76	A	+38.2%	+21
	Civil Violation	CV	58	A	+20.8%	+10
	Total		1,446	A	3.6%	+50
Traffic	Infraction	I	5,409	▼	-17.0%	-1,104
Hailic	Misdemeanor	M	733	A	+13.3%	+86
	Civil Violation	CV	30	A	-	+30
	Show Cause	SC	15	▼	-40.0%	-10
	Felony	F	13	▼	-7.1%	-1
	Capias	CA	6	▼	-66.7%	-12
	Restricted Operators License	RL	2	▼	-60.0%	-3
	Total	_	6,208	▼	-14.0%	-1,014
Civil	Warrant in Debt	WD	838	A	+6.5%	+51
Civii	Garnishment	GA	418	A	+11.2%	+42
	Unlawful Detainer	UD	219	▼	-16.7%	-44
	Other	OT	112	▼	-8.9%	-11
	Admin License	AL	98	▼	-14.0%	-16
	Preliminary Protective Order	PP	80	▼	-1.2%	-1
	Impoundment	IM	78	A	+13.0%	+9
	Protective Order	PO	37	▼	-5.1%	-2
	Bond Forfeiture	BF	16	A	+60.0%	+6
	Interrogatory	IN	14	▼	-26.3%	-5
	Abstract	AJ	9	▼	-18.2%	-2
	Motion for Judgment	MJ	9	▼	-35.7%	-5
	Detinue	DT	8	▼	-72.4%	-21
	Show Cause	SC	8	A	+14.3%	+1
	Tenants Assertion	TA	4	A	+33.3%	+1
	Counter Claim	CC	2	▼	-60.0%	-3
	Petition-Restore Arms	PR	2	A	+100.0%	+1
	Capias	CA	1	A	-	+1
	Overweight	OC	0	▼	-100.0%	-1
	Total		1,953	A	0.1%	+1
Civil	Temporary Detention Order	TD	39	▼	-18.8%	-9
Commitments	Emergency Custody Order	EC	22	▼	-37.1%	-13
Committeerts	Mental Commitment	MC	3	A	+200.0%	+2
	Medical Emergency Temporary Detention Order	MT	0	▼	-100.0%	-1
	Total		64	▼	-24.7%	-21
	GRAND TOTAL		9,671	▼	-9.2%	-984

Category	Summary	Change	% Change	Absolute Change
Felony	266	▼	-21.5%	-73
Garnishment	432	▼	+9.4%	+37
General Civil	866	▼	+3.0%	+25
Infraction/Civil Violation	5,497	_	-16.2%	-1,065

^{*} Compared to same time period as previous year The data reported reflect the case management system. The case types reported may not necessitate judicial involvement.

^{**} Case Type Categories are defined in the 2017 Virginia Judicial Workload Assessment

^{11/15/2024 10:50:59}AM

CPSS - GCMS CASELOAD STATISTICS OF THE GENERAL DISTRI	ICT COURTS
---	------------

GRAND TOTAL

Gloucester January 2024 thru October 2024 Dispositions (Compared to January 2023 thru October 2023) District: 9 FIPS: 073 Landlord /Tenant 223 -16.2% -43 1,661 +11.9% +177 609 -6.0% -39

117

9,671

-2.5%

-9.2%

-3

-984

11/15/2024 10:50:59AM

Misdemeanor

Protective Orders

Other

^{*} Compared to same time period as previous year ** Case Type Categories are defined in the 2017 Virginia Judicial Workload Assessment The data reported reflect the case management system. The case types reported may not necessitate judicial involvement.

January 2024 thru October 2024 Dispositions (Compared to January 2023 thru October 2023)

King & Queen
District: 9 FIPS: 097



Dispositions by Division & Code

Division	Case Type Description	Code	Summary	Change	% Change	Absolute Change
Criminal	Misdemeanor	M	207	A	+15.0%	+27
Criminal	Felony	F	34	A	+3.0%	+1
	Capias	CA	19	▼	-20.8%	-5
	Civil Violation	CV	7	\leftrightarrow		-
	Show Cause	SC	4	▼	-80.0%	-16
	Restricted Operators License	RL	1	A	-	+1
	Total		272	A	3.0%	+8
Traffic	Infraction	I	2,786	▼	-4.9%	-145
Hailic	Misdemeanor	M	386	A	+1.3%	+5
	Capias	CA	5	\leftrightarrow		-
	Show Cause	SC	4	A	+33.3%	+1
	Restricted Operators License	RL	2	▼	-33.3%	-1
	Civil Violation	CV	0	▼	-100.0%	-1
	Total		3,183	▼	-4.2%	-141
Civil	Warrant in Debt	WD	148	A	+34.5%	+38
CIVII	Garnishment	GA	76	A	+16.9%	+11
	Other	OT	24	A	+14.3%	+3
	Admin License	AL	12	A	+71.4%	+5
	Preliminary Protective Order	PP	12	A	+50.0%	+4
	Unlawful Detainer	UD	11	▼	-45.0%	-9
	Protective Order	PO	9	▼	-10.0%	-1
	Detinue	DT	5	A	+400.0%	+4
	Abstract	AJ	2	\leftrightarrow		-
	Impoundment	IM	2	▼	-66.7%	-4
	Counter Claim	CC	1	A	-	+1
	Interrogatory	IN	0	▼	-100.0%	-1
	Petition-Restore Arms	PR	0	▼	-100.0%	-2
ļ	Total		302	A	19.4%	+49
Civil	Temporary Detention Order	TD	4	▼	-50.0%	-4
Commitments	Emergency Custody Order	EC	0		-100.0%	-1
commitments	Total		4	▼	-55.6%	-5
	GRAND TOTAL		3,761	▼	-2.3%	-89

Category	Summary	Change	% Change	Absolute Change
Felony	34	A	+3.0%	+1
Garnishment	76	▼	+15.2%	+10
General Civil	156	A	+34.5%	+40
Infraction/Civil Violation	2,793	▼	-5.0%	-146
Landlord /Tenant	11	▼	-45.0%	-9
Misdemeanor	596	A	+5.7%	+32
Other	74	A	-21.3%	-20
Protective Orders	21	A	+16.7%	+3
GRAND TOTAL	3,761	▼	-2.3%	-89

^{*} Compared to same time period as previous year

^{**} Case Type Categories are defined in the 2017 Virginia Judicial Workload Assessment

The data reported reflect the case management system. The case types reported may not necessitate judicial involvement.

January 2024 thru October 2024 Dispositions (Compared to January 2023 thru October 2023)

King William
District: 9 FIPS: 101

2024 Overall GRAND TOTAL Distribution of Caseload Change* Percentage (%) of Caseload 2023 8.8% 2024 +531 7.9% 8% Criminal Criminal 376 1.1% ▲ +4 4,735 12.6% 75% 75.3% 3,564 11.7% ▲ +372 75.9% Civil Civil 783 17% 25.3% ▲ +158 14.9% 16.5% 2024 ▮ **Civil Commitments** 0% -20.0% **▼** 2023 **Civil Commitments** 0.4% 0.3% 12 **GRAND TOTAL** 4,735 100% 12.6% ▲ +531 **GRAND TOTAL** 100% 100%

Dispositions by Division & Code

Division	Case Type Description	Code	Summary	Change	% Change	Absolute Change
Criminal	Misdemeanor	M	258	A	+6.6%	+16
Criminal	Felony	F	71	A	+6.0%	+4
	Capias	CA	25	▼	-10.7%	-3
	Show Cause	SC	13	▼	-40.9%	-9
	Civil Violation	CV	6	▼	-50.0%	-6
	Restricted Operators License	RL	3	A	+200.0%	+2
	Total		376	A	1.1%	+4
Traffic	Infraction	I	3,114	A	+12.7%	+351
Hailic	Misdemeanor	M	429	A	+6.5%	+26
	Capias	CA	7	▼	-56.3%	-9
	Civil Violation	CV	6	A	+100.0%	+3
	Show Cause	SC	5	▼	-16.7%	-1
	Felony	F	3	A	-	+3
	Restricted Operators License	RL	0	▼	-100.0%	-1
	Total		3,564	A	11.7%	+372
Civil	Warrant in Debt	WD	409	A	+53.2%	+142
Civii	Garnishment	GA	192	A	+19.3%	+31
	Unlawful Detainer	UD	65	▼	-23.5%	-20
	Other	OT	57	A	+39.0%	+16
	Preliminary Protective Order	PP	20	▼	-4.8%	-1
	Protective Order	PO	15	▼	-6.3%	-1
	Admin License	AL	11	▼	-26.7%	-4
	Counter Claim	CC	3	A	+200.0%	+2
	Impoundment	IM	3	▼	-66.7%	-6
	Abstract	AJ	2	A	+100.0%	+1
	Interrogatory	IN	2	▼	-33.3%	-1
	Detinue	DT	1	▼	-75.0%	-3
	Motion for Judgment	MJ	1	A	-	+1
	Petition-Restore Arms	PR	1	A	-	+1
	Show Cause	SC	1	A	-	+1
	Bond Forfeiture	BF	0	▼	-100.0%	-1
	Total		783	A	25.3%	+158
Civil	Temporary Detention Order	TD	8	A	+14.3%	+1
Commitments	Emergency Custody Order	EC	4	▼	-50.0%	-4
<u>Commitments</u>	Total		12	▼	-20.0%	-3
	GRAND TOTAL		4,735	A	12.6%	+531

Category	Summary	Change	% Change	Absolute Change
Felony	74	A	+10.4%	+7
Garnishment	194	▼	+18.3%	+30
General Civil	417	A	+50.0%	+139
Infraction/Civil Violation	3,126	A	+12.5%	+348
Landlord /Tenant	65	▼	-23.5%	-20
Misdemeanor	690	A	+6.6%	+43
Other	134	A	-9.5%	-14

 $[\]ensuremath{^{*}}$ Compared to same time period as previous year

 $^{^{\}star\star}$ Case Type Categories are defined in the 2017 Virginia Judicial Workload Assessment

The data reported reflect the case management system. The case types reported may not necessitate judicial involvement.

January 2024 thru October 2024 Dispositions (Compared to January 2023 thru October 2023)

King WilliamDistrict: 9 FIPS: 101


 Protective Orders
 35
 ▼
 -5.4%
 -2

 GRAND TOTAL
 4,735
 ▲
 12.6%
 +531

Mathews

January 2024 thru October 2024 Dispositions (Compared to January 2023 thru October 2023)

District: 9 FIPS: 115



Dispositions by Division & Code

Division	Case Type Description	Code	Summary	Change	% Change	Absolute Change
Criminal	Misdemeanor	M	133	▼	-10.1%	-15
Criminal	Felony	F	19	▼	-34.5%	-10
	Capias	CA	11	A	+57.1%	+4
	Show Cause	SC	9	A	+12.5%	+1
	Civil Violation	CV	7	▼	-12.5%	-1
	Total		179	▼	-10.5%	-21
Traffic	Infraction	I	853	▼	-7.8%	-72
Hairic	Misdemeanor	M	167	▼	-14.8%	-29
	Show Cause	SC	3	▼	-25.0%	-1
	Capias	CA	2	▼	-60.0%	-3
	Civil Violation	CV	0	▼	-100.0%	-1
	Felony	F	0	▼	-100.0%	-2
	Restricted Operators License	RL	0	▼	-100.0%	-1
	Total		1,025	▼	-9.6%	-109
Civil	Warrant in Debt	WD	118	A	+51.3%	+40
Civii	Garnishment	GA	56	A	+19.1%	+9
	Unlawful Detainer	UD	25	▼	-24.2%	-8
	Other	OT	21	A	+50.0%	+7
	Admin License	AL	17	A	+88.9%	+8
	Preliminary Protective Order	PP	13	A	+160.0%	+8
	Protective Order	PO	9	A	+125.0%	+5
	Detinue	DT	5	A	+66.7%	+2
	Abstract	AJ	2	▼	-33.3%	-1
	Impoundment	IM	2	▼	-50.0%	-2
	Interrogatory	IN	1	▼	-83.3%	-5
	Counter Claim	CC	0	▼	-100.0%	-1
	Show Cause	SC	0	▼	-100.0%	-4
	Tenants Assertion	TA	0	▼	-100.0%	-1
	Total		269	A	26.9%	+57
Civil	Temporary Detention Order	TD	8	A	+14.3%	+1
ommitments	Emergency Custody Order	EC	3		-50.0%	-3
.ommitments	Total		11	▼	-15.4%	-2

Category	Summary	Change	% Change	Absolute Change
Felony	19	▼	-38.7%	-12
Garnishment	57	▼	+7.5%	+4
General Civil	124	A	+49.4%	+41
Infraction/Civil Violation	860	▼	-7.9%	-74
Landlord /Tenant	25	▼	-26.5%	-9
Misdemeanor	300	▼	-13.0%	-45
Other	77	▼	+10.0%	+7
Protective Orders	22	A	+144.4%	+13
GRAND TOTAL	1,484	▼	-4.8%	-75

^{*} Compared to same time period as previous year

^{**} Case Type Categories are defined in the 2017 Virginia Judicial Workload Assessment

The data reported reflect the case management system. The case types reported may not necessitate judicial involvement.

Mathews

January 2024 thru October 2024 Dispositions (Compared to January 2023 thru October 2023) District: 9 FIPS: 115

Middlesex

January 2024 thru October 2024 Dispositions (Compared to January 2023 thru October 2023)

District: 9 FIPS: 119

2024 Overall GRAND TOTA	AL Distribution of Caselo	ad		Chang	je*	Percentage (%) of Caselo	oad	
1,861 +4	Criminal	365 1,124	20% 60%	80.7% ▲ 23.4% ▲	+163 +213	Criminal Traffic	2023 14.2% 64.2%	2024 19.6% 60.4%
2024	Civil	354	19%	24.6% ▲	+70	Civil	20.0%	19.0%
2023	Civil Commitments	18	1%	-18.2% ▼	-4	Civil Commitments	1.6%	1.0%
	GRAND TOTAL	1,861	100%	31.1% ▲	+442	GRAND TOTAL	100%	100%

Dispositions by Division & Code

Division	Case Type Description	Code	Summary	Change	% Change	Absolute Change
Criminal	Misdemeanor	M	285	A	+95.2%	+139
Criminai	Felony	F	44	A	+175.0%	+28
	Civil Violation	CV	18	A	+200.0%	+12
	Capias	CA	14	▼	-26.3%	-5
	Show Cause	SC	4	▼	-73.3%	-11
	Total		365	A	80.7%	+163
Traffic	Infraction	I	931	A	+25.0%	+186
Hailic	Misdemeanor	M	188	A	+16.8%	+27
	Felony	F	3	A	+50.0%	+1
	Capias	CA	1	\leftrightarrow		-
	Civil Violation	CV	1	A	-	+1
	Show Cause	SC	0	▼	-100.0%	-2
	Total		1,124	A	23.4%	+213
Civil	Warrant in Debt	WD	169	A	+49.6%	+56
CIVII	Garnishment	GA	67	A	+45.7%	+21
	Other	OT	33	A		-
	Unlawful Detainer	UD	21	▼	-46.2%	-18
	Admin License	AL	16	A	+23.1%	+3
	Preliminary Protective Order	PP	16	▼	-5.9%	-1
	Protective Order	PO	9	\leftrightarrow		-
	Impoundment	IM	6	A	+20.0%	+1
	Detinue	DT	5	A	+25.0%	+1
	Abstract	AJ	3	A	+50.0%	+1
	Bond Forfeiture	BF	2	A	-	+2
	Motion for Judgment	MJ	2	A	-	+2
	Petition-Restore Arms	PR	2	A	-	+2
	Interrogatory	IN	1	\leftrightarrow		-
	Show Cause	SC	1	▼	-50.0%	-1
	Tenants Assertion	TA	1	A	_	+1
	Total		354	A	24.6%	+70
Civil	Temporary Detention Order	TD	13	▼	-27.8%	-5
Commitments	Emergency Custody Order	EC	5	A	+25.0%	+1
	Total		18	▼	-18.2%	-4
	GRAND TOTAL		1,861	A	31.1%	+442

Category	Summary	Change	% Change	Absolute Change
Felony	47	A	+161.1%	+29
Garnishment	68	A	+44.7%	+21
General Civil	182	A	+51.7%	+62
Infraction/Civil Violation	950	A	+26.5%	+199
Landlord /Tenant	22	A	-43.6%	-17
Misdemeanor	473	A	+54.1%	+166
Other	94	A	-15.3%	-17
Protective Orders	25	▼	-3.8%	-1

 $[\]ensuremath{^{*}}$ Compared to same time period as previous year

^{**} Case Type Categories are defined in the 2017 Virginia Judicial Workload Assessment

The data reported reflect the case management system. The case types reported may not necessitate judicial involvement.

January 2024 thru October 2024 Dispositions (Compared to January 2023 thru October 2023)

Middlesex

District: 9 FIPS: 119

1,861 **GRAND TOTAL** 31.1% +442

* Compared to same time period as previous year ** Case Type Categories are defined in the 2017 Virginia Judicial Workload Assessment

New Kent

January 2024 thru October 2024 Dispositions (Compared to January 2023 thru October 2023)

District: 9 FIPS: 127



Dispositions by Division & Code

Division	Case Type Description	Code	Summary	Change	% Change	Absolute Change
Criminal	Misdemeanor	M	625	A	+29.1%	+141
Criminal	Felony	F	295	A	+19.9%	+49
	Capias	CA	116	A	+63.4%	+45
	Show Cause	SC	46	A	+119.0%	+25
	Civil Violation	CV	40	A	+33.3%	+10
	Total		1,122	A	31.7%	+270
Traffic	Infraction	I	4,692	▼	-21.8%	-1,310
Hailic	Misdemeanor	M	2,405	▼	-1.1%	-26
	Capias	CA	124	▼	-11.4%	-16
	Show Cause	SC	66	A	+3.1%	+2
	Civil Violation	CV	21	A	+950.0%	+19
	Felony	F	16	▼	-30.4%	-7
	Total		7,324	▼	-15.4%	-1,338
Civil	Warrant in Debt	WD	520	A	+53.4%	+181
Civii	Garnishment	GA	239	A	+32.0%	+58
	Admin License	AL	77	A	+28.3%	+17
	Other	OT	44	A	+15.8%	+6
	Unlawful Detainer	UD	33	▼	-10.8%	-4
	Preliminary Protective Order	PP	31	A	+106.7%	+16
	Impoundment	IM	16	▼	-38.5%	-10
	Bond Forfeiture	BF	13	A	+160.0%	+8
	Abstract	AJ	11	A	+57.1%	+4
	Protective Order	PO	11	\Leftrightarrow		-
	Interrogatory	IN	10	A	+150.0%	+6
	Detinue	DT	5	A	_	+5
	Motion for Judgment	MJ	5	A	+25.0%	+1
	Show Cause	SC	5	▼	-16.7%	-1
	Counter Claim	CC	0	▼	-100.0%	-3
	Tenants Assertion	TA	0	▼	-100.0%	-1
	Total	-	1,020	A	38.4%	+283
Civil	Emergency Custody Order	EC	7	\leftrightarrow		-
ommitments	Temporary Detention Order	TD	3	▼	-40.0%	-2
om munents	Mental Commitment	MC	0	▼	-100.0%	-1
	Petition	PT	0	▼	-100.0%	-2
	Total		10	▼	-33.3%	-5
	GRAND TOTAL		9,476	▼	-7.7%	-790

Category	Summary	Change	% Change	Absolute Change
Felony	311	▼	+15.6%	+42
Garnishment	249	A	+34.6%	+64
General Civil	544	A	+50.7%	+183
Infraction/Civil Violation	4,753	A	-21.2%	-1,281
Involuntary Civil Commitments	0	▼	-100.0%	-2
Landlord /Tenant	33	▼	-13.2%	-5
Misdemeanor	3,030	A	+3.9%	+115

 $[\]ensuremath{^{*}}$ Compared to same time period as previous year

^{**} Case Type Categories are defined in the 2017 Virginia Judicial Workload Assessment

The data reported reflect the case management system. The case types reported may not necessitate judicial involvement.

CPSS - GCMS CASELOAD STATISTICS OF THE GENERAL DISTRICT C	UIBLE


January 2024 thru October 2024 Dispositions (Compared to January 2023 thru October 2023)

New KentDistrict: 9 FIPS: 127

Other	514	A	+17.9%	+78
Protective Orders	42		+61.5%	+16
GRAND TOTAL	9,476	▼	-7.7%	-790

Williamsburg
District: 9 FIPS: 830

January 2024 thru October 2024 Dispositions (Compared to January 2023 thru October 2023)



Dispositions by Division & Code

Division	Case Type Description	Code	Summary	Change	% Change	Absolute Change
	Misdemeanor	M	1,390	A	+1.1%	+15
Criminal	Felony	F	510		+17.8%	+77
	Capias	CA	318	1	+12.8%	+36
	Show Cause	SC	146	~	-7.0%	-11
	Civil Violation	CV	46	<u> </u>	-17.9%	-10
	Motion	MO	29	Ť	-19.4%	- / (
	Total	IVIO	2,439	<u> </u>	4.3%	+100
Traffic	Infraction	I	6,603	A	+62.0%	+2,526
Haine	Misdemeanor	M	1,789	A	+40.4%	+515
	Capias	CA	72	A	+28.6%	+16
	Show Cause	SC	59	▼	-18.1%	-13
	Civil Violation	CV	46	A	-	+46
	Felony	F	30	▼	-3.2%	-1
	Motion	MO	1	A	-	+1
	Other	0	1	A	_	+1
	Restricted Operators License	RL	1	▼	-50.0%	-1
	Total		8,602	A	56.1%	+3,090
Civil	Warrant in Debt	WD	1,741	A	+51.3%	+590
	Unlawful Detainer	UD	923	▼	-6.3%	-62
	Garnishment	GA	795	A	+3.1%	+24
	Other	OT	174	A	-24.0%	-55
	Preliminary Protective Order	PP	109	▼	-9.2%	-11
	Admin License	AL	90	▼	-8.2%	-8
	Protective Order	PO	90	▼	-9.1%	-9
	Interrogatory	IN	56	A	+24.4%	+1
	Impoundment	IM	35	A	+133.3%	+2(
	Show Cause	SC	31	A	+47.6%	+1(
	Bond Forfeiture	BF	22	A	+2,100.0%	+21
	Detinue	DT	18	A	+125.0%	+1(
	Abstract	AJ	17	▼	-62.2%	-28
	Motion for Judgment	MJ	16	▼	-68.6%	-35
	Tenants Assertion	TA	15	▼	-21.1%	-4
	Counter Claim	CC	6	\leftrightarrow		
	Capias	CA	3	A	-	+3
	Petition-Restore Arms	PR	2	A	+100.0%	+1
	Overweight	OC	1	▼	-66.7%	-2
	Total		4,144	A	13.0%	+476
Civil	Mental Commitment	MC	1,184	A	+3.1%	+36
Commitments	Other	OT	500	▼	-1.0%	-5
	Temporary Detention Order	TD	151	▼	-10.1%	-17
	Emergency Custody Order	EC	52	A	+26.8%	+11
	Total		1,887	A	1.3%	+25
	GRAND TOTAL		17,072	A	27.6%	+3,691

 $[\]ensuremath{^{*}}$ Compared to same time period as previous year

^{**} Case Type Categories are defined in the 2017 Virginia Judicial Workload Assessment

January 2024 thru October 2024 Dispositions (Compared to January 2023 thru October 2023)

WilliamsburgDistrict: 9 FIPS: 830

Dispositions by Major Case Category**				
Category	Summary	Change	% Change	Absolute Change
Felony	540	A	+16.4%	+76
Garnishment	851	A	+4.3%	+35
General Civil	1,803	A	+47.5%	+581
Infraction/Civil Violation	6,697	A	+61.9%	+2,561
Involuntary Civil Commitments	500	▼	-1.0%	-5
Landlord /Tenant	938	▼	-6.6%	-66
Misdemeanor	3,180	▼	+20.0%	+529
Other	2,364			0
Protective Orders	199	▼	-9.1%	-20
GRAND TOTAL	17,072	A	27.6%	+3,691

^{*} Compared to same time period as previous year

2) _ .

January 2024 thru October 2024 Dispositions (Compared to January 2023 thru October 2023)

District: 9 FIPS: 199

York

2024 Overall GRAND TOTAL Distribution of Caseload Change* Percentage (%) of Caseload 2024 +3,031 11% +99 5.0% ▲ Criminal 11.2% Criminal 2,069 12.8% 18,407 69% 69.1% 12,728 24.7% ▲ +2,523 66.4% Civil Civil 3,512 19% 12.1% ▲ +378 20.4% 19.1% **Civil Commitments** 1% 46.3% +31 **Civil Commitments** 0.4% 0.5% 2023 98 +3,031 **GRAND TOTAL** 18,407 100% 19.7% ▲ **GRAND TOTAL** 100% 100%

Dispositions by Division & Code

Division	Case Type Description	Code	Summary	Change	% Change	Absolute Change
Criminal	Misdemeanor	M	1,182	▼	-2.9%	-35
Criminai	Felony	F	527	A	+16.3%	+74
	Capias	CA	210	A	+18.0%	+32
	Show Cause	SC	97	A	+10.2%	+9
	Civil Violation	CV	53	A	+55.9%	+19
	Total		2,069	A	5.0%	+99
Traffic	Infraction	I	9,946	A	+25.1%	+1,996
Harric	Misdemeanor	M	2,698	A	+25.1%	+542
	Capias	CA	43	▼	-8.5%	-4
	Felony	F	27	▼	-3.6%	-1
	Show Cause	SC	13	▼	-38.1%	-8
	Restricted Operators License	RL	1	▼	-50.0%	-1
	Civil Violation	CV	0	▼	-100.0%	-1
	Total		12,728	A	24.7%	+2,523
Civil	Warrant in Debt	WD	1,501	A	+34.7%	+387
	Garnishment	GA	790	▼	-8.1%	-70
	Unlawful Detainer	UD	580	▼	-8.7%	-55
	Other	OT	181	A	+30.2%	+42
	Admin License	AL	99	A	+83.3%	+45
	Impoundment	IM	81	A	+102.5%	+41
	Preliminary Protective Order	PP	67	A	+3.1%	+2
	Protective Order	PO	53	▼	-20.9%	-14
	Abstract	AJ	50	A	+51.5%	+17
	Motion for Judgment	MJ	34	▼	-10.5%	-4
	Interrogatory	IN	24	A	+4.3%	+1
	Zoning Violation	ZO	21	▼	-38.2%	-13
	Detinue	DT	10	A	+233.3%	+7
	Show Cause	SC	10	▼	-23.1%	-3
	Tenants Assertion	TA	6	▼	-14.3%	-1
	Counter Claim	CC	3	\leftrightarrow		-
	Overweight	oc	1	<u> </u>	-	+1
	Petition-Restore Arms	PR	1		-50.0%	-1
	Capias	CA	0	▼	-100.0%	-2
	Restricted Operators License	RL	0	▼	-100.0%	-1
,	Third Party Claim	TH	0	•	-100.0%	
	Total		3,512		12.1%	+378
Civil	Temporary Detention Order	TD	68	A	+54.5%	+24
Commitments	Emergency Custody Order	EC	26	<u> </u>	+44.4%	+8
	Medical Emergency Temporary Detention Order	MT	4	•	-20.0%	
	Total		98	A	46.3%	+31
	GRAND TOTAL		18,407	A	19.7%	+3,031

Dispositions by Major Case Category**

Category	Summary	Change	% Change	Absolute Change
Felony	554	A	+15.2%	+73
Garnishment	814	▼	-7.8%	-69
General Civil	1,564	A	+33.9%	+396

^{*} Compared to same time period as previous year

^{**} Case Type Categories are defined in the 2017 Virginia Judicial Workload Assessment

CDCC -	CCMS CA	CEI UVD CI	ΛΤΙΟΤΙΛΟ Λ	JE THE CEN	ERAL DISTRIC	T COLIDTS
CF 33 -	GCIVIS CA	JLLUAD JI	WITO ITCO C	/I IIIL OLIN	FIVAL DISTINIC	I COUNIS

January 2024 thru October 2024 Dispositions (Compared to January 2023 thru October 2023)

York District: 9 FIPS: 199

GRAND TOTAL	18,407	A	19.7%	+3,031
Protective Orders	120	▼	-9.1%	-12
Other	867	A	+28.4%	+192
Misdemeanor	3,902	▼	+14.4%	+492
Landlord /Tenant	586	▼	-8.7%	-56
Infraction/Civil Violation	10,000	A	+25.2%	+2,015
Infrantian (Civil Violetian	10,000		. 25 20/	. 2.01

AppomattoxDistrict: 10 FIPS: 011

January 2024 thru October 2024 Dispositions (Compared to January 2023 thru October 2023)

2024 Overall GRAND TOTAL Distribution of Caseload		Change*		Percentage (%) of Caseload					
4,008	+381 10.5%	Criminal Traffic	414 2,688	10% 67%	-28.6% ▼ 14.9% ▲	-166 +348	Criminal Traffic	<u>2023</u> 16.0% 64.5%	2024 10.3% 67.1%
2024	\uparrow	Civil Civil Commitments	884	22% 1%	29.2% ▲ -4.3% ▼	+200	Civil Civil Commitments	18.9% 0.6%	22.1% 0.5%
	_	GRAND TOTAL	4,008	100%	10.5% ▲	+381	GRAND TOTAL	100%	100%

Dispositions by Division & Code

Division	Case Type Description	Code	Summary	Change	% Change	Absolute Change
Criminal	Misdemeanor	M	218	▼	-37.9%	-133
Criminal	Felony	F	100	▼	-4.8%	-5
	Capias	CA	54	A	+8.0%	+4
	Show Cause	SC	27	▼	-34.1%	-14
	Civil Violation	CV	15	▼	-54.5%	-18
	Total		414	▼	-28.6%	-166
Traffic	Infraction	I	2,285	A	+19.4%	+372
Hailic	Misdemeanor	M	372	▼	-2.1%	-8
	Show Cause	SC	12	▼	-36.8%	-7
	Capias	CA	10	▼	-23.1%	-3
	Felony	F	9	▼	-40.0%	-6
	Total		2,688	A	14.9%	+348
Civil	Warrant in Debt	WD	426	A	+61.4%	+162
CIVII	Garnishment	GA	199	▼	-10.0%	-22
	Detinue	DT	57	A	+62.9%	+22
	Unlawful Detainer	UD	42	▼	-16.0%	-8
	Other	OT	39	A	+14.7%	+5
	Preliminary Protective Order	PP	33	A	+83.3%	+15
	Protective Order	PO	33	A	+94.1%	+16
	Show Cause	SC	18	A	+157.1%	+11
	Admin License	AL	12	▼	-50.0%	-12
	Impoundment	IM	6	A	+20.0%	+1
	Bond Forfeiture	BF	5	A	+66.7%	+2
	Interrogatory	IN	4	A	-	+4
	Zoning Violation	ZO	4	A	-	+4
	Abstract	AJ	3	▼	-40.0%	-2
	Capias	CA	1	A	-	+1
	Motion for Judgment	MJ	1	A	-	+1
	Restricted Operators License	RL	1	A	-	+1
	Petition-Restore Arms	PR	0	▼	-100.0%	-1
	Total		884	A	29.2%	+200
Civil	Emergency Custody Order	EC	13	A	+44.4%	+4
Commitments Commit	Temporary Detention Order	TD	8	▼	-33.3%	-4
Communication	Mental Commitment	MC	1	▼	-50.0%	-1
	Total		22	▼	-4.3%	-1
	GRAND TOTAL		4,008	A	10.5%	+381

Dispositions by Major Case Category**

Category	Summary	Change	% Change	Absolute Change
Felony	109	▼	-9.2%	-11
Garnishment	203	A	-8.1%	-18
General Civil	488	A	+62.1%	+187
Infraction/Civil Violation	2,300	▼	+18.2%	+354
Landlord /Tenant	42	▼	-16.0%	-8
Misdemeanor	595	A	-18.6%	-136
Other	205	A	-8.1%	-18

 $[\]ensuremath{^{*}}$ Compared to same time period as previous year

^{**} Case Type Categories are defined in the 2017 Virginia Judicial Workload Assessment

January 2024 thru October 2024 Dispositions (Compared to January 2023 thru October 2023)

AppomattoxDistrict: 10 FIPS: 011

 Protective Orders
 66
 ▲
 +88.6%
 +3

 GRAND TOTAL
 4,008
 ▲
 10.5%
 +38

The data reported reflect the case management system. The case types reported may not necessitate judicial involvement.

11/15/2024 10:50:59AM

Buckingham

January 2024 thru October 2024 Dispositions (Compared to January 2023 thru October 2023)

District: 10 FIPS: 029

2024 Overall GRAND TOTAL Distribution of Caseload Change*		e*	Percentage (%) of Caselo	oad					
1 2 5 6 0	+614	Criminal Traffic	533 2,304	15% 65%	10.8% ▲ 21.0% ▲	+52 +400	Criminal Traffic	<u>2023</u> 16.3% 64.4%	2024 14.9% 64.6%
2024	lack	Civil	704	20%	30.9% ▲	+166	Civil	18.2%	19.7%
2023		Civil Commitments	28	1%	-12.5% ▼	-4	Civil Commitments	1.1%	0.8%
		GRAND TOTAL	3,569	100%	20.8% ▲	+614	GRAND TOTAL	100%	100%

Dispositions by Division & Code

Division	Case Type Description	Code	Summary	Change	% Change	Absolute Change
Criminal	Misdemeanor	M	309	A	+9.6%	+27
Criminal	Felony	F	138	A	+6.2%	+8
	Show Cause	SC	44	A	+15.8%	+6
	Capias	CA	32	A	+45.5%	+10
	Civil Violation	CV	10	A	+11.1%	+1
	Total		533	A	10.8%	+52
Traffic	Infraction	I	1,843	A	+17.7%	+277
Haine	Misdemeanor	M	448	A	+36.6%	+120
	Show Cause	SC	6	▼	-25.0%	-2
	Civil Violation	CV	4	A	-	+4
	Felony	F	2	A	+100.0%	+1
	Capias	CA	1	\leftrightarrow		_
	Total		2,304	A	21.0%	+400
Civil	Warrant in Debt	WD	354	A	+71.0%	+147
CIVII	Garnishment	GA	134	A	+7.2%	+9
	Other	OT	55	A	+12.2%	+6
	Impoundment	IM	40	A	+53.8%	+14
	Unlawful Detainer	UD	30	▼	-44.4%	-24
	Admin License	AL	26	A	+30.0%	+6
	Preliminary Protective Order	PP	26	▼	-3.7%	-1
	Protective Order	PO	21	A	+50.0%	+7
	Detinue	DT	10	A	+66.7%	+4
	Show Cause	SC	3	▼	-40.0%	-2
	Interrogatory	IN	2	A	+100.0%	+1
	Motion for Judgment	MJ	2	▼	-33.3%	-1
	Bond Forfeiture	BF	1	A	-	+1
	Overweight	OC	0	▼	-100.0%	-1
	Total		704	<u> </u>	30.9%	+166
Civil	Temporary Detention Order	TD	23	\leftrightarrow		-
Commitments	Emergency Custody Order	EC	4	▼	-42.9%	-3
	Mental Commitment	MC	1	A	-	+1
	Other	ОТ	0	▼	-100.0%	-1
	Petition	PT	0		-100.0%	
	Total		28	▼	-12.5%	-4
	GRAND TOTAL		3,569	A	20.8%	+614

Summary	Change	% Change	Absolute Change
140	A	+6.9%	+9
136	A	+7.9%	+10
369	A	+68.5%	+150
1,857	A	+17.8%	+281
0	▼	-100.0%	-2
30	▼	-44.4%	-24
757	A	+24.1%	+147
233	A	+18.9%	+37
	140 136 369 1,857 0 30 757	140	140

 $[\]ensuremath{^{*}}$ Compared to same time period as previous year

^{**} Case Type Categories are defined in the 2017 Virginia Judicial Workload Assessment

The data reported reflect the case management system. The case types reported may not necessitate judicial involvement.

January 2024 thru October 2024 Dispositions (Compared to January 2023 thru October 2023)

BuckinghamDistrict: 10 FIPS: 029

Source: SCV-SQL-Information

 Protective Orders
 47
 ▲
 +14.6%
 +614

 GRAND TOTAL
 3,569
 ▲
 20.8%
 +614

Charlotte

January 2024 thru October 2024 Dispositions (Compared to January 2023 thru October 2023)

District: 10 FIPS: 037



Dispositions by Division & Code

Division	Case Type Description	Code	Summary	Change	% Change	Absolute Change
Criminal	Misdemeanor	M	227	A	+17.6%	+34
Criminal	Felony	F	118	A	+49.4%	+39
	Show Cause	SC	35	A	+34.6%	+9
	Capias	CA	19	▼	-55.8%	-24
	Civil Violation	CV	3	A	+50.0%	+1
	Total		402	A	17.2%	+59
Traffic	Infraction	I	1,885	▼	-48.2%	-1,756
Hailic	Misdemeanor	M	404	▼	-18.7%	-93
	Show Cause	SC	13	▼	-53.6%	-15
	Capias	CA	8	▼	-81.8%	-36
	Felony	F	8	A	+33.3%	+2
	Total		2,318	▼	-45.0%	-1,898
Civil	Warrant in Debt	WD	282	A	+11.9%	+30
CIVII	Garnishment	GA	111	A	+3.7%	+4
	Other	OT	36	▼	-29.4%	-15
	Unlawful Detainer	UD	21	▼	-54.3%	-25
	Bond Forfeiture	BF	11	A	+450.0%	+9
	Impoundment	IM	11	▼	-21.4%	-3
	Preliminary Protective Order	PP	9	▼	-50.0%	-9
	Protective Order	PO	9	▼	-47.1%	-8
	Admin License	AL	8	▼	-27.3%	-3
	Detinue	DT	5	A	+400.0%	+4
	Abstract	AJ	2	A	+100.0%	+1
	Overweight	OC	2	A	-	+2
	Tenants Assertion	TA	1	A	-	+1
	Interrogatory	IN	0	▼	-100.0%	-3
	Show Cause	SC	0	▼	-100.0%	-5
	Total		508	▼	-3.8%	-20
Civil	Temporary Detention Order	TD	12	\leftrightarrow		-
Commitment	Emergency Custody Order	EC	1_	\leftrightarrow		_
	Total		13		0.0%	0
	GRAND TOTAL		3,241	▼	-36.5%	-1,859

Dispositions by Major Case Category**

GRAND TOTAL	3,241	▼	-36.5%	-1,859
Protective Orders	18	▼	-48.6%	-17
Other	155	_	-33.8%	-79
Misdemeanor	631	▼	-8.6%	-59
Landlord /Tenant	22	A	-52.2%	-24
Infraction/Civil Violation	1,890	A	-48.1%	-1,753
General Civil	288	A	+12.1%	+31
Garnishment	111	▼	+0.9%	+1
Felony	126	A	+48.2%	+41
Category	Summary	Change	% Change	Absolute Change

^{*} Compared to same time period as previous year

^{**} Case Type Categories are defined in the 2017 Virginia Judicial Workload Assessment

CumberlandDistrict: 10 FIPS: 049

January 2024 thru October 2024 Dispositions (Compared to January 2023 thru October 2023)

2024 Overall GRAND TOTAL Distribution of Caseload Change* Percentage (%) of Caseload 2023 6.5% 2024 7% 7.1% -19 Criminal Criminal 184 -9.4% **▼** 2,602 -16.4% 77% -531 1,995 -21.0% **T** 81.1% 76.7% Civil Civil 410 16% 11.4% ▲ +42 11.8% 15.8% 2024 ■ **Civil Commitments** 0% 2023 -23.5% **T Civil Commitments** 0.5% 0.5% -4 13 **GRAND TOTAL** 2,602 100% -16.4% **T** -512 **GRAND TOTAL** 100% 100%

Dispositions by Division & Code

Division	Case Type Description	Code	Summary	Change	% Change	Absolute Change
Criminal	Misdemeanor	M	129	▼	-7.2%	-10
Criminai	Felony	F	30	▼	-3.2%	-1
	Show Cause	SC	12	▼	-7.7%	-1
	Capias	CA	11	A	+10.0%	+1
	Civil Violation	CV	2	▼	-80.0%	-8
	Total		184	▼	-9.4%	-19
Traffic	Infraction	I	1,673	▼	-22.9%	-496
Hallic	Misdemeanor	M	309	▼	-9.4%	-32
	Capias	CA	6	\Leftrightarrow		-
	Show Cause	SC	6	▼	-33.3%	-3
	Felony	F	11_	\leftrightarrow		_
	Total		1,995	▼	-21.0%	-531
Civil	Warrant in Debt	WD	205	A	+50.7%	+69
CIVII	Garnishment	GA	90	▼	-20.4%	-23
	Other	ОТ	38	▼	+40.7%	+11
	Unlawful Detainer	UD	28	▼	-39.1%	-18
	Preliminary Protective Order	PP	22	A	+15.8%	+3
	Protective Order	PO	11	A	+266.7%	+8
	Admin License	AL	4	▼	-50.0%	-4
	Abstract	AJ	3	A	-	+3
	Impoundment	IM	3	▼	-70.0%	-7
	Detinue	DT	2	\leftrightarrow		-
	Show Cause	SC	2	\leftrightarrow		-
	Overweight	OC	1	A	-	+1
	Restricted Operators License	RL	1	A	_	+1
	Interrogatory	IN	0		-100.0%	-1
	Motion for Judgment	MJ	0	▼	-100.0%	-1
	Total		410		11.4%	+42
Civil	Temporary Detention Order	TD	8	▼	-33.3%	-4
Commitment	Emergency Custody Order	EC	5	\leftrightarrow	<u> </u>	
	Total		13	▼	-23.5%	-4
	GRAND TOTAL		2,602	V	-16.4%	-512

Category	Summary	Change	% Change	Absolute Change
Felony	31	▼	-3.1%	-1
Garnishment	90	▼	-21.1%	-24
General Civil	207	▼	+46.8%	+66
Infraction/Civil Violation	1,676	_	-23.1%	-503
Landlord /Tenant	28	▼	-39.1%	-18
Misdemeanor	439	A	-8.5%	-41
Other	98	_	-2.0%	-2
Protective Orders	33	A	+50.0%	+11
GRAND TOTAL	2,602	▼	-16.4%	-512

^{*} Compared to same time period as previous year

 $^{^{\}star\star}$ Case Type Categories are defined in the 2017 Virginia Judicial Workload Assessment

The data reported reflect the case management system. The case types reported may not necessitate judicial involvement.

January 2024 thru October 2024 Dispositions (Compared to January 2023 thru October 2023)

Halifax
District: 10 FIPS: 083

2024 Overall GRAND TOTAL Distribution of Caseload Change* Percentage (%) of Caseload 2023 14.9% 2024 -388 16% 16.2% +64 Criminal 1,422 4.7% ▲ Criminal 8,755 -4.2% 64% -552 5,579 -9.0% **▼** 67.1% 63.7% Civil Civil 19% 5.3% ▲ +84 17.3% 19.0% 2024 ■ 1,667 **Civil Commitments** 2023 1% 22.5% +16 **Civil Commitments** 0.8% 1.0% 87 **GRAND TOTAL** 8,755 100% -4.2% **T** -388 **GRAND TOTAL** 100% 100%

Dispositions by Division & Code

Case Type Description	Code	Summary	Change	0/ 61	
	Coue	Summary	Change	% Change	Absolute Change
Misdemeanor	M	806	A	+10.1%	+74
Felony	F	291	▼	-7.6%	-24
Capias	CA	150	A	+10.3%	+14
Show Cause	SC	127	A	+13.4%	+15
Civil Violation	CV		▼	-36.0%	-18
Restricted Operators License	RL	16	A	+45.5%	+5
Motion	MO	0	▼	-100.0%	-2
Total		1,422	A	4.7%	+64
Infraction	I	4,302	▼	-14.3%	-717
Misdemeanor	M	1,154	A	+16.1%	+160
Show Cause	SC	57	A	+16.3%	+8
Capias	CA	52	A	+15.6%	+7
Restricted Operators License	RL	7	A	+16.7%	+1
Felony	F	5	▼	-72.2%	-13
Civil Violation	CV	1	A	-	+1
Motion	MO	1	A	-	+1
Total		5,579	▼	-9.0%	-552
Warrant in Debt	WD	761	A	+27.5%	+164
Garnishment	GA	447	▼	-1.3%	-6
Other	OT	113	▼	-5.8%	-7
Unlawful Detainer	UD	90	▼		-39
Detinue	DT		▼		-30
Preliminary Protective Order	PP	60	A		+8
Admin License	AL		▼		-6
Protective Order	PO		A		+14
Bond Forfeiture	BF	16	▼	-5.9%	-1
Impoundment	IM	9	▼		-16
Interrogatory	IN	7	A		+6
Show Cause	SC	6	A		+4
Petition-Restore Arms	PR	4	A	+33.3%	+1
Motion for Judgment	MJ	2	\leftrightarrow		-
Abstract	AJ	1	▼	-87.5%	-7
Capias	CA	1	A	-	+1
Overweight	OC	0	▼		-1
Tenants Assertion	TA	0		-100.0%	-1
Total		1,667	A	5.3%	+84
Temporary Detention Order	TD	54	A	+17.4%	+8
Emergency Custody Order	EC	32	A	+33.3%	+8
Mental Commitment	MC	1	A	-	+1
Medical Emergency Temporary Detention Order	MT	0	▼	-100.0%	-1
Total		87	A	22.5%	+16
GRAND TOTAL		8,755	▼	-4.2%	-388
	Felony Capias Show Cause Civil Violation Restricted Operators License Motion Total Infraction Misdemeanor Show Cause Capias Restricted Operators License Felony Civil Violation Motion Total Warrant in Debt Garnishment Other Unlawful Detainer Detinue Preliminary Protective Order Admin License Protective Order Bond Forfeiture Impoundment Interrogatory Show Cause Petition-Restore Arms Motion for Judgment Abstract Capias Overweight Tenants Assertion Total Temporary Detention Order Emergency Custody Order Mental Commitment Medical Emergency Temporary Detention Order Total	Felony Capias CA Show Cause Civil Violation Restricted Operators License Motion Total Infraction Infraction Misdemeanor Show Cause Capias Capias Capias CA Restricted Operators License RL Felony Folivil Violation Total Warrant in Debt Garnishment Cother Unlawful Detainer Detinue Preliminary Protective Order Admin License Protective Order Bond Forfeiture Impoundment Interrogatory Show Cause SC Capias CA Restricted Operators License RL Felony Fivil Violation MO Total Warrant in Debt Garnishment GA Other Unlawful Detainer Detinue Preliminary Protective Order Admin License AL Protective Order Bond Forfeiture BF Impoundment Interrogatory Show Cause Petition-Restore Arms Motion for Judgment Abstract Capias Overweight OC Tenants Assertion Total Temporary Detention Order Emergency Custody Order Medical Emergency Temporary Detention Order MT Medical Emergency Temporary Detention Order MT Medical Emergency Temporary Detention Order MT Total	Felony F 291 Capias CA 150 Show Cause SC 127 Civil Violation CV 32 Restricted Operators License RL 16 Motion MO 0 Total 1,422 Infraction I 4,302 Misdemeanor M 1,154 Show Cause SC 57 Capias CA 52 Restricted Operators License RL 7 Felony F 5 Civil Violation CV 1 Motion MO 1 Total 5,579 Warrant in Debt WD 761 Garnishment GA 447 Other OT 113 Unlawful Detainer UD 90 Detinue DT 62 Preliminary Protective Order PP 60 Admit License AL 57	Felony	Felony

Dispositions by Major Case Category**

Category	Summary	Change	% Change	Absolute Change
Felony	296	▼	-11.1%	-37
Garnishment	454	A		0

 $[\]ensuremath{^{*}}$ Compared to same time period as previous year

^{**} Case Type Categories are defined in the 2017 Virginia Judicial Workload Assessment

CDCC	CCNIC CACELOAD	CTATICTICS OF T		DISTRICT COURTS
LP33 -	GUIVIN CANFI CALL	STATISTICS OF	I MF (3FNFKAI	DISTRICT COURTS

January 2024 thru October 2024 Dispositions (Compared to January 2023 thru October 2023)

Halifax
District: 10 FIPS: 083

General Civil	836	A	+19.1%	+134
Infraction/Civil Violation	4,335	A	-14.5%	-735
Landlord /Tenant	90	▼	-30.8%	-40
Misdemeanor	1,983	A	+13.8%	+240
Other	670	A	+4.4%	+28
Protective Orders	91	A	+31.9%	+22
GRAND TOTAL	8,755	▼	-4.2%	-388

LunenburgDistrict: 10 FIPS: 111

January 2024 thru October 2024 Dispositions (Compared to January 2023 thru October 2023)

2024 Overall GRAND TOTAL		Distribution of Caseload		Change*		Percentage (%) of Caselo	Percentage (%) of Caseload		
1,897	+121	Criminal Traffic	295 1,135	16% 60%	13.0% ▲ 3.2% ▲	+34	Criminal Traffic	<u>2023</u> 14.7% 61.9%	2024 15.6% 59.8%
2024 2023	' ↑	Civil Commitments	449	24% 1%	12.3% ▲ 20.0% ▲	+49 +3	Civil Civil Commitments	22.5% 0.8%	23.7% 0.9%
		GRAND TOTAL	1,897	100%	6.8% ▲	+121	GRAND TOTAL	100%	100%

Dispositions by Division & Code

Division	Case Type Description	Code	Summary	Change	% Change	Absolute Change
Criminal	Misdemeanor	M	171	A	+22.1%	+31
Criminal	Felony	F	69	A	+60.5%	+26
	Show Cause	SC	31	▼	-11.4%	-4
	Capias	CA	17	▼	-45.2%	-14
	Civil Violation	CV	7	▼	-41.7%	-5
	Total		295	A .	13.0%	+34
Traffic	Infraction	I	906	A	+16.2%	+126
Hairic	Misdemeanor	M	222	▼	-14.0%	-36
	Show Cause	SC	4	▼	-85.2%	-23
	Capias	CA	2	▼	-94.1%	-32
	Felony	F	1	\leftrightarrow		_
	Total		1,135	A	3.2%	+35
Civil	Warrant in Debt	WD	241	A	+92.8%	+116
CIVII	Garnishment	GA	93	▼	-3.1%	-3
	Unlawful Detainer	UD	41	▼	-28.1%	-16
	Other	OT	34		-29.2%	-14
	Preliminary Protective Order	PP	18	▼	-40.0%	-12
	Protective Order	PO	16	▼	-48.4%	-15
	Abstract	AJ	1	▼	-50.0%	-1
	Admin License	AL	1	▼	-50.0%	-1
	Detinue	DT	1	▼	-75.0%	-3
	Interrogatory	IN	1	A	-	+1
	Motion for Judgment	MJ	1	▼	-66.7%	-2
	Show Cause	SC	1	\leftrightarrow		-
	Petition-Restore Arms	PR	0		-100.0%	-1
	Total		449	A	12.3%	+49
Civil	Temporary Detention Order	TD	10	A	+25.0%	+2
Commitments	Emergency Custody Order	EC	8		+14.3%	+1
Commitments	Total		18	A	20.0%	+3
	GRAND TOTAL		1,897	A	6.8%	+121

Dispositions by Major Case Category**

Summary	Change	% Change	Absolute Change
70	A	+59.1%	+26
94	A	-2.1%	-2
244	A	+83.5%	+111
913	▼	+15.3%	+121
41	▼	-28.1%	-16
393	A	-1.3%	-5
108	▼	-44.6%	-87
34	▼	-44.3%	-27
1,897	A	6.8%	+121
	70 94 244 913 41 393 108 34	70	70

 $[\]ensuremath{^{*}}$ Compared to same time period as previous year

^{**} Case Type Categories are defined in the 2017 Virginia Judicial Workload Assessment

Mecklenburg District: 10 FIPS: 117

January 2024 thru October 2024 Dispositions (Compared to January 2023 thru October 2023)

2024 Overall GRAND TOTA	Distribution of Caseloa	Distribution of Caseload			ge*	Percentage (%) of Case	Percentage (%) of Caseload		
+2,10	7						2023	2024	
1/1	Criminal	1,476	10%	23.6% ▲	+282	Criminal	9.6%	10.1%	
14,550 16.9	⁷ ○ Traffic	10,624	73%	15.4% ▲	+1,419	Traffic	73.9%	73.0%	
2024	Civil	2,363	16%	19.9% ▲	+393	Civil	15.8%	16.2%	
2023	Civil Commitments	93	1%	16.3% ▲	+13	Civil Commitments	0.6%	0.6%	
	GRAND TOTAL	14,556	100%	16.9% ▲	+2,107	GRAND TOTAL	100%	100%	

Dispositions by Division & Code

Division	Case Type Description	Code	Summary	Change	% Change	Absolute Change
Criminal	Misdemeanor	M	892	A	+42.3%	+265
Criminal	Felony	F	263	▼	-9.3%	-27
	Show Cause	SC	162	A	+20.0%	+27
	Capias	CA	122	A	+9.9%	+11
	Civil Violation	CV	37	A	+19.4%	+6
	Total		1,476	A	23.6%	+282
Traffic	Infraction	I	7,973	A	+12.7%	+901
Hailic	Misdemeanor	M	2,587	A	+25.2%	+521
	Show Cause	SC	25	A	+56.3%	+9
	Capias	CA	24	▼	-29.4%	-10
	Felony	F	13	▼	-18.8%	-3
	Civil Violation	CV	2	A	+100.0%	+1
	Total		10,624	A	15.4%	+1,419
Civil	Warrant in Debt	WD	1,347	A	+38.4%	+374
CIVII	Garnishment	GA	407	A	+11.2%	+41
	Unlawful Detainer	UD	138	▼	-28.9%	-56
	Detinue	DT	136	A	+5.4%	+ 7
	Other	OT	99	lacktriangledown	+5.3%	+ 5
	Protective Order	PO	57	A	+42.5%	+17
	Preliminary Protective Order	PP	50	▼	-9.1%	-5
	Bond Forfeiture	BF	41	A	+20.6%	+ 7
	Admin License	AL	35	▼	-12.5%	-5
	Impoundment	IM	25	A	+13.6%	+3
	Abstract	AJ	8	▼	-27.3%	-3
	Motion for Judgment	MJ	8	A	+300.0%	+6
	Interrogatory	IN	7	A	+40.0%	+2
	Show Cause	SC	3	▼	-25.0%	-1
	Petition-Restore Arms	PR	1	A	-	+1
	Tenants Assertion	TA	1	\leftrightarrow		-
	Total		2,363	A	19.9%	+393
Civil	Temporary Detention Order	TD	54	A	+22.7%	+10
Commitments	Emergency Custody Order	EC	36	A	+9.1%	+3
	Mental Commitment	MC	3	\leftrightarrow		-
	Total		93	A	16.3%	+13
	GRAND TOTAL		14,556	A	16.9%	+2,107

Category	Summary	Change	% Change	Absolute Change
Felony	276	▼	-9.8%	-30
Garnishment	414	A	+11.6%	+43
General Civil	1,496	A	+34.3%	+382
Infraction/Civil Violation	8,012	A	+12.8%	+908
Landlord /Tenant	139	▼	-28.7%	-56
Misdemeanor	3,479	A	+29.2%	+786
Other	633	A	+10.9%	+62
Protective Orders	107	A	+12.6%	+12

^{*} Compared to same time period as previous year

^{**} Case Type Categories are defined in the 2017 Virginia Judicial Workload Assessment

The data reported reflect the case management system. The case types reported may not necessitate judicial involvement.

MecklenburgDistrict: 10 FIPS: 117

January 2024 thru October 2024 Dispositions (Compared to January 2023 thru October 2023)

GRAND TOTAL 14,556 ▲ 16.9% +2,107

Prince Edward

January 2024 thru October 2024 Dispositions (Compared to January 2023 thru October 2023)

District: 10 FIPS: 147



Dispositions by Division & Code

Division	Con Turn Description	Code	-	al.	07.61	
	Case Type Description		Summary	Change	% Change	Absolute Change
Criminal	Misdemeanor	M	598		+21.1%	+104
	Felony	F	146		-5.2%	-8
	Show Cause	SC	131	<u> </u>	-3.7%	-5
	Capias	CA	61	<u> </u>	-11.6%	-8
	Civil Violation	CV	44		+69.2%	+18
	Total		980		11.5%	+101
Traffic	Infraction	I	4,560	▼	-13.0%	-681
Harrie	Misdemeanor	M	620	A	+5.6%	+33
	Capias	CA	19	A	+216.7%	+13
	Show Cause	SC	13	A	+8.3%	+1
	Felony	F	12	A	+100.0%	+6
	Civil Violation	CV	1		_	+1
	Total		5,225	▼	-10.7%	-627
Civil	Warrant in Debt	WD	546	A	+81.4%	+245
CIVII	Garnishment	GA	376	▼	-0.5%	-2
	Unlawful Detainer	UD	188	▼	-20.7%	-49
	Detinue	DT	144	▼	-4.6%	-7
	Other	OT	75	▼	+5.6%	+4
	Admin License	AL	57	▼	-31.3%	-26
	Preliminary Protective Order	PP	27	A	+50.0%	+9
	Show Cause	SC	16	A	+300.0%	+12
	Protective Order	PO	13	▼	-7.1%	-1
	Interrogatory	IN	6	A	+200.0%	+4
	Motion for Judgment	MJ	3	A	+50.0%	+1
	Abstract	AJ	2	A	-	+2
	Tenants Assertion	TA	2	A	_	+2
	Impoundment	IM	1	▼	-50.0%	-1
	Restricted Operators License	RL	1	A	-	+1
	Detinue Seizure	DZ	0	▼	-100.0%	-3
	Overweight	OC	0	V	-100.0%	-1
	Third Party Claim	TH	0	▼	-100.0%	-1
	Total		1,457	A	14.9%	+189
Civil	Temporary Detention Order	TD	54	A	+3.8%	+2
	Francisco de Cueta de Oudan	EC	27	▼	-10.0%	-3
Commitments	Medical Emergency Temporary Detention Order	MT	2	A	+100.0%	+1
	Medical Emergency Custody Order	ME	0	▼	-100.0%	-1
	Mental Commitment	MC	0	▼ ·	-100.0%	-1
	Total		83	▼	-2.4%	-2

Category	Summary	Change	% Change	Absolute Change
Felony	158	A	-1.3%	-2
Garnishment	382	A	+0.5%	+2
General Civil	694	▼	+51.2%	+235
Infraction/Civil Violation	4,605	A	-12.6%	-663
Landlord /Tenant	190	A	-19.8%	-47

 $[\]ensuremath{^{*}}$ Compared to same time period as previous year

^{**} Case Type Categories are defined in the 2017 Virginia Judicial Workload Assessment

The data reported reflect the case management system. The case types reported may not necessitate judicial involvement.

CPSS - GCMS CASELOAD STATISTICS OF THE GENERAL DISTRICT COURTS
--

Prince Edward District: 10 FIPS: 147

January 2024 thru October 2024 Dispositions (Compared to January 2023 thru October 2023)	
	_

GRAND TOTAL	7,745		-4.2%	-339
Protective Orders	40	A	+25.0%	+8
Other	457	_	-2.1%	-10
Misdemeanor	1,219	A	+12.8%	+138

January 2024 thru October 2024 Dispositions (Compared to January 2023 thru October 2023)

Amelia
District: 11 FIPS: 007

2024 Overall GRAND TOTAL Distribution of Caseload Percentage (%) of Caseload Change* 2023 10.2% 2024 +428 10% 19.0% 🔺 +51 10.4% Criminal 320 Criminal 3,064 16.2% 71% 70.8% 2,170 15.1% ▲ +285 71.5% Civil Civil 562 18% 21.1% +98 17.6% 18.3% **Civil Commitments** 0% 2023 -33.3% 🔻 -6 **Civil Commitments** 0.7% 0.4% 12 **GRAND TOTAL** 3,064 100% 16.2% ▲ +428 **GRAND TOTAL** 100% 100%

Dispositions by Division & Code

Division	Case Type Description	Code	Summary	Change	% Change	Absolute Change
Criminal	Misdemeanor	M	185	A	+20.9%	+32
Criminal	Felony	F	75	A	+8.7%	+6
	Show Cause	SC	28	A	+64.7%	+11
	Capias	CA	20	A	+25.0%	+4
	Civil Violation	CV	12	▼	-7.7%	-1
	Restricted Operators License	RL	0	▼	-100.0%	-1
	Total		320	A	19.0%	+51
Traffic	Infraction	I	1,639	A	+14.4%	+206
Haine	Misdemeanor	M	489	A	+18.4%	+76
	Show Cause	SC	21	\leftrightarrow		-
	Capias	CA	14	\Leftrightarrow		-
	Felony	F	4	\Leftrightarrow		-
	Restricted Operators License	RL	2	A	-	+2
	Civil Violation	CV	1		_	+1
	Total		2,170	A	15.1%	+285
Civil	Warrant in Debt	WD	316	A	+53.4%	+110
CIVII	Garnishment	GA	144	A	+22.0%	+26
	Admin License	AL	33	▼	-2.9%	-1
	Unlawful Detainer	UD	21	▼	-46.2%	-18
	Other	OT	12	A	-50.0%	-12
	Protective Order	PO	9	A	+28.6%	+2
	Abstract	AJ	7	\Leftrightarrow		-
	Impoundment	IM	6	▼	-25.0%	-2
	Preliminary Protective Order	PP	6	▼	-50.0%	-6
	Detinue	DT	4	A	+300.0%	+3
	Show Cause	SC	3	\leftrightarrow		-
	Petition-Restore Arms	PR	1	A	-	+1
	Counter Claim	CC	0	▼	-100.0%	-1
	Interrogatory	IN	0	▼	-100.0%	-2
	Motion for Judgment	MJ	0	▼	-100.0%	-2
	Total		562		21.1%	+98
Civil	Temporary Detention Order	TD	8	▼	-11.1%	-1
Commitments	Emergency Custody Order	EC	4		-55.6%	-5
	Total		12	▼	-33.3%	-6
	GRAND TOTAL		3,064	A	16.2%	+428

Category	Summary	Change	% Change	Absolute Change
Felony	79	A	+8.2%	+6
Garnishment	144	▼	+20.0%	+24
General Civil	322	A	+54.1%	+113
Infraction/Civil Violation	1,652	A	+14.2%	+206
Landlord /Tenant	21	▼	-46.2%	-18
Misdemeanor	676	A	+19.2%	+109
Other	155	▼	-4.9%	-8
Protective Orders	15	▼	-21.1%	-4

^{*} Compared to same time period as previous year

^{**} Case Type Categories are defined in the 2017 Virginia Judicial Workload Assessment

The data reported reflect the case management system. The case types reported may not necessitate judicial involvement.

January 2024 thru October 2024 Dispositions (Compared to January 2023 thru October 2023)

Amelia


District: 11 FIPS: 007

3,064 16.2% **GRAND TOTAL** +428

Dinwiddie

January 2024 thru October 2024 Dispositions (Compared to January 2023 thru October 2023)

District: 11 FIPS: 053



Dispositions by Division & Code

Division	Case Type Description	Code	Summary	Change	% Change	Absolute Change
Criminal	Misdemeanor	M	666	A	+40.2%	+191
Criminai	Felony	F	206	A	+7.9%	+15
	Capias	CA	87	A	+35.9%	+23
	Show Cause	SC	22	A	+46.7%	+7
	Civil Violation	CV	20	▼	-9.1%	-2
	Total		1,001	A	30.5%	+234
Traffic	Infraction	I	6,182	A	+22.6%	+1,14(
manne	Misdemeanor	M	2,275	A	+7.0%	+149
	Capias	CA	110	A	+22.2%	+2(
	Show Cause	SC	7	A	+16.7%	+1
	Felony	F	1	A	-	+1
	Restricted Operators License	RL	1	▼	-80.0%	-2
	Civil Violation	CV	0	▼	-100.0%	-3
	Other	0	0	▼	-100.0%	-6
	Total		8,576	A	17.8%	+1,298
Civil	Warrant in Debt	WD	662	A	+24.9%	+132
G.V	Garnishment	GA	545	A	+18.0%	+83
	Unlawful Detainer	UD	149	▼	-34.6%	-79
	Other	OT	75	▼	-29.9%	-32
	Protective Order	PO	40	A	+60.0%	+15
	Preliminary Protective Order	PP	36	\leftrightarrow		
	Admin License	AL	17	▼	-37.0%	-1(
	Show Cause	SC	16	▼	-5.9%	-
	Abstract	AJ	11	A	+57.1%	+4
	Detinue	DT	6	▼	-25.0%	-2
	Motion for Judgment	MJ	6	▼	-25.0%	-2
	Impoundment	IM	4	A	+33.3%	+ 1
	Interrogatory-Not	IC	3	A	+200.0%	+ 2
	Petition-Restore Arms	PR	3	▼	-50.0%	-3
	Capias	CA	1	A	-	+ 1
	Mechanic's Lien	ML	1	A	-	+
	Overweight	OC	0		-100.0%	
	Total		1,575		7.4%	+109
Civil	Other	OT	319	A	+14.7%	+41
Commitments	Mental Commitment	MC	213	▼	-11.3%	-27
	Temporary Detention Order	TD	31	A	+520.0%	+26
	Emergency Custody Order	EC	28		-58.8%	-4(
	Total		591		0.0%	(
	GRAND TOTAL		11,743	A	16.2%	+1,641

Category	Summary	Change	% Change	Absolute Change
Felony	207	A	+8.4%	+16
Garnishment	545	A	+18.0%	+83
General Civil	678	A	+22.6%	+125
Infraction/Civil Violation	6,202	▼	+22.2%	+1,128
Involuntary Civil Commitments	319	A	+14.7%	+41

 $[\]ensuremath{^{*}}$ Compared to same time period as previous year

^{**} Case Type Categories are defined in the 2017 Virginia Judicial Workload Assessment

The data reported reflect the case management system. The case types reported may not necessitate judicial involvement.

CPSS - GCMS CASELOAD STATISTICS OF THE GENERAL DISTRICT COURTS
January 2024 thru October 2024 Dispositions (Compared to January 2023 thru October 2023)

Di	nwiddie
District: 11	FIPS: 053

Landlord /Tenant	149	▼	-34.6%	-79
Misdemeanor	2,942	▼	+12.9%	+336
Other	625	A	-3.7%	-24
Protective Orders	76	A	+24.6%	+15
GRAND TOTAL	11,743	A	16.2%	+1,641

The data reported reflect the case management system. The case types reported may not necessitate judicial involvement.

11/15/2024 10:50:59AM Source: SCV-SQL-Information

^{*} Compared to same time period as previous year ** Case Type Categories are defined in the 2017 Virginia Judicial Workload Assessment

Nottoway
District: 11 FIPS: 135

January 2024 thru October 2024 Dispositions (Compared to January 2023 thru October 2023)

2024 Overall GRAND TOTAL Distribution of Caseload Change* Percentage (%) of Caseload 2023 13.8% 2024 +448 11% -60 Criminal 11.2% Criminal 519 -10.4% **T** 4,654 10.7% 62% 2,865 24.3% +560 54.8% 61.6% Civil Civil -0.5% **▼** 805 17% 19.2% 17.3% **Civil Commitments** 10% -9.4% **▼** -48 **Civil Commitments** 10.0% 2023 465 12.2% **GRAND TOTAL** 4,654 100% 10.7% 🔺 +448 **GRAND TOTAL** 100% 100%

Dispositions by Division & Code

Division	Case Type Description	Code	Summary	Change	% Change	Absolute Change
Criminal	Misdemeanor	M	312	A	+0.6%	+2
Criminal	Felony	F	109	▼	-35.9%	-61
	Show Cause	SC	44	A	+4.8%	+2
	Capias	CA	39	A	+5.4%	+2
	Civil Violation	CV	15	▼	-25.0%	-5
	Total		519	▼	-10.4%	-60
Traffic	Infraction	I	2,237	A	+21.3%	+393
Hanne	Misdemeanor	M	581	A	+42.8%	+174
	Show Cause	SC	23	▼	-11.5%	-3
	Capias	CA	17	▼	-29.2%	-7
	Felony	F	7	A	+250.0%	+5
	Civil Violation	CV	0	▼	-100.0%	-1
	Other	0	0	▼	-100.0%	-1
	Total		2,865	A	24.3%	+560
Civil	Warrant in Debt	WD	343	A	+21.2%	+60
Civii	Garnishment	GA	176	▼	-21.4%	-48
	Unlawful Detainer	UD	88	▼	-20.7%	-23
	Detinue	DT	82	A	+26.2%	+17
	Other	OT	43	▼	-10.4%	-5
	Admin License	AL	19	A	+18.8%	+3
	Preliminary Protective Order	PP	16	▼	-30.4%	-7
	Protective Order	PO	15	▼	-25.0%	-5
	Abstract	AJ	5	A	_	+5
	Show Cause	SC	5	A	+25.0%	+1
	Motion for Judgment	MJ	4	▼	-20.0%	-1
	Impoundment	IM	3	A	+200.0%	+2
	Counter Claim	CC	2	A	+100.0%	+1
	Bond Forfeiture	BF	1	A	_	+1
	Interrogatory	IN	1	▼	-80.0%	-4
	Petition-Restore Arms	PR	1	A	-	+1
	Tenants Assertion	TA	1	▼	-66.7%	-2
	Total		805	▼	-0.5%	-4
Civil	Mental Commitment	MC	324	▼	-30.5%	-142
Commitment	Other	ОТ	87	A	-	+87
	Temporary Detention Order	TD	38	A	+31.0%	+9
	Emergency Custody Order	EC	15	▼	-16.7%	-3
	Medical Emergency Temporary Detention Order	MT	1		_	+1
	Total		465	▼	-9.4%	-48
	45.445.545.4		4.654		10.70/	4.40

Dispositions by Major Case Category**

GRAND TOTAL

Summary	Change	% Change	Absolute Change
116	A	-32.6%	-56
177	▼	-22.7%	-52
434	A	+21.6%	+77
2,252	▼	+20.7%	+386
87	A	-	+87
	116 177 434 2,252	116	116

4,654

+448

10.7%

 $[\]ensuremath{^{*}}$ Compared to same time period as previous year

^{**} Case Type Categories are defined in the 2017 Virginia Judicial Workload Assessment

The data reported reflect the case management system. The case types reported may not necessitate judicial involvement.

CPSS - GCMS CASELOAD STATISTICS OF THE GENERAL DISTRICT COURTS
January 2024 thru October 2024 Dispositions (Compared to January 2023 thru October 2023)

N	ottoway
District: 11	FIPS: 135

Source: SCV-SQL-Information

Landlord /Tenant	89	▼	-21.9%	-25
Misdemeanor	893	A	+24.5%	+176
Other	575	_	-18.8%	-133
Protective Orders	31	▼	-27.9%	-12
GRAND TOTAL	4,654	A	10.7%	+448

PetersburgDistrict: 11 FIPS: 730

January 2024 thru October 2024 Dispositions (Compared to January 2023 thru October 2023)

2024 Overall GRAND	TOTAL	Distribution of Caseload	d		Chanc	qe*	Percentage (%) of Caselo	oad	
20,416	+80 0.4%	Criminal Traffic	2,788 6,813	14% 33%	40.5% ▲ -26.8% ▼	+804	Criminal Traffic	2023 9.8% 45.8%	2024 13.7% 33.4%
2024 2023	\uparrow	Civil Commitments	7,487 3,328	37% 16%	11.3% ▲ 43.6% ▲	+762 +1,011	Civil Commitments	33.1% 11.4%	36.7% 16.3%
		GRAND TOTAL	20,416	100%	0.4% ▲	+80	GRAND TOTAL	100%	100%

Dispositions by Division & Code

Division	Case Type Description	Code	Summary	Change	% Change	Absolute Change
Criminal	Misdemeanor	M	1,456	A	+33.0%	+361
Criminal	Felony	F	710	A	+50.4%	+238
	Capias	CA	375	A	+45.3%	+117
	Show Cause	SC	218	A	+70.3%	+90
	Civil Violation	CV	29	▼	-6.5%	-2
	Total		2,788	A .	40.5%	+804
Traffic	Infraction	I	4,482	▼	-34.4%	-2,350
Trainic	Misdemeanor	M	2,022	▼	-11.4%	-261
	Capias	CA	95	A	+28.4%	+21
	Civil Violation	CV	86	A	+855.6%	+77
	Felony	F	44	A	+12.8%	+5
	Other	0	41	A	+7.9%	+3
	Show Cause	SC	24	A	+84.6%	+11
	Restricted Operators License	RL	19_	▼	-13.6%	-3
	Total		6,813	▼	-26.8%	-2,497
Civil	Unlawful Detainer	UD	2,476	▼	-11.9%	-335
CIVII	Garnishment	GA	2,404	A	+36.1%	+638
	Warrant in Debt	WD	1,806	A	+32.8%	+446
	Other	OT	212	▼	-17.8%	-46
	Bond Forfeiture	BF	127	A	+429.2%	+103
	Preliminary Protective Order	PP	114	A	+52.0%	+39
	Protective Order	PO	93	A	+75.5%	+40
	Show Cause	SC	92	▼	-3.2%	-3
	Abstract	AJ	45	\leftrightarrow		-
	Motion for Judgment	MJ	39	▼	-22.0%	-11
	Detinue	DT	30	▼	-78.6%	-110
	Interrogatory	IN	17	A	+54.5%	+6
	Tenants Assertion	TA	14	A	+75.0%	+6
	Admin License	AL	8	▼	-11.1%	-1
	Petition-Restore Arms	PR	6	▼	-57.1%	-8
	Impoundment	IM	3	A	-	+3
	Counter Claim	CC	1	▼	-75.0%	-3
	Capias	CA	0	▼	-100.0%	-1
	Mechanic's Lien	ML	0	V	-100.0%	-1
	Total		7,487	A	11.3%	+762
Civil	Mental Commitment	MC	2,236	A	+36.9%	+603
Commitments	Other	ОТ	859	A	+60.6%	+324
	remporary Detention Order	TD	156	A	+38.1%	+43
	Emergency Custody Order	EC	75	A	+108.3%	+39
	Medical Emergency Temporary Detention Order	MT	2			+2
	Total		3,328	A	43.6%	+1,011
	GRAND TOTAL		20,416	A	0.4%	+80

Category	Summary	Change	% Change	Absolute Change
Felony	754	A	+47.6%	+243
Garnishment	2,421	A	+36.2%	+644

^{*} Compared to same time period as previous year

^{**} Case Type Categories are defined in the 2017 Virginia Judicial Workload Assessment

The data reported reflect the case management system. The case types reported may not necessitate judicial involvement.

CPSS - GCMS CASELOAD STATISTICS OF THE GENERAL DISTRICT COURTS	
January 2024 thru October 2024 Dispositions (Compared to January 2023 thru October 2023)	

GRAND TOTAL

Pet	ersburg
District: 11	FIPS: 730

0.4%

General Civil	1,902	▼	+16.7%	+272
Infraction/Civil Violation	4,638	A	-32.9%	-2,272
Involuntary Civil Commitments	859	A	+60.6%	+324
Landlord /Tenant	2,490	A	-11.7%	-329
Misdemeanor	3,497	A	+2.9%	+97
Other	3,648	A	+38.9%	+1,022
Protective Orders	207	A	+61.7%	+79

20,416

11/15/2024 10:50:59AM

Powhatan

January 2024 thru October 2024 Dispositions (Compared to January 2023 thru October 2023)

District: 11 FIPS: 145



Dispositions by Division & Code

Division	Case Type Description	Code	Summary	Change	% Change	Absolute Change
Criminal	Misdemeanor	M	243	▼	-28.3%	-96
Criminal	Felony	F	119	▼	-13.1%	-18
	Show Cause	SC	41	▼	-41.4%	-29
	Capias	CA	23	▼	-43.9%	-18
	Civil Violation	CV	23	▼	-34.3%	-12
	Total		449	▼	-27.8%	-173
Traffic	Infraction	I	2,537	A	+20.5%	+431
Hairic	Misdemeanor	M	501	A	+29.8%	+115
	Show Cause	SC	24	\Leftrightarrow		-
	Capias	CA	20	A	+25.0%	+4
	Felony	F	7	A	+600.0%	+6
	Civil Violation	CV	1	A	-	+1
	Total		3,090	A	22.0%	+557
Civil	Warrant in Debt	WD	463	A	+70.2%	+191
CIVII	Garnishment	GA	173	A	+6.1%	+10
	Unlawful Detainer	UD	45	▼	-26.2%	-16
	Admin License	AL	35	\Leftrightarrow		-
	Protective Order	PO	26	A	+160.0%	+16
	Impoundment	IM	24	A	+9.1%	+2
	Preliminary Protective Order	PP	21	A	+133.3%	+12
	Other	ОТ	17	A	+30.8%	+4
	Detinue	DT	8	A	+700.0%	+7
	Show Cause	SC	5	A	+400.0%	+4
	Motion for Judgment	MJ	4	▼	-33.3%	-2
	Abstract	AJ	3	\leftrightarrow		-
	Tenants Assertion	TA	1	\Leftrightarrow		-
	Interrogatory	IN	0	▼	-100.0%	-2
	Petition-Restore Arms	PR	0	▼	-100.0%	-3
	Zoning Violation	ZO	0	▼	-100.0%	-38
	Total	-	825	A	28.9%	+185
Civil	Temporary Detention Order	TD	10	▼	-23.1%	-3
Commitments	Other	OT	3	A	+50.0%	+1
	Emergency Custody Order	EC	2	▼	-71.4%	-5
	Mental Commitment	MC	2	A	+100.0%	+1
	Total		17	▼	-26.1%	-6
	GRAND TOTAL		4,381		14.7%	+563

Category	Summary	Change	% Change	Absolute Change
Felony	126	A	-8.7%	-12
Garnishment	173	▼	+4.8%	+8
General Civil	477	A	+68.6%	+194
Infraction/Civil Violation	2,561	A	+19.6%	+420
Involuntary Civil Commitments	3	A	+50.0%	+1
Landlord /Tenant	46	▼	-25.8%	-16
Misdemeanor	744	▼	-2.5%	-19

^{*} Compared to same time period as previous year

^{**} Case Type Categories are defined in the 2017 Virginia Judicial Workload Assessment

The data reported reflect the case management system. The case types reported may not necessitate judicial involvement.

	CPSS -	GCMS	CASELOAD	STATISTICS	OF THE GEN	JERAL DI	STRICT COURT
--	--------	-------------	-----------------	-------------------	------------	----------	--------------

PowhatanDistrict: 11 FIPS: 145

January	2024 t	nru O	ctober	2024	Dispositions	(Compared 1	to January	2023 thru	October 2	2023
---------	--------	-------	--------	------	--------------	-------------	------------	-----------	-----------	------

Other	204	A	-16.7%	-41
Protective Orders	47		+147.4%	+28
GRAND TOTAL	4,381	A	14.7%	+563

The data reported reflect the case management system. The case types reported may not necessitate judicial involvement.

11/15/2024 10:50:59AM Source: SCV-SQL-Information

Chesterfield

January 2024 thru October 2024 Dispositions (Compared to January 2023 thru October 2023)

District: 12 FIPS: 041



Dispositions by Division & Code

Division	Case Type Description	Code	Summary	Change	% Change	Absolute Change
Criminal	Misdemeanor	M	5,139	A	+2.0%	+100
Cililina	Felony	F	2,844	▼	-10.7%	-342
	Capias	CA	1,347	▼	-8.4%	-123
	Show Cause	SC	475	A	+29.1%	+107
	Civil Violation	CV	82	▼	-37.9%	-50
	Motion	MO	15	A	+50.0%	+5
	Restricted Operators License	RL	1_			+1
	Total		9,903	▼	-3.0%	-302
Traffic	Infraction	I	15,883	▼	-18.9%	-3,690
	Misdemeanor	M	9,478	▼	-15.1%	-1,690
	Capias	CA	876	▼	-28.1%	-343
	Show Cause	SC	565		+5.0%	+27
	Felony	F	273		-13.6%	-43
	Civil Violation	CV	142	▼	-27.6%	-54
	Motion	МО	139		-25.3%	-47
	Restricted Operators License	RL	53	▼	-8.6%	-5
	Other	0	2		+100.0%	+1
	Total	-	27,411	<u> </u>	-17.6%	-5,844
Civil	Warrant in Debt	WD	13,267	<u> </u>	+42.0%	+3,924
	Garnishment	GA	7,923		+5.4%	+406
	Unlawful Detainer	UD	5,751	.	-7.6%	-472
	Other	OT	890	A	+7.7%	+64
	Preliminary Protective Order	PP	503	_	+3.7%	+18
	Protective Order	PO	462	<u> </u>	-2.5%	-12
	Admin License Show Cause	AL SC	452	V	-18.6%	-103
		MJ	439	A	+33.4% +33.6%	+110 +49
	Motion for Judgment Interrogatory	IN	195		+29.1%	+37
	Abstract	AJ	164 129	•	-27.1%	-48
	Detinue	DT	105	<u> </u>	+20.7%	+18
	Impoundment	IM	89	A	+29.0%	+20
	Bond Forfeiture	BF	66	~	-56.9%	-87
	Interrogatory-Not	IC	41	<u> </u>	-2.4%	-1
	Counter Claim	CC	26	À	+13.0%	+3
	Tenants Assertion	TA	23		+9.5%	+2
	Capias	CA	16	▼	-20.0%	-4
	Petition-Restore Arms	PR	8	▼	-50.0%	-8
	Third Party Claim	TH	3	<u>.</u>	-	+3
	Cross Claim	CR	2	_	_	+2
ļ	Mechanic's Lien	ML	1	_	_	+1
	Petition to Require Blood Test	ВТ	1	_	_	+1
	Total		30,556	<u> </u>	14.7%	+3,923
Civil	Temporary Detention Order	TD	264	▼	-6.7%	-19
	Emergency Custody Order	EC	100	V	-30.1%	-43
Commitments	Medical Emergency Temporary Detention Order	MT	8	A	+100.0%	+4
	Medical Emergency Custody Order	ME	2	<u>−</u>	. 0 0.0 70	-
	Mental Commitment	MC	2	A	+100.0%	+1
	Total		376	▼	-13.2%	-57

^{*} Compared to same time period as previous year

^{**} Case Type Categories are defined in the 2017 Virginia Judicial Workload Assessment

The data reported reflect the case management system. The case types reported may not necessitate judicial involvement.

ChesterfieldDistrict: 12 FIPS: 041

January 2024 thru October 2024 Dispositions (Compared to January 2023 thru October 2023)

Category	Summary	Change	% Change	Absolute Change
Felony	3,117	▼	-11.0%	-385
Garnishment	8,087	A	+5.8%	+443
General Civil	13,848	A	+41.2%	+4,044
Infraction/Civil Violation	16,109	A	-19.1%	-3,793
Landlord /Tenant	5,774	A	-7.5%	-470
Misdemeanor	14,671	A	-9.8%	-1,594
Other	5,675	_	-8.6%	-531
Protective Orders	965	A	+0.6%	+6
GRAND TOTAL	68,246	▼	-3.2%	-2,280

^{*} Compared to same time period as previous year

January 2024 thru October 2024 Dispositions (Compared to January 2023 thru October 2023)

Colonial Heights
District: 12 FIPS: 570

2024 Overall GRAND TOTAL Distribution of Caseload Change* Percentage (%) of Caseload 2023 24.0% 2024 26% 2.9% 🔺 +55 Criminal 26.2% 7,494 Criminal 1,961 -5.5% 44% -322 3,284 -8.9% **T** 45.5% 43.8% Civil Civil 2,194 29% -7.5% **▼** -178 29.9% 29.3% **Civil Commitments** 1% 2023 55 12.2% +6 **Civil Commitments** 0.6% 0.7% **GRAND TOTAL** 7,494 100% -5.5% **▼** -439 **GRAND TOTAL** 100% 100%

Dispositions by Division & Code

Division	Case Type Description	Code	Summary	Change	% Change	Absolute Change
Criminal	Misdemeanor	M	983	▼	-2.8%	-28
Criminal	Felony	F	500	A	+7.3%	+34
	Capias	CA	316	A	+2.9%	+9
	Show Cause	SC	109	A	+18.5%	+17
	Civil Violation	CV	53	A	+76.7%	+23
	Total		1,961	A	2.9%	+55
Traffic	Infraction	I	2,235	▼	-16.4%	-439
Haine	Misdemeanor	M	938	A	+10.1%	+86
	Capias	CA	66	A	+32.0%	+16
	Show Cause	SC	26	A	+100.0%	+13
	Felony	F	16	A	+100.0%	+8
	Civil Violation	CV	2	▼	-60.0%	-3
	Other	0	1	▼	-50.0%	-1
	Restricted Operators License	RL	0	▼	-100.0%	-2
	Total		3,284	▼	-8.9%	-322
Civil	Warrant in Debt	WD	856	▼	-3.7%	-33
CIVII	Garnishment	GA	585	▼	-6.5%	-41
	Unlawful Detainer	UD	406	▼	-17.1%	-84
	Detinue	DT	83	A	+16.9%	+12
	Other	ОТ	58	▼	-25.6%	-20
	Admin License	AL	53	▼	-10.2%	-6
	Preliminary Protective Order	PP	39	A	+2.6%	+1
	Protective Order	PO	34	▼	-15.0%	-6
	Show Cause	SC	18	▼	-21.7%	-5
	Abstract	AJ	16	▼	-15.8%	-3
	Motion for Judgment	MJ	15	▼	-6.3%	-1
	Bond Forfeiture	BF	11	A	+37.5%	+3
	Interrogatory	IN	10	A	+400.0%	+8
	Impoundment	IM	6	▼	-33.3%	-3
	Counter Claim	CC	1	A	-	+1
	Interrogatory-Not	IC	1	A	-	+1
	Petition-Restore Arms	PR	1	\Leftrightarrow		-
	Tenants Assertion	TA	1	▼	-66.7%	-2
	Total		2,194	▼	-7.5%	-178
Civil	Temporary Detention Order	TD	38	A	+22.6%	+7
Commitments	Emergency Custody Order	EC	17	▼	-5.6%	-1
Commitments	Total		55	A	12.2%	+6
	GRAND TOTAL		7,494	▼	-5.5%	-439
				· · · · · · · · · · · · · · · · · · ·		

Category	Summary	Change	% Change	Absolute Change
Felony	516	A	+8.9%	+42
Garnishment	595	A	-5.3%	-33
General Civil	958	A	-2.2%	-22
Infraction/Civil Violation	2,291	▼	-15.5%	-420
Landlord /Tenant	407	▼	-17.4%	-86
Misdemeanor	1,921	▼	+3.0%	+56

^{*} Compared to same time period as previous year

^{**} Case Type Categories are defined in the 2017 Virginia Judicial Workload Assessment

The data reported reflect the case management system. The case types reported may not necessitate judicial involvement.

CPSS - GCMS CASELOAD STATISTICS OF THE GENERAL DISTRICT COURTS January 2024 thru October 2024 Dispositions (Compared to January 2023 thru October 2023)

Colonial Heights District: 12 FIPS: 570

GRAND TOTAL	7,494	▼	-5.5%	-439
Protective Orders	73	▼	-6.4%	-5
Other	733	A	+4.1%	+29

* Compared to same time period as previous year ** Case Type Categories are defined in the 2017 Virginia Judicial Workload Assessment

The data reported reflect the case management system. The case types reported may not necessitate judicial involvement.

Richmond

FIPS: 760

District: 13

January 2024 thru October 2024 Dispositions (Compared to January 2023 thru October 2023)

2024 Overall GRAND TOTAL Distribution of Caseload Change* Percentage (%) of Caseload 2024 +13,372 11% 4.3% ▲ Criminal 11.0% Criminal 8,213 +341 12.8% 36% 26,651 54.5% ▲ +9,400 28.0% 35.6% Civil Civil 37,544 50% 10.1% ▲ +3,438 55.4% 50.1% **Civil Commitments** 3% 2,487 8.4% 🔺 +193 **Civil Commitments** 3.7% 3.3% 2023 **GRAND TOTAL** 100% +13,372 74,895 21.7% ▲ **GRAND TOTAL** 100% 100%

Dispositions by Division & Code

Division	Case Type Description	Code	Summary	Change	% Change	Absolute Change
Criminal	Misdemeanor	M	4,709	▼	+9.6%	+414
Criminal	Felony	F	2,135	▼	-4.6%	-102
	Capias	CA	1,019	A	+15.5%	+137
	Show Cause	SC	247	▼	-3.9%	-10
	Civil Violation	CV	100	▼	-49.2%	-97
	Restricted Operators License	RL	3	▼	-25.0%	-1
	Total		8,213	A	4.3%	+341
Traffic	Infraction	I	19,711	A	+77.4%	+8,598
Hailic	Misdemeanor	M	6,046	▼	+17.5%	+899
	Other	0	357	▼	-36.6%	-206
	Capias	CA	240	▼	+20.6%	+41
	Felony	F	152	A	+38.2%	+42
	Show Cause	SC	108	▼	+28.6%	+24
	Restricted Operators License	RL	33	▼	-5.7%	-2
	Civil Violation	CV	4	A	_	+4
	Total	-	26,651	A	54.5%	+9,400
Civil	Warrant in Debt	WD	13,147	▼	+19.4%	+2,135
CIVII	Unlawful Detainer	UD	10,829	A	+0.9%	+96
	Garnishment	GA	10,247	A	+15.7%	+1,389
	Other	OT	1,192	▼	-13.7%	-189
	Preliminary Protective Order	PP	495	A	+11.5%	+51
	Motion for Judgment	MJ	481	▼	+8.1%	+36
	Show Cause	SC	340	A	-3.7%	-13
	Detinue	DT	206	▼	-8.0%	-18
	Interrogatory	IN	133	A	+11.8%	+14
	Protective Order	PO	121	▼	+26.0%	+25
	Abstract	AJ	117	▼	-48.7%	-111
	Tenants Assertion	TA	101	A	+26.3%	+21
	Admin License	AL	46	_	+2.2%	+1
	Counter Claim	CC	39	_	-18.8%	-9
	Capias	CA	24	_	+380.0%	+19
	Petition-Restore Arms	PR	11	_	+10.0%	+1
	Interrogatory-Not	IC	6	<u></u>	-70.0%	-14
	Impoundment	IM	4	<u> </u>		+4
	Cross Claim	CR	2	_	_	+2
	Mechanic's Lien	ML	2		_	+2
	Third Party Claim	TH	1	_	_	+1
	Bond Forfeiture	BF	Ó	_	-100.0%	-3
	Restricted Operators License	RL	0	· ·	-100.0%	-2
	Total	IXE	37,544	<u> </u>	10.1%	+3,438
Civil	Mental Commitment	MC	1,309	A	+5.6%	+70
	Temporary Detention Order	TD	1,049	_	+10.1%	+96
ommitments	Emergency Custody Order	EC	129	<u> </u>	+26.5%	+27
	Total		2,487	<u> </u>	8.4%	+193

^{*} Compared to same time period as previous year

^{**} Case Type Categories are defined in the 2017 Virginia Judicial Workload Assessment

The data reported reflect the case management system. The case types reported may not necessitate judicial involvement.

RichmondDistrict: 13 FIPS: 760

January 2024 thru October 2024 Dispositions (Compared to January 2023 thru October 2023)


Dispositions by Major Case Category**				
Category	Summary	Change	% Change	Absolute Change
Felony	2,287	A	-2.6%	-60
Garnishment	10,380	A	+15.6%	+1,403
General Civil	14,298	A	+15.6%	+1,925
Infraction/Civil Violation	20,172	A	+69.9%	+8,299
Landlord /Tenant	10,930	A	+1.1%	+117
Misdemeanor	10,791	▼	+13.8%	+1,308
Other	5,421	A	+5.9%	+304
Protective Orders	616	▼	+14.1%	+76
GRAND TOTAL	74,895	A	21.7%	+13,372

^{*} Compared to same time period as previous year

Henrico

January 2024 thru October 2024 Dispositions (Compared to January 2023 thru October 2023)

District: 14 FIPS: 087



Dispositions by Division & Code

	Capias	CA		A	+10.6%	+1,630
	Total Infraction	I	11,411 36,900	A	3.9% +12.5%	+432 +4,095
Traffic	Misdemeanor	M	10,390	A	+18.6%	+1,630
	Capias	CA	393	A	+5.6%	+21
	Felony	F	129	▼	-12.2%	-18
	Show Cause	SC	116	A	+19.6%	+19
	Restricted Operators License	RL	35	▼	-2.8%	-1
	Civil Violation	CV	1	▼	-75.0%	-3
	Total		47,964	A	13.6%	+5,743
Civil	Warrant in Debt	WD	12,584	A	+33.2%	+3,139
CIVII	Garnishment	GA	8,726	A	+3.0%	+251
	Unlawful Detainer	UD	8,343	▼	-7.9%	-718
	Admin License	AL	394	A	+11.3%	+40
	Preliminary Protective Order	PP	391	A	+16.0%	+54
	Protective Order	РО	316	A	+17.5%	+47
	Other	ОТ	293	A	-8.2%	-26
	Motion for Judgment	MJ	240	_	+9.1%	+20
	Abstract	AJ	214	_	-26.7%	-78
	Detinue	DT	186	▼	-9.7%	-20
	Show Cause	SC	107	▼	-7.8%	-9
	Interrogatory	IN	101	<u>.</u>	+26.3%	+21
	Impoundment	IM	57		+11.8%	+6
	Tenants Assertion	TA	52	-	-18.8%	-12
	Bond Forfeiture	BF	52 51	¥	-25.0%	-17
	Interrogatory-Not	IC	31	*	+47.6%	+10
	Counter Claim			•		
		CC	26	•	-35.0%	-14
	Overweight	OC	25		+38.9%	+7
	Petition-Restore Arms	PR	12	▼	-20.0%	-3
	Restricted Operators License	RL	4	<u> </u>	+100.0%	+2
	Capias	CA	2	•	-66.7%	-4
	Cross Claim	CR	1	A	-	+1
	Emergency Substantial Risk Order	SR	1	A	_	+1
	Motor Carrier	MC	0	▼	-100.0%	-1
	Third Party Claim	TH	0	<u> </u>	-100.0%	-1
	Total		32,157		9.2%	+2,696
Civil	Temporary Detention Order	TD	557	A	+6.3%	+33
Commitments	Mental Commitment	MC	339	▼	-12.6%	-49
	Emergency Custody Order	EC	45	▼	-19.6%	-11
	Other	OT	15	▼	-64.3%	-27
	Medical Emergency Temporary Detention Order	MT	8	▼	-42.9%	-6
	Medical Emergency Custody Order	ME	3_	A	=	+3
	Total		967	▼	-5.6%	-57

 $[\]ensuremath{^{*}}$ Compared to same time period as previous year

^{**} Case Type Categories are defined in the 2017 Virginia Judicial Workload Assessment

The data reported reflect the case management system. The case types reported may not necessitate judicial involvement.

January 2024 thru October 2024 Dispositions (Compared to January 2023 thru October 2023)

Henrico
District: 14 FIPS: 087

Dispositions by Major Case Category**				
Category	Summary	Change	% Change	Absolute Change
Felony	3,465	▼	+2.5%	+83
Garnishment	8,827	A	+3.2%	+272
General Civil	13,090	A	+31.8%	+3,157
Infraction/Civil Violation	37,065	▼	+12.4%	+4,103
Involuntary Civil Commitments	15	▼	-64.3%	-27
Landlord /Tenant	8,395	▼	-8.0%	-730
Misdemeanor	16,216	A	+12.4%	+1,793
New to Workload Study	1	A	-	+1
Other	4,718	A	+1.3%	+61
Protective Orders	707	A	+16.7%	+101
GRAND TOTAL	92,499	A	10.5%	+8,814


The data reported reflect the case management system. The case types reported may not necessitate judicial involvement.

^{*} Compared to same time period as previous year

Caroline

January 2024 thru October 2024 Dispositions (Compared to January 2023 thru October 2023)

District: 15 FIPS: 033



Dispositions by Division & Code

Division	Case Type Description	Code	Summary	Change	% Change	Absolute Change
Criminal	Misdemeanor	M	694	A	+9.8%	+62
Criminai	Felony	F	241	▼	-10.4%	-28
	Capias	CA	150	A	+172.7%	+95
	Civil Violation	CV	27	▼	-18.2%	-6
	Show Cause	SC	19	A	+58.3%	+7
	Total		1,131	A	13.0%	+130
Traffic	Infraction	I	5,190	A	+12.4%	+572
Hailic	Misdemeanor	M	1,116	A	+25.3%	+225
	Capias	CA	121	A	+146.9%	+72
	Felony	F	22	A	+83.3%	+10
	Show Cause	SC	13	A	+18.2%	+2
	Civil Violation	CV	3	A	+200.0%	+2
	Total		6,465	A	15.8%	+883
Civil	Warrant in Debt	WD	1,004	A	+34.6%	+258
CIVII	Garnishment	GA	395	A	+1.0%	+4
	Unlawful Detainer	UD	117	▼	-17.0%	-24
	Other	OT	78	A	+21.9%	+14
	Preliminary Protective Order	PP	38	▼	-7.3%	-3
	Admin License	AL	30	▼	-11.8%	-4
	Protective Order	PO	22	A	+4.8%	+1
	Show Cause	SC	18	\leftrightarrow		-
	Interrogatory	IN	15	A	+114.3%	+8
	Abstract	AJ	12	A	+20.0%	+2
	Detinue	DT	7	\leftrightarrow		-
	Capias	CA	1	A	-	+1
	Overweight	OC	1	\Leftrightarrow		-
	Petition-Restore Arms	PR	1	A	-	+1
	Counter Claim	CC	0	▼	-100.0%	-3
	Impoundment	IM	0		-100.0%	-5
	Total		1,739	A	16.8%	+250
Civil	Temporary Detention Order	TD	52	A	+44.4%	+16
Commitments	Emergency Custody Order	EC	10	▼	-47.4%	-9
	Total		62	A	12.7%	+7
	GRAND TOTAL		9,397	A	15.6%	+1,270

Category	Summary	Change	% Change	Absolute Change
Felony	263	A	-6.4%	-18
Garnishment	410	A	+3.0%	+12
General Civil	1,013	A	+34.5%	+260
Infraction/Civil Violation	5,221	A	+12.2%	+568
Landlord /Tenant	117	▼	-17.0%	-24
Misdemeanor	1,810	A	+18.8%	+287
Other	503	A	+59.2%	+187
Protective Orders	60	▼	-3.2%	-2

^{*} Compared to same time period as previous year

^{**} Case Type Categories are defined in the 2017 Virginia Judicial Workload Assessment

The data reported reflect the case management system. The case types reported may not necessitate judicial involvement.

January 2024 thru October 2024 Dispositions (Compared to January 2023 thru October 2023)

Caroline

District: 15 FIPS: 033

GRAND TOTAL 9,397 ▲ 15.6% +1,270

January 2024 thru October 2024 Dispositions (Compared to January 2023 thru October 2023)

Essex District: 15 FIPS: 057

2024 Overall GRAND TOTAL Distribution of Caseload Percentage (%) of Caseload Change* 2023 7.5% 2024 7% 7.1% -27 Criminal Criminal 409 -6.2% **▼** -1.5% 78% 79.0% 4,475 -2.6% **T** -120 78.1% Civil Civil 14.5% 831 15% 8.3% 🛦 +64 13.2% 2024 **Civil Commitments** 0% 2023 -29.4% **T** -5 **Civil Commitments** 0.3% 0.2% 12 **GRAND TOTAL** 100% 5,727 -1.5% **▼** -88 **GRAND TOTAL** 100% 100%

Dispositions by Division & Code

D1 1.1.	Control Description	C I .		-	0.4	
Division	Case Type Description	Code	Summary	Change	% Change	Absolute Change
Criminal	Misdemeanor	M	293	▼	-5.8%	-18
Gillian	Felony	F	72	▼	-15.3%	-13
	Capias	CA	18	▼	-18.2%	-4
	Civil Violation	CV	13	A	+44.4%	+4
	Show Cause	SC	13	A	+44.4%	+4
	Total		409	▼	-6.2%	-27
Traffic	Infraction	I	3,901	▼	-2.5%	-100
Haine	Misdemeanor	M	555	▼	-2.6%	-15
	Show Cause	SC	8	A	+300.0%	+6
	Capias	CA	7	▼	-12.5%	-1
	Felony	F	2	▼	-83.3%	-10
	Civil Violation	CV	1	▼	-50.0%	-1
	Other	0	1	A	-	+1
	Total		4,475	▼	-2.6%	-120
Civil	Warrant in Debt	WD	319	A	+49.1%	+105
CIVII	Garnishment	GA	189	▼	-3.1%	-6
	Detinue	DT	122	A	+4.3%	+5
	Unlawful Detainer	UD	80	▼	-23.1%	-24
	Other	OT	42	▼	-28.8%	-17
	Impoundment	IM	23	A	+15.0%	+3
	Admin License	AL	20	A	+81.8%	+9
	Protective Order	PO	16	\Leftrightarrow		-
	Abstract	AJ	8	A	+100.0%	+4
	Preliminary Protective Order	PP	4	▼	-42.9%	-3
	Show Cause	SC	4	▼	-77.8%	-14
	Counter Claim	CC	2	\leftrightarrow		-
	Interrogatory	IN	1	A	-	+1
	Motion for Judgment	MJ	1	A	-	+1
	Total		831	A	8.3%	+64
Civil	Emergency Custody Order	EC	7	A	+16.7%	+1
Commitments	Temporary Detention Order	TD	5	▼	-50.0%	-5
commitments	Medical Emergency Temporary Detention Order	MT	0	▼	-100.0%	-1
	Total		12	▼	-29.4%	-5
	-					

Dispositions by Major Case Category**

GRAND TOTAL

Category	Summary	Change	% Change	Absolute Change
Felony	74	▼	-23.7%	-23
Garnishment	190	A	-2.6%	-5
General Civil	454	A	+26.8%	+96
Infraction/Civil Violation	3,916	_	-2.4%	-96
Landlord /Tenant	80	▼	-23.1%	-24
Misdemeanor	848	▼	-3.7%	-33
Other	145	A		0
Protective Orders	20	▼	-13.0%	-3

5,727

The data reported reflect the case management system. The case types reported may not necessitate judicial involvement.

-1.5%

-88

 $[\]ensuremath{^{*}}$ Compared to same time period as previous year

^{**} Case Type Categories are defined in the 2017 Virginia Judicial Workload Assessment


January 2024 thru October 2024 Dispositions (Compared to January 2023 thru October 2023)

Essex District: 15 FIPS: 057

5,727 -1.5% -88 **GRAND TOTAL**

January 2024 thru October 2024 Dispositions (Compared to January 2023 thru October 2023)

Fredericksburg
District: 15 FIPS: 630



Dispositions by Division & Code

Division	Case Type Description	Code	Summary	Change	% Change	Absolute Change
Criminal	Misdemeanor	M	1,753	A	+25.2%	+353
Criminal	Felony	F	687	A	+22.5%	+126
	Capias	CA	217	A	+4.8%	+10
	Show Cause	SC	97	▼	-8.5%	-9
	Civil Violation	CV	70	A	+25.0%	+14
	Restricted Operators License	RL	1	A	-	+1
	Total		2,825	A	21.2%	+495
Traffic	Infraction	I	4,304	▼	-17.9%	-938
Haine	Misdemeanor	M	1,166	A	+9.8%	+104
	Capias	CA	68	A	+23.6%	+13
	Felony	F	31	A	+287.5%	+23
	Show Cause	SC	13	▼	-18.8%	-3
	Restricted Operators License	RL	5	A	+66.7%	+2
	Civil Violation	CV	3	A	-	+3
	Total		5,590	▼	-12.5%	-796
Civil	Warrant in Debt	WD	2,730	A	+9.8%	+244
CIVII	Garnishment	GA	1,281	▼	-4.1%	-55
	Unlawful Detainer	UD	822	A	+13.7%	+99
	Admin License	AL	135	A	+37.8%	+37
	Bond Forfeiture	BF	129	A	+51.8%	+44
	Other	OT	128	A	+8.5%	+10
	Show Cause	SC	87	A	+61.1%	+33
	Impoundment	IM	81	A	+22.7%	+15
	Abstract	AJ	69	▼	-9.2%	-7
	Preliminary Protective Order	PP	44	▼	-31.3%	-20
	Detinue	DT	24	▼	-73.6%	-67
	Protective Order	PO	18	▼	-33.3%	-9
	Interrogatory	IN	17	A	+41.7%	+5
	Capias	CA	3	A	+200.0%	+2
	Counter Claim	CC	1	▼	-66.7%	-2
	Motion for Judgment	MJ	0	▼	-100.0%	-1
	Overweight	OC	0	▼	-100.0%	-1
	Petition-Restore Arms	PR	0	▼	-100.0%	-2
	Tenants Assertion	TA	0	▼	-100.0%	-2
	Total		5,569	A	6.2%	+323
Civil	Mental Commitment	MC	565	▼	-3.4%	-20
Commitments	Other	OT	151	A	+29.1%	+34
	Emergency Custody Order	EC	138	A	+23.2%	+26
	Temporary Detention Order	TD	116	▼	-18.3%	-26
	Medical Emergency Custody Order	ME	1	A	-	+1
	Medical Emergency Temporary Detention Order	MT	1	\leftrightarrow		-
	Petition	PT	0	▼	-100.0%	-1
	Total		972	A	1.5%	+14
	GRAND TOTAL		14,956	A	0.2%	+36

The data reported reflect the case management system. The case types reported may not necessitate judicial involvement.

^{*} Compared to same time period as previous year

^{**} Case Type Categories are defined in the 2017 Virginia Judicial Workload Assessment

Fredericksburg
District: 15 FIPS: 630

January 2024 thru October 2024 Dispositions (Compared to January 2023 thru October 2023)


Dispositions by Major Case Category**				
Category	Summary	Change	% Change	Absolute Change
Felony	718	A	+26.2%	+149
Garnishment	1,298	A	-3.7%	-50
General Civil	2,791	▼	+7.1%	+185
Infraction/Civil Violation	4,377	A	-17.4%	-922
Involuntary Civil Commitments	151	▼	+28.0%	+33
Landlord /Tenant	822	▼	+13.4%	+97
Misdemeanor	2,925	A	+18.7%	+460
Other	1,812	A	+6.7%	+113
Protective Orders	62	▼	-31.9%	-29
GRAND TOTAL	14,956	A	0.2%	+36

^{*} Compared to same time period as previous year

Hanover

January 2024 thru October 2024 Dispositions (Compared to January 2023 thru October 2023)

District: 15 FIPS: 085



Dispositions by Division & Code

Division	Case Type Description	Code	Summary	Change	% Change	Absolute Change
Criminal	Misdemeanor	M	1,590	A	+15.6%	+215
Criminal	Felony	F	881	A	+3.2%	+27
	Capias	CA	296	A	+9.6%	+26
	Show Cause	SC	112	A	+2.8%	+3
	Civil Violation	CV	74	A	+89.7%	+35
	Total		2,953	A	11.6%	+306
Traffic	Infraction	I	7,685	A	+9.2%	+648
Hairic	Misdemeanor	M	4,185	A	+35.5%	+1,097
	Capias	CA	178	A	+9.9%	+16
	Felony	F	47	▼	-2.1%	-1
	Show Cause	SC	32	A	+68.4%	+13
	Restricted Operators License	RL	17	▼	-34.6%	-9
	Civil Violation	CV	0	▼	-100.0%	-4
	Total		12,144	A	16.9%	+1,760
Civil	Warrant in Debt	WD	2,378	A	+32.3%	+580
CIVII	Garnishment	GA	1,389	▼	-9.9%	-153
	Unlawful Detainer	UD	391	▼	-0.5%	-2
	Other	OT	137	A	+8.7%	+11
	Show Cause	SC	111	A	+63.2%	+43
	Preliminary Protective Order	PP	107	▼	-0.9%	-1
	Admin License	AL	105	A	+25.0%	+21
	Bond Forfeiture	BF	82	▼	-20.4%	-21
	Protective Order	PO	81	▼	-1.2%	-1
	Impoundment	IM	55	A	+1.9%	+1
	Detinue	DT	35	A	+40.0%	+10
	Interrogatory	IN	33	A	+73.7%	+14
	Abstract	AJ	30	▼	-6.3%	-2
	Motion for Judgment	MJ	30	▼	-9.1%	-3
	Tenants Assertion	TA	5	A	+25.0%	+1
	Counter Claim	CC	4	A	+100.0%	+2
	Petition-Restore Arms	PR	2	▼	-33.3%	-1
	Capias	CA	1	\Leftrightarrow		-
	Interrogatory-Not	IC	1	A	-	+1
	Mechanic's Lien	ML	0	▼	-100.0%	-1
	Third Party Claim	TH	0	▼	-100.0%	-1
	Total		4,977	A	11.1%	+498
Civil	Temporary Detention Order	TD	67	A	+34.0%	+17
Commitments	Financia mari Cunto du Oudan	EC	18	▼	-14.3%	-3
communents ——	Mental Commitment	MC	6	A	+50.0%	+2
	Other	OT	1	\leftrightarrow		-
	Petition	PT	0	▼	-100.0%	-2
	Total		92	A	17.9%	+14
	GRAND TOTAL		20,166	A	14.7%	+2,578

The data reported reflect the case management system. The case types reported may not necessitate judicial involvement.

 $[\]ensuremath{^{*}}$ Compared to same time period as previous year

^{**} Case Type Categories are defined in the 2017 Virginia Judicial Workload Assessment

Hanover
District: 15 FIPS: 085


January 2024 thru October 2024 Dispositions (Compared to January 2023 thru October 2023)

Dispositions by Major Case Category**				
Category	Summary	Change	% Change	Absolute Change
Felony	928	A	+2.9%	+26
Garnishment	1,422	A	-8.9%	-139
General Civil	2,467	▼	+31.2%	+586
Infraction/Civil Violation	7,759	▼	+9.6%	+679
Involuntary Civil Commitments	1	▼	-66.7%	-2
Landlord /Tenant	396	A	-0.3%	-1
Misdemeanor	5,792	A	+29.0%	+1,303
Other	1,213	A	+11.8%	+128
Protective Orders	188	▼	-1.1%	-2
GRAND TOTAL	20,166	A	14.7%	+2,578

^{*} Compared to same time period as previous year

January 2024 thru October 2024 Dispositions (Compared to January 2023 thru October 2023)

King GeorgeDistrict: 15 FIPS: 099



Dispositions by Division & Code

Criminal	Case Type Description Misdemeanor Felony Capias Civil Violation	Code M F CA	Summary 480 183	Change	% Change +6.4%	Absolute Change +29
	Felony Capias Civil Violation	F		A		
	Capias Civil Violation			A		
	Civil Violation	CA		_	+18.1%	+28
			76	A	+33.3%	+19
		CV	63	▼	-8.7%	-6
	Show Cause	SC	55	A	+129.2%	+31
	Total		857	A	13.4%	+101
Irattic	Infraction	I	3,562	▼	-36.8%	-2,077
Traffic	Misdemeanor	M	786	▼	-14.2%	-130
	Capias	CA	35	A	+45.8%	+11
	Felony	F	30	A	+25.0%	+6
	Show Cause	SC	7	\leftrightarrow		-
	Civil Violation	CV	1	\leftrightarrow		-
	Restricted Operators License	RL	1	A	-	+1
	Total		4,422	▼	-33.1%	-2,189
Civil	Warrant in Debt	WD	471	A	+54.4%	+166
CIVII	Garnishment	GA	194	A	+3.7%	+7
	Unlawful Detainer	UD	146	▼	-11.5%	-19
	Admin License	AL	100	A	+16.3%	+14
	Other	OT	36	▼	-18.2%	-8
	Preliminary Protective Order	PP	20	▼	-9.1%	-2
	Show Cause	SC	20	A	+42.9%	+6
	Protective Order	PO	19	A	+35.7%	+5
	Overweight	OC	16	A	+23.1%	+3
	Interrogatory	IN	15	A	+114.3%	+8
	Impoundment	IM	13	A	+8.3%	+1
	Abstract	AJ	9	A	+125.0%	+5
	Motion for Judgment	MJ	9	A	+125.0%	+5
	Detinue	DT	4	▼	-33.3%	-2
	Capias	CA	2	A	-	+2
	Tenants Assertion	TA	2	▼	-33.3%	-1
	Petition-Restore Arms	PR	1	A	-	+1
	Total		1,077	A	21.6%	+191
Civil	Temporary Detention Order	TD	30	A	+3.4%	+1
Commitments	Emergency Custody Order	EC	3	▼	-75.0%	-9
- Committee in the contract of	Mental Commitment	MC	1	A	-	+1
	Total		34	▼	-17.1%	-7
	GRAND TOTAL		6,390		-23.0%	-1,904

Category	Summary	Change	% Change	Absolute Change
Felony	213	A	+19.0%	+34
Garnishment	209	A	+7.7%	+15
General Civil	492	A	+53.3%	+171
Infraction/Civil Violation	3,642	▼	-36.4%	-2,080
Landlord /Tenant	148	▼	-11.9%	-20
Misdemeanor	1,267	A	-7.3%	-100

 $[\]ensuremath{^{*}}$ Compared to same time period as previous year

^{**} Case Type Categories are defined in the 2017 Virginia Judicial Workload Assessment

The data reported reflect the case management system. The case types reported may not necessitate judicial involvement.

January 2024 thru October 2024 Dispositions (Compared to January 2023 thru October 2023)

King GeorgeDistrict: 15 FIPS: 099

GRAND TOTAL	6,390	▼	-23.0%	-1,904
Protective Orders	39	A	+8.3%	+3
Other	380	A	+23.8%	+73

Lancaster

January 2024 thru October 2024 Dispositions (Compared to January 2023 thru October 2023)

District: 15 FIPS: 103



Dispositions by Division & Code

Division	Case Type Description	Code	Summary	Change	% Change	Absolute Change
Criminal	Misdemeanor	M	363	▼	-2.4%	-9
Criminai	Felony	F	66	▼	-5.7%	-4
	Capias	CA	29	A	+31.8%	+7
	Show Cause	SC	15	▼	-44.4%	-12
	Civil Violation	CV	12	A	+100.0%	+6
	Total		485	▼	-2.4%	-12
Traffic	Infraction	I	1,027	▼	-25.1%	-344
Hairic	Misdemeanor	M	174	▼	-24.3%	-56
	Capias	CA	9	A	+200.0%	+6
	Show Cause	SC	8	A	+60.0%	+3
	Felony	F	7	A	+16.7%	+1
	Restricted Operators License	RL	1	\Leftrightarrow		-
	Civil Violation	CV	0	▼	-100.0%	-2
	Total		1,226	▼	-24.2%	-392
Civil	Warrant in Debt	WD	276	A	+37.3%	+75
CIVII	Garnishment	GA	114	\leftrightarrow		-
	Other	OT	49	A	+19.5%	+8
	Unlawful Detainer	UD	48	▼	-7.7%	-4
	Admin License	AL	28	▼	-6.7%	-2
	Preliminary Protective Order	PP	23	▼	-17.9%	-5
	Detinue	DT	21	A	+90.9%	+10
	Interrogatory	IN	7	A	+16.7%	+1
	Impoundment	IM	6	A	+100.0%	+3
	Show Cause	SC	3	▼	-62.5%	-5
	Abstract	AJ	2	\Leftrightarrow		-
	Tenants Assertion	TA	2	\Leftrightarrow		-
	Capias	CA	1	A	-	+1
	Overweight	OC	0	▼	-100.0%	-1
	Protective Order	PO	0	▼	-100.0%	-3
	Total		580	A	15.5%	+78
Civil	Mental Commitment	MC	26	▼	-29.7%	-11
Commitments	Temporary Detention Order	TD	15	\leftrightarrow		-
	Emergency Custody Order	EC	5	▼	-37.5%	-3
	Other	OT	4		-33.3%	-2
	Total		50	▼	-24.2%	-16
	GRAND TOTAL		2,341	*	-12.7%	-342

Category	Summary	Change	% Change	Absolute Change
Felony	73	A	-3.9%	-3
Garnishment	121	A	+0.8%	+1
General Civil	305	A	+40.6%	+88
Infraction/Civil Violation	1,039	▼	-24.7%	-341
Involuntary Civil Commitments	4	▼	-33.3%	-2
Landlord /Tenant	50	▼	-7.4%	-4
Misdemeanor	538	▼	-10.8%	-65

 $[\]ensuremath{^{*}}$ Compared to same time period as previous year

^{**} Case Type Categories are defined in the 2017 Virginia Judicial Workload Assessment

The data reported reflect the case management system. The case types reported may not necessitate judicial involvement.

CPSS - GCMS CASELOAD STATISTICS OF THE GENERAL DISTRICT COURTS
January 2024 thru October 2024 Dispositions (Compared to January 2023 thru October 2023)

LancasterDistrict: 15 FIPS: 103

 Other
 188
 ▲ -4.1%
 -8

 Protective Orders
 23
 ▼ -25.8%
 -8

 GRAND TOTAL
 2,341
 ▼ -12.7%
 -342

Northumberland

January 2024 thru October 2024 Dispositions (Compared to January 2023 thru October 2023)

District: 15 FIPS: 133 Percentage (%) of Caseload 2024 22.3% 2023 23.6% Criminal 51.5% 59.8% 16.3% 25.4%

0.4%

100%

0.8%

100%

2024 Overall GRAND TOTAL	Distribution of Caseloa	d
1,471 -504 -25.5%	Criminal Traffic	328 758
2024	Civil	373
2023	Civil Commitments	12
	GRAND TOTAL	1,471

Dispositions by Division & Code

Division	Case Type Description	Code	Summary	Change	% Change	Absolute Change
Criminal	Misdemeanor	M	220	▼	-26.4%	-79
Criminai	Felony	F	63	▼	-52.6%	-70
	Show Cause	SC	18	A	+125.0%	+10
	Capias	CA	14	A	+27.3%	+3
	Civil Violation	CV	12	▼	-14.3%	-2
	Motion	MO	1	\leftrightarrow		-
	Total		328	▼	-29.6%	-138
Traffic	Infraction	I	538	▼	-43.1%	-408
Haine	Misdemeanor	M	209	▼	-6.7%	-15
	Show Cause	SC	8	A	+100.0%	+4
	Capias	CA	2	A	-	+2
	Felony	F	1_	▼	-80.0%	-4
	Restricted Operators License	RL	0	▼	-100.0%	-2
	Total		758	▼	-35.8%	-423
Civil	Warrant in Debt	WD	190	A	+52.0%	+65
CIVII	Garnishment	GA	75	▼	-2.6%	-2
	Other	OT	30	▼	+20.0%	+5
	Unlawful Detainer	UD	24	▼	-25.0%	-8
	Protective Order	PO	13	A	+160.0%	+8
	Preliminary Protective Order	PP	12	A	+100.0%	+6
	Admin License	AL	10	▼	-41.2%	-7
	Bond Forfeiture	BF	4	▼	-20.0%	-1
	Detinue	DT	4	A	+100.0%	+2
	Abstract	AJ	3	▼	-25.0%	-1
	Interrogatory	IN	3	▼	-57.1%	-4
	Impoundment	IM	2	▼	-71.4%	-5
	Motion for Judgment	MJ	1	\leftrightarrow		-
	Show Cause	SC	1	▼	-85.7%	-6
	Tenants Assertion	TA	1_	\leftrightarrow		_
	Total		373	A	16.2%	+52
Civil	Temporary Detention Order	TD	10	A	+66.7%	+4
Commitments	Emergency Custody Order	EC	2	A	+100.0%	+1
	Total		12	A	71.4%	+5
	GRAND TOTAL		1,471	▼	-25.5%	-504

Change*

-138

-423

+52

+5

-504

Civil

Civil Commitments

GRAND TOTAL

-29.6% **T**

-35.8% **▼**

16.2% ▲

71.4%

-25.5% **T**

22%

52%

25%

100%

1%

Category	Summary	Change	% Change	Absolute Change
Felony	64	▼	-53.6%	-74
Garnishment	78	▼	-7.1%	-6
General Civil	195	A	+47.7%	+63
Infraction/Civil Violation	550	▼	-42.7%	-410
Landlord /Tenant	25	▼	-24.2%	-8
Misdemeanor	429	▼	-18.3%	-96
Other	105	A	+14.1%	+13
Protective Orders	25	A	+127.3%	+14

^{*} Compared to same time period as previous year

^{**} Case Type Categories are defined in the 2017 Virginia Judicial Workload Assessment

The data reported reflect the case management system. The case types reported may not necessitate judicial involvement.


Northumberland
District: 15 FIPS: 133

January 2024 thru October 2024 Dispositions (Compared to January 2023 thru October 2023)

GRAND TOTAL 1,471 ▼ -25.5% -504

Richmond County
District: 15 FIPS: 159

January 2024 thru October 2024 Dispositions (Compared to January 2023 thru October 2023)



Dispositions by Division & Code

Division	Case Type Description	Code	Summary	Change	% Change	Absolute Change
	_		341111141			
Criminal	Misdemeanor	M F	165	A	+4.4% +45.3%	+7 +29
	Felony	-	93	<u> </u>		
	Capias	CA SC	24	<u> </u>	-31.4% -27.8%	-11
	Show Cause		13			-5
	Civil Violation	CV	3	V	-75.0%	-9
	Restricted Operators License	RL	2		4.5%	+2
	Total		300			+13
Traffic	Infraction	I	971	▼	-28.9%	-395
	Misdemeanor	M	158		-26.2%	-56
	Felony	F	2	▼	-33.3%	-1
	Restricted Operators License	RL	1	A	_	+1
	Capias	CA	0	▼	-100.0%	-3
	Civil Violation	CV	0	▼	-100.0%	-1
	Show Cause	SC	0		-100.0%	-2
	Total		1,132	▼	-28.8%	-457
Civil	Warrant in Debt	WD	1,089	A	+12.0%	+117
CIVII	Garnishment	GA	59	▼	-6.3%	-4
	Unlawful Detainer	UD	31	▼	-8.8%	-3
	Other	OT	17	▼	-10.5%	-2
	Admin License	AL	16	A	+14.3%	+2
	Detinue	DT	5	A	-	+5
	Preliminary Protective Order	PP	4	▼	-20.0%	-1
	Counter Claim	CC	3	A	-	+3
	Abstract	AJ	2	A	-	+2
	Interrogatory	IN	2	\Leftrightarrow		-
	Show Cause	SC	2	\Leftrightarrow		-
	Impoundment	IM	1	▼	-80.0%	-4
	Motion for Judgment	MJ	1	A	-	+1
	Protective Order	PO	0	▼	-100.0%	-1
	Restricted Operators License	RL	0	▼	-100.0%	-1
	Total		1,232	A	10.2%	+114
Civil	Temporary Detention Order	TD	5	A	+25.0%	+1
	Financia maria Culata du Oudan	EC	0	▼	-100.0%	-1
ommitments	Total		5		0.0%	0
	GRAND TOTAL		2,669	▼	-11.0%	-330

Category	Summary	Change	% Change	Absolute Change
Felony	95	A	+41.8%	+28
Garnishment	61	▼	-6.2%	-4
General Civil	1,098	A	+12.2%	+119
Infraction/Civil Violation	974	▼	-29.4%	-405
Landlord /Tenant	31	▼	-8.8%	-3
Misdemeanor	326	A	-12.6%	-47
Other	80	A	-16.7%	-16
Protective Orders	4	▼	-33.3%	-2

 $[\]ensuremath{^{*}}$ Compared to same time period as previous year

^{**} Case Type Categories are defined in the 2017 Virginia Judicial Workload Assessment

The data reported reflect the case management system. The case types reported may not necessitate judicial involvement.

Richmond County
District: 15 FIPS: 159

January 2024 thru October 2024 Dispositions (Compared to January 2023 thru October 2023)

GRAND TOTAL 2,669 ▼ -11.0% -330

The data reported reflect the case management system. The case types reported may not necessitate judicial involvement.

SpotsylvaniaDistrict: 15 FIPS: 177

January 2024 thru October 2024 Dispositions (Compared to January 2023 thru October 2023)

2024 Overall GRAND TOTAL Distribution of Caseload Change* Percentage (%) of Caseload 2023 15.7% 2024 +3,23714% 13.8% 24,262 Criminal 3,340 1.3% ▲ +43 Criminal 51% 50.9% 12,359 22.4% ▲ +2,260 48.0% Civil Civil 8,240 34% 13.8% ▲ +1,000 34.4% 34.0% **Civil Commitments** 1% 2023 -17.0% **T** -66 **Civil Commitments** 1.9% 1.3% <u> 323</u> **GRAND TOTAL** 24,262 100% 15.4% ▲ +3,237 100% **GRAND TOTAL** 100%

Dispositions by Division & Code

Division	Case Type Description	Code	Summary	Change	% Change	Absolute Change
Criminal	Misdemeanor	M	2,042	A	+4.7%	+91
Criminal	Felony	F	880	▼	-4.7%	-43
	Capias	CA	272	▼	-4.9%	-14
	Civil Violation	CV	91	A	+8.3%	+7
	Show Cause	SC	55	A	+3.8%	+2
	Total		3,340	A	1.3%	+43
Traffic	Infraction	I	9,608	A	+23.4%	+1,825
Haine	Misdemeanor	M	2,663	A	+18.9%	+423
	Capias	CA	54	A	+38.5%	+15
	Felony	F	28	A	+3.7%	+1
	Show Cause	SC	4	▼	-55.6%	-5
	Civil Violation	CV	2		+100.0%	+1
	Total		12,359	A	22.4%	+2,260
Civil	Warrant in Debt	WD	4,267	A	+28.3%	+941
Civii	Garnishment	GA	1,829	A	+0.3%	+5
	Unlawful Detainer	UD	1,036	▼	-4.7%	-51
	Other	OT	220	A	+77.4%	+96
	Preliminary Protective Order	PP	175	▼	-0.6%	-1
	Admin License	AL	133	▼	-10.7%	-16
	Protective Order	PO	120	▼	-0.8%	-1
	Show Cause	SC	105	A	+38.2%	+29
	Interrogatory	IN	92	A	+109.1%	+48
	Detinue	DT	64	▼	-24.7%	-21
	Motion for Judgment	MJ	57	A	+16.3%	+8
	Abstract	AJ	54	▼	-31.6%	-25
	Impoundment	IM	54	▼	-23.9%	-17
	Bond Forfeiture	BF	11	A	+175.0%	+7
	Counter Claim	CC	9	<u> </u>	+28.6%	+2
	Capias	CA	6		40.00/	+6
	Tenants Assertion	TA	4		-42.9%	-3
	Petition-Restore Arms	PR	3	▼	-40.0%	-2
	Overweight	OC CR	1	▼	-50.0% -100.0%	-1 -1
	Cross Claim		0	*		
	Restricted Operators License	RL	0	*	-100.0%	-1
	Third Party Claim	TH			-100.0%	-2
	Total		8,240		13.8%	+1,000
Civil	Temporary Detention Order	TD	198		-13.5%	-31
Commitments	Emergency Custody Order	EC	76		-19.1%	-18
	Mental Commitment	MC	44		-22.8%	-13
	Other	OT	4	V	-55.6%	-5
	Medical Emergency Custody Order	ME	200	<u> </u>	47.00/	+1
	Total		323	▼	-17.0%	-66
	GRAND TOTAL		24,262	A	15.4%	+3,237

The data reported reflect the case management system. The case types reported may not necessitate judicial involvement.

11/15/2024 10:50:59AM

 $[\]ensuremath{^{*}}$ Compared to same time period as previous year

^{**} Case Type Categories are defined in the 2017 Virginia Judicial Workload Assessment

SpotsylvaniaDistrict: 15 FIPS: 177

January 2024 thru October 2024 Dispositions (Compared to January 2023 thru October 2023)

Dispositions by Major Case Category**				
Category	Summary	Change	% Change	Absolute Change
Felony	908	▼	-4.4%	-42
Garnishment	1,921	A	+2.8%	+53
General Civil	4,414	A	+27.3%	+947
Infraction/Civil Violation	9,702	A	+23.3%	+1,832
Involuntary Civil Commitments	4	▼	-55.6%	-5
Landlord /Tenant	1,040	▼	-4.9%	-54
Misdemeanor	4,705	▼	+12.2%	+513
Other	1,273	A	-0.4%	-5
Protective Orders	295	▼	-0.7%	-2
GRAND TOTAL	24,262	A	15.4%	+3,237

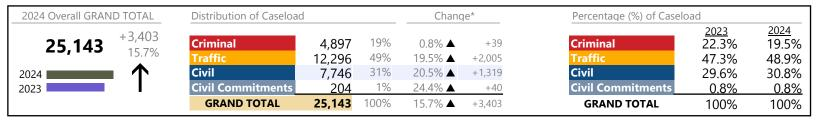
^{*} Compared to same time period as previous year

^{**} Case Type Categories are defined in the 2017 Virginia Judicial Workload Assessment

Stafford

January 2024 thru October 2024 Dispositions (Compared to January 2023 thru October 2023)

District: 15 FIPS: 179



Dispositions by Division & Code

Division	Case Type Description	Code	Summary	Change	% Change	Absolute Change
Criminal	Misdemeanor	M	2,613	A	+2.4%	+60
Criminai	Felony	F	1,368	▼	-12.6%	-198
	Capias	CA	656	A	+28.1%	+144
	Show Cause	SC	144	A	+27.4%	+31
	Civil Violation	CV	116	A	+1.8%	+2
	Total		4,897	A	0.8%	+39
Traffic	Infraction	I	9,240	A	+20.3%	+1,562
Hailic	Misdemeanor	M	2,856	A	+19.8%	+473
	Felony	F	86	▼	-14.0%	-14
	Capias	CA	80	▼	-8.0%	-7
	Civil Violation	CV	25	▼	-24.2%	-8
	Show Cause	SC	9	▼	-10.0%	-1
	Total		12,296	A	19.5%	+2,005
Civil	Warrant in Debt	WD	3,428	A	+37.1%	+928
Civii	Garnishment	GA	1,846	A	+19.6%	+303
	Unlawful Detainer	UD	1,084	A	+8.1%	+81
	Admin License	AL	271	▼	-1.5%	-4
	Impoundment	IM	237	A	+7.2%	+16
	Other	ОТ	207	▼	-4.6%	-10
	Show Cause	SC	179	▼	-13.5%	-28
	Preliminary Protective Order	PP	143	A	+20.2%	+24
	Interrogatory	IN	75	▼	-33.6%	-38
	Bond Forfeiture	BF	69	A	+91.7%	+33
	Abstract	AJ	67	▼	-38.0%	-41
	Motion for Judgment	MJ	59	A	+145.8%	+35
	Protective Order	PO	39	A	+18.2%	+6
	Tenants Assertion	TA	13	A	+116.7%	+7
	Detinue	DT	10	▼	-28.6%	-4
	Capias	CA	5	\Leftrightarrow		-
	Zoning Violation	ZO	5	A	-	+5
	Counter Claim	CC	3	\Leftrightarrow		-
	Overweight	OC	2	A	-	+2
	Restricted Operators License	RL	2	A	-	+2
	Attachment	AT	1	A	-	+1
	Petition-Restore Arms	PR	1_	A	_	+1
	Total		7,746	A	20.5%	+1,319
Civil	Temporary Detention Order	TD	128	A	+58.0%	+47
Commitments	Emergency Custody Order	EC	75	▼	-8.5%	-7
Communie nts	Mental Commitment	MC	1	A	-	+1
	Medical Emergency Temporary Detention Order	MT	0	▼	-100.0%	-1
	Total		204	A	24.4%	+40
	GRAND TOTAL		25,143	A	15.7%	+3,403
			•			·

Category	Summary	Change	% Change	Absolute Change
Felony	1,454	▼	-12.7%	-212
Garnishment	1,921	▼	+16.0%	+265

 $[\]ensuremath{^{*}}$ Compared to same time period as previous year

^{**} Case Type Categories are defined in the 2017 Virginia Judicial Workload Assessment

The data reported reflect the case management system. The case types reported may not necessitate judicial involvement.

Stafford District: 15 FIPS: 179

January 2024 thru October 2024 Dispositions (Compared to January 2023 thru October 2023)


GRAND TOTAL	25,143	A	15.7%	+3,403
Protective Orders	182	A	+19.7%	+30
Other	2,081	A	+9.2%	+176
Misdemeanor	5,476	A	+10.9%	+540
Landlord /Tenant	1,097	A	+8.7%	+88
Infraction/Civil Violation	9,383	A	+19.9%	+1,558
General Civil	3,549	A	+37.0%	+958

^{*} Compared to same time period as previous year

Westmoreland

January 2024 thru October 2024 Dispositions (Compared to January 2023 thru October 2023)

District: 15 FIPS: 193



Dispositions by Division & Code

Division	Case Type Description	Code	Summary	Change	% Change	Absolute Change
Criminal	Misdemeanor	M	354	▼	-7.3%	-28
Criminai	Felony	F	97	▼	-9.3%	-10
	Capias	CA	26	A	+30.0%	+6
	Show Cause	SC	8	\Leftrightarrow		-
	Civil Violation	CV	6	▼	-53.8%	-7
	Total		491	▼	-7.4%	-39
Traffic	Infraction	I	2,332	▼	-16.1%	-448
Hailic	Misdemeanor	M	478	A	+15.5%	+64
	Capias	CA	27	▼	-10.0%	-3
	Show Cause	SC	15	▼	-16.7%	-3
	Felony	F	12	A	+50.0%	+4
	Civil Violation	CV	6	\leftrightarrow		-
	Total		2,870	V	-11.9%	-386
Civil	Warrant in Debt	WD	474	A	+106.1%	+244
CIVII	Garnishment	GA	142	▼	-15.0%	-25
	Unlawful Detainer	UD	93	A	+14.8%	+12
	Other	OT	50	A	+38.9%	+14
	Impoundment	IM	43	▼	-29.5%	-18
	Admin License	AL	42	A	+50.0%	+14
	Protective Order	PO	18	A	+50.0%	+6
	Preliminary Protective Order	PP	6	A	+50.0%	+2
	Interrogatory	IN	5	A	-	+5
	Show Cause	SC	3	A	-	+3
	Detinue	DT	2	▼	-33.3%	-1
	Abstract	AJ	1	▼	-83.3%	-5
	Motion for Judgment	MJ	1	V	-50.0%	-1
	Tenants Assertion	TA	1		-	+1
	Total		881		39.8%	+251
Civil	Temporary Detention Order	TD	38	A	+40.7%	+11
Commitment	Emergency Custody Order	EC	4		+33.3%	+1
	Total		42	A	40.0%	+12
	GRAND TOTAL		4,284	▼	-3.6%	-162

Dispositions by Major Case Category**

245 24	A	+6.1% +50.0%	+14
245	A	+6.1%	+14
		6 40/	4.4
832	A	+4.5%	+36
94	A	+16.0%	+13
2,344	▼	-16.3%	-455
489	A	+102.9%	+248
147	A	-12.0%	-20
109	A	-5.2%	-6
Summary	Change	% Change	Absolute Change
	109 147 489 2,344 94 832	109 147	109

^{*} Compared to same time period as previous year

The data reported reflect the case management system. The case types reported may not necessitate judicial involvement.

^{**} Case Type Categories are defined in the 2017 Virginia Judicial Workload Assessment

Albemarle

January 2024 thru October 2024 Dispositions (Compared to January 2023 thru October 2023)

District: 16 FIPS: 003

2024 Overall GRAND	O TOTAL	Distribution of Caseload	l		Chanc	ge*	Percentage (%) of Caselo	Percentage (%) of Caseload	
15,120	-1,389 -8.4%	Criminal Traffic	2,091 7.624	14% 50%	5.0% ▲ -19.2% ▼	+100	Criminal Traffic	<u>2023</u> 12.1% 57.2%	2024 13.8% 50.4%
2024		Civil	5,205	34% 1%	7.0% 🛦	+341	Civil	29.5%	34.4%
2023	•	GRAND TOTAL	200 15,120	100%	-6.5% ▼ -8.4% ▼	-14 -1,389	Civil Commitments GRAND TOTAL	<u>1.3%</u> 100%	1.3% 100%

Dispositions by Division & Code

Division	Case Type Description	Code	Summary	Change	% Change	Absolute Change
Criminal	Misdemeanor	M	1,164	A	+2.8%	+32
Cilililiai	Felony	F	404	▼	-6.9%	-30
	Capias	CA	224	A	+7.7%	+16
	Show Cause	SC	207	A	+15.0%	+27
	Civil Violation	CV	92		+148.6%	+55
	Total		2,091	A	5.0%	+100
Traffic	Infraction	I	6,034	▼	-21.1%	-1,616
Harrie	Misdemeanor	M	1,444	▼	-13.4%	-223
	Capias	CA	59	▼	-4.8%	-3
	Show Cause	SC	55	A	+66.7%	+22
	Felony	F	28	A	+3.7%	+1
	Civil Violation	CV	4_		+300.0%	+3
	Total		7,624	▼	-19.2%	-1,816
Civil	Warrant in Debt	WD	1,952	A	+20.3%	+330
Civii	Garnishment	GA	1,348	A	+31.9%	+326
	Unlawful Detainer	UD	1,006	▼	-12.2%	-140
	Other	ОТ	225	▼	-5.5%	-13
	Detinue	DT	170	▼	-28.9%	-69
	Protective Order	PO	116	A	+5.5%	+6
	Preliminary Protective Order	PP	112	▼	-15.8%	-21
	Interrogatory	IN	65	▼	-39.3%	-42
	Admin License	AL	60	▼	-11.8%	-8
	Abstract	AJ	52	A	+85.7%	+24
	Show Cause	SC	42	▼	-40.8%	-29
	Impoundment	IM	16	▼	-44.8%	-13
	Motion for Judgment	MJ	13	▼	-13.3%	-2
	Zoning Violation	ZO	8	A	+60.0%	+3
	Counter Claim	CC	6	▼	-66.7%	-12
	Overweight	OC	5	A	-	+5
	Tenants Assertion	TA	4	▼	-50.0%	-4
	Bond Forfeiture	BF	2	A	+100.0%	+1
	Distress Seizure	DS	1	A	-	+1
	Petition to Require Blood Test	ВТ	1	<u> </u>	-	+1
	Petition-Restore Arms	PR	1	▼	-50.0%	-1
	Capias	CA	0	<u> </u>	-100.0%	-2
	Total		5,205		7.0%	+341
Civil	Temporary Detention Order	TD	127	▼	-14.2%	-21
Commitments	Emergency Custody Order	EC	71	A	+9.2%	+6
	Mental Commitment	MC	2	A	-	+2
	Petition	PT	0		-100.0%	-1
	Total		200	▼	-6.5%	-14
	GRAND TOTAL		15,120	▼	-8.4%	-1,389

Category	Summary	Change	% Change	Absolute Change
Felony	432	▼	-6.3%	-29
Garnishment	1,413	▼	+25.2%	+284

^{*} Compared to same time period as previous year

^{**} Case Type Categories are defined in the 2017 Virginia Judicial Workload Assessment

The data reported reflect the case management system. The case types reported may not necessitate judicial involvement.

CPSS - GCMS CASELOAD STATISTICS OF THE GENERAL DISTRICT COURTS
January 2024 thru October 2024 Dispositions (Compared to January 2023 thru October 2023)

Alk	pemarle
District: 16	FIPS: 003


2,213	A	+13.5%	+264
6,135	A	-20.2%	-1,553
0	▼	-100.0%	-1
1,010	▼	-12.5%	-144
2,616	A	-6.7%	-188
1,073	A	-0.6%	-7
228	▼	-6.2%	-15
15,120	▼	-8.4%	-1,389
	6,135 0 1,010 2,616 1,073 228	6,135 0 ▼ 1,010 ▼ 2,616 ▲ 1,073 ▲ 228 ▼	6,135

11/15/2024 10:50:59AM

Charlottesville

January 2024 thru October 2024 Dispositions (Compared to January 2023 thru October 2023)

District: 16 FIPS: 540



Dispositions by Division & Code

Division	Case Type Description	Code	Summary	Change	% Change	Absolute Change
Criminal	Misdemeanor	M	868	A	+4.6%	+38
	Felony	F	256	▼	-21.2%	-69
	Capias	CA	191	▼	-0.5%	-1
	Show Cause	SC	138	A	+30.2%	+32
	Civil Violation	CV	25	▼	-24.2%	-8
	Total		1,478	▼	-0.5%	-8
Traffic	Infraction	I	1,795	▼	-23.6%	-553
Haine	Misdemeanor	M	371	▼	-25.4%	-126
	Capias	CA	24	▼	-14.3%	-4
	Show Cause	SC	22	A	+10.0%	+2
	Felony	F	3	A	-	+3
	Civil Violation	CV	0	▼	-100.0%	-1
	Other	0	0	<u> </u>	-100.0%	-1
	Total		2,215	▼	-23.5%	-680
Civil	Warrant in Debt	WD	898	A	+31.9%	+217
O.O.	Garnishment	GA	390	▼	-8.7%	-37
	Unlawful Detainer	UD	300		+5.6%	+16
	Other	ОТ	200	▼	+3.1%	+6
	Protective Order	РО	80	▼	-4.8%	-4
	Preliminary Protective Order	PP	79	<u> </u>	-16.0%	-15
	Admin License	AL	41	V	-28.1%	-16
	Abstract	AJ	19	_	+1,800.0%	+18
	Interrogatory	IN	19	*	-26.9%	-7 -5
	Motion for Judgment	MJ	13		-27.8% -30.8%	
	Impoundment Show Cause	IM SC	9	*		-4 -14
	Detinue	DT	9	▼	-60.9% -66.7%	-14 -10
	Tenants Assertion	TA	5	▼	-44.4%	-10
	Counter Claim	CC) 1	▼	-66.7%	-2
	Bond Forfeiture	BF	0	<u> </u>	-100.0%	-1
	Petition-Restore Arms	PR	0	· ·	-100.0%	-1
	Zoning Violation	ZO	0	. · · · · · · · · · · · · · · · · · · ·	-100.0%	-1
	Total		2,068	A	7.0%	+136
Civil	Mental Commitment	МС	296	A	+41.0%	+86
Commitments	Temporary Detention Order	TD	170	▼	-25.1%	-57
Commitments	Emergency Custody Order	EC	139	▼	-16.8%	-28
	Other	ОТ	91	\leftrightarrow		-
	Medical Emergency Temporary Detention Order	MT	3	A	+200.0%	+2
	Medical Emergency Custody Order	ME	0	▼	-100.0%	-2
	Total		699	A	0.1%	+1
	GRAND TOTAL		6,460	▼	-7.9%	-551

Category	Summary	Change	% Change	Absolute Change
Felony	259	A	-20.3%	-66
Garnishment	409	▼	-9.7%	-44
General Civil	963	▼	+24.9%	+192

 $[\]ensuremath{^{*}}$ Compared to same time period as previous year

^{**} Case Type Categories are defined in the 2017 Virginia Judicial Workload Assessment

The data reported reflect the case management system. The case types reported may not necessitate judicial involvement.

CPSS - GCMS CASELOAD STATISTICS OF THE GENERAL DISTRICT COURTS January 2024 thru October 2024 Dispositions (Compared to January 2023 thru October 2023)

Charlottesville District: 16 FIPS: 540

Infraction/Civil Violation 1,820 -23.6% -563 **Involuntary Civil Commitments** 91 0 Landlord /Tenant 305 +12 +4.1% Misdemeanor 1,239 -89 -6.7% Other 1,215 +26 +2.2% **Protective Orders** 159 -10.7% -19 -7.9% -551 **GRAND TOTAL** 6,460

^{*} Compared to same time period as previous year The data reported reflect the case management system. The case types reported may not necessitate judicial involvement.

^{**} Case Type Categories are defined in the 2017 Virginia Judicial Workload Assessment

Culpeper
District: 16 FIPS: 047

January 2024 thru October 2024 Dispositions (Compared to January 2023 thru October 2023)

2024 Overall GRAND TOTAL Distribution of Caseload Change* Percentage (%) of Caseload 2023 16.5% 2024 +993 13% -188 13.3% Criminal 1,458 -11.4% **T** Criminal 10,976 9.9% 61.5% 62% 6,753 10.2% +624 61.4% Civil Civil 2,704 25% 27.7% ▲ +586 21.2% 24.6% -32.2% **▼ Civil Commitments** 1% -29 **Civil Commitments** 0.9% 0.6% 2023 61 **GRAND TOTAL** 10,976 100% +993 9.9% ▲ **GRAND TOTAL** 100% 100%

Dispositions by Division & Code

Case Type Description	Code	Summary	Change	% Change	Absolute Change
Misdemeanor	M	766	▼	-1.2%	-9
Felony	F	377	▼	-26.8%	-138
Show Cause	SC		\leftrightarrow		_
Capias	CA		▼	-14.6%	-23
Civil Violation	CV	30	▼	-37.5%	-18
Total		1,458	▼	-11.4%	-188
Infraction	I	4,356	A	+10.5%	+413
Misdemeanor	M	1,884	A	+7.1%	+125
Show Cause	SC	243	A	+19.7%	+40
Capias	CA	190	A	+21.8%	+34
Felony	F	49	A	+28.9%	+11
Civil Violation	CV	28	A	+16.7%	+4
Restricted Operators License	RL	3	▼	-50.0%	-3
Total		6,753	A	10.2%	+624
Warrant in Debt	WD	1,300	A	+60.5%	+490
Garnishment	GA	684	A	+9.8%	+61
Unlawful Detainer	UD	286	A	+3.2%	+9
Other	OT	81	A	+50.0%	+27
Admin License	AL	57	▼	-1.7%	-1
Preliminary Protective Order	PP	54	A		+15
Impoundment	IM	51	A		+2
Protective Order	PO	41	A		+11
Detinue	DT		▼		-25
Show Cause	SC		A	+3.6%	+1
Abstract	AJ		\Leftrightarrow		-
	IN		▼		-8
			A	+5.9%	+1
			A	-	+6
		5			-1
			_		+1
		1	V	-66.7%	-2
			A	-	+1
			A	-	+1
			•		-2
	ВТ				-1
					+586
	TD	46	▼		-23
					-4
		0			-1
	MC				-1
Total		61	▼	-32.2%	-29
GRAND TOTAL		10,976	A	9.9%	+993
	Misdemeanor Felony Show Cause Capias Civil Violation Total Infraction Misdemeanor Show Cause Capias Felony Civil Violation Restricted Operators License Total Warrant in Debt Garnishment Unlawful Detainer Other Admin License Preliminary Protective Order Impoundment Protective Order Detinue Show Cause Abstract Interrogatory Bond Forfeiture Overweight Motion for Judgment Petition-Restore Arms Capias Restricted Operators License Zoning Violation Counter Claim Petition to Require Blood Test Total Temporary Detention Order Emergency Custody Order Medical Emergency Temporary Detention Order Mental Commitment Total	Misdemeanor Felony Felony Show Cause Capias CA Civil Violation Total Infraction Infraction Misdemeanor Misdemean	Misdemeanor M 766 Felony F 377 Show Cause SC 150 Capias CA 135 Civil Violation CV 30 Total 1,458 Infraction I 4,356 Misdemeanor M 1,884 Show Cause SC 243 Capias CA 190 Felony F 49 Civil Violation CV 28 Restricted Operators License RL 3 Total 6,753 49 Warrant in Debt WD 1,300 Garnishment GA 6,753 Warrant in Debt WD 1,300 Garnishment GA 684 Unlawful Detainer UD 286 Other OT 81 Admit License AL 57 Preliminary Protective Order PP 54 Impoundment IM 51 <td> Misdemeanor</td> <td> Felony</td>	Misdemeanor	Felony

Category	Summary	Change	% Change	Absolute Change
Felony	426	A	-23.0%	-127
Garnishment	707	•	+8.1%	+53

 $[\]ensuremath{^{*}}$ Compared to same time period as previous year

^{**} Case Type Categories are defined in the 2017 Virginia Judicial Workload Assessment

The data reported reflect the case management system. The case types reported may not necessitate judicial involvement.

CPSS - GCMS CASELOAD STATISTICS OF THE GENERAL DISTRICT	CT COURTS
---	-----------

January 2024 thru October 2024 Dispositions (Compared to January 2023 thru October 2023)

C	ulpeper
District: 16	FIPS: 047

General Civil	1,364	A	+52.2%	+468
Infraction/Civil Violation	4,420	A	+10.1%	+405
Landlord /Tenant	286	A	+3.2%	+9
Misdemeanor	2,655	A	+4.5%	+115
Other	1,023	▼	+4.5%	+44
Protective Orders	95	A	+37.7%	+26
GRAND TOTAL	10,976	A	9.9%	+993

Fluvanna

January 2024 thru October 2024 Dispositions (Compared to January 2023 thru October 2023)

District: 16 FIPS: 065



Dispositions by Division & Code

Division	Case Type Description	Code	Summary	Change	% Change	Absolute Change
Criminal	Misdemeanor	M	213	A	+5.4%	+11
Criminal	Felony	F	79	▼	-10.2%	-9
	Show Cause	SC	47	▼	-14.5%	-8
	Capias	CA	22	▼	-50.0%	-22
	Civil Violation	CV	15	▼	-40.0%	-10
	Total		376	▼	-9.2%	-38
Traffic	Infraction	I	1,628	▼	-39.2%	-1,049
Hailic	Misdemeanor	M	372	▼	-0.8%	-3
	Show Cause	SC	76	A	+15.2%	+10
	Capias	CA	39	A	+56.0%	+14
	Felony	F	3	▼	-25.0%	-1
	Total		2,118	▼	-32.7%	-1,029
Civil	Warrant in Debt	WD	466	A	+58.5%	+172
Civii	Garnishment	GA	183	A	+4.0%	+7
	Impoundment	IM	38	▼	-57.8%	-52
	Preliminary Protective Order	PP	28	A	+100.0%	+14
	Other	OT	26	▼	-10.3%	-3
	Unlawful Detainer	UD	18	▼	-48.6%	-17
	Interrogatory	IN	12	▼	-14.3%	-2
	Show Cause	SC	12	A	+140.0%	+7
	Protective Order	PO	11	A	+10.0%	+1
	Admin License	AL	10	▼	-33.3%	-5
	Detinue	DT	5	▼	-28.6%	-2
	Motion for Judgment	MJ	2	A	-	+2
	Abstract	AJ	1	A	-	+1
	Petition-Restore Arms	PR	1	A	-	+1
	Overweight	OC	0	▼	-100.0%	-1
	Tenants Assertion	TA	0	▼	-100.0%	-1
	Total		813	A	17.7%	+122
Civil	Temporary Detention Order	TD	17	▼	-51.4%	-18
Commitments	Mental Commitment	MC	13	\leftrightarrow		-
Commitments	Emergency Custody Order	EC	8	▼	-27.3%	-3
	Total		38	▼	-35.6%	-21
	GRAND TOTAL		3,345	▼	-22.4%	-966

Category	Summary	Change	% Change	Absolute Change
Felony	82	▼	-10.9%	-10
Garnishment	195	▼	+2.6%	+5
General Civil	479	A	+54.0%	+168
Infraction/Civil Violation	1,643	▼	-39.2%	-1,060
Landlord /Tenant	18	▼	-50.0%	-18
Misdemeanor	585	A	+1.4%	+8
Other	304	_	-19.6%	-74
Protective Orders	39	A	+62.5%	+15

 $[\]ensuremath{^{*}}$ Compared to same time period as previous year

^{**} Case Type Categories are defined in the 2017 Virginia Judicial Workload Assessment

The data reported reflect the case management system. The case types reported may not necessitate judicial involvement.

January 2024 thru October 2024 Dispositions (Compared to January 2023 thru October 2023)

Fluvanna

District: 16 FIPS: 065


GRAND TOTAL 3,345 ▼ -22.4% -966

11/15/2024 10:50:59AM

Goochland

January 2024 thru October 2024 Dispositions (Compared to January 2023 thru October 2023)

District: 16 FIPS: 075



Dispositions by Division & Code

Division	Case Type Description	Code	Summary	Change	% Change	Absolute Change
Criminal	Misdemeanor	M	290	\Leftrightarrow		-
Criminai	Felony	F	75	A	+33.9%	+19
	Civil Violation	CV	30	\leftrightarrow		
	Show Cause	SC	17	A	+30.8%	+4
	Capias	CA	10	▼	-52.4%	-11
	Total		422	A	2.9%	+12
Traffic	Infraction	I	3,874	A	+3.1%	+116
Hairic	Misdemeanor	M	952	▼	-3.5%	-35
	Capias	CA	5	▼	-28.6%	-2
	Show Cause	SC	4	▼	-50.0%	-4
	Felony	F	3	▼	-50.0%	-3
	Civil Violation	CV	2	A	+100.0%	+1
	Other	0	1	A	-	+1
	Total		4,841	A	1.6%	+74
Civil	Warrant in Debt	WD	359	A	+86.0%	+166
CIVII	Garnishment	GA	124	A	+6.9%	+8
	Admin License	AL	59	▼	-1.7%	-1
	Unlawful Detainer	UD	47	A	+4.4%	+2
	Other	OT	28	A	-9.7%	-3
	Impoundment	IM	15	A	+66.7%	+6
	Preliminary Protective Order	PP	14	\Leftrightarrow		-
	Overweight	OC	9	A	+80.0%	+4
	Motion for Judgment	MJ	8	A	+14.3%	+1
	Protective Order	PO	7	A	+40.0%	+2
	Detinue	DT	6	A	+50.0%	+2
	Show Cause	SC	6	\Leftrightarrow		-
	Interrogatory	IN	3	▼	-40.0%	-2
	Abstract	AJ	1	A	-	+1
	Tenants Assertion	TA	1	\Leftrightarrow		-
	Counter Claim	CC	0	▼	-100.0%	-3
	Third Party Claim	TH	0	▼	-100.0%	-1
	Total		687	A	36.0%	+182
Civil	Emergency Custody Order	EC	5	A	+400.0%	+4
ommitments	Temporary Detention Order	TD	3		_	+3
	Total		8	A	700.0%	+7
	GRAND TOTAL		5,958	A	4.8%	+275

Category	Summary	Change	% Change	Absolute Change
Felony	78	▼	+25.8%	+16
Garnishment	127	▼	+5.0%	+6
General Civil	381	A	+81.4%	+171
Infraction/Civil Violation	3,916	A	+3.2%	+122
Landlord /Tenant	48	A	+4.3%	+2
Misdemeanor	1,242	▼	-2.7%	-35
Other	145	A	-5.8%	-9

 $[\]ensuremath{^{*}}$ Compared to same time period as previous year

^{**} Case Type Categories are defined in the 2017 Virginia Judicial Workload Assessment

The data reported reflect the case management system. The case types reported may not necessitate judicial involvement.

January 2024 thru October 2024 Dispositions (Compared to January 2023 thru October 2023)

GoochlandDistrict: 16 FIPS: 075


 Protective Orders
 21
 ▲
 +10.5%
 +

 GRAND TOTAL
 5,958
 ▲
 4.8%
 +27

January 2024 thru October 2024 Dispositions (Compared to January 2023 thru October 2023)

Greene

District: 16 FIPS: 079



Dispositions by Division & Code

Division	Case Type Description	Code	Summary	Change	% Change	Absolute Change
Criminal	Misdemeanor	M	334	A	+18.9%	+53
Criminal	Felony	F	85	▼	-5.6%	-5
	Civil Violation	CV	36	▼	-2.7%	-1
	Capias	CA	32	▼	-20.0%	-8
	Show Cause	SC	23	▼	-11.5%	-3
	Restricted Operators License	RL	2		-33.3%	-1
	Total		512	A	7.3%	+35
Traffic	Infraction	I	3,745	A	+53.5%	+1,305
Hanne	Misdemeanor	M	474	A	+26.7%	+100
	Felony	F	6	A	+20.0%	+1
	Capias	CA	4	▼	-55.6%	-5
	Show Cause	SC	3	▼	-50.0%	-3
	Civil Violation	CV	1	▼	-75.0%	-3
	Restricted Operators License	RL	1_	\leftrightarrow		_
	Total		4,234		49.1%	+1,395
Civil	Warrant in Debt	WD	303	A	+55.4%	+108
0.0	Garnishment	GA	197	\leftrightarrow		-
	Unlawful Detainer	UD	69	▼	-8.0%	-6
	Other	OT	39	A	+50.0%	+13
	Admin License	AL	38	▼	-22.4%	-11
	Preliminary Protective Order	PP	38	A	+72.7%	+16
	Protective Order	PO	32	A	+68.4%	+13
	Impoundment	IM	18	A	+125.0%	+10
	Show Cause	SC	14	▼	-6.7%	-1
	Abstract	AJ	1 <u>1</u>	A	+10.0%	+1
	Interrogatory	IN	7	\leftrightarrow	450.00/	-
	Tenants Assertion	TA	5	<u> </u>	+150.0%	+3
	Motion for Judgment	MJ	4	V	-20.0%	-1
	Detinue	DT			FO 00/	+1
	Zoning Violation	ZO			-50.0%	-1
	Counter Claim	CC OC	0	· ·	-100.0% -100.0%	-2 -1
	Overweight	PR	0	¥	-100.0%	
	Petition-Restore Arms	PK	0	•	22.0%	-2
	Total		777			+140
Civil	Temporary Detention Order	TD	27	V	-6.9%	-2
Commitment	S Emergency Custody Order	EC	13		+116.7%	+7
	Total		40	A	14.3%	+5
	GRAND TOTAL		5,563	A	39.5%	+1,575

Category	Summary	Change	% Change	Absolute Change
Felony	91	A	-4.2%	-4
Garnishment	204	\Leftrightarrow		0
General Civil	318	A	+55.1%	+113
Infraction/Civil Violation	3,782	▼	+52.4%	+1,300
Landlord /Tenant	74	A	-3.9%	-3
Misdemeanor	812	▼	+22.8%	+151

^{*} Compared to same time period as previous year

^{**} Case Type Categories are defined in the 2017 Virginia Judicial Workload Assessment

The data reported reflect the case management system. The case types reported may not necessitate judicial involvement.

January 2024 thru October 2024 Dispositions (Compared to January 2023 thru October 2023)

Greene District: 16 FIPS: 079

GRAND TOTAL	5,563		39.5%	+1,575
Protective Orders	70	A	+70.7%	+29
Other	212	A	-4.9%	-11

January 2024 thru October 2024 Dispositions (Compared to January 2023 thru October 2023)

Louisa

District: 16 FIPS: 109

2024 Overall GRAND TOTAL	Distribution of Caseloa	d		Chang	e*	Percentage (%) of Caselo	oad	
6,435 +912	Criminal	1,035 3.497	16% 54%	13.2% ▲ 10.1% ▲	+121 +321	Criminal Traffic	<u>2023</u> 16.5% 57.5%	2024 16.1% 54.3%
2024	Civil	1,828	28%	33.4% ▲	+458	Civil	24.8%	28.4%
2023	Civil Commitments	75	1%	19.0% ▲	+12	Civil Commitments	1.1%	1.2%
	GRAND TOTAL	6,435	100%	16.5% ▲	+912	GRAND TOTAL	100%	100%

Dispositions by Division & Code

Division	Case Type Description	Code	Summary	Change	% Change	Absolute Change
	Misdemeanor	M	599	▲	+28.5%	+133
Criminal	Felony	F	241	—	-14.2%	-40
	Capias	CA	82	À	+13.9%	+10
	Civil Violation	CV	58	_	+56.8%	+21
	Show Cause	SC	55	<u> </u>	-5.2%	-3
	Total		1,035	<u> </u>	13.2%	+121
Traffic	Infraction	I	2,851	A	+10.4%	+269
Hairic	Misdemeanor	M	621	A	+9.7%	+55
	Felony	F	10	▼	-28.6%	-4
	Capias	CA	9	A	+28.6%	+2
	Show Cause	SC	6	\leftrightarrow		-
	Civil Violation	CV	0		-100.0%	-1
	Total		3,497	A	10.1%	+321
Civil	Warrant in Debt	WD	937	A	+68.2%	+380
C.V	Garnishment	GA	364	A	+6.1%	+21
	Impoundment	IM	163	A	+24.4%	+32
	Unlawful Detainer	UD	114	▼	-19.1%	-27
	Other	ОТ	86	A	+32.3%	+21
	Admin License	AL	55	A	+31.0%	+13
	Preliminary Protective Order	PP	31	A	+19.2%	+5
	Protective Order	PO	17	A	+41.7%	+5
	Show Cause	SC	15	A	+36.4%	+4
	Detinue	DT	11	A	+37.5%	+3
	Motion for Judgment	MJ	10	A	+25.0%	+2
	Abstract	AJ	8	▼	-50.0%	-8
	Interrogatory	IN	8	A	+33.3%	+2
	Counter Claim	CC	6	A	+500.0%	+5
	Tenants Assertion	TA	2	\Leftrightarrow		-
	Capias	CA	1	A	-	+1
	Overweight	OC	0	▼	-100.0%	-1
	Total		1,828		33.4%	+458
Civil	Temporary Detention Order	TD	62	A	+21.6%	+11
Commitments	Emergency Custody Order	EC	13		+8.3%	+1
	Total		75	A	19.0%	+12
	GRAND TOTAL		6,435	A	16.5%	+912

Category	Summary	Change	% Change	Absolute Change
Felony	251	▼	-14.9%	-44
Garnishment	372	A	+6.6%	+23
General Civil	974	A	+65.1%	+384
Infraction/Civil Violation	2,909	▼	+11.0%	+288
Landlord /Tenant	116	▼	-18.9%	-27
Misdemeanor	1,220	A	+18.2%	+188
Other	545	A	+19.8%	+90
Protective Orders	48	A	+26.3%	+10

 $[\]ensuremath{^{\star}}$ Compared to same time period as previous year

^{**} Case Type Categories are defined in the 2017 Virginia Judicial Workload Assessment

The data reported reflect the case management system. The case types reported may not necessitate judicial involvement.

Louisa
District: 16 FIPS: 109

January 2024 thru October 2024 Dispositions (Compared to January 2023 thru October 2023)

GRAND TOTAL 6,435 ▲ 16.5% +912

Madison

January 2024 thru October 2024 Dispositions (Compared to January 2023 thru October 2023) District: 16 FIPS: 113

2024 Overall GRANI	D TOTAL	Distribution of Caseload			Chang	e*	Percentage (%) of Caselo	Percentage (%) of Caseload	
4,171	+405	Criminal Traffic	219 3,683	5% 88%	37.7% ▲ 11.2% ▲	+60 +372	Criminal Traffic	2023 4.2% 87.9%	2024 5.3% 88.3%
2024	· 1	Civil	264	6%	-5.7% ▼	-16	Civil	7.4%	6.3%
2023		Civil Commitments	5	0%	-68.8% ▼	-11	Civil Commitments	0.4%	0.1%
		GRAND TOTAL	4,171	100%	10.8% ▲	+405	GRAND TOTAL	100%	100%

Dispositions by Division & Code

Division	Case Type Description	Code	Summary	Change	% Change	Absolute Change
Criminal	Misdemeanor	M	116	A	+34.9%	+30
Criminal	Felony	F	49	A	+48.5%	+16
	Civil Violation	CV	24	A	+118.2%	+13
	Show Cause	SC	15	▼	-11.8%	-2
	Capias	CA	14	A	+16.7%	+2
	Restricted Operators License	RL	1	A	-	+1
	Total		219	A	37.7%	+60
Traffic	Infraction	I	3,072	A	+4.7%	+137
Hallic	Misdemeanor	M	552	A	+67.8%	+223
	Capias	CA	34	A	+78.9%	+15
	Show Cause	SC	17	▼	-32.0%	3-
	Restricted Operators License	RL	4	A	+300.0%	+3
	Felony	F	3	A	+50.0%	+1
	Civil Violation	CV	1	A	-	+1
	Total		3,683	A .	11.2%	+372
Civil	Warrant in Debt	WD	154	A	+20.3%	+26
Civil	Garnishment	GA	53	▼	-18.5%	-12
	Unlawful Detainer	UD	15	▼	-6.3%	-1
	Admin License	AL	9	▼	-43.8%	-7
	Preliminary Protective Order	PP	9	A	+28.6%	+2
	Other	OT	7	▼	-63.2%	-12
	Protective Order	PO	7	A	+75.0%	+3
	Counter Claim	CC	3	A	-	+3
	Impoundment	IM	3	▼	-57.1%	-4
	Interrogatory	IN	2	▼	-71.4%	-5
	Detinue	DT	1	▼	-50.0%	-1
	Overweight	OC	1	A	-	+1
	Abstract	AJ	0	▼	-100.0%	-1
	Capias	CA	0	▼	-100.0%	-4
	Show Cause	SC	0	▼	-100.0%	-3
	Tenants Assertion	TA	00		-100.0%	-1
	Total		264	▼	-5.7%	-16
Civil	Emergency Custody Order	EC	2	▼	-60.0%	-3
Commitments	Temporary Detention Order	TD	2	▼	-81.8%	-9
Communents	Mental Commitment	MC	1	A	-	+1
	Total		5	▼	-68.8%	-11

Dispositions by Major Case Category**

Summary	Change	% Change	Absolute Change
52	A	+48.6%	+17
55	▼	-23.6%	-17
159	▼	+17.8%	+24
3,098	A	+5.2%	+152
15	▼	-11.8%	-2
673	A	+61.8%	+257
	52 55 159 3,098 15	52 ▲ 55 ▼ 159 ▼ 3,098 ▲ 15 ▼	52

^{*} Compared to same time period as previous year

^{**} Case Type Categories are defined in the 2017 Virginia Judicial Workload Assessment

The data reported reflect the case management system. The case types reported may not necessitate judicial involvement.

CPSS - GCMS CASELOAD STATISTICS OF THE GENERAL DISTRICT COURTS January 2024 thru October 2024 Dispositions (Compared to January 2023 thru October 2023)

Madison

District: 16 FIPS: 113

Other	103	A	-23.1%	-31
Protective Orders	16	A	+45.5%	+5
GRAND TOTAL	4,171	A	10.8%	+405

January 2024 thru October 2024 Dispositions (Compared to January 2023 thru October 2023)

Orange
District: 16 FIPS: 137

2024 Overall GRAND TOTAL Distribution of Caseload Change* Percentage (%) of Caseload 2024 +1,474 10% Criminal -35 Criminal 9.5% 860 -3.9% **▼** 11.8% 9,046 19.5% 66% +986 65.9% 5,965 19.8% ▲ 65.8% Civil Civil 2,148 24% 31.0% ▲ +508 21.7% 23.7% 2024 ■ **Civil Commitments** 1% 2023 25.9% 🔺 +15 **Civil Commitments** 0.8% 0.8% 73 **GRAND TOTAL** 9,046 100% +1,474 19.5% **GRAND TOTAL** 100% 100%

Dispositions by Division & Code

Division	Case Type Description	Code	Summary	Change	% Change	Absolute Change
Cuincinal	Misdemeanor	M	494	▼	-5.4%	-28
Criminal	Felony	F	232	<u> </u>	+31.1%	+55
	Show Cause	SC	63	<u> </u>	+8.6%	+5
	Capias	CA	42	▼	-44.0%	-33
		CV	29	▼	-54.0%	-34
	Total		860	▼	-3.9%	-35
Traffic	Infraction	I	4,662	A	+19.8%	+772
Trainc	Misdemeanor	M	989	A	+12.3%	+108
	Other	0	282	A	+69.9%	+116
	Felony	F	12	▼	-25.0%	-4
	Show Cause	SC	12	\leftrightarrow		-
		CA	7	▼	-41.7%	-5
		CV	1	▼	-50.0%	-1
	Total		5,965	A	19.8%	+986
Civil		WD	1,167	A	+53.1%	+405
Civii	Garnishment	GA	443	A	+17.5%	+66
		UD	185	A	+10.1%	+17
	Detinue	DT	67	A	+42.6%	+20
	Other	ОТ	56	▼	-12.5%	-8
	Admin License	AL	53	▼	-8.6%	-5
	Preliminary Protective Order	PP	44	A	+25.7%	+9
	Impoundment	IM	36	\leftrightarrow		-
		PO	34	A	+61.9%	+13
	Interrogatory	IN	20	A	+11.1%	+2
	Show Cause	SC	20	A	+33.3%	+5
	Motion for Judgment	MJ	9	A	+28.6%	+2
	Abstract	AJ	8	▼	-50.0%	-8
	Counter Claim	CC	4	A	+100.0%	+2
		CA	1	\leftrightarrow		-
	Detinue Seizure	DZ	1	A	-	+1
	Petition-Restore Arms	PR	0	▼	-100.0%	-1
	Tenants Assertion	TA	0	▼	-100.0%	-1
		ZO	0	▼	-100.0%	-11
	Total		2,148	A	31.0%	+508
Civil		TD	58	A	+34.9%	+15
Commitments	Emergency Custody Order	EC	15	\leftrightarrow		_
Commitments	Total		73	A	25.9%	+15
	GRAND TOTAL		9,046	A	19.5%	+1,474

Dispositions by Major Case Category**

Category	Summary	Change	% Change	Absolute Change
Felony	244	A	+26.4%	+51
Garnishment	463	A	+17.2%	+68
General Civil	1,247	A	+51.0%	+421
Infraction/Civil Violation	4,974	▼	+20.7%	+853
Landlord /Tenant	185	▼	+9.5%	+16
Misdemeanor	1,483	▼	+4.9%	+69

 $[\]ensuremath{^{*}}$ Compared to same time period as previous year

^{**} Case Type Categories are defined in the 2017 Virginia Judicial Workload Assessment

January 2024 thru October 2024 Dispositions (Compared to January 2023 thru October 2023)

Orange District: 16 FIPS: 137

Protective Orders 78 \(\blacktriangle +39.3\% +27.
Protective Orders 78 ▲ +39.3% +23

Arlington

January 2024 thru October 2024 Dispositions (Compared to January 2023 thru October 2023)

District: 17 FIPS: 013



Dispositions by Division & Code

Division	Case Type Description	Code	Summary	Change	% Change	Absolute Change
Criminal	Misdemeanor	M	3,484	▼	-2.7%	-98
Criminal	Felony	F	1,920	A	+3.6%	+67
	Capias	CA	748	A	+1.6%	+12
	Civil Violation	CV	698	A	+128.1%	+392
	Show Cause	SC	134	▼	-9.5%	-14
	Total		6,984	A	5.4%	+359
Traffic	Infraction	I	16,137	▼	-15.3%	-2,919
Hairic	Misdemeanor	M	3,274	▼	-9.0%	-323
	Other	0	556	A	+22.7%	+103
	Capias	CA	148	▼	-14.5%	-25
	Civil Violation	CV	91	▼	-5.2%	-5
	Felony	F	87	▼	-1.1%	-1
	Show Cause	SC	80	▼	-12.1%	-11
	Total		20,373	▼	-13.5%	-3,181
Civil	Unlawful Detainer	UD	2,512	A	+6.2%	+146
CIVII	Warrant in Debt	WD	2,163	A	+25.8%	+444
	Garnishment	GA	948	A	+1.0%	+9
	Motion for Judgment	MJ	603	▼	-45.5%	-504
	Admin License	AL	259	A	+3.2%	+8
	Preliminary Protective Order	PP	145	▼	-11.0%	-18
	Protective Order	PO	118	\leftrightarrow		-
	Other	OT	78	▼	-19.6%	-19
	Show Cause	SC	56	▼	-6.7%	-4
	Interrogatory	IN	29	▼	-3.3%	-1
	Impoundment	IM	28	▼	-9.7%	-3
	Tenants Assertion	TA	20	▼	-4.8%	-1
	Counter Claim	CC	15	A	+36.4%	+4
	Bond Forfeiture	BF	14	A	+40.0%	+4
	Petition-Restore Arms	PR	5	A	+400.0%	+4
	Third Party Claim	TH	4	\leftrightarrow		-
	Detinue	DT	3	▼	-50.0%	-3
	Capias	CA	1	▼	-50.0%	-1
	Petition to Require Blood Test	BT	1	A	-	+1
	Restricted Operators License	RL	1	A	-	+1
	Overweight	ОС	0	▼	-100.0%	-1
	Total		7,003	A	1.0%	+66
Civil	Mental Commitment	MC	336	A	+10.5%	+32
Commitments	Temporary Detention Order	TD	80	▼	-25.9%	-28
	Other	OT	69	▼	-18.8%	-16
	Emergency Custody Order	EC	53	▼	-22.1%	-15
	Petition	PT	26	A	+116.7%	+14
	Medical Emergency Custody Order	ME	1	\leftrightarrow		-
	Medical Emergency Temporary Detention Order	MT	11	▼	-87.5%	-7
	Total		566	▼	-3.4%	-20
	GRAND TOTAL		34,926	▼	-7.4%	-2,776

^{*} Compared to same time period as previous year

^{**} Case Type Categories are defined in the 2017 Virginia Judicial Workload Assessment

ArlingtonDistrict: 17 FIPS: 013

January 2024 thru October 2024 Dispositions (Compared to January 2023 thru October 2023)


Dispositions by Major Case Category**				
Category	Summary	Change	% Change	Absolute Change
Felony	2,007	A	+3.4%	+66
Garnishment	977	▼	+0.8%	+8
General Civil	2,795	A	-2.0%	-56
Infraction/Civil Violation	17,482	A	-12.2%	-2,430
Involuntary Civil Commitments	95	A	-2.1%	-2
Landlord /Tenant	2,532	A	+6.1%	+145
Misdemeanor	6,759	A	-5.9%	-420
Other	2,016	A	-3.3%	-69
Protective Orders	263	▼	-6.4%	-18
GRAND TOTAL	34,926	▼	-7.4%	-2,776

^{*} Compared to same time period as previous year

Falls Church

January 2024 thru October 2024 Dispositions (Compared to January 2023 thru October 2023)

District: 17 FIPS: 610



Dispositions by Division & Code

Division	Case Type Description	Code	Summary	Change	% Change	Absolute Change
Criminal	Misdemeanor	M	169	A	+27.1%	+36
Criminai	Felony	F	42	▼	-20.8%	-11
	Capias	CA	41	A	+20.6%	+7
	Show Cause	SC	7	A	+40.0%	+2
	Civil Violation	CV	1	▼	-50.0%	-1
	Total		260	A	14.5%	+33
Traffic	Infraction	I	1,557	▼	-9.2%	-157
Hailic	Misdemeanor	M	215	A	+20.1%	+36
	Other	0	43	▼	-34.8%	-23
	Civil Violation	CV	8	A	+100.0%	+4
	Capias	CA	4	▼	-42.9%	-3
	Show Cause	SC	4	▼	-50.0%	-4
	Felony	F	3	▼	-25.0%	-1
	Total		1,834	▼	-7.5%	-148
Civil	Unlawful Detainer	UD	97	▼	-3.0%	-3
CIVII	Warrant in Debt	WD	80	A	+29.0%	+18
	Garnishment	GA	37	▼	-27.5%	-14
	Admin License	AL	21	A	+10.5%	+2
	Preliminary Protective Order	PP	4	\Leftrightarrow		-
	Show Cause	SC	3	A	-	+3
	Impoundment	IM	2	A	+100.0%	+1
	Other	OT	2	▼	-50.0%	-2
	Tenants Assertion	TA	2	A	+100.0%	+1
	Counter Claim	CC	1	A	-	+1
	Protective Order	PO	1	▼	-80.0%	-4
	Bond Forfeiture	BF	0	▼	-100.0%	-3
	Interrogatory	IN	0	▼	-100.0%	-2
	Petition-Restore Arms	PR	0	▼	-100.0%	-1
	Total		250	▼	-1.2%	-3
	GRAND TOTAL		2,344	▼	-4.8%	-118

Dispositions by Major Case Category**

Category	Summary	Change	% Change	Absolute Change
Felony	45	▼	-21.1%	-12
Garnishment	37	▼	-30.2%	-16
General Civil	80	▼	+27.0%	+17
Infraction/Civil Violation	1,609	_	-9.9%	-177
Landlord /Tenant	99	A	-2.0%	-2
Misdemeanor	384	A	+23.1%	+72
Other	85	A	+4.9%	+4
Protective Orders	5	▼	-44.4%	-4
GRAND TOTAL	2,344	▼	-4.8%	-118

^{*} Compared to same time period as previous year

^{**} Case Type Categories are defined in the 2017 Virginia Judicial Workload Assessment

Alexandria

January 2024 thru October 2024 Dispositions (Compared to January 2023 thru October 2023)

District: 18 FIPS: 510

2024 Overall GRAND TOTAL		Distribution of Caseload			Change*		Percentage (%) of Caselo	Percentage (%) of Caseload	
20,317	+1,122 5.8%	Criminal Traffic	3,683 8,309	18% 41%	10.0% ▲ 5.7% ▲	+336	Criminal Traffic	<u>2023</u> 17.4% 41.0%	2024 18.1% 40.9%
2024	lack	Civil	7,660	38%	4.4% ▲	+320	Civil	38.2%	37.7%
2023	ı	Civil Commitments GRAND TOTAL	665 20,317	3% 100%	2.8% ▲ 5.8% ▲	+18	Civil Commitments GRAND TOTAL	3.4% 100%	3.3% 100%

Dispositions by Division & Code

Division	Case Type Description	Code	Summary	Change	% Change	Absolute Change
Criminal	Misdemeanor	M	2,338	A	+16.0%	+323
Criminal	Felony	F	917	A	+10.9%	+90
	Capias	CA	242	A	+18.0%	+37
	Show Cause	SC	118	▼	-18.1%	-26
	Civil Violation	CV	68	▼	-56.4%	-88
	Total		3,683	A	10.0%	+336
Traffic	Infraction	I	6,082	A	+14.3%	+759
Hailic	Misdemeanor	M	1,362	A	+2.6%	+35
	Other	0	703	▼	-31.7%	-326
	Felony	F	55	▼	-21.4%	-15
	Show Cause	SC	43	▼	-36.8%	-25
	Civil Violation	CV	42	A	+162.5%	+26
	Capias	CA	22	▼	-21.4%	-6
	Total		8,309	A	5.7%	+448
Civil	Unlawful Detainer	UD	3,630	▼	-2.6%	-98
CIVII	Warrant in Debt	WD	2,266	A	+23.0%	+423
	Garnishment	GA	959	▼	-5.4%	-55
	Other	OT	243	▼	+15.7%	+33
	Protective Order	PO	199	A	+19.2%	+32
	Preliminary Protective Order	PP	154	\leftrightarrow		-
	Bond Forfeiture	BF	72	▼	-18.2%	-16
	Interrogatory	IN	42	A	+23.5%	+8
	Admin License	AL	24	A	+26.3%	+5
	Tenants Assertion	TA	20	A	+5.3%	+1
	Motion for Judgment	MJ	15	▼	-11.8%	-2
	Counter Claim	CC	14	▼	-12.5%	-2
	Abstract	AJ	13	▼	-51.9%	-14
	Detinue	DT	5	A	+66.7%	+2
	Petition-Restore Arms	PR	2	A	-	+2
	Cross Claim	CR	1	A	-	+1
	Overweight	OC	1	A	-	+1
	Restricted Operators License	RL	0		-100.0%	-1
	Total		7,660	A	4.4%	+320
Civil	Temporary Detention Order	TD	280	▼	-7.9%	-24
Commitments	Mental Commitment	MC	234	A	+1.7%	+4
Commitments	Emergency Custody Order	EC	98	▼	-3.0%	-3
	Petition	PT	30	A	+200.0%	+20
	Other	ОТ	23	A	+1,050.0%	+21
	Total		665	A	2.8%	+18
	GRAND TOTAL		20,317	A	5.8%	+1,122

Category	Summary	Change	% Change	Absolute Change
Felony	972	▼	+8.4%	+75
Garnishment	1,001	A	-4.5%	-47
General Civil	2,297	A	+22.3%	+419
Infraction/Civil Violation	6,896	A	+5.7%	+372

^{*} Compared to same time period as previous year

^{**} Case Type Categories are defined in the 2017 Virginia Judicial Workload Assessment

The data reported reflect the case management system. The case types reported may not necessitate judicial involvement.

Alexandria					
District: 18	FIPS: 510				

January 2024 thru October 2024 Dispositions (Compared to January 2023 thru October 20	123)
---	------

Involuntary Civil Commitments	53	A	+341.7%	+41
Landlord /Tenant	3,650	A	-2.6%	-97
Misdemeanor	3,700	▼	+10.7%	+357
Other	1,395	A	-2.1%	-30
Protective Orders	353	A	+10.0%	+32
GRAND TOTAL	20,317	A	5.8%	+1,122

11/15/2024 10:50:59AM

^{**} Case Type Categories are defined in the 2017 Virginia Judicial Workload Assessment

January 2024 thru October 2024 Dispositions (Compared to January 2023 thru October 2023)

Fairfax
District: 19 FIPS: 059

2024 Overall GRAND TOTAL Distribution of Caseload Percentage (%) of Caseload Change* 2024 2023 11.9% +25,618 12% 12.3% 200,858 18.5% ▲ Criminal Criminal 24,694 +3,861 14.6% 71% 13.4% 🛦 +16,834 142,763 71.9% 71.1% Civil Civil 29,691 15% 17.0% ▲ +4,319 14.5% 14.8% Civil Commitments <u>3,710</u> 2% 19.4% ▲ +604 **Civil Commitments** 1.8% 1.8% 2023 **GRAND TOTAL** 200,858 100% 14.6% ▲ +25,618 **GRAND TOTAL** 100% 100%

Dispositions by Division & Code

	GRAND TOTAL		200,858	A	14.6%	+25,618
	Total		3,710	A	19.4%	+604
	Petition	PT	13			+13
	Medical Emergency Temporary Detention Order	MT	38	<u> </u>	+2.7%	+1
	Other	OT	263 131	Å	+162.0%	+81
Commitments	Mental Commitment Emergency Custody Order	MC EC	1,619	_	+23.9% -6.7%	+312
Civil	Temporary Detention Order	TD	1,646	A	+15.1%	+216
	Total		29,691	<u> </u>	17.0%	+4,319
	Cross Claim	CR	3	•	-40.0%	-2
	Third Party Claim	TH	6	<u> </u>	+500.0%	+5
	Petition-Restore Arms	PR	10	A	+100.0%	+5
	Capias	CA	20	▼	-16.7%	-4
	Tenants Assertion	TA	58	▼	-22.7%	-17
	Detinue	DT	75	A	+59.6%	+28
	Overweight	OC	88	▼	-40.1%	-59
	Counter Claim	CC	90	▼	-20.4%	-23
	Abstract	AJ	91	· ·	-42.4%	-67
	Impoundment	IM	115	▼	-25.3%	-39
	Motion for Judgment	MJ	125	· ·	-10.4%	-19
	Bond Forfeiture Zoning Violation	ZO	180 163	<u> </u>	-28.6%	-72 -19
	Interrogatory	IN BF	231	*	-8.0% -28.6%	-20 -72
	Show Cause	SC	317	<u> </u>	+13.6%	+38
	Protective Order	PO	360	A	+9.1%	+30
	Preliminary Protective Order	PP	436	V	-7.6%	-36
	Other	OT	444	_	+21.3%	+78
	Admin License	AL	1,107	▼	-4.5%	-52
	Garnishment	GA	5,330	A	+13.5%	+633
Civii	Unlawful Detainer	UD	7,270	A	+9.2%	+615
Civil	Warrant in Debt	WD	13,172	A	+33.4%	+3,299
	Total		142,763	A	13.4%	+16,834
	Other	0	1	▼	-66.7%	-2
	Restricted Operators License	RL	19	A	+35.7%	+5
	Motion	MO	150	▼	-41.9%	-108
	Civil Violation	CV	324	<u> </u>	-0.9%	-3
	Felony	F	347	Å	+1.8%	+6
	Show Cause	SC	498	A	-3.7%	-19
	Misdemeanor Capias	CA	15,180 973	× A	-2.7% +5.3%	-425 +49
Traffic	Infraction	I M	125,271	A	+16.1% -2.7%	+17,331
			24,694			
	Total	IVIO		<u> </u>	-63.6% 18.5%	-7 +3,861
	Civil Violation Motion	CV MO	230	A	+14.4%	+29
	Show Cause	SC	602	A	+6.7%	+38
	Capias	CA	2,318	A	+35.2%	+603
	Felony	F	8,464	A	+12.2%	+922
Criminal	Misdemeanor	M	13,076		+21.1%	+2,276
	A 4: 1		12.076	A	04 40/	. 2 276

^{*} Compared to same time period as previous year

^{**} Case Type Categories are defined in the 2017 Virginia Judicial Workload Assessment


January 2024 thru October 2024 Dispositions (Compared to January 2023 thru October 2023)

Fairfax
District: 19 FIPS: 059

Dispositions by Major Case Category**				
Category	Summary	Change	% Change	Absolute Change
Felony	8,811	A	+11.8%	+928
Garnishment	5,561	A	+12.4%	+613
General Civil	13,420	A	+33.1%	+3,338
Infraction/Civil Violation	125,914	▼	+15.9%	+17,296
Involuntary Civil Commitments	144	A	+188.0%	+94
Landlord /Tenant	7,328	▼	+8.9%	+598
Misdemeanor	28,438	A	+6.9%	+1,837
Other	10,446	A	+9.7%	+920
Protective Orders	796	A	-0.7%	-6
GRAND TOTAL	200,858	A	14.6%	+25,618

Fairfax CityDistrict: 19 FIPS: 600

January 2024 thru October 2024 Dispositions (Compared to January 2023 thru October 2023)



Dispositions by Division & Code

Division	Case Type Description	Code	Summary	Change	% Change	Absolute Change
Criminal	Misdemeanor	M	554	A	+44.6%	+171
Criminal	Capias	CA	73	A	+46.0%	+23
	Show Cause	SC	14	A	+55.6%	+5
	Civil Violation	CV	1	▼	-66.7%	-2
	Felony	F	0	▼	-100.0%	-1
	Total		642	A	43.9%	+196
Traffic	Infraction	I	3,261	▼	-0.2%	-7
Trairie	Misdemeanor	M	439	A	+24.0%	+85
	Civil Violation	CV	53	▼	-47.5%	-48
	Capias	CA	30	A	+36.4%	+8
	Show Cause	SC	14	▼	-22.2%	-4
	Other	0	0		-100.0%	-2
	Total		3,797	A	0.8%	+32
Civil	Admin License	AL	30	A	+25.0%	+6
CIVII	Zoning Violation	ZO	5	\leftrightarrow		-
	Impoundment	IM	2	A	+100.0%	+1
	Protective Order	PO	2		_	+2
	Bond Forfeiture	BF	1	\leftrightarrow		-
	Total		40	A	29.0%	+9
	GRAND TOTAL		4,479	A	5.6%	+237

Dispositions by Major Case Category**

Category	Summary	Change	% Change	Absolute Change
Felony	0	▼	-100.0%	-1
Infraction/Civil Violation	3,315	▼	-1.7%	-59
Misdemeanor	998	A	+34.5%	+256
Other	164	A	+31.2%	+39
Protective Orders	2	A	-	+2
GRAND TOTAL	4,479	A	5.6%	+237

^{*} Compared to same time period as previous year

Fauquier
District: 20 FIPS: 061

January 2024 thru October 2024 Dispositions (Compared to January 2023 thru October 2023)



Dispositions by Division & Code

Division	Case Type Description	Code	Summary	Change	% Change	Absolute Change
Criminal	Misdemeanor	M	1,039	A	+7.2%	+70
Criminal	Felony	F	377	A	+0.3%	+1
	Civil Violation	CV	181	A	+34.1%	+46
	Show Cause	SC	155	A	+61.5%	+59
	Capias	CA	138	A	+14.0%	+17
	Restricted Operators License	RL	6		_	+6
	Total		1,896	A	11.7%	+199
Traffic	Infraction	I	14,250	A	+2.8%	+392
· · · · · · · · · · · · · · · · · · ·	Misdemeanor	M	2,167	A	+2.6%	+54
	Capias	CA	32	▼	-5.9%	-2
	Felony	F	32	▼	-15.8%	-6
	Show Cause	SC	23	A	+155.6%	+14
	Civil Violation	CV	14	A	+133.3%	+8
	Other	0	2		_	+2
	Total		16,520	A	2.9%	+462
Civil	Warrant in Debt	WD	1,101	A	+46.4%	+349
	Garnishment	GA	523	A	+13.9%	+64
	Unlawful Detainer	UD	224	A	+38.3%	+62
	Admin License	AL	147	A	+18.5%	+23
	Protective Order	PO	49	▼	-2.0%	-1
	Preliminary Protective Order	PP	47	▼	-26.6%	-17
	Show Cause	SC	47	_	+147.4%	+28
	Other	OT	39	▼	-53.6%	-45
	Interrogatory	IN	35	A	+29.6%	+8
	Abstract	AJ	23	▼	-8.0%	-2
	Impoundment	IM	17	V	-51.4%	-18
	Zoning Violation	ZO	13	<u> </u>	+44.4%	+4
	Detinue	DT	11	▼	-31.3%	-5
	Tenants Assertion	TA	9	_	+80.0%	+4
	Motion for Judgment	MJ	6	<u> </u>	+200.0%	+4
	Overweight	oc	6	V	-25.0%	-2
	Counter Claim	CC	5	A	+150.0%	+3
	Capias Bond Forfeiture	CA BF	2	▲	-	+2
	Petition-Restore Arms	PR	1	▼	-100.0%	-2
		RL	0	▼ ·	-100.0%	-2 -1
	Restricted Operators License Total	KL	2,305	X	24.8%	+458
		TP				+430
Civil	Temporary Detention Order	TD	56	<u> </u>	-5.1%	
Commitments	Emergency Custody Order Total	EC	24 80	▼	-17.2% -9.1%	
	GRAND TOTAL		20,801	A	5.6%	+1,111

Category	Summary	Change	% Change	Absolute Change
Felony	409	▼	-1.2%	-5
Garnishment General Civil	558 1,128	A	+14.8% +42.8%	+72 +338

 $[\]ensuremath{^{*}}$ Compared to same time period as previous year

^{**} Case Type Categories are defined in the 2017 Virginia Judicial Workload Assessment

The data reported reflect the case management system. The case types reported may not necessitate judicial involvement.

CPSS - GCMS CASELOAD STATISTICS OF THE GENERAL DISTRICT COUR	CPSS -	- GCMS CASELO	AD STATISTICS	OF THE GENERAL	. DISTRICT COURTS
--	--------	---------------	---------------	----------------	-------------------

January 2024 thru October 2024 Dispositions (Compared to January 2023 thru October 2023)

F	auquier
District: 20	FIPS: 061

GRAND TOTAL	20,801	A	5.6%	+1,111
Protective Orders	96	▼	-15.8%	-18
Other	699	A	+12.7%	+79
Misdemeanor	3,225	A	+4.3%	+133
Landlord /Tenant	233	A	+39.5%	+66
Infraction/Civil Violation	14,453	A	+3.2%	+446

11/15/2024 10:50:59AM

Loudoun

January 2024 thru October 2024 Dispositions (Compared to January 2023 thru October 2023)

District: 20 FIPS: 107

2024 Overall GRANI	D TOTAL	Distribution of Caseload	d		Change*		Percentage (%) of Caseload		
50,861	+585 1.2%	Criminal Traffic	5,527 30,411	11% 60%	10.8% ▲ 4.8% ▲	+539 +1,392	Criminal Traffic	2023 9.9% 57.7%	2024 10.9% 59.8%
2024	lack	Civil	14,181	28%	-8.5% ▼	-1,314	Civil	30.8%	27.9%
2023		Civil Commitments	742	1%	-4.1% T	-32	Civil Commitments	1.5%	1.5%
		GRAND TOTAL	50,861	100%	1.2% ▲	+585	GRAND TOTAL	100%	100%

Dispositions by Division & Code

Division	Case Type Description	Code	Summary	Change	% Change	Absolute Change
Criminal	Misdemeanor	M	3,014	A	+15.1%	+395
Criminai	Felony	F	1,482	A	+7.6%	+105
	Capias	CA	467	A	+1.3%	+(
	Show Cause	SC	302	A	+14.0%	+37
	Civil Violation	CV	262	▼	-1.5%	-4
	Total		5,527	A	10.8%	+539
Traffic	Infraction	I	26,446	A	+3.4%	+873
Harric	Misdemeanor	M	3,763	A	+14.8%	+485
	Capias	CA	98	A	+30.7%	+23
	Felony	F	58	▼	-6.5%	-4
	Show Cause	SC	34	A	+25.9%	+7
	Civil Violation	CV	8	A	-	+8
	Other	0	2	A	-	+2
	Restricted Operators License	RL	2	▼	-50.0%	-2
	Total		30,411	A	4.8%	+1,392
Civil	Warrant in Debt	WD	8,957	▼	-1.0%	-86
CIVII	Garnishment	GA	2,397	▼	-40.1%	-1,607
	Unlawful Detainer	UD	1,401	A	+12.3%	+154
	Admin License	AL	357	A	+97.2%	+176
	Show Cause	SC	227	A	+14.1%	+28
	Interrogatory	IN	218	A	+9.5%	+19
	Preliminary Protective Order	PP	182	A	+9.0%	+15
	Protective Order	PO	156	A	+1.3%	+2
	Other	ОТ	107	A	-7.8%	-9
	Impoundment	IM	37	A	+27.6%	+8
	Bond Forfeiture	BF	27	A	+42.1%	+8
	Abstract	AJ	26	▼	-50.0%	-26
	Counter Claim	CC	24	\leftrightarrow		-
	Tenants Assertion	TA	18	A	+38.5%	+5
	Detinue	DT	14	A	+7.7%	+1
	Capias	CA	13	▼	-31.6%	-6
	Overweight	OC	6	\Leftrightarrow		-
	Third Party Claim	TH	5	A	+400.0%	+4
	Mechanic's Lien	ML	3	A	+50.0%	+1
	Motion for Judgment	MJ	3	▼	-25.0%	-1
	Petition-Restore Arms	PR	2	A	+100.0%	+1
	Cross Claim	CR	1	A	-	+1
	Interrogatory-Not	IC	Ö	▼	-100.0%	-1
	Restricted Operators License	RL	Ö	▼	-100.0%	-1
	Total		14,181	▼	-8.5%	-1,314
Civil	Temporary Detention Order	TD	328	▼	-3.0%	-10
	NA I LO	MC	310	A	+8.0%	+23
Commitments	Emergency Custody Order	EC	82	<u>−</u>	-32.2%	-39
	Other	OT	15	▼	-34.8%	-8
	Medical Emergency Temporary Detention Order	MT	5	A	+66.7%	+2
	Petition	PT	2	\leftrightarrow	. 00.770	-
	Total		742	▼	-4.1%	-32

^{*} Compared to same time period as previous year

^{**} Case Type Categories are defined in the 2017 Virginia Judicial Workload Assessment

The data reported reflect the case management system. The case types reported may not necessitate judicial involvement.

LoudounDistrict: 20 FIPS: 107

January 2024 thru October 2024 Dispositions (Compared to January 2023 thru October 2023)

Dispositions by Major Case Category**				
Category	Summary	Change	% Change	Absolute Change
Felony	1,540	A	+7.0%	+101
Garnishment	2,615	▼	-37.8%	-1,588
General Civil	9,005	A	-0.9%	-80
Infraction/Civil Violation	26,724	A	+3.4%	+879
Involuntary Civil Commitments	17	▼	-32.0%	-8
Landlord /Tenant	1,419	A	+12.6%	+159
Misdemeanor	6,779	▼	+14.9%	+877
Other	2,424	A	+10.4%	+228
Protective Orders	338	A	+5.3%	+17
GRAND TOTAL	50,861	A	1.2%	+585

^{*} Compared to same time period as previous year

January 2024 thru October 2024 Dispositions (Compared to January 2023 thru October 2023)

Rappahannock
District: 20 FIPS: 157

2024 Overall GRAND TOTAL Distribution of Caseload Change* Percentage (%) of Caseload 2023 6.2% 2024 +353 8% Criminal 44.1% 🛦 +100 Criminal 327 8.1% 4,022 9.6% 88% 3,524 8.0% 🛦 +260 89.0% 87.6% Civil Civil 4% -2.9% **▼** -5 4.7% 4.2% 2024 ■ 167 **Civil Commitments** 0% -33.3% **T** 2023 **Civil Commitments** 0.2% 0.1% 4 **GRAND TOTAL** 100% 4,022 9.6% ▲ +353 **GRAND TOTAL** 100% 100%

Dispositions by Division & Code

Change +46.5% +90.6% +23.8% -7.7% -30.8% 44.1% +5.6% +24.3% -11.1%	+53 +48 +5 -2 -4 +100
+90.6% +23.8% -7.7% -30.8% 44.1% +5.6% +24.3%	+48 +5 -2 -4 +100
+23.8% -7.7% -30.8% 44.1% +5.6% +24.3%	+5 -2 -4 +100
-7.7% -30.8% 44.1% +5.6% +24.3%	-2 -4 -4 +100
-30.8% 44.1% +5.6% +24.3%	-4 +100
44.1% +5.6% +24.3%	+100
+5.6% +24.3%	
-24.3%	
	+157
-11.1%	+104
+75.0%	
-20.0%	
-50.0%	
100.0%	-1
8.0%	+260
+89.5%	+34
+3.1%	+1
	-
-52.9%	
-20.0%	-2
-70.0%	-7
-	+2
-	+2
-80.0%	-8
	-
<u>-90.0%</u>	
-2.9%	-5
-33.3%	+1
100.0%	5 -1
00.00	-2
-33.3%	+353
+ 1	-90.0%

Category	Summary	Change	% Change	Absolute Change
Felony	108	A	+89.5%	+51
Garnishment	27	\leftrightarrow		0
General Civil	74	A	+85.0%	+34
Infraction/Civil Violation	2,981	▼	+5.4%	+152
Landlord /Tenant	8	▼	-20.0%	-2
Misdemeanor	700	A	+28.7%	+156
Other	119	_	-16.2%	-23
Protective Orders	5	▼	-75.0%	-15
GRAND TOTAL	4,022	A	9.6%	+353

^{*} Compared to same time period as previous year

^{**} Case Type Categories are defined in the 2017 Virginia Judicial Workload Assessment

The data reported reflect the case management system. The case types reported may not necessitate judicial involvement.

January 2024 thru October 2024 Dispositions (Compared to January 2023 thru October 2023)

Henry

District: 21 FIPS: 089

2024 Overall GRAN	ND TOTAL	Distribution of Caseload	d		Change*		Percentage (%) of Caseload		
10,576	+2,108 24.9%	Criminal Traffic	1,517 6.096	14% 58%	23.5% ▲ 32.7% ▲	+289	Criminal Traffic	<u>2023</u> 14.5% 54.2%	2024 14.3% 57.6%
2024	· ↑	Civil Civil Commitments	2,739 224	26% 2%	12.6% ▲ 4.7% ▲	+306	Civil Commitments	28.7% 2.5%	25.9% 2.1%
2023	-	GRAND TOTAL	10,576	100%	24.9% ▲	+2,108	GRAND TOTAL	100%	100%

Dispositions by Division & Code

Division	Case Type Description	Code	Summary	Change	% Change	Absolute Change
Criminal	Misdemeanor	M	819	A	+7.8%	+59
Criminal	Felony	F	459	A	+54.5%	+162
	Civil Violation	CV	114	A	+192.3%	+75
	Capias	CA	85	▼	-3.4%	-3
	Show Cause	SC	40	▼	-9.1%	-4
	Total		1,517	A	23.5%	+289
Traffic	Infraction	I	4,457	A	+36.3%	+1,187
Hanne	Misdemeanor	M	1,545	A	+27.4%	+332
	Show Cause	SC	40	\Leftrightarrow		-
	Felony	F	27	A	+8.0%	+2
	Capias	CA	21	▼	-41.7%	-15
	Civil Violation	CV	6	▼	-33.3%	-3
	Total	_	6,096	A	32.7%	+1,503
Civil	Warrant in Debt	WD	1,215	A	+53.6%	+424
CIVII	Garnishment	GA	638	▼	-7.4%	-51
	Unlawful Detainer	UD	411	▼	-3.3%	-14
	Detinue	DT	121	A	+15.2%	+16
	Other	ОТ	103	▼	-22.0%	-29
	Protective Order	PO	72	▼	-10.0%	-8
	Preliminary Protective Order	PP	66	▼	-10.8%	-8
	Bond Forfeiture	BF	40	▼	-7.0%	-3
	Admin License	AL	38	▼	-20.8%	-10
	Tenants Assertion	TA	8	A	+100.0%	+4
	Overweight	OC	7	A	+133.3%	+4
	Abstract	AJ	6	▼	-14.3%	-1
	Impoundment	IM	5	▼	-54.5%	-6
	Interrogatory	IN	5	▼	-58.3%	-7
	Show Cause	SC	3	A	+200.0%	+2
	Petition-Restore Arms	PR	1	▼	-50.0%	-1
	Counter Claim	CC	0	▼	-100.0%	-2
	Distress Seizure	DS	0	▼	-100.0%	-1
	Motion for Judgment	MJ	0	▼	-100.0%	-1
	Petition to Require Blood Test	ВТ	0	▼	-100.0%	-1
	Third Party Claim	TH	0		-100.0%	-1
	Total		2,739	A	12.6%	+306
Civil	Temporary Detention Order	TD	118	A	+7.3%	+8
Commitments	Emergency Custody Order	EC	73	A	+9.0%	+6
	Mental Commitment	MC	33	▼	-10.8%	-4
	Total		224	A	4.7%	+10
	GRAND TOTAL		10,576	A	24.9%	+2,108

Dispositions by Major Case Category**

Category	Summary	Change	% Change	Absolute Change
Felony	486	A	+50.9%	+164
Garnishment	643	▼	-8.3%	-58
General Civil	1,341	▼	+48.0%	+435
Infraction/Civil Violation	4,584	A	+38.0%	+1,263

 $[\]ensuremath{^{*}}$ Compared to same time period as previous year

^{**} Case Type Categories are defined in the 2017 Virginia Judicial Workload Assessment

CPSS - GCMS CASELOAD STATISTICS OF T January 2024 thru October 2024 Dispositions	District: 21	Henry FIPS: 089		
Landland (Tarana)	410		2.20/	10
Landlord /Tenant	419	A	-2.3%	-10
Misdemeanor	2,364	A	+19.8%	+391
Other	601	▼	-9.2%	-61
Protective Orders	138	▼	-10.4%	-16
GRAND TOTAL	10.576	A	24.9%	+2.108

Source: SCV-SQL-Information

11/15/2024 10:50:59AM

Martinsville

January 2024 thru October 2024 Dispositions (Compared to January 2023 thru October 2023)

District: 21 FIPS: 690

2024 Overall GRAND TOTA	L Distribution of Caseloa	d		Chang	le*	Percentage (%) of Caselo	ad	
4,065 -72	Criminal	627 2.121	15% 52%	-22.4% ▼ -23.1% ▼	-181 -637	Criminal Traffic	<u>2023</u> 16.9% 57.5%	<u>2024</u> 15.4% 52.2%
2024	Civil Civil Commitments	1,122	28%	10.3% ▲ -7.1% ▼	+105	Civil Commitments	21.2%	27.6%
2023	GRAND TOTAL	4,065	100%	-15.2% ▼	-728	GRAND TOTAL	<u>4.4%</u> 100%	4.8% 100%

Dispositions by Division & Code

Division	Case Type Description	Code	Summary	Change	% Change	Absolute Change
Criminal	Misdemeanor	M	355	▼	-21.5%	-97
Criminal	Felony	F	166	▼	-35.9%	-93
	Show Cause	SC	50	A	+22.0%	+9
	Capias	CA	49	▼	-3.9%	-2
	Civil Violation	CV	7	A	+40.0%	+2
	Total		627	▼	-22.4%	-181
Traffic	Infraction	I	1,507	▼	-26.7%	-549
Haine	Misdemeanor	M	540	▼	-15.5%	-99
	Show Cause	SC	32	▼	-5.9%	-2
	Capias	CA	24	A	+60.0%	+9
	Felony	F	11	A	+37.5%	+3
	Civil Violation	CV	7		+16.7%	+1
	Total		2,121	▼	-23.1%	-637
Civil	Warrant in Debt	WD	379	A	+84.0%	+173
CIVII	Unlawful Detainer	UD	342	A	+7.9%	+25
	Garnishment	GA	250	▼	-29.8%	-106
	Other	OT	45	A	+21.6%	+8
	Admin License	AL	40	A	+48.1%	+13
	Bond Forfeiture	BF	18	▼	-25.0%	-6
	Preliminary Protective Order	PP	13	A	+18.2%	+2
	Protective Order	PO	12	A	+9.1%	+1
	Impoundment	IM	10	▼	-9.1%	-1
	Interrogatory	IN	4	\leftrightarrow		-
	Abstract	AJ	3	▼	-25.0%	-1
	Detinue	DT	3	▼	-40.0%	-2
	Show Cause	SC	3	A	+200.0%	+2
	Counter Claim	CC	0	▼	-100.0%	-1
	Tenants Assertion	TA	0		-100.0%	-2
	Total		1,122	A	10.3%	+105
Civil	Emergency Custody Order	EC	76	▼	-26.9%	-28
Commitments	Temporary Detention Order	TD	61	A	+1.7%	+1
	Mental Commitment	MC	57	A	+23.9%	+11
	Other	ОТ	1_		-	+1
	Total		195	▼	-7.1%	-15
	GRAND TOTAL		4,065	▼	-15.2%	-728

Category	Summary	Change	% Change	Absolute Change
Felony	177	A	-33.7%	-90
Garnishment	254	▼	-29.4%	-106
General Civil	385	A	+80.8%	+172
Infraction/Civil Violation	1,521	A	-26.4%	-546
Involuntary Civil Commitments	1	A	-	+1
Landlord /Tenant	342	▼	+7.2%	+23
Misdemeanor	895	▼	-18.0%	-196
Other	465	A	+2.4%	+11

 $[\]ensuremath{^{*}}$ Compared to same time period as previous year

^{**} Case Type Categories are defined in the 2017 Virginia Judicial Workload Assessment

The data reported reflect the case management system. The case types reported may not necessitate judicial involvement.

Martinsville
District: 21 FIPS: 690

January 2024 thru October 2024 Dispositions (Compared to January 2023 thru October 2023)

 Protective Orders
 25
 ▲
 +13.6%
 +3

 GRAND TOTAL
 4,065
 ▼
 -15.2%
 -728

 $[\]ensuremath{^{*}}$ Compared to same time period as previous year

^{**} Case Type Categories are defined in the 2017 Virginia Judicial Workload Assessment

Patrick

January 2024 thru October 2024 Dispositions (Compared to January 2023 thru October 2023)

District: 21 FIPS: 141

2024 Overall GRAND TOT	AL Distribution of	Caseload		Chanc	ge*	Percentage (%) of Casel	oad	
7015	Criminal Traffic	443 2,019	15% 69%	1.6% ▲ 23.9% ▲	+7 +390	Criminal Traffic	<u>2023</u> 17.6% 65.6%	2024 15.2% 69.3%
2024	Civil	435	15%	16.0% ▲	+60	Civil	15.1%	14.9%
2023	Civil Commit	tments 18	1%	-58.1% ▼	-25	Civil Commitments	1.7%	0.6%
	GRAND TO	TAL 2,915	100%	17.4% ▲	+432	GRAND TOTAL	100%	100%

Dispositions by Division & Code

Division	Case Type Description	Code	Summary	Change	% Change	Absolute Change
Criminal	Misdemeanor	M	278	A	+6.1%	+16
	Felony	F	115	<u> </u>	+13.9%	+14
	Capias	CA	27	<u> </u>	-6.9%	-2
	Show Cause	SC	13		-56.7%	-17
	Civil Violation	CV	10	▼	-28.6%	-4 -
	Total		443		1.6%	+7
Traffic	Infraction	I	1,598	A	+29.7%	+366
Hallie	Misdemeanor	M	406	A	+6.0%	+23
	Felony	F	10	A	+42.9%	+3
	Show Cause	SC	3	A	+50.0%	+1
	Capias	CA	2		-60.0%	-3
	Total		2,019	A	23.9%	+390
Civil	Warrant in Debt	WD	218	A .	+48.3%	+71
CIVII	Garnishment	GA	87	\leftrightarrow		-
	Other	OT	33	A	+94.1%	+16
	Preliminary Protective Order	PP	24	A	+71.4%	+10
	Unlawful Detainer	UD	23	▼	-55.8%	-29
	Protective Order	PO	19	A	+90.0%	+9
	Admin License	AL	11	A	+83.3%	+5
	Bond Forfeiture	BF	5	▼	-68.8%	-11
	Detinue	DT	5	A	+150.0%	+3
	Abstract	AJ	3	A	-	+3
	Impoundment	IM	3	A	-	+3
	Counter Claim	CC	2	A	-	+2
	Overweight	oc	1	▼	-93.8%	-15
	Petition-Restore Arms	PR	1	A	-	+1
	Capias	CA	0	▼	-100.0%	-2
	Interrogatory	IN	0	▼	-100.0%	-2
	Motion for Judgment	MJ	0	▼	-100.0%	-1
	Show Cause	SC	0	▼	-100.0%	-3
	Total	_	435	A	16.0%	+60
Civil	Temporary Detention Order	TD	16	▼	-50.0%	-16
	F	EC	2	▼	-81.8%	-9
Commitments	Total		18	▼	-58.1%	-25
	GRAND TOTAL		2,915	A	17.4%	+432

Category	Summary	Change	% Change	Absolute Change
Felony	125	A	+15.7%	+17
Garnishment	87	▼	-2.2%	-2
General Civil	226	A	+50.7%	+76
Infraction/Civil Violation	1,609	▼	+27.5%	+347
Landlord /Tenant	23	▼	-55.8%	-29
Misdemeanor	684	A	+6.0%	+39
Other	118	_	-22.9%	-35
Protective Orders	43	A	+79.2%	+19

^{*} Compared to same time period as previous year

^{**} Case Type Categories are defined in the 2017 Virginia Judicial Workload Assessment The data reported reflect the case management system. The case types reported may not necessitate judicial involvement.

^{11/15/2024 10:50:59}AM

Patrick
District: 21 FIPS: 141

January 2024 thru October 2024 Dispositions (Compared to January 2023 thru October 2023)

GRAND TOTAL 2,915 ▲ 17.4% +432

The data reported reflect the case management system. The case types reported may not necessitate judicial involvement.

11/15/2024 10:50:59AM Source: SCV-SQL-Information

Danville District: 22 FIPS: 590

January 2024 thru October 2024 Dispositions (Compared to January 2023 thru October 2023)

2024 Overall GRAND TOTAL Distribution of Caseload Change* Percentage (%) of Caseload 2023 26.9% 2024 +27827% 1.4% ▲ +49 Criminal 26.7% Criminal 3,447 12,898 2.2% 33% 4,271 7.3% ▲ +291 31.5% 33.1% Civil Civil 4,172 32% -3.2% **▼** -140 34.2% 32.3% **Civil Commitments** 8% 1,008 8.4% 🛦 +78 **Civil Commitments** 7.4% 7.8% 2023 **GRAND TOTAL** 12,898 100% 2.2% 🛦 +278 **GRAND TOTAL** 100% 100%

Dispositions by Division & Code

Division	Case Type Description	Code	Summary	Change	% Change	Absolute Change
Criminal	Misdemeanor	M	2,154	A	+2.2%	+47
Cililina	Felony	F	779	▼	-1.5%	-12
	Capias	CA	366	A	+6.4%	+22
	Show Cause	SC	76	▼	-14.6%	-13
	Civil Violation	CV	66	A	+22.2%	+12
	Restricted Operators License	RL	4	▼	-66.7%	-8
	Motion	МО	2	A	+100.0%	+1
	Total		3,447	A	1.4%	+49
Traffic	Infraction	I	3,044	A	+8.5%	+238
Harric	Misdemeanor	M	1,145	A	+7.9%	+84
	Capias	CA	56	▼	-20.0%	-14
	Felony	F	21	▼	-19.2%	-5
	Civil Violation	CV	2	A	-	+2
	Restricted Operators License	RL	2	▼	-75.0%	-6
	Other	0	1	A	-	+1
	Show Cause	SC	0	▼	-100.0%	-9
	Total		4,271	A	7.3%	+291
Civil	Warrant in Debt	WD	1,516	A	+36.8%	+408
CIVII	Unlawful Detainer	UD	974	▼	-14.9%	-170
	Garnishment	GA	776	▼	-16.0%	-148
	Detinue	DT	340	▼	-42.0%	-246
	Other	ОТ	278	▼	+2.2%	+6
	Protective Order	PO	103	A	+47.1%	+33
	Preliminary Protective Order	PP	98	A	+21.0%	+17
	Admin License	AL	44	▼	-6.4%	-3
	Bond Forfeiture	BF	20	▼	-33.3%	-10
	Impoundment	IM	7	▼	-12.5%	-1
	Tenants Assertion	TA	7	\leftrightarrow		-
	Abstract	AJ	3	▼	-78.6%	-11
	Interrogatory	IN	2	▼	-66.7%	-4
	Motion for Judgment	MJ	2	\leftrightarrow		-
	Counter Claim	CC	<u>-</u> 1	▼	-66.7%	-2
	Petition-Restore Arms	PR	1	▼	-80.0%	-4
	Mechanic's Lien	ML	Ö	▼	-100.0%	-1
	Show Cause	SC	0	<u>.</u>	-100.0%	-4
	Total		4,172	▼	-3.2%	-140
Civil	Mental Commitment	МС	469	A	+10.4%	+44
	Tananawan , Datantian Ordan	TD	225	A	+14.8%	+29
ommitments	Other	ОТ	202	A	+22.4%	+37
	Emergency Custody Order	EC	102	_	-22.7%	-30
	Petition	PT	8	\Leftrightarrow		-
	Medical Emergency Temporary Detention Order	MT	2	▼	-33.3%	-1
	Medical Emergency Custody Order	ME	0	▼	-100.0%	-1
	Total		1,008	<u> </u>	8.4%	+78
	GRAND TOTAL		12,898	A	2.2%	+278
	GRAND I CIAL		12,030	_	2.270	+2/0

^{*} Compared to same time period as previous year

^{**} Case Type Categories are defined in the 2017 Virginia Judicial Workload Assessment

Danville District: 22 FIPS: 590

January 2024 thru October 2024 Dispositions (Compared to January 2023 thru October 2023)


Dispositions by Major Case Category**				
Category	Summary	Change	% Change	Absolute Change
Felony	800	▼	-2.1%	-17
Garnishment	778	▼	-16.3%	-152
General Civil	1,865	▼	+8.9%	+153
Infraction/Civil Violation	3,113	A	+8.8%	+253
Involuntary Civil Commitments	210	A	+21.4%	+37
Landlord /Tenant	981	▼	-14.8%	-170
Misdemeanor	3,305	▼	+3.7%	+117
Other	1,645	▼	+0.4%	+7
Protective Orders	201	A	+33.1%	+50
GRAND TOTAL	12,898	A	2.2%	+278

^{*} Compared to same time period as previous year

^{**} Case Type Categories are defined in the 2017 Virginia Judicial Workload Assessment

January 2024 thru October 2024 Dispositions (Compared to January 2023 thru October 2023)

Franklin County
District: 22 FIPS: 067



Dispositions by Division & Code

Division	Case Type Description	Code	Summary	Change	% Change	Absolute Change
Criminal	Misdemeanor	M	1,245	A	+30.2%	+289
Criminal	Felony	F	376	A	+9.0%	+31
	Capias	CA	135	A	+3.1%	+4
	Civil Violation	CV	58	A	+18.4%	+9
	Show Cause	SC	51	▼	-10.5%	-6
	Total		1,865	A	21.3%	+327
Traffic	Infraction	I	5,432	A	+23.4%	+1,029
Hallic	Misdemeanor	M	1,022	A	+26.5%	+214
	Capias	CA	55	A	+10.0%	+5
	Felony	F	16	▼	-40.7%	-11
	Civil Violation	CV	3	▼	-25.0%	-1
	Show Cause	SC	2	_	-	+2
	Total		6,530	A	23.4%	+1,238
Civil	Warrant in Debt	WD	1,124	A	+52.9%	+389
CIVII	Garnishment	GA	552	A	+2.6%	+14
	Unlawful Detainer	UD	185	▼	-21.9%	-52
	Other	OT	116	▼	+30.3%	+27
	Admin License	AL	58	A	+5.5%	+3
	Detinue	DT	57	▼	-3.4%	-2
	Preliminary Protective Order	PP	56	A	+115.4%	+30
	Interrogatory	IN	43	A	+26.5%	+9
	Bond Forfeiture	BF	21	A	+10.5%	+2
	Impoundment	IM	21	A	+40.0%	+6
	Show Cause	SC	20	A	+66.7%	+8
	Abstract	AJ	12	A	+200.0%	+8
	Protective Order	PO	11	A	+10.0%	+1
	Overweight	OC	4	A	-	+4
	Counter Claim	CC	3	▼	-40.0%	-2
	Petition-Restore Arms	PR	3	A	+50.0%	+1
	Motion for Judgment	MJ	1	A	-	+1
	Tenants Assertion	TA	1	▼	-87.5%	-7
	Third Party Claim	TH	0	▼	-100.0%	-1
	Total		2,288	A	23.7%	+439
Civil	Temporary Detention Order	TD	98	A	+4.3%	+4
Commitments	Emergency Custody Order	EC	64	▼	-17.9%	-14
Committee Its	Mental Commitment	MC	5	▼	-64.3%	-9
	Medical Emergency Temporary Detention Order	MT	1	A	-	+1
	Petition	PT	0	▼	-100.0%	-1
	Total		168	▼	-10.2%	-19

Dispositions by Major Case Category**

GRAND TOTAL

Category	Summary	Change	% Change	Absolute Change
Felony	392	▼	+5.4%	+20
Garnishment	595	A	+4.0%	+23
General Civil	1,188	A	+48.3%	+387
Infraction/Civil Violation	5,497	A	+23.4%	+1,041

10,851

+1,985

22.4%

 $[\]ensuremath{^{*}}$ Compared to same time period as previous year

 $^{^{\}star\star}$ Case Type Categories are defined in the 2017 Virginia Judicial Workload Assessment

The data reported reflect the case management system. The case types reported may not necessitate judicial involvement.

CPSS - GCMS CASELOAD STATISTICS OF THE GENERAL DISTRICT COURTS
January 2024 thru October 2024 Dispositions (Compared to January 2023 thru October 2023)

Franklin CountyDistrict: 22 FIPS: 067

Involuntary Civil Commitments	0	▼	-100.0%	-1
Landlord /Tenant	186	▼	-24.1%	-59
Misdemeanor	2,267	A	+28.5%	+503
Other	659	A	+6.5%	+40
Protective Orders	67	A	+86.1%	+31
GRAND TOTAL	10,851	A	22.4%	+1,985

^{*} Compared to same time period as previous year ** Case Type Categories are defined in the 2017 Virginia Judicial Workload Assessment

PittsylvaniaDistrict: 22 FIPS: 143

January 2024 thru October 2024 Dispositions (Compared to January 2023 thru October 2023)

2024 Overall GRAND	2024 Overall GRAND TOTAL Distribution of Caseload		Change*		Percentage (%) of Caselo	Percentage (%) of Caseload			
10,117	+1,171 13.1%	Criminal Traffic	861	9% 66%	9.1% ▲ 16.8% ▲	+72 +955	Criminal Traffic	2023 8.8% 63.7%	2024 8.5%
2024	\uparrow	Civil Commitments	6,653 2,430 173	24%	5.6% A	+128	Civil Civil Commitments	63.7% 25.7% 1.8%	65.8% 24.0% 1.7%
2023	•	GRAND TOTAL	10,117	100%	13.1% ▲	+1,171	GRAND TOTAL	100%	100%

Dispositions by Division & Code

Division	Case Type Description	Code	Summary	Change	% Change	Absolute Change
Criminal	Misdemeanor	M	581	A	+14.4%	+73
Criminai	Felony	F	165	▼	-1.2%	-2
	Capias	CA	68	A	+15.3%	+9
	Show Cause	SC	25	\leftrightarrow		_
	Civil Violation	CV	22	▼	-26.7%	-8
	Total		861	A	9.1%	+72
Tue ff: e	Infraction	I	5,503	A	+13.5%	+654
Traffic	Misdemeanor	M	1,112	_	+38.1%	+307
	Capias	CA	21	▼	-30.0%	-9
	Felony	F	12	A	+20.0%	+2
	Show Cause	SC	4	\leftrightarrow		-
	Civil Violation	CV	1	A	_	+1
	Total		6,653	A	16.8%	+955
Civil	Warrant in Debt	WD	1,327	A	+19.2%	+214
CIVII	Garnishment	GA	626	▼	-2.9%	-19
	Unlawful Detainer	UD	216	▼ 1	-25.3%	-73
	Other	OT	100	A	+4.2%	+4
	Preliminary Protective Order	PP	37	A	+19.4%	+6
	Abstract	AJ	23	▼	-25.8%	-8
	Detinue	DT	15	A	+36.4%	+4
	Admin License	AL	14	▼	-33.3%	-7
	Interrogatory	IN	13	▼	-18.8%	-3
	Protective Order	PO	13	▼	-23.5%	-4
	Show Cause	SC	11	A	+175.0%	+7
	Bond Forfeiture	BF	10	\leftrightarrow		-
	Impoundment	IM	10	A	+150.0%	+6
	Counter Claim	CC	4	A	+300.0%	+3
	Overweight	OC	3	A	+50.0%	+1
	Tenants Assertion	TA	3	\leftrightarrow		-
	Petition-Restore Arms	PR	2	▼	-66.7%	-4
	Motion for Judgment	MJ	1	▼	-50.0%	-1
	Petition to Require Blood Test	ВТ	1	A	-	+1
	Third Party Claim	TH	1	<u> </u>	-	+1
	Total		2,430	<u> </u>	5.6%	+128
Civil	Temporary Detention Order	TD	110	A	+35.8%	+29
Commitments	Emergency Custody Order	EC	59	▼	-18.1%	-13
	Mental Commitment	MC	2	\leftrightarrow		-
	Other	OT	1	\leftrightarrow		-
	Petition	PT	1	A	-	+1
	Medical Emergency Temporary Detention Order	MT	0		-100.0%	-1
	Total		173	A	10.2%	+16
	GRAND TOTAL		10,117	A	13.1%	+1,171

Category	Summary	Change	% Change	Absolute Change
Felony	177	A		0
Garnishment	639	•	-3.3%	-22

 $[\]ensuremath{^{*}}$ Compared to same time period as previous year

^{**} Case Type Categories are defined in the 2017 Virginia Judicial Workload Assessment

The data reported reflect the case management system. The case types reported may not necessitate judicial involvement.

PittsylvaniaDistrict: 22 FIPS: 143

January 2024 thru	October 2024	Dispositions	(Compared to J	anuary 2023 t	hru October 2023)

General Civil	1,352	▼	+18.9%	+215
Infraction/Civil Violation	5,529	A	+13.3%	+648
Involuntary Civil Commitments	2	A	+100.0%	+1
Landlord /Tenant	219	▼	-25.0%	-73
Misdemeanor	1,693	A	+28.9%	+380
Other	456	A	+4.6%	+20
Protective Orders	50	▼	+4.2%	+2
GRAND TOTAL	10,117	A	13.1%	+1,171


^{*} Compared to same time period as previous year

^{**} Case Type Categories are defined in the 2017 Virginia Judicial Workload Assessment

Roanoke

January 2024 thru October 2024 Dispositions (Compared to January 2023 thru October 2023)

District: 23 FIPS: 770



Dispositions by Division & Code

Division	Case Type Description	Code	Summary	Change	% Change	Absolute Change
Criminal	Misdemeanor	M	2,858	A	+4.5%	+124
Criminai	Felony	F	983	▼	-7.2%	-76
	Capias	CA	106	A	+2.9%	+3
	Show Cause	SC	98	A	+3.2%	+3
	Civil Violation	CV	20	▼	-39.4%	-13
	Motion	MO	2	▼	-71.4%	-5
	Restricted Operators License	RL	1	\leftrightarrow		_
	Total		4,068	A	0.9%	+36
Traffic	Infraction	I	10,004	A	+5.9%	+557
Hallic	Misdemeanor	M	3,125	A	+12.2%	+339
	Felony	F	99	▼	-4.8%	-5
	Show Cause	SC	56	▼	-21.1%	-15
	Civil Violation	CV	33	▼	-15.4%	-6
	Capias	CA	17	A	+21.4%	+3
	Motion	MO	15	A	+25.0%	+3
	Restricted Operators License	RL	8	▼	-69.2%	-18
	Other	0	2	\leftrightarrow		-
	Total		13,359	A	6.9%	+858
Civil	Warrant in Debt	WD	3,085	A	+9.2%	+259
CIVII	Unlawful Detainer	UD	2,267	A	+2.5%	+56
	Garnishment	GA	1,972	▼	-9.0%	-194
	Other	ОТ	410	▼	-16.8%	-83
	Detinue	DT	326	▼	-26.7%	-119
	Preliminary Protective Order	PP	277	▼	-6.4%	-19
	Protective Order	PO	249	A	+29.0%	+56
	Interrogatory	IN	179	A	+46.7%	+57
	Show Cause	SC	115	A	+2.7%	+3
	Admin License	AL	70	A	+12.9%	+8
	Bond Forfeiture	BF	57	▼	-32.1%	-27
	Tenants Assertion	TA	41	\leftrightarrow		-
	Abstract	AJ	38	▼	-24.0%	-12
	Counter Claim	CC	20	A	+100.0%	+10
	Impoundment	IM	11	▼	-45.0%	-9
	Motion for Judgment	MJ	6	A	+100.0%	+3
	Capias	CA	5	▼	-64.3%	-9
	Petition-Restore Arms	PR	5	A	+400.0%	+4
	Total		9,133	▼	-0.2%	-16
Civil	Temporary Detention Order	TD	603	A	+10.6%	+58
Commitments	Mantal Commitment	MC	244	▼	-18.1%	-54
Communication	Emergency Custody Order	EC	145	▼	-26.4%	-52
	Medical Emergency Temporary Detention Order	MT	114	▼	-14.9%	-20
	Other	ОТ	40	▼	-11.1%	-5
					C 00/	
	Total		1,146	•	-6.0%	-73

^{*} Compared to same time period as previous year

^{**} Case Type Categories are defined in the 2017 Virginia Judicial Workload Assessment

Roanoke District: 23 FIPS: 770

January 2024 thru October 2024 Dispositions (Compared to January 2023 thru October 2023)

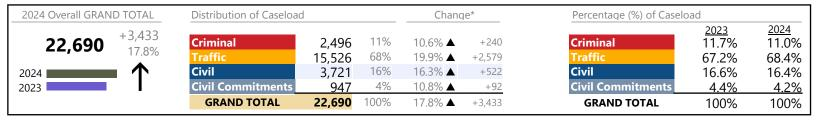
Dispositions by Major Case Category**				
Category	Summary	Change	% Change	Absolute Change
Felony	1,082	▼	-7.0%	-81
Garnishment	2,151	A	-6.0%	-137
General Civil	3,454	A	+4.4%	+147
Infraction/Civil Violation	10,059	▼	+5.7%	+538
Involuntary Civil Commitments	40	▼	-11.1%	-5
Landlord /Tenant	2,308	A	+2.5%	+56
Misdemeanor	5,992	▼	+8.0%	+445
Other	2,094	▼	-8.5%	-195
Protective Orders	526	A	+7.6%	+37
GRAND TOTAL	27,706	A	3.0%	+805

^{*} Compared to same time period as previous year

January 2024 thru October 2024 Dispositions (Compared to January 2023 thru October 2023)

Roanoke County

District: 23 FIPS: 161



Dispositions by Division & Code

Criminal Misdemeanor M 1,673 ▲ +16.3%	
	solute Change
Cililiai Feleny	+235
	-14
Capias CA 149 ▲ +15.5%	+20
Show Cause SC 74 ▲ +7.2%	+5
Civil Violation CV 23 ▼ -20.7%	-6
Total 2,496 ▲ 10.6%	+240
Traffic Infraction I 11,801 ▲ +19.8% A disability 3,240 ★ +23.3%	+1,951
Misdemeanor M 3,449 ▲ +22.3%	+628
Capias CA 97 ▲ +22.8%	+18
Show Cause SC 90 ▼ -16.7%	-18
Civil Violation CV 45 ▲ +28.6%	+10
Felony F 35 ▼ -18.6%	-8
Restricted Operators License RL 8 ▼ -27.3%	-3
Other	+1
Total 15,526 ▲ 19.9%	+2,579
Civil Warrant in Debt WD 1,652 A +36.2%	+439
Gamishment GA 803 A +10.0%	+73
Unlawful Detainer UD 597 ▼ -3.7%	-23
Other OT 130 ▲ +11.1%	+13
Preliminary Protective Order PP 99 🔺 +59.7%	+37
Admin License AL 96 ▼ -17.2%	-20
Interrogatory IN 84 ▲ +50.0%	+28
Protective Order PO 73 \blacktriangle +17.7%	+11
Bond Forfeiture BF 52 ▼ -23.5%	-16
Show Cause SC 50 ▲ +6.4%	+3
Abstract AJ 31 ▲ +19.2%	+5
Impoundment IM 22 -52.2%	-24
Detinue DT 12 V -7.7%	-1
Counter Claim CC 7	+3
Tenants Assertion TA 5 ✓ -44.4% Petition-Restore Arms PR 4 +33.3%	-4
	+1
Third Party Claim TH 2 Cross Claim CR 1	+2 +1
Motion for Judgment MJ 1 V -66.7%	-2
	-2 -2
Canics	-2 -2
Capias CA 0 V -100.0%	+522
Overweight OC 0 ▼ -100.0%	+344
Overweight OC 0 ▼ -100.0% Total 3,721 ▲ 16.3%	
Overweight OC 0 ▼ -100.0% Total 3,721 ▲ 16.3% Civil Mental Commitment MC 536 ▲ +0.2% Total 313 ▲ +0.2%	+1
Overweight OC 0 ▼ -100.0% Total 3,721 ▲ 16.3% Civil Mental Commitment MC 536 ▲ +0.2% Temporary Detention Order TD 212 ▲ +46.2%	+1 +67
Overweight OC 0 ▼ -100.0% Total 3,721 ▲ 16.3% Civil Commitment MC 536 ▲ +0.2% Temporary Detention Order Other TD 212 ▲ +46.2% Other Other OT 128 ▲ +18.5%	+1 +67 +20
Overweight OC 0 ▼ -100.0% Total 3,721 ▲ 16.3% Civil Commitment Mc 536 ▲ +0.2% Temporary Detention Order Other TD 212 ▲ +46.2% Other Emergency Custody Order OT 128 ▲ +18.5% Emergency Custody Order EC 70 ▲ +4.5%	+1 +67 +20 +3
Overweight OC 0 ▼ -100.0% Total 3,721 ▲ 16.3% Civil Commitment MC 536 ▲ +0.2% Temporary Detention Order TD 212 ▲ +46.2% Other OT 128 ▲ +18.5% Emergency Custody Order EC 70 ▲ +4.5% Medical Emergency Temporary Detention Order MT 1 ▲ -	+1 +67 +20 +3 +1
Overweight OC 0 ▼ -100.0% Total 3,721 ▲ 16.3% Civil Commitment Mc 536 ▲ +0.2% Temporary Detention Order Other TD 212 ▲ +46.2% Other Emergency Custody Order OT 128 ▲ +18.5% Emergency Custody Order EC 70 ▲ +4.5%	+1 +67 +20 +3

^{*} Compared to same time period as previous year

^{**} Case Type Categories are defined in the 2017 Virginia Judicial Workload Assessment

January 2024 thru October 2024 Dispositions (Compared to January 2023 thru October 2023)

Roanoke County
District: 23 FIPS: 161

Dispositions by Major Case Category**				
Category	Summary	Change	% Change	Absolute Change
Felony	612	▼	-3.5%	-22
Garnishment	887	A	+12.8%	+101
General Civil	1,689	A	+35.2%	+440
Infraction/Civil Violation	11,870	A	+19.7%	+1,954
Involuntary Civil Commitments	128	A	+18.5%	+20
Landlord /Tenant	602	▼	-4.3%	-27
Misdemeanor	5,130	A	+20.1%	+860
Other	1,600	A	+3.8%	+59
Protective Orders	172	A	+38.7%	+48
GRAND TOTAL	22,690	A	17.8%	+3,433

^{*} Compared to same time period as previous year

^{**} Case Type Categories are defined in the 2017 Virginia Judicial Workload Assessment

January 2024 thru October 2024 Dispositions (Compared to January 2023 thru October 2023)

Salem
District: 23 FIPS: 775

2024 Overall GRAND TOTAL Distribution of Caseload Percentage (%) of Caseload Change* 2024 17.8% 2023 17.2% +596 18% 11.8% 🔺 +142 Criminal 7,586 Criminal 1,347 8.5% 52% +292 3,969 7.9% ▲ 52.6% 52.3% Civil Civil 1,608 21% 12.4% ▲ +178 20.5% 21.2% 2024 **Civil Commitments** 9% 2023 -2.4% **T** -16 **Civil Commitments** 9.7% 8.7% 662 **GRAND TOTAL** 100% 7,586 8.5% 🛦 +596 **GRAND TOTAL** 100% 100%

Dispositions by Division & Code

Division	Case Type Description	Code	Summary	Change	% Change	Absolute Change
Criminal	Misdemeanor	M	928	A	+21.3%	+163
Criminal	Felony	F	268	▼	-3.9%	-11
	Capias	CA	69	▼	-5.5%	-4
	Show Cause	SC	52	▼	-13.3%	-8
	Civil Violation	CV	30	A	+7.1%	+2
	Total		1,347	A	11.8%	+142
Traffic	Infraction	I	3,128	A	+3.8%	+115
Hailic	Misdemeanor	M	781	A	+31.0%	+185
	Show Cause	SC	31	▼	-22.5%	-9
	Felony	F	15	A	+25.0%	+3
	Capias	CA	14	A	+16.7%	+2
	Civil Violation	CV	0	▼	-100.0%	-1
	Restricted Operators License	RL	0	▼	-100.0%	-3
	Total		3,969	A	7.9%	+292
Civil	Warrant in Debt	WD	650	A	+51.2%	+220
CIVII	Unlawful Detainer	UD	345	▼	-15.6%	-64
	Garnishment	GA	279	A	+0.7%	+2
	Other	OT	72	▼	-2.7%	-2
	Admin License	AL	62	A	+24.0%	+12
	Detinue	DT	60	▼	-18.9%	-14
	Preliminary Protective Order	PP	29	A	+16.0%	+4
	Interrogatory	IN	28	A	+55.6%	+10
	Show Cause	SC	23	A	+109.1%	+12
	Protective Order	PO	20	▼	-16.7%	-4
	Impoundment	IM	16	A	+166.7%	+10
	Abstract	AJ	10	▼	-41.2%	-7
	Bond Forfeiture	BF	7	A	+40.0%	+2
	Motion for Judgment	MJ	2	A	-	+2
	Petition-Restore Arms	PR	2	▼	-33.3%	-1
	Tenants Assertion	TA	2	▼	-66.7%	-4
	Petition to Require Blood Test	ВТ	1	_	-	+1
	Capias	CA	0	<u> </u>	-100.0%	-1
	Total		1,608	A	12.4%	+178
Civil	Mental Commitment	MC	412	\leftrightarrow		-
Commitments	Temporary Detention Order	TD	166	▼	-9.3%	-17
	Emergency Custody Order	EC	40	\Leftrightarrow		-
	Other	ОТ	30	A	+30.4%	+7
	Medical Emergency Temporary Detention Order	MT	13	▼	-35.0%	-7
	Medical Emergency Custody Order	ME	1_		-	+1
	Total		662	▼	-2.4%	-16
	GRAND TOTAL		7,586	A	8.5%	+596

Summary	Change	% Change	Absolute Change
283	A	-2.7%	-8
307	A	+4.1%	+12
721	A	+40.3%	+207
	283 307	283 A 307	283

 $[\]ensuremath{^{*}}$ Compared to same time period as previous year

^{**} Case Type Categories are defined in the 2017 Virginia Judicial Workload Assessment

The data reported reflect the case management system. The case types reported may not necessitate judicial involvement.

CPSS -	GCMS CASELO	AD STATISTICS	OF THE GENERAL	DISTRICT COURTS

January 2024 thru October 2024 Dispositions (Compared to January 2023 thru October 2023)


Salem
District: 23 FIPS: 775

GRAND TOTAL	7,586	A	8.5%	+596
Protective Orders	49	▼		0
Other	982	A	-1.5%	-15
Misdemeanor	1,709	▼	+25.3%	+345
Landlord /Tenant	347	▼	-16.4%	-68
Involuntary Civil Commitments	30	A	+30.4%	+7
Infraction/Civil Violation	3,158	▼	+3.8%	+116

Amherst

January 2024 thru October 2024 Dispositions (Compared to January 2023 thru October 2023)

District: 24 FIPS: 009



Dispositions by Division & Code

Division	Case Type Description	Code	Summary	Change	% Change	Absolute Change
Criminal	Misdemeanor	M	498	▼	-6.0%	-32
Criminai	Felony	F	218	▼	-18.7%	-50
	Show Cause	SC	112	A	+14.3%	+14
	Capias	CA	83	▼	-23.9%	-26
	Motion	MO	6	▼	-50.0%	-6
	Civil Violation	CV	4	▼	-50.0%	-4
	Restricted Operators License	RL	2	A	-	+2
	Total		923	▼	-10.0%	-102
Traffic	Infraction	I	5,436	A	+67.5%	+2,190
Hallic	Misdemeanor	M	1,103	A	+94.9%	+537
	Show Cause	SC	40	▼	-7.0%	-3
	Capias	CA	36	A	+2.9%	+1
	Felony	F	13	A	+44.4%	+4
	Civil Violation	CV	8	▼	-27.3%	-3
	Motion	MO	5	▼	-37.5%	-3
	Restricted Operators License	RL	1	\leftrightarrow		-
	Total		6,642	A	69.5%	+2,723
Civil	Warrant in Debt	WD	674	A	+55.7%	+241
CIVII	Garnishment	GA	341	▼	-17.8%	-74
	Unlawful Detainer	UD	152	▼	-42.9%	-114
	Other	OT	71	▼	-12.3%	-10
	Preliminary Protective Order	PP	47	▼	-7.8%	-4
	Detinue	DT	37	A	+2.8%	+1
	Admin License	AL	34	▼	-24.4%	-11
	Protective Order	PO	34	\leftrightarrow		-
	Interrogatory	IN	33	A	+13.8%	+4
	Show Cause	SC	21	A	+16.7%	+3
	Bond Forfeiture	BF	10	▼	-50.0%	-10
	Abstract	AJ	7	▼	-53.3%	-8
	Motion for Judgment	MJ	4	A	+300.0%	+3
	Impoundment	IM	3	▼	-50.0%	-3
	Capias	CA	2	▼	-60.0%	-3
	Petition-Restore Arms	PR	1	\leftrightarrow		-
	Tenants Assertion	TA	1	\leftrightarrow		-
	Total		1,472	A	1.0%	+15
Civil	Temporary Detention Order	TD	69	▼	-16.9%	-14
Commitments	Emergency Custody Order	EC	19	A	+111.1%	+10
eominitinents	Mental Commitment	MC	1	\leftrightarrow		-
	Total		89	▼	-4.3%	-4
	GRAND TOTAL		9,126	A	40.5%	+2,632
				,		

Category	Summary	Change	% Change	Absolute Change
Felony	231	A	-16.6%	-46
Garnishment	374	▼	-15.8%	-70
General Civil	730	A	+51.1%	+247
Infraction/Civil Violation	5,448	•	+66.9%	+2,183

^{*} Compared to same time period as previous year

^{**} Case Type Categories are defined in the 2017 Virginia Judicial Workload Assessment

The data reported reflect the case management system. The case types reported may not necessitate judicial involvement.

CPSS - GCMS CASELOAD STATISTICS OF THE GENERAL DISTRICT COURTS
January 2024 thru October 2024 Dispositions (Compared to January 2023 thru October 2023)

District: 24 FIPS: 009

Amherst

Landlord /Tenant	153	▼	-42.7%	-114
Misdemeanor	1,604	A	+46.2%	+507
Other	505	▼	-12.3%	-71
Protective Orders	81	▼	-4.7%	-4
GRAND TOTAL	9,126	A	40.5%	+2,632

BedfordDistrict: 24 FIPS: 019

January 2024 thru October 2024 Dispositions (Compared to January 2023 thru October 2023)

2024 Overall GRAND TOTAL Distribution of Caseload Change* Percentage (%) of Caseload 2023 21.0% 2024 +331 20% -42 Criminal 19.8% Criminal 1,804 -2.3% **▼** 9,104 3.8% 46% 46.3% 4,214 -3.4% **▼** -150 49.7% Civil Civil 2,922 32% 19.6% ▲ +478 27.9% 32.1% 2024 ■ **Civil Commitments** 2% 2023 37.8% ▲ +45 **Civil Commitments** 1.4% 1.8% <u>164</u> **GRAND TOTAL** 100% 9,104 3.8% ▲ +331 **GRAND TOTAL** 100% 100%

Dispositions by Division & Code

Division	Case Type Description	Code	Summary	Change	% Change	Absolute Change
Cuircinal	Misdemeanor	M	1,013	▼	-1.0%	-10
Criminal	Felony	F	469	A	+23.1%	+88
	Capias	CA	155	A	+1.3%	+2
	Show Cause	SC	137	▼	-29.4%	-57
	Civil Violation	CV	30	▼	-68.4%	-65
	Total		1,804	▼	-2.3%	-42
Tueffie	Infraction	I	3,047	▼	-5.5%	-176
Traffic	Misdemeanor	M	824	A	+3.1%	+25
	Show Cause	SC	167	▼	-0.6%	-1
	Capias	CA	152	A	+2.0%	+3
	Felony	F	18	▼ 1	-18.2%	-4
	Civil Violation	CV	5	A	+150.0%	+3
	Restricted Operators License	RL	1	\leftrightarrow		-
	Total		4,214	▼	-3.4%	-150
Civil	Warrant in Debt	WD	1,491	A	+44.1%	+456
CIVII	Garnishment	GA	660	A	+22.4%	+121
	Unlawful Detainer	UD	213	▼	-11.3%	-27
	Other	OT	120	▼	-25.9%	-42
	Preliminary Protective Order	PP	114	A	+12.9%	+13
	Protective Order	PO	88	A	+7.3%	+6
	Impoundment	IM	58	A	+41.5%	+17
	Interrogatory	IN	58	A	+3.6%	+2
	Detinue	DT	43	▼	-31.7%	-20
	Admin License	AL	22	▼	-42.1%	-16
	Show Cause	SC	20	▼	-52.4%	-22
	Abstract	AJ	16	▼	-27.3%	-6
	Bond Forfeiture	BF	7	A	+600.0%	+6
	Counter Claim	CC	4	▼	-50.0%	-4
	Capias	CA	3	▼	-40.0%	-2
	Tenants Assertion	TA	3	▼	-25.0%	-1
	Petition-Restore Arms	PR	2	A	+100.0%	+1
	Overweight	OC	0	▼	-100.0%	-1
	Restricted Operators License	RL	0	▼	-100.0%	-1
	Third Party Claim	TH	0		-100.0%	-2
	Total		2,922	A	19.6%	+478
Civil	Temporary Detention Order	TD	97	A	+40.6%	+28
Commitments	Emergency Custody Order	EC	67	A	+36.7%	+18
	Medical Emergency Temporary Detention Order	MT	0	▼	-100.0%	-1
	Total		164	A	37.8%	+45
	GRAND TOTAL		9,104	A	3.8%	+331

Dispositions by Major Case Category**

Category	Summary	Change	% Change	Absolute Change
Felony	487	A	+20.8%	+84
Garnishment	718	A	+20.7%	+123
General Civil	1,547	A	+37.8%	+424
Infraction/Civil Violation	3,082	▼	-7.2%	-239

^{*} Compared to same time period as previous year

^{**} Case Type Categories are defined in the 2017 Virginia Judicial Workload Assessment

January 2024 thru October 2024 Dispositions (Compared to January 2023 thru October 2023) District: 24 FIPS: 019 Landlord /Tenant 216 -28 -11.5% Misdemeanor 1,838 +0.8% +14 Other 1,014 -6.1% -66 **Protective Orders** 202 +10.4% +19 9,104 +331 **GRAND TOTAL** 3.8%

11/15/2024 10:50:59AM

Bedford

Campbell District: 24 FIPS: 031

January 2024 thru October 2024 Dispositions (Compared to January 2023 thru October 2023)

2024 Overall GRAND TOTAL Distribution of Caseload Change* Percentage (%) of Caseload 2023 15.1% 2024 +994 14% 0.4% 🔺 +5 13.6% Criminal 1,298 Criminal 9,569 11.6% 55% 54.5% 5,219 28.8% ▲ +1,16747.3% Civil Civil 2,949 31% -6.3% **▼** -197 36.7% 30.8% **Civil Commitments** 1% 2023 103 22.6% +19 **Civil Commitments** 1.0% <u>1.1%</u> **GRAND TOTAL** 9,569 100% 11.6% ▲ +994 **GRAND TOTAL** 100% 100%

Dispositions by Division & Code

Division	Case Type Description	Code	Summary	Change	% Change	Absolute Change
Criminal	Misdemeanor	M	685	▼	-7.8%	-58
Criminai	Felony	F	337	A	+17.4%	+50
	Capias	CA	123	A	+7.9%	+9
	Show Cause	SC	109	▼	-5.2%	-6
	Civil Violation	CV	30	A	+150.0%	+18
	Restricted Operators License	RL	14	▼	-33.3%	-7
	Motion	MO	0	▼	-100.0%	-1
	Total		1,298	A	0.4%	+5
Traffic	Infraction	I	4,244	A	+28.6%	+944
Haine	Misdemeanor	M	806	A	+25.2%	+162
	Show Cause	SC	69	A	+68.3%	+28
	Capias	CA	60	A	+46.3%	+19
	Felony	F	21	A	+10.5%	+2
	Civil Violation	CV	10	A	+900.0%	+9
	Restricted Operators License	RL	7	A	+40.0%	+2
	Motion	MO	2		+100.0%	+1
	Total		5,219	A	28.8%	+1,167
Civil	Warrant in Debt	WD	1,525	▼	-5.6%	-90
CIVII	Unlawful Detainer	UD	490	▼	-17.8%	-106
	Garnishment	GA	489	A	+10.1%	+45
	Other	OT	110	A	-15.4%	-20
	Preliminary Protective Order	PP	74	▼	-24.5%	-24
	Admin License	AL	43	A	+30.3%	+10
	Detinue	DT	37	A	+5.7%	+2
	Impoundment	IM	35	A	+40.0%	+10
	Protective Order	PO	35	▼	-40.7%	-24
	Interrogatory	IN	34	▼	-24.4%	-11
	Bond Forfeiture	BF	22	A	+37.5%	+6
	Show Cause	SC	21	A	+16.7%	+3
	Abstract	AJ	17	\leftrightarrow		-
	Counter Claim	CC	5	A	+400.0%	+4
	Petition-Restore Arms	PR	4	A	+100.0%	+2
	Capias	CA	3	A	+50.0%	+1
	Tenants Assertion	TA	3	▼	-50.0%	-3
	Cross Claim	CR	1	A	-	+1
	Third Party Claim	TH	1	\leftrightarrow		-
	Motion for Judgment	MJ	0	▼	-100.0%	-2
	Overweight	OC	0	▼	-100.0%	-1
	Total		2,949	▼	-6.3%	-197
Civil	Temporary Detention Order	TD	62	A	+59.0%	+23
Commitments	Emergency Custody Order	EC	40	▼	-11.1%	-5
	Medical Emergency Temporary Detention Order	MT	1_		-	+1
	Total		103	A	22.6%	+19
	GRAND TOTAL		9,569	A	11.6%	+994

 $[\]ensuremath{^{*}}$ Compared to same time period as previous year

^{**} Case Type Categories are defined in the 2017 Virginia Judicial Workload Assessment

The data reported reflect the case management system. The case types reported may not necessitate judicial involvement.

January 2024 thru October 2024 Dispositions (Compared to January 2023 thru October 2023)

CampbellDistrict: 24 FIPS: 031

Dispositions by Major Case Category**				
Category	Summary	Change	% Change	Absolute Change
Felony	358	A	+17.0%	+52
Garnishment	523	▼	+7.0%	+34
General Civil	1,581	A	-5.0%	-83
Infraction/Civil Violation	4,284	A	+29.3%	+970
Landlord /Tenant	493	▼	-18.1%	-109
Misdemeanor	1,512	A	+7.0%	+99
Other	709	A	+12.5%	+79
Protective Orders	109	▼	-30.6%	-48
GRAND TOTAL	9,569	A	11.6%	+994

^{*} Compared to same time period as previous year

^{**} Case Type Categories are defined in the 2017 Virginia Judicial Workload Assessment

Lynchburg District: 24 FIPS: 680

January 2024 thru October 2024 Dispositions (Compared to January 2023 thru October 2023)

2024 Overall GRAND TOTAL Distribution of Caseload Change* Percentage (%) of Caseload 2023 24.8% 2024 -1,025 25% -299 Criminal 24.5% 18,672 Criminal 4,577 -6.1% **▼** -5.2% 32% 32.0% 5,969 -19.2% **▼** -1,416 37.5% Civil Civil 7,251 39% 11.1% 🛦 +723 33.1% 38.8% **Civil Commitments** 5% 2023 -3.6% **▼** -33 **Civil Commitments** 4.6% 4.7% 875 -1,025 **GRAND TOTAL** 18,672 100% -5.2% **▼ GRAND TOTAL** 100% 100%

Dispositions by Division & Code

Division	Case Type Description	Code	Summary	Change	% Change	Absolute Change
Criminal	Misdemeanor	M	2,461	▼	-3.3%	-83
Criminai	Felony	F	1,200	▼	-2.6%	-32
	Capias	CA	492	▼	-17.0%	-101
	Show Cause	SC	349	▼	-19.6%	-85
	Civil Violation	CV	40	A	+2.6%	+1
	Motion	MO	35	A	+2.9%	+1
	Total		4,577	▼	-6.1%	-299
Traffic	Infraction	I	4,125	▼	-22.7%	-1,208
Hanne	Misdemeanor	M	1,589	▼	-10.9%	-194
	Capias	CA	105	A	+12.9%	+12
	Show Cause	SC	102	▼	-15.0%	-18
	Felony	F	37	A	+19.4%	+6
	Civil Violation	CV	4	▼	-42.9%	-3
	Restricted Operators License	RL	4	▼	-66.7%	-8
	Motion	MO	2	▼	-33.3%	-1
	Other	0	1	▼	-66.7%	-2
	Total	-	5,969	▼	-19.2%	-1,416
Civil	Warrant in Debt	WD	2,878	A	+27.7%	+625
CIVII	Unlawful Detainer	UD	1,389	▼	-3.1%	-44
	Garnishment	GA	1,226	A	+12.5%	+136
	Detinue	DT	423	A	+0.5%	+2
	Other	OT	344	▼	-11.6%	-45
	Preliminary Protective Order	PP	228	A	+8.1%	+17
	Protective Order	PO	149	▼	-1.3%	-2
	Interrogatory	IN	146	A	+9.0%	+12
	Bond Forfeiture	BF	108	A	+18.7%	+17
	Impoundment	IM	97	▼	-22.4%	-28
	Show Cause	SC	71	A	+12.7%	+8
	Abstract	AJ	65	A	+85.7%	+30
	Admin License	AL	63	▼	-24.1%	-20
	Capias	CA	22	A	+100.0%	+11
	Tenants Assertion	TA	15	A	+36.4%	+4
	Motion for Judgment	MJ	11	A	+10.0%	+1
	Counter Claim	CC	6	▼	-45.5%	-5
	Petition-Restore Arms	PR	6	A	+20.0%	+1
	Third Party Claim	TH	2	A	+100.0%	+1
	Cross Claim	CR	1	A	-	+1
	Distress Seizure	DS	1	A	_	+1
	Total		7,251	A	11.1%	+723
Civil	Mental Commitment	MC	379	A	+17.3%	+56
	Temporary Detention Order	TD	276	▼	-16.4%	-54
Commitments	Emergency Custody Order	EC	210	▼	-13.9%	-34
	Petition	PT	5	A	+400.0%	+4
	Medical Emergency Temporary Detention Order	MT	4	▼	-42.9%	-3
	Medical Emergency Custody Order	ME	1	▼	-66.7%	-2
	Total	-	875	▼	-3.6%	-33
	GRAND TOTAL		18,672	▼	-5.2%	-1,025

 $[\]ensuremath{^{*}}$ Compared to same time period as previous year

^{**} Case Type Categories are defined in the 2017 Virginia Judicial Workload Assessment

January 2024 thru October 2024 Dispositions (Compared to January 2023 thru October 2023)

LynchburgDistrict: 24 FIPS: 680

Dispositions by Major Case Category**				
Category	Summary	Change	% Change	Absolute Change
Felony	1,237	A	-2.1%	-26
Garnishment	1,372	A	+12.1%	+148
General Civil	3,348	A	+22.2%	+609
Infraction/Civil Violation	4,170	▼	-22.5%	-1,212
Involuntary Civil Commitments	5	A	+400.0%	+4
Landlord /Tenant	1,404	A	-2.8%	-40
Misdemeanor	4,054	▼	-6.6%	-285
Other	2,705	A	-8.1%	-238
Protective Orders	377	A	+4.1%	+15
GRAND TOTAL	18,672	▼	-5.2%	-1,025

11/15/2024 10:50:59AM

January 2024 thru October 2024 Dispositions (Compared to January 2023 thru October 2023)

Nelson
District: 24 FIPS: 125

2024 Overall GRAND TOTAL Distribution of Caseload Percentage (%) of Caseload Change* 2024 12% 12.3% +68 Criminal Criminal 517 15.1% ▲ 11.8% 4,205 10.8% 76% 75.7% 3,185 12.8% +361 74.4% Civil Civil 437 10% -5.2% **▼** -24 12.2% 10.4% 2024 ▮ **Civil Commitments** 2% 10.0% 🛦 +6 **Civil Commitments** 1.6% 2023 66 1.6% **GRAND TOTAL** 4,205 100% 10.8% +411 **GRAND TOTAL** 100% 100%

Dispositions by Division & Code

Division	Case Type Description	Code	Summary	Change	% Change	Absolute Change
Criminal	Misdemeanor	M	319	A	+11.9%	+34
Criminai	Felony	F	128	A	+12.3%	+14
	Show Cause	SC	35	A	+59.1%	+13
	Capias	CA	27	A	+28.6%	+6
	Civil Violation	CV	8	A	+14.3%	+1
	Total		517	A	15.1%	+68
Traffic	Infraction	I	2,700	A	+18.9%	+430
Harrie	Misdemeanor	M	451	▼	-12.8%	-66
	Capias	CA	12	▼	-20.0%	-3
	Show Cause	SC	11	▼	-21.4%	-3
	Felony	F	7	A	+40.0%	+2
	Civil Violation	CV	3	A	+200.0%	+2
	Restricted Operators License	RL	1	▼	-50.0%	-1
	Total		3,185	A	12.8%	+361
Civil	Warrant in Debt	WD	211	A	+18.5%	+33
C.V.	Garnishment	GA	101	▼	-13.7%	-16
	Other	OT	29	▼	-25.6%	-10
	Unlawful Detainer	UD	26	A	+23.8%	+5
	Preliminary Protective Order	PP	22	▼	-33.3%	-11
	Protective Order	PO	17	▼	-19.0%	-4
	Admin License	AL	10	▼	-68.8%	-22
	Abstract	AJ	4	▼	-42.9%	-3
	Detinue	DT	4	A	+33.3%	+1
	Bond Forfeiture	BF	3	A	+200.0%	+2
	Impoundment	IM	3	A	+200.0%	+2
	Motion for Judgment	MJ	3	A	+200.0%	+2
	Interrogatory	IN	2	▼	-33.3%	-1
	Overweight	OC	1	\Leftrightarrow		-
	Show Cause	SC	1	\Leftrightarrow		-
	Counter Claim	CC	0	▼	-100.0%	-1
	Petition-Restore Arms	PR	0		-100.0%	-1
	Total		437	▼	-5.2%	-24
Civil	Temporary Detention Order	TD	43	A	+16.2%	+6
Commitments	Emergency Custody Order	EC	23	\leftrightarrow		
	Total		66	A	10.0%	+6
	GRAND TOTAL		4,205	A	10.8%	+411

Dispositions by Major Case Category**

Category	Summary	Change	% Change	Absolute Change
Felony	135	A	+13.4%	+16
Garnishment	103	▼	-14.2%	-17
General Civil	218	A	+18.5%	+34
Infraction/Civil Violation	2,712	A	+19.0%	+433
Landlord /Tenant	26	A	+23.8%	+5
Misdemeanor	771	▼	-4.1%	-33
Other	201	A	-5.6%	-12

 $[\]ensuremath{^{*}}$ Compared to same time period as previous year

^{**} Case Type Categories are defined in the 2017 Virginia Judicial Workload Assessment

CPSS - GCMS CASELOAD	STATISTICS OF THE GENERAL DISTRICT COURTS	5
0. 00 00		_

January 2024 thru October 2024 Dispositions (Compared to January 2023 thru October 2023)

Nelson

District: 24 FIPS: 125

Protective Orders 39 -27.8% 4,205 **GRAND TOTAL** 10.8%

* Compared to same time period as previous year The data reported reflect the case management system. The case types reported may not necessitate judicial involvement.

** Case Type Categories are defined in the 2017 Virginia Judicial Workload Assessment

Alleghany
District: 25 FIPS: 005

January 2024 thru October 2024 Dispositions (Compared to January 2023 thru October 2023)

2024 Overall GRAND TOTAL Distribution of Caseload Change* Percentage (%) of Caseload 2024 2023 +1,024 12% 12.5% +14 Criminal Criminal 1,045 1.4% ▲ 14.0% 13.9% 71% +876 70.8% 5,936 17.3% ▲ 68.8% Civil Civil 1,088 13% 10.1% +100 13.4% 13.0% 2024 ■ **Civil Commitments** 4% 2023 12.3% +34 **Civil Commitments** 3.8% <u>311</u> 3.7% **GRAND TOTAL** 8,380 100% 13.9% ▲ +1,024 **GRAND TOTAL** 100% 100%

Dispositions by Division & Code

Division	Case Type Description	Code	Summary	Change	% Change	Absolute Change
Criminal	Misdemeanor	M	539	▼	-8.5%	-50
Criminal	Felony	F	411	A	+18.8%	+65
	Capias	CA	56	▼	-5.1%	-3
	Civil Violation	CV	21	A	+75.0%	+9
	Show Cause	SC	18	▼	-28.0%	-7
	Total		1,045	A	1.4%	+14
Traffic	Infraction	I	4,958	A	+17.9%	+751
Hairie	Misdemeanor	M	887	A	+12.3%	+97
	Capias	CA	64	A	+25.5%	+13
	Show Cause	SC	16	A	+166.7%	+10
	Felony	F	6	A	+100.0%	+3
	Civil Violation	CV	5		+66.7%	+2
	Total		5,936	A	17.3%	+876
Civil	Warrant in Debt	WD	453	A	+38.1%	+125
CIVII	Garnishment	GA	231	▼	-2.5%	-6
	Unlawful Detainer	UD	156	▼	-4.3%	-7
	Other	OT	78	▼	-7.1%	-6
	Detinue	DT	41	▼	-30.5%	-18
	Preliminary Protective Order	PP	39	A	+8.3%	+3
	Protective Order	PO	30	A	+7.1%	+2
	Admin License	AL	26	▼	-13.3%	-4
	Interrogatory	IN	8	A	+33.3%	+2
	Overweight	OC	8	A	-	+8
	Show Cause	SC	8	A	+60.0%	+3
	Counter Claim	CC	3	A	+200.0%	+2
	Abstract	AJ	2	\leftrightarrow		-
	Impoundment	IM	2	▼	-50.0%	-2
	Petition-Restore Arms	PR	2	A	+100.0%	+1
	Bond Forfeiture	BF	1	A	-	+1
	Capias	CA	0	▼	-100.0%	-2
	Tenants Assertion	TA	0		-100.0%	-2
	Total		1,088	A	10.1%	+100
Civil	Mental Commitment	MC	100	▼	-1.0%	-1
Commitment	Other	OT	76	A	+31.0%	+18
	Temporary Detention Order	TD	76	A	+10.1%	+7
	Emergency Custody Order	EC	54	A	+12.5%	+6
	Medical Emergency Temporary Detention Order	MT	5		+400.0%	+4
	Total		311	A	12.3%	+34
	42.11/2.505.11		0.200		12.00/	4.00.4

Dispositions by Major Case Category**

GRAND TOTAL

Category	Summary	Change	% Change	Absolute Change
Felony	417	A	+19.5%	+68
Garnishment	239	A	-1.6%	-4
General Civil	498	A	+27.0%	+106
Infraction/Civil Violation	4,992	A	+18.2%	+770
Involuntary Civil Commitments	76	A	+31.0%	+18

8,380

13.9%

+1,024

^{*} Compared to same time period as previous year

^{**} Case Type Categories are defined in the 2017 Virginia Judicial Workload Assessment

The data reported reflect the case management system. The case types reported may not necessitate judicial involvement.

CPSS - GCMS CASELOAD STATISTICS OF THE GENERAL DISTRICT COURTS
January 2024 thru October 2024 Dispositions (Compared to January 2023 thru October 2023)

Alleghany
District: 25 FIPS: 005

Landlord /Tenant	156	▼	-5.5%	-9
Misdemeanor	1,426	A	+3.4%	+47
Other	507	A	+4.8%	+23
Protective Orders	69	A	+7.8%	+5
GRAND TOTAL	8,380	A	13.9%	+1,024

Augusta
District: 25 FIPS: 015

January 2024 thru October 2024 Dispositions (Compared to January 2023 thru October 2023)

2024 Overall GRAND TOTAL Distribution of Caseload Change* Percentage (%) of Caseload 2023 13.3% 2024 12% 12.0% Criminal Criminal 2,076 8.3% 🛦 +159 17,303 20.2% 72% 12,385 26.0% 🔺 +2,558 68.3% 71.6% Civil Civil 2,203 13% 11.9% 🛦 +235 13.7% 12.7% Civil Commitments 4% -6.2% **T** 2023 639 -42 **Civil Commitments** 4.7% 3.7% +2,910 **GRAND TOTAL** 17,303 100% 20.2% 🔺 **GRAND TOTAL** 100% 100%

Dispositions by Division & Code

Division	Case Type Description	Code	Summary	Change	% Change	Absolute Change
Criminal	Misdemeanor	M	1,053	A	+14.6%	+134
Criminal	Felony	F	582	A	+10.2%	+54
	Capias	CA	222	▼	-13.3%	-34
	Show Cause	SC	145	▼	-7.1%	-11
	Civil Violation	CV	73	A	+25.9%	+15
	Restricted Operators License	RL	1		_	+1
	Total		2,076		8.3%	+159
Traffic	Infraction	I	10,380	A	+27.6%	+2,246
	Misdemeanor	M	1,829	A	+18.2%	+281
	Capias	CA	98	A	+19.5%	+16
	Show Cause	SC	38	\leftrightarrow		-
	Felony	F	27	A	+42.1%	+8
	Other	0	10	A	-	+10
	Civil Violation	CV	3	<u> </u>	-50.0%	-3
	Total		12,385		26.0%	+2,558
Civil	Warrant in Debt	WD	991	A	+17.1%	+145
	Garnishment	GA	464	A	+8.7%	+37
	Unlawful Detainer	UD	346	A	+9.8%	+31
	Other	OT	128	▼	+13.3%	+15
	Preliminary Protective Order	PP	77	A	+16.7%	+11
	Admin License	AL	74	A	+57.4%	+27
	Detinue	DT	30	A	+7.1%	+2
	Protective Order	PO	21	▼	-12.5%	-3
	Abstract	AJ	17	▼	-37.0%	-10
	Interrogatory	IN	14	▼	-44.0%	-11
	Show Cause	SC	10	▼	-16.7%	-2
	Impoundment	IM	9	▼	-55.0%	-11
	Motion for Judgment	MJ	8	A	+14.3%	+1
	Petition-Restore Arms	PR	5	\leftrightarrow		-
	Counter Claim	CC	3	A	-	+3
	Zoning Violation	ZO	3	A	-	+3
	Bond Forfeiture	BF	1	A	-	+1
	Detinue Seizure	DZ	1	A	-	+1
	Tenants Assertion	TA	1	▼	-50.0%	-1
	Capias	CA	0	▼	-100.0%	-3
	Overweight	OC	0	▼	-100.0%	-1
	Total		2,203	A	11.9%	+235
Civil	Mental Commitment	MC	264	▼	-13.2%	-40
	Temporary Detention Order	TD	170	A	+4.9%	+8
Commitments	Emergency Custody Order	EC	148	A	+3.5%	+5
	Other	OT	24	▼	-44.2%	-19
	Petition	PT	24	▼	-7.7%	-2
	Medical Emergency Temporary Detention Order	MT	7	A	+250.0%	+5
	Medical Emergency Custody Order	ME	2	A	+100.0%	+1
	Total		639	▼	-6.2%	-42
	GRAND TOTAL		17,303	A	20.2%	+2,910

^{*} Compared to same time period as previous year

^{**} Case Type Categories are defined in the 2017 Virginia Judicial Workload Assessment

Augusta
District: 25 FIPS: 015

January 2024 thru October 2024 Dispositions (Compared to January 2023 thru October 2023)

Dispositions by Major Case Category**				
Category	Summary	Change	% Change	Absolute Change
Felony	609	A	+11.3%	+62
Garnishment	478	▼	+5.8%	+26
General Civil	1,040	A	+15.3%	+138
Infraction/Civil Violation	10,466	A	+27.6%	+2,267
Involuntary Civil Commitments	48	▼	-30.4%	-21
Landlord /Tenant	347	▼	+9.5%	+30
Misdemeanor	2,886	A	+17.0%	+419
Other	1,331	A	-1.4%	-19
Protective Orders	98	A	+8.9%	+8
GRAND TOTAL	17,303	A	20.2%	+2,910

^{*} Compared to same time period as previous year

^{**} Case Type Categories are defined in the 2017 Virginia Judicial Workload Assessment

January 2024 thru October 2024 Dispositions (Compared to January 2023 thru October 2023)

District: 25 FIPS: 017

2024 Overall GRAND	TOTAL	Distribution of Caseload			Change*		Percentage (%) of Caselo	Percentage (%) of Caseload	
2,496	+35	Criminal Traffic	208	8% 86%	9.5% ▲	+18	Criminal Traffic	2023 7.7%	2024 8.3%
2024	1	Civil	2,156 124	5%	72.2% ▲	+52	Civil	88.5% 2.9%	86.4% 5.0%
2023	I	GRAND TOTAL	2,496	100%	-63.6% ▼ 1.4% ▲	+35	Civil Commitments GRAND TOTAL	0.9% 100%	<u>0.3%</u> 100%

Dispositions by Division & Code

Division	Case Type Description	Code	Summary	Change	% Change	Absolute Change
Criminal	Misdemeanor	M	180	A	+11.1%	+18
Criminal	Felony	F	11	\leftrightarrow		-
	Capias	CA	7	A	+75.0%	+3
	Civil Violation	CV	7	A	+16.7%	+1
	Show Cause	SC	3	▼	-57.1%	-4
	Total		208		9.5%	+18
Traffic	Infraction	I	1,970	▼	-2.5%	-51
Haine	Misdemeanor	M	181	A	+17.5%	+27
	Show Cause	SC	2	A	+100.0%	+1
	Capias	CA	1	\leftrightarrow		-
	Felony	F	1	A	-	+1
	Other	0	1_		-	+1
	Total		2,156	▼	-1.0%	-21
Civil	Warrant in Debt	WD	65	A	+170.8%	+41
CIVII	Garnishment	GA	17	▼	-15.0%	-3
	Other	OT	10	A	+11.1%	+1
	Unlawful Detainer	UD	6	A	+50.0%	+2
	Admin License	AL	5	\leftrightarrow		-
	Protective Order	PO	5	A	+400.0%	+4
	Impoundment	IM	4	A	+33.3%	+1
	Preliminary Protective Order	PP	4	\leftrightarrow		-
	Detinue	DT	3	A	+200.0%	+2
	Interrogatory	IN	2	A	-	+2
	Capias	CA	1	A	-	+1
	Petition-Restore Arms	PR	1	A	-	+1
	Show Cause	SC	1	<u> </u>	-	+1
	Overweight	OC	0_		-100.0%	-1
	Total		124		72.2%	+52
Civil	Emergency Custody Order	EC	5	▼	-50.0%	-5
Commitment	Temporary Detention Order	TD	3		-75.0%	-9
	Total		8	▼	-63.6%	-14
	GRAND TOTAL		2,496	A	1.4%	+35

Category	Summary	Change	% Change	Absolute Change
Felony	12	A	+9.1%	+1
Garnishment	19	A	-5.0%	-1
General Civil	72	A	+166.7%	+45
Infraction/Civil Violation	1,978	_	-2.5%	-50
Landlord /Tenant	6	A	+50.0%	+2
Misdemeanor	361	A	+14.2%	+45
Other	39	_	-22.0%	-11
Protective Orders	9	A	+80.0%	+4
GRAND TOTAL	2,496	A	1.4%	+35

^{*} Compared to same time period as previous year


^{**} Case Type Categories are defined in the 2017 Virginia Judicial Workload Assessment

The data reported reflect the case management system. The case types reported may not necessitate judicial involvement.

Botetourt

January 2024 thru October 2024 Dispositions (Compared to January 2023 thru October 2023)

District: 25 FIPS: 023



Dispositions by Division & Code

Dispositions by D	Avision & Code					
Division	Case Type Description	Code	Summary	Change	% Change	Absolute Change
Criminal	Misdemeanor	M	608	A	+6.9%	+39
Cilimina	Felony	F	146	▼	-23.2%	-44
	Capias	CA	45	▼	-27.4%	-17
	Civil Violation	CV	44	A	+18.9%	+7
	Show Cause	SC	43	▼	-2.3%	-1
	Motion	MO	1	A	-	+1
	Restricted Operators License	RL	1	\leftrightarrow		_
	Total		888	▼	-1.7%	-15
Traffic	Infraction	I	8,220	▼	-11.2%	-1,040
Traine	Misdemeanor	M	1,543	▼	-6.0%	-98
	Show Cause	SC	37	▼	-2.6%	-1
	Capias	CA	26	A	+271.4%	+19
	Felony	F	4	▼	-77.8%	-14
	Civil Violation	CV	1	\leftrightarrow		-
	Restricted Operators License	RL	0	▼	-100.0%	-2
	Total		9,831	▼	-10.4%	-1,136
Civil	Warrant in Debt	WD	586	A	+45.8%	+184
	Garnishment	GA	204	A	+1.0%	+2
	Unlawful Detainer	UD	91	A	+40.0%	+26
	Other	ОТ	52	A	+52.9%	+18
	Admin License	AL	49	A	+8.9%	+4
	Preliminary Protective Order	PP	24	A	+60.0%	+9
	Protective Order	PO	23	A	+64.3%	+9
	Overweight	OC	21	▼	-47.5%	-19
	Impoundment	IM	17	A	+30.8%	+4
	Interrogatory	IN	17	▼	-10.5%	-2
	Show Cause	SC	10	A	-	+10
	Bond Forfeiture	BF	6	A .	+500.0%	+5
	Detinue	DT	5	▼	-37.5%	-3
	Motor Carrier	MC	4	A	+100.0%	+2
	Counter Claim	CC	2	A	-	+2
	Tenants Assertion	TA	2	▼	-33.3%	-1
	Abstract	AJ	1	▼	-90.9%	-10
	Petition to Require Blood Test	ВТ	1	A	-	+1
	Petition-Restore Arms	PR	0		-100.0%	-2
	Total		1,115	A	27.3%	+239
Civil	Temporary Detention Order	TD	40	A	+90.5%	+19
Commitments	Emergency Custody Order	EC	21	A	+40.0%	+6
	Mental Commitment	MC	1_		-83.3%	-5
	Total		62	A	47.6%	+20
	GRAND TOTAL		11,896	▼	-7.0%	-892

Category	Summary	Change	% Change	Absolute Change
Felony	150	▼	-27.9%	-58
Garnishment	221	▼		0
General Civil	600	▼	+43.9%	+183

 $[\]ensuremath{^{*}}$ Compared to same time period as previous year

^{**} Case Type Categories are defined in the 2017 Virginia Judicial Workload Assessment

The data reported reflect the case management system. The case types reported may not necessitate judicial involvement.

CPSS - GCMS CASELOAD STATISTICS OF THE GENERAL DISTRICT COURTS January 2024 thru October 2024 Dispositions (Compared to January 2023 thru October 2023)

BotetourtDistrict: 25 FIPS: 023

47	A	+62.1%	+18
343	A	+17.5%	+51
2,152	▼	-2.8%	-61
93	A	+36.8%	+25
8,290	A	-11.2%	-1,050
	93 2,152 343	93 ▲ 2,152 ▼ 343 ▲	93

11/15/2024 10:50:59AM

Buena Vista

FIPS: 530

District: 25

January 2024 thru October 2024 Dispositions (Compared to January 2023 thru October 2023)



Dispositions by Division & Code

Division	Case Type Description	Code	Summary	Change	% Change	Absolute Change
Criminal	Misdemeanor	M	153	A	+5.5%	+8
Criminai	Felony	F	49	▼	-47.9%	-45
	Capias	CA	17	▼	-15.0%	-3
	Show Cause	SC	12	A	+20.0%	+2
	Civil Violation	CV	6	A	+50.0%	+2
	Total		237	▼	-13.2%	-36
Traffic	Infraction	I	532	▼	-44.4%	-424
Haine	Misdemeanor	M	175	A	+1.7%	+3
	Capias	CA	34	▼	-2.9%	-1
	Show Cause	SC	6	A	+500.0%	+5
	Felony	F	2	▼	-33.3%	-1
	Civil Violation	CV	1	\Leftrightarrow		-
	Other	0	0	▼	-100.0%	-1
	Total		750	▼	-35.8%	-419
Civil	Warrant in Debt	WD	127	A	+98.4%	+63
CIVII	Garnishment	GA	65	▼	-12.2%	-9
	Unlawful Detainer	UD	56	▼	-17.6%	-12
	Other	OT	19	▼	-9.5%	-2
	Admin License	AL	12	A	+9.1%	+1
	Preliminary Protective Order	PP	8	A	+33.3%	+2
	Protective Order	PO	6	A	+200.0%	+4
	Abstract	AJ	2	A	-	+2
	Impoundment	IM	2	A	-	+2
	Show Cause	SC	2	A	-	+2
	Bond Forfeiture	BF	1	\Leftrightarrow		-
	Capias	CA	1	A	-	+1
	Detinue	DT	1	A	-	+1
	Interrogatory	IN	1	A	-	+1
	Tenants Assertion	TA	0	▼	-100.0%	-1
	Total		303	A	22.2%	+55
Civil	Temporary Detention Order	TD	10	▼	-44.4%	-8
Commitments	Emergency Custody Order	EC	3	▼	-50.0%	-3
Communication	Total		13	▼	-45.8%	-11
	GRAND TOTAL		1,303	▼	-24.0%	-411

Category	Summary	Change	% Change	Absolute Change
Felony	51	▼	-47.4%	-46
Garnishment	66	A	-10.8%	-8
General Civil	128	A	+100.0%	+64
Infraction/Civil Violation	539	▼	-44.0%	-423
Landlord /Tenant	56	▼	-18.8%	-13
Misdemeanor	328	A	+3.5%	+11
Other	121	A	-1.6%	-2
Protective Orders	14	A	+75.0%	+6

 $[\]ensuremath{^{*}}$ Compared to same time period as previous year

^{**} Case Type Categories are defined in the 2017 Virginia Judicial Workload Assessment

The data reported reflect the case management system. The case types reported may not necessitate judicial involvement.

Buena Vista District: 25 FIPS: 530

Source: SCV-SQL-Information

January 2024 thru October 2024 Dispositions (Compared to January 2023 thru October 2023)

1,303 **GRAND TOTAL** -24.0% -411

* Compared to same time period as previous year ** Case Type Categories are defined in the 2017 Virginia Judicial Workload Assessment

January 2024 thru October 2024 Dispositions (Compared to January 2023 thru October 2023)

Craig
District: 25 FIPS: 045

2024 Overall GRAND TOTAL Distribution of Caseload Change* Percentage (%) of Caseload 2023 16.9% 2024 +12515% 15.2% 4.6% ▲ Criminal +6 Criminal 136 16.3% 67% 67.2% 600 15.2% ▲ +79 67.8% Civil Civil 153 17% 34.2% ▲ +39 14.8% 17.1% 2024 ■ **Civil Commitments** 0% 2023 33.3% ▲ **Civil Commitments** 0.4% 0.4% +1 4 **GRAND TOTAL** 100% 893 16.3% ▲ +125 **GRAND TOTAL** 100% 100%

Dispositions by Division & Code

Division	Case Type Description	Code	Summary	Change	% Change	Absolute Change
Criminal	Misdemeanor	M	95	A	+9.2%	+8
Criminal	Felony	F	27	A	+12.5%	+3
	Show Cause	SC	12	A	+140.0%	+7
	Civil Violation	CV	2	A	+100.0%	+1
	Capias	CA	0	▼	-100.0%	-13
	Total		136	A	4.6%	+6
Traffic	Infraction	I	520	A	+20.1%	+87
riairic	Misdemeanor	M	73	▼	-1.4%	-1
	Capias	CA	4	▼	-60.0%	-6
	Show Cause	SC	3	A	+50.0%	+1
	Restricted Operators License	RL	0		-100.0%	-2
	Total		600	A	15.2%	+79
Civil	Warrant in Debt	WD	77	A	+37.5%	+21
CIVII	Garnishment	GA	23	A	+35.3%	+6
	Unlawful Detainer	UD	20	A	+25.0%	+4
	Other	OT	6	▼	-33.3%	-3
	Tenants Assertion	TA	6	A	+500.0%	+5
	Admin License	AL	5	▼	-37.5%	-3
	Interrogatory	IN	5	A	-	+5
	Detinue	DT	3	A	-	+3
	Preliminary Protective Order	PP	3	A	+200.0%	+2
	Protective Order	PO	3	A	+200.0%	+2
	Impoundment	IM	2	▼	-50.0%	-2
	Petition-Restore Arms	PR	0	▼	-100.0%	-1
	Total		153	A	34.2%	+39
Civil	Emergency Custody Order	EC	2	A	+100.0%	+1
Commitments	Temporary Detention Order	TD	2	\leftrightarrow		_
Committee	Total		4	A	33.3%	+1
	GRAND TOTAL		893	A	16.3%	+125

Dispositions by Major Case Category**

Category	Summary	Change	% Change	Absolute Change
Felony	27	A	+12.5%	+3
Garnishment	28	A	+64.7%	+11
General Civil	81	A	+39.7%	+23
Infraction/Civil Violation	522	A	+20.3%	+88
Landlord /Tenant	26	A	+52.9%	+9
Misdemeanor	168	▼	+3.1%	+5
Other	35	_	-34.0%	-18
Protective Orders	6	A	+200.0%	+4
GRAND TOTAL	893	A	16.3%	+125

^{*} Compared to same time period as previous year

^{**} Case Type Categories are defined in the 2017 Virginia Judicial Workload Assessment

Highland District: 25 FIPS: 091

January 2024 thru October 2024 Dispositions (Compared to January 2023 thru October 2023)

2024 Overall GRAND TOTAL Distribution of Caseload Change* Percentage (%) of Caseload 2024 2023 7% 7.4% +21 Criminal Criminal 52 67.7% ▲ 4.4% -0.9% 84% 84.0% 586 -5.9% **▼** -37 88.5% Civil Civil 59 8% 28.3% ▲ +13 6.5% 8.5% 2024 ■ **Civil Commitments** 0% -75.0% **▼** 2023 -3 **Civil Commitments** 0.6% 0.1% **GRAND TOTAL** 100% 698 -0.9% **T** -6 **GRAND TOTAL** 100% 100%

Dispositions by Division & Code

Division	Case Type Description	Code	Summary	Change	% Change	Absolute Change
Criminal	Misdemeanor	M	44	A	+76.0%	+19
Criminal	Felony	F	3	A	+50.0%	+1
	Capias	CA	2	A	+100.0%	+1
	Show Cause	SC	2	A	+100.0%	+1
	Civil Violation	CV	1	▼	-50.0%	-1
	Total		52	A	67.7%	+21
Traffic	Infraction	I	536	▼	-5.1%	-29
Hailic	Misdemeanor	M	48	▼	-12.7%	-7
	Capias	CA	2	A	+100.0%	+1
	Felony	F	0	▼	-100.0%	-1
	Restricted Operators License	RL	0	▼	-100.0%	-1
	Total		586	▼	-5.9%	-37
Civil	Warrant in Debt	WD	37	A	+37.0%	+10
CIVII	Garnishment	GA	7	▼	-36.4%	-4
	Unlawful Detainer	UD	7	A	+133.3%	+4
	Admin License	AL	2	A	-	+2
	Abstract	AJ	1	A	-	+1
	Counter Claim	CC	1	A	-	+1
	Other	OT	1	\Leftrightarrow		-
	Preliminary Protective Order	PP	1	▼	-50.0%	-1
	Protective Order	PO	1	\leftrightarrow		-
	Show Cause	SC	1	A	-	+1
	Detinue	DT	0	▼	-100.0%	-1
	Total		59	A	28.3%	+13
Civil	Temporary Detention Order	TD	1	▼	-66.7%	-2
Commitments	Emergency Custody Order	EC	0	▼	-100.0%	-1
	Total		1	▼	-75.0%	-3
	GRAND TOTAL		698	▼	-0.9%	-6

Category	Summary	Change	% Change	Absolute Change
Felony	3	▼		0
Garnishment	7	▼	-36.4%	-4
General Civil	37	▼	+32.1%	+9
Infraction/Civil Violation	537	▼	-5.3%	-30
Landlord /Tenant	7	A	+133.3%	+4
Misdemeanor	92	▼	+13.6%	+11
Other	13	A	+62.5%	+5
Protective Orders	2	▼	-33.3%	-1
GRAND TOTAL	698	▼	-0.9%	-6

^{*} Compared to same time period as previous year

^{**} Case Type Categories are defined in the 2017 Virginia Judicial Workload Assessment

The data reported reflect the case management system. The case types reported may not necessitate judicial involvement.

RockbridgeDistrict: 25 FIPS: 163

January 2024 thru October 2024 Dispositions (Compared to January 2023 thru October 2023)

2024 Overall GRAND TOTAL Distribution of Caseload Change* Percentage (%) of Caseload 2023 12.7% 2024 -306 14% Criminal 14.1% Criminal 1,224 7.4% ▲ +84 8,666 -3.4% 73% 6,319 -6.2% **▼** -415 75.1% 72.9% Civil Civil 1,036 12% 3.1% ▲ +31 11.2% 12.0% 2024 ■ **Civil Commitments** 1% -6.5% **T** 2023 -6 **Civil Commitments** 1.0% 1.0% 87 **GRAND TOTAL** 8,666 100% -3.4% **▼** -306 **GRAND TOTAL** 100% 100%

Dispositions by Division & Code

Division	Case Type Description	Code	Summary	Change	% Change	Absolute Change
Criminal	Misdemeanor	M	705	A	+11.7%	+74
Criminal	Felony	F	349	A	+6.1%	+20
	Capias	CA	106	▼	-7.0%	-8
	Show Cause	SC	37	▼	-9.8%	-4
	Civil Violation	CV	27	A	+17.4%	+4
	Motion	MO	0	▼	-100.0%	-2
	Total		1,224	A	7.4%	+84
Traffic	Infraction	I	4,820	A	+5.2%	+240
Hailic	Misdemeanor	M	1,436	▼	-29.1%	-590
	Capias	CA	37	▼	-53.2%	-42
	Felony	F	14	▼	-41.7%	-10
	Show Cause	SC	10	▼	-58.3%	-14
	Civil Violation	CV	2	A	-	+2
	Other	0	0	▼	-100.0%	-1
	Total		6,319	▼	-6.2%	-415
Civil	Warrant in Debt	WD	431	A	+15.5%	+58
CIVII	Garnishment	GA	243	▼	-3.2%	-8
	Unlawful Detainer	UD	99	▼	-18.2%	-22
	Other	OT	74	▼	+54.2%	+26
	Detinue	DT	60	▼	-43.9%	-47
	Preliminary Protective Order	PP	33	A	+43.5%	+10
	Admin License	AL	30	A	+30.4%	+7
	Protective Order	PO	19	A	+5.6%	+1
	Show Cause	SC	15	A	+87.5%	+7
	Impoundment	IM	7	A	+133.3%	+4
	Abstract	AJ	5	▼	-16.7%	-1
	Interrogatory	IN	4	▼	-42.9%	-3
	Counter Claim	CC	3	A	-	+3
	Overweight	OC	3	▼	-25.0%	-1
	Petition-Restore Arms	PR	3	A	-	+3
	Tenants Assertion	TA	3	A	+200.0%	+2
	Zoning Violation	ZO	2	▼	-50.0%	-2
	Bond Forfeiture	BF	1	▼	-83.3%	-5
	Motion for Judgment	MJ	1	\Leftrightarrow		-
	Capias	CA	0	▼	-100.0%	-1
	Total		1,036	A	3.1%	+31
Civil	Temporary Detention Order	TD	53	▼	-10.2%	-6
Commitments	Emergency Custody Order	EC	34	\leftrightarrow		-
Communication	Total		87	▼	-6.5%	-6
	GRAND TOTAL		8,666	▼	-3.4%	-306

Dispositions by Major Case Category**

Category	Summary	Change	% Change	Absolute Change
Felony	363	▼	+2.8%	+10
Garnishment	247	▼	-4.3%	-11
General Civil	496	A	+2.5%	+12
Infraction/Civil Violation	4,852	A	+5.3%	+244

^{*} Compared to same time period as previous year

 $^{^{\}star\star}$ Case Type Categories are defined in the 2017 Virginia Judicial Workload Assessment

CPSS - GCMS CASELOAD STATISTICS OF THE GENERAL DISTRICT COURTS
January 2024 thru October 2024 Dispositions (Compared to January 2023 thru October 2023)

RockbridgeDistrict: 25 FIPS: 163

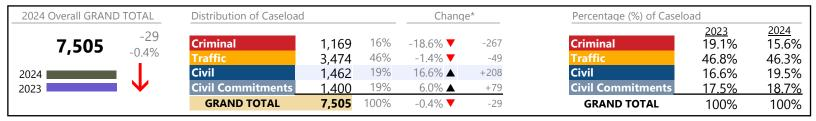
Landlord /Tenant Misdemeanor	102 2,143	A Y	-16.4% -19.5%	-20 -518
Other	411	_	-7.6%	-34
Protective Orders	52	A	+26.8%	+11
GRAND TOTAL	8,666	▼	-3.4%	-306

^{*} Compared to same time period as previous year ** Case Type Categories are defined in the 2017 Virginia Judicial Workload Assessment The data reported reflect the case management system. The case types reported may not necessitate judicial involvement.

Staunton

January 2024 thru October 2024 Dispositions (Compared to January 2023 thru October 2023)

District: 25 FIPS: 790



Dispositions by Division & Code

Division	Case Type Description	Code	Summary	Change	% Change	Absolute Change
Criminal	Misdemeanor	M	579	▼	-8.4%	-53
Criminal	Felony	F	327	▼	-36.1%	-185
	Capias	CA	146	▼	-24.0%	-46
	Show Cause	SC	63	A	+3.3%	+2
	Civil Violation	CV	50	A	+85.2%	+23
	Motion	MO	2	▼	-81.8%	-9
	Restricted Operators License	RL	2		+100.0%	+1
	Total		1,169	▼	-18.6%	-267
Traffic	Infraction	I	2,784	▼	-0.6%	-16
Trailie .	Misdemeanor	M	511	▼	-3.0%	-16
	Capias	CA	128	A	+6.7%	+8
	Other	0	24	▼	-50.0%	-24
	Show Cause	SC	18	A	+80.0%	+8
	Felony	F	6	▼	-50.0%	-6
	Restricted Operators License	RL	2	A	+100.0%	+1
	Motion	MO	1	▼	-50.0%	-1
	Civil Violation	CV	0		-100.0%	-3
	Total		3,474	▼	-1.4%	-49
Civil	Warrant in Debt	WD	574	A	+52.3%	+197
Civii	Garnishment	GA	373	▼	-0.8%	-3
	Unlawful Detainer	UD	212	▼	-1.4%	-3
	Other	OT	69	A	+40.8%	+20
	Preliminary Protective Order	PP	50	A	+85.2%	+23
	Protective Order	PO	36	A	+63.6%	+14
	Detinue	DT	34	▼	-5.6%	-2
	Abstract	AJ	26	A	+18.2%	+4
	Admin License	AL	23	A	+4.5%	+1
	Interrogatory	IN	22	▼	-56.0%	-28
	Show Cause	SC	22	▼	-31.3%	-10
	Impoundment	IM	8	A	+60.0%	+3
	Bond Forfeiture	BF	4	A	+300.0%	+3
	Motion for Judgment	MJ	4	▼	-42.9%	-3
	Counter Claim	CC	2	A	-	+2
	Capias	CA	1	▼	-90.0%	-9
	Petition-Restore Arms	PR	1	▼	-50.0%	-1
	Tenants Assertion	TA	1	<u> </u>	-	+1
	Cross Claim	CR	0	<u> </u>	-100.0%	-1
	Total		1,462		16.6%	+208
Civil Commitments	Mental Commitment	MC	902	<u> </u>	+14.3%	+113
	Other	OT	296		-0.3%	-1
	Temporary Detention Order	TD	110	<u></u>	-19.7%	-27
	Emergency Custody Order	EC	56	V	-18.8%	-13
	Petition	PT	36	<u> </u>	+24.1%	+7
	Total		1,400	A	6.0%	+79
	GRAND TOTAL		7,505	▼	-0.4%	-29

^{*} Compared to same time period as previous year

^{**} Case Type Categories are defined in the 2017 Virginia Judicial Workload Assessment

The data reported reflect the case management system. The case types reported may not necessitate judicial involvement.

StauntonDistrict: 25 FIPS: 790

January 2024 thru October 2024 Dispositions (Compared to January 2023 thru October 2023)

Dispositions by Major Case Category**				
Category	Summary	Change	% Change	Absolute Change
Felony	333	▼	-36.5%	-191
Garnishment	395	▼	-7.3%	-31
General Civil	617	A	+45.5%	+193
Infraction/Civil Violation	2,858	▼	-0.7%	-20
Involuntary Civil Commitments	332	A	+1.8%	+6
Landlord /Tenant	213	A	-0.9%	-2
Misdemeanor	1,094	_	-5.8%	-67
Other	1,577	A	+3.0%	+46
Protective Orders	86	A	+75.5%	+37
GRAND TOTAL	7,505	▼	-0.4%	-29

^{*} Compared to same time period as previous year

WaynesboroDistrict: 25 FIPS: 820

January 2024 thru October 2024 Dispositions (Compared to January 2023 thru October 2023)

2024 Overall GRAND TOTAL Distribution of Caseload Percentage (%) of Caseload Change* 2023 17.8% 2024 +481 17% 17.4% Criminal +67 Criminal 912 7.9% ▲ 5,229 10.1% 25% 24.8% 1,297 27.7% ▲ +281 21.4% Civil Civil 2,895 55% 4.7% ▲ +131 58.2% 55.4% **Civil Commitments** 2% 2023 125 1.6% ▲ **Civil Commitments** 2.4% +2 2.6% **GRAND TOTAL** 5,229 100% +481 10.1% 🔺 **GRAND TOTAL** 100% 100%

Dispositions by Division & Code

Division	Case Type Description	Code	Summary	Change	% Change	Absolute Change
Criminal	Misdemeanor	M	467	A	+17.0%	+68
Criminai	Felony	F	287	A	+14.8%	+37
	Capias	CA	107	▼	-29.1%	-44
	Show Cause	SC	44	A	+22.2%	+8
	Civil Violation	CV	7	▼	-22.2%	-2
	Total		912	A	7.9%	+67
Traffic	Infraction	I	838	A	+38.5%	+233
Harric	Misdemeanor	M	336	A	+17.1%	+49
	Capias	CA	78	A	+52.9%	+27
	Show Cause	SC	25	▼	-43.2%	-19
	Civil Violation	CV	9	A	+12.5%	+1
	Felony	F	8	▼	-38.5%	-5
	Restricted Operators License	RL	3	▼	-62.5%	-5
	Total	_	1,297	A	27.7%	+281
Civil	Warrant in Debt	WD	1,627	A	+3.6%	+57
CIVII	Garnishment	GA	543	A	+21.5%	+96
	Unlawful Detainer	UD	313	▼	-5.4%	-18
	Detinue	DT	143	▼	-10.1%	-16
	Other	OT	80	A		-
	Preliminary Protective Order	PP	52	▼	-7.1%	-4
	Show Cause	SC	30	A	+15.4%	+4
	Interrogatory	IN	29	\leftrightarrow		-
	Admin License	AL	23	A	+15.0%	+3
	Protective Order	PO	19	A	+18.8%	+3
	Abstract	AJ	16	A	+45.5%	+5
	Motion for Judgment	MJ	8	A	+14.3%	+1
	Detinue Seizure	DZ	4	A	-	+4
	Capias	CA	3	A	+50.0%	+1
	Impoundment	IM	3	▼	-50.0%	-3
	Counter Claim	CC	1	\leftrightarrow		-
	Tenants Assertion	TA	1	▼	-50.0%	-1
	Petition-Restore Arms	PR	0	▼	-100.0%	-1
	Total		2,895	A	4.7%	+131
Civil	Temporary Detention Order	TD	86	▼	-6.5%	-6
Commitments	Emergency Custody Order	EC	39	A	+25.8%	+8
Commitments	Total		125	A	1.6%	+2
	GRAND TOTAL		5,229	A	10.1%	+481

Category	Summary	Change	% Change	Absolute Change
Felony	295	▼	+12.2%	+32
Garnishment	572	A	+20.2%	+96
General Civil	1,785	A	+2.6%	+46
Infraction/Civil Violation	854	A	+37.3%	+232
Landlord /Tenant	314	▼	-5.7%	-19
Misdemeanor	806	▼	+16.1%	+112

^{*} Compared to same time period as previous year

^{**} Case Type Categories are defined in the 2017 Virginia Judicial Workload Assessment

The data reported reflect the case management system. The case types reported may not necessitate judicial involvement.

WaynesboroDistrict: 25 FIPS: 820

Source: SCV-SQL-Information

January 2024 thru October 2024 Dispositions (Compared to January 2023 thru October 2023)

Other	532	A	-3.1%	-17
Protective Orders	71	A	-1.4%	-1
GRAND TOTAL	5,229	A	10.1%	+481

January 2024 thru October 2024 Dispositions (Compared to January 2023 thru October 2023)

Clarke

District: 26 FIPS: 043

2024 Overall GRAND	TOTAL	Distribution of Caseload			Chang	e*	Percentage (%) of Casel	oad	
3,535	+195	Criminal Traffic	264 2,895	7% 82%	-20.0% ▼ 6.9% ▲	-66 +188	Criminal Traffic	<u>2023</u> 9.9% 81.0%	2024 7.5% 81.9%
2024	lack	Civil	365	10%	25.0% ▲	+73	Civil	8.7%	10.3%
2023		Civil Commitments	11	0%	0.0%	0	Civil Commitments	0.3%	0.3%
		GRAND TOTAL	3,535	100%	5.8% ▲	+195	GRAND TOTAL	100%	100%

Dispositions by Division & Code

Division	Case Type Description	Code	S	Channa	0/ Channa	Absolute Change
			Summary	Change	% Change	Absolute Change
Criminal	Misdemeanor	M	173	<u> </u>	-25.1%	-58
	Felony	F	32		-22.0%	-9
	Show Cause	SC	23	•	-4.2%	-1
	Capias	CA	14	A	+7.7%	+1
	Civil Violation	CV	14	A	+16.7%	+2
	Motion	MO	6	A	+50.0%	+2
	Restricted Operators License	RL	2		-60.0%	
	Total		264	▼	-20.0%	-66
Traffic	Infraction	I	2,462	A	+8.1%	+184
Harric	Misdemeanor	M	418	\Leftrightarrow		-
	Show Cause	SC	6	A	+100.0%	+3
	Capias	CA	4	\leftrightarrow		-
	Felony	F	4	\leftrightarrow		-
	Motion	MO	1		-	+1
	Total		2,895	A	6.9%	+188
Civil	Warrant in Debt	WD	186	A	+39.8%	+53
CIVII	Garnishment	GA	64	▼	-12.3%	-9
	Admin License	AL	57	A	+78.1%	+25
	Unlawful Detainer	UD	26	▼	-10.3%	-3
	Other	ОТ	8	▼	-27.3%	-3
	Impoundment	IM	7	A	+40.0%	+2
	Preliminary Protective Order	PP	5	A	+150.0%	+3
	Protective Order	PO	5	A	-	+ [
	Bond Forfeiture	BF	3	A	+50.0%	+1
	Abstract	AJ	1	A	-	+ 1
	Detinue	DT	1	▼	-50.0%	- 1
	Motion for Judgment	MJ	1	A	-	+ 1
	Restricted Operators License	RL	1	A	-	+ 1
	Interrogatory	IN	0	▼	-100.0%	-2
	Show Cause	SC	0	▼	-100.0%	-1
	Total		365	A	25.0%	+73
Civil	Temporary Detention Order	TD	8	▼	-20.0%	-2
ommitments	Emergency Custody Order	EC	3		+200.0%	+2
	Total		11		0.0%	0
	GRAND TOTAL		3,535	A	5.8%	+195

Category	Summary	Change	% Change	Absolute Change
Felony	36	▼	-20.0%	-9
Garnishment	64	▼	-14.7%	-11
General Civil	191	A	+37.4%	+52
Infraction/Civil Violation	2,476	A	+8.1%	+186
Landlord /Tenant	26	▼	-10.3%	-3
Misdemeanor	594	A	-9.2%	-60
Other	138	A	+30.2%	+32
Protective Orders	10	A	+400.0%	+8

 $[\]ensuremath{^{\star}}$ Compared to same time period as previous year

^{**} Case Type Categories are defined in the 2017 Virginia Judicial Workload Assessment

The data reported reflect the case management system. The case types reported may not necessitate judicial involvement.

CPSS - GCMS CASELOAD STATISTICS OF THE GENERAL DISTRICT COURTS
January 2024 thru October 2024 Dispositions (Compared to January 2023 thru October 2023)

Clarke
District: 26 FIPS: 043

GRAND TOTAL 3,535 ▲ 5.8% +195


The data reported reflect the case management system. The case types reported may not necessitate judicial involvement.

11/15/2024 10:50:59AM Source: SCV-SQL-Information

Frederick

January 2024 thru October 2024 Dispositions (Compared to January 2023 thru October 2023)

District: 26 FIPS: 069



Dispositions by Division & Code

DivisionCase Type DescriptionCodeSummaryChangeCriminalMisdemeanor Felony Capias Show CauseM1,403 F✓CA SC294 269✓	% Change +9.1% -42.8% +3.9% -3.2%	Absolute Change +117 -378
Felony F 506 Capias CA 294	-42.8% +3.9% -3.2%	-378
Felony F 506 Capias CA 294	+3.9% -3.2%	
Capias CA 294	-3.2%	, 11
		+11
Snow Cause 3C 269	10 101	-9
Civil Violation CV 75	-19.4%	-18
Total 2,547 ▼	-9.8%	-277
Traffic Infraction I 7,782	+14.2%	+967
Misdemeanor W 2,021	+8.1%	+151
Capias CA 101 ▼	-17.2%	-21
Show Cause SC 53	+1.9%	+1
Felony F 38 ▲	+11.8%	+4
Civil Violation CV 3 ↔		-
Other		-
	12.4%	+1,102
Civil Warrant in Debt WD 1,476	+27.1%	+315
Garnishment GA 865	+4.1%	+34
Unlawful Detainer UD 209 ▼	-10.3%	-24
Admin License AL 135	-23.3%	-41
Other OT 85	+41.7%	+25
Motor Carrier MC 67 ▼	-25.6%	-23
Overweight OC 61	-36.5%	-35
Protective Order PO 54	+28.6%	+12
Preliminary Protective Order PP 52	+23.8%	+10
Show Cause SC 38	-5.0%	-2
Bond Forfeiture BF 22 ↔		-
Abstract AJ 21 ▼	-43.2%	-16
Impoundment IM 18 ▼	-60.9%	-28
Interrogatory IN 15	+25.0%	+3
Detinue DT 8 ↔		-
Petition-Restore Arms PR 3	+200.0%	+2
Tenants Assertion TA 1 ▼	-50.0%	-1
Capias CA 0 ▼	-100.0%	-1
Counter Claim CC 0	-100.0%	-1
Motion for Judgment MJ 0 ▼	-100.0%	-3
Restricted Operators License RL 0 ▼	-100.0%	-3
Total 3,130 ▲	7.7%	+223
Civil Temporary Detention Order TD 69	+7.8%	+5
Commitments Emergency Custody Order EC 36	+24.1%	+7
Medical Emergency Custody Order ME 1	-	+1
Total 106 ▲	14.0%	+13
GRAND TOTAL 15,782 ▲	7.2%	+1,061

Dispositions by Major Case Category**

Category	Summary	Change	% Change	Absolute Change
Felony	544	▼	-40.7%	-374
Garnishment	880	A	+4.4%	+37
General Civil	1,491	A	+25.8%	+306

 $[\]ensuremath{^{\star}}$ Compared to same time period as previous year

The data reported reflect the case management system. The case types reported may not necessitate judicial involvement.

^{**} Case Type Categories are defined in the 2017 Virginia Judicial Workload Assessment

CPSS - GCMS CASELOAD STATISTICS OF THE GENERAL DISTRICT COURTS
January 2024 thru October 2024 Dispositions (Compared to January 2023 thru October 2023)

Fr	ederick
District: 26	FIPS: 069

Infraction/Civil Violation 7,989 +12.6% +891 Landlord /Tenant 210 -10.6% -25 Misdemeanor 3,424 +8.4% +265 Other 1,138 -5.1% -61 **Protective Orders** 106 +26.2% +22 ▲ 15,782 **GRAND TOTAL** 7.2% +1,061

11/15/2024 10:50:59AM Source: SCV-SQL-Information

GRAND TOTAL

January 2024 thru October 2024 Dispositions (Compared to January 2023 thru October 2023)

Page
District: 26 FIPS: 139

100%

100%

2024 Overall GRAND TOTAL Distribution of Caseload Percentage (%) of Caseload Change* 2023 21.1% 2024 +27213% -369 Criminal 13.5% Criminal 757 -32.8% **▼** 5,613 5.1% 67% +605 66.7% 3,742 19.3% 58.7% Civil Civil 1,047 19% 1.8% ▲ +19 19.2% 18.7% **Civil Commitments** 1% 34.0% ▲ 2023 +17 **Civil Commitments** 0.9% 1.2% 67

5.1% ▲

+272

GRAND TOTAL

5,613

100%

Dispositions by Division & Code

Division	Case Type Description	Code	Summary	Change	% Change	Absolute Change
Criminal	Misdemeanor	M	344	▼	-44.2%	-273
Criminal	Felony	F	290	▼	-20.5%	-75
	Show Cause	SC	59	▼	-4.8%	-3
	Capias	CA	41	▼	-30.5%	-18
	Civil Violation	CV	22	A	+4.8%	+1
	Motion	MO	1	A	-	+1
	Restricted Operators License	RL	0	V	-100.0%	-2
	Total		757	▼	-32.8%	-369
Traffic	Infraction	I	3,046	A	+29.8%	+699
Haine	Misdemeanor	M	658	▼	-11.1%	-82
	Show Cause	SC	19	▼	-9.5%	-2
	Capias	CA	12	▼	-33.3%	-6
	Felony	F	7	▼	-22.2%	-2
	Restricted Operators License	RL	0	▼	-100.0%	-2
	Total		3,742	A	19.3%	+605
Civil	Warrant in Debt	WD	448	A	+7.7%	+32
CIVII	Garnishment	GA	321	A	+7.7%	+23
	Unlawful Detainer	UD	77	▼	-20.6%	-20
	Other	OT	48	A	-9.4%	-5
	Preliminary Protective Order	PP	30	A	+66.7%	+12
	Detinue	DT	27	A	+42.1%	+8
	Interrogatory	IN	23	▼	-54.0%	-27
	Protective Order	PO	21	A	+31.3%	+5
	Admin License	AL	17	▼	-19.0%	-4
	Abstract	AJ	12	A	+71.4%	+5
	Show Cause	SC	11	▼	-56.0%	-14
	Impoundment	IM	8	A	+700.0%	+7
	Counter Claim	CC	3	A	+50.0%	+1
	Motion for Judgment	MJ	1	\Leftrightarrow		-
	Petition-Restore Arms	PR	0	▼	-100.0%	-1
	Restricted Operators License	RL	0	▼	-100.0%	-1
	Tenants Assertion	TA	0	▼	-100.0%	-1
	Third Party Claim	TH	0	▼	-100.0%	-1
	Total		1,047	A	1.8%	+19
Civil	Temporary Detention Order	TD	44	A	+69.2%	+18
Commitmen	Francisco de Cuata de Oudan	EC	23	▼	-4.2%	-1
.ommitmen	Total		67	A	34.0%	+17
			F 643		E 40/	272

Dispositions by Major Case Category**

GRAND TOTAL

Category	Summary	Change	% Change	Absolute Change
Felony	297	▼	-20.6%	-77
Garnishment	344	▼	-1.1%	-4
General Civil	479	A	+9.4%	+41
Infraction/Civil Violation	3,068	A	+29.6%	+700
Landlord /Tenant	77	▼	-21.4%	-21
Misdemeanor	1,002	▼	-26.4%	-360

5,613

5.1%

+272

^{*} Compared to same time period as previous year

^{**} Case Type Categories are defined in the 2017 Virginia Judicial Workload Assessment

The data reported reflect the case management system. The case types reported may not necessitate judicial involvement.

January 2024 thru October 2024 Dispositions (Compared to January 2023 thru October 2023)

Page District: 26 FIPS: 139

Other	295	A	-7.5%	-24
Protective Orders	51	A	+50.0%	+17
GRAND TOTAL	5,613	A	5.1%	+272

RockinghamDistrict: 26 FIPS: 165

January 2024 thru October 2024 Dispositions (Compared to January 2023 thru October 2023)

2024 Overall GRAND TOTAL Distribution of Caseload Change* Percentage (%) of Caseload 2023 16.5% 2024 16% 15.8% -254 Criminal Criminal 4,973 -4.9% **T** 31,434 -1.0% 55% -250 54.6% 17,168 -1.4% **▼** 54.9% Civil Civil 8,742 28% 2.5% 🛦 +217 26.8% 27.8% Civil Commitments 2% -5.2% **▼** -30 **Civil Commitments** 1.8% 1.8% 2023 <u>551</u> **GRAND TOTAL** 31,434 100% -1.0% **▼** -317 **GRAND TOTAL** 100% 100%

Dispositions by Division & Code

Division	Case Type Description	Code	Summary	Change	% Change	Absolute Change
Criminal	Misdemeanor	M	2,696	▼	-0.6%	-17
Criminal	Felony	F	1,454	▼	-9.1%	-145
	Capias	CA	400	▼	-17.0%	-82
	Show Cause	SC	310	▼	-1.3%	-4
	Civil Violation	CV	113	▼	-4.2%	-5
	Restricted Operators License	RL	0		-100.0%	-1
	Total		4,973	▼	-4.9%	-254
Traffic	Infraction	I	12,739	▼	-4.7%	-624
Hairic	Misdemeanor	M	3,994	A	+2.2%	+87
	Civil Violation	CV	260	A	+3,614.3%	+253
	Felony	F	58	A	+13.7%	+7
	Show Cause	SC	55	A	+22.2%	+10
	Capias	CA	54	A	+50.0%	+18
	Restricted Operators License	RL	8	\leftrightarrow		-
	Other	0	0		-100.0%	-1
	Total		17,168	▼	-1.4%	-250
Civil	Warrant in Debt	WD	5,168	A	+14.3%	+645
CIVII	Garnishment	GA	1,110	▼	-12.0%	-152
	Unlawful Detainer	UD	873	▼	-23.5%	-268
	Admin License	AL	268	A	+29.5%	+61
	Other	OT	217	A	+8.0%	+16
	Impoundment	IM	201	A	+40.6%	+58
	Detinue	DT	178	A	+5.3%	+9
	Preliminary Protective Order	PP	150	▼	-12.3%	-21
	Interrogatory	IN	136	▼	-11.1%	-17
	Protective Order	PO	126	▼	-18.7%	-29
	Bond Forfeiture	BF	123	▼	-1.6%	-2
	Show Cause	SC	97	▼	-34.0%	-50
	Abstract	AJ	53	▼	-40.4%	-36
	Motion for Judgment	MJ	24	A	+60.0%	+9
	Overweight	OC	6	A	+500.0%	+5
	Capias	CA	5	↔	E0.00/	-
	Tenants Assertion	TA	3		-50.0%	-3
	Petition-Restore Arms	PR	2		-33.3%	-1
	Counter Claim	CC	1	▼	-87.5%	-7
	Cross Claim	CR	1	<u></u>	100.00/	+1
	Restricted Operators License	RL	0 742	<u> </u>	-100.0%	-1
	Total	-	8,742		2.5%	+217
Civil	Temporary Detention Order	TD	222	▼	-3.1%	-7
Commitments	Mental Commitment	MC	144	▼	-7.7%	-12
	Emergency Custody Order	EC	113	▼	-8.9%	-11
	Petition	PT	47	▼	-14.5%	-8
	Other	ОТ	20	A	+25.0%	+4
	Medical Emergency Temporary Detention Order	MT	4	A	+300.0%	+3
	Medical Emergency Custody Order	ME	1			+1
	Total		551		-5.2%	-30
	GRAND TOTAL		31,434	▼	-1.0%	-317

^{*} Compared to same time period as previous year

^{**} Case Type Categories are defined in the 2017 Virginia Judicial Workload Assessment

The data reported reflect the case management system. The case types reported may not necessitate judicial involvement.

RockinghamDistrict: 26 FIPS: 165

January 2024 thru October 2024 Dispositions (Compared to January 2023 thru October 2023)

Dispositions by Major Case Category**				
Category	Summary	Change	% Change	Absolute Change
Felony	1,512	A	-8.4%	-138
Garnishment	1,246	▼	-11.9%	-169
General Civil	5,413	A	+14.1%	+668
Infraction/Civil Violation	13,118	A	-2.8%	-372
Involuntary Civil Commitments	67	A	-5.6%	-4
Landlord /Tenant	876	▼	-23.6%	-271
Misdemeanor	6,698	▼	+1.0%	+68
Other	2,228	A	-2.2%	-49
Protective Orders	276	▼	-15.3%	-50
GRAND TOTAL	31,434	▼	-1.0%	-317

^{*} Compared to same time period as previous year

Shenandoah

January 2024 thru October 2024 Dispositions (Compared to January 2023 thru October 2023)

District: 26 FIPS: 171 2024 2023 12.6% 10.2% 74.9% 71.3%



Dispositions by Division & Code

Division	Case Type Description	Code	Summary	Change	% Change	Absolute Change
Criminal	Misdemeanor	M	578	▼	-12.6%	-83
Criminal	Felony	F	293	▼	-18.8%	-68
	Show Cause	SC	130	A	+66.7%	+52
	Capias	CA	102	▼	-20.9%	-27
	Civil Violation	CV	51	A	+6.3%	+3
	Motion	МО	12	A	+20.0%	+2
	Total		1,166	▼	-9.4%	-121
Traffic	Infraction	I	6,752	A	+24.4%	+1,324
Trairie	Misdemeanor	M	1,675	▼	-5.5%	-98
	Capias	CA	48	A	+9.1%	+4
	Show Cause	SC	31	▼	-8.8%	-3
	Felony	F	20	\leftrightarrow		-
	Civil Violation	CV	1	\leftrightarrow		-
	Motion	MO	11	A	-	+1
	Total		8,528	A	16.8%	+1,228
Civil	Warrant in Debt	WD	731	A	+6.7%	+46
Civii	Garnishment	GA	489	A	+13.7%	+59
	Unlawful Detainer	UD	154	▼	-2.5%	-4
	Other	OT	59	A	-14.5%	-10
	Admin License	AL	56	▼	-9.7%	-6
	Show Cause	SC	31	A	+29.2%	+7
l l	Preliminary Protective Order	PP	22	▼	-37.1%	-13
l l	Abstract	AJ	19	▼	-62.0%	-31
	Bond Forfeiture	BF	17	▼	-22.7%	-5
	Protective Order	PO	16	▼	-20.0%	-4
l I	Impoundment	IM	12	A	+33.3%	+3
	Interrogatory	IN	11	▼	-31.3%	-5
	Detinue	DT	10	A	+11.1%	+1
	Motion for Judgment	MJ	2	\leftrightarrow		-
	Overweight	OC	2	\leftrightarrow		-
	Capias	CA	1	▼	-75.0%	-3
	Tenants Assertion	TA	1	A	-	+1
	Counter Claim	CC	0	▼	-100.0%	-2
	Restricted Operators License	RL	0		-100.0%	-1
	Total		1,633		2.1%	+33
Civil	Temporary Detention Order	TD	33	▼	-17.5%	-7
Commitments	Emergency Custody Order	EC	26		+44.4%	+8
commitments	Total		59	A	1.7%	+1

Category	Summary	Change	% Change	Absolute Change
Felony	313	▼	-17.8%	-68
Garnishment	500	▼	+12.1%	+54
General Civil	753	A	+7.6%	+53
Infraction/Civil Violation	6,806	A	+24.2%	+1,327
Landlord /Tenant	155	A	-1.9%	-3

^{*} Compared to same time period as previous year

^{**} Case Type Categories are defined in the 2017 Virginia Judicial Workload Assessment

The data reported reflect the case management system. The case types reported may not necessitate judicial involvement.

CPSS - GCMS CASELOAD STATISTICS OF THE GENERAL DISTRICT COURTS
January 2024 thru October 2024 Dispositions (Compared to January 2023 thru October 2023)

Shen	andoah
District: 26	ETDC: 171

Misdemeanor	2,253	▼	-7.5%	-182
Other	568	A	-3.9%	-23
Protective Orders	38	▼	-30.9%	-17
GRAND TOTAL	11,386	A	11.1%	+1,141

The data reported reflect the case management system. The case types reported may not necessitate judicial involvement.

11/15/2024 10:50:59AM

Warren

January 2024 thru October 2024 Dispositions (Compared to January 2023 thru October 2023)

District: 26 FIPS: 187

2024 Overall GRAND TO	TAL	Distribution of Caseload	ł		Chang	e*	Percentage (%) of Casel	oad	
1 0 026	250 2.8%	Criminal Traffic	2,025 4,729	22% 52%	3.5% ▲ -2.8% ▼	+68 -136	Criminal Traffic	2023 22.3% 55.4%	2024 22.4% 52.3%
2024		Civil Civil Commitments	2,170 112	24% 1%	17.3% ▲ -1.8% ▼	+320	Civil Civil Commitments	21.1% 1.3%	24.0% 1.2%
		GRAND TOTAL	9,036	100%	2.8% ▲	+250	GRAND TOTAL	100%	100%

Dispositions by Division & Code

Division	Case Type Description	Code	Summary	Change	% Change	Absolute Change
Criminal	Misdemeanor	M	1,138	A	+10.5%	+108
Criminal	Felony	F	517	A	+3.8%	+19
	Capias	CA	166	▼	-8.8%	-16
	Show Cause	SC	140	▼	-26.3%	-50
	Civil Violation	CV	64	A	+14.3%	3+
	Restricted Operators License	RL	0		-100.0%	
	Total		2,025	A	3.5%	+68
Traffic	Infraction	I	3,466	▼	-7.2%	-267
Hailic	Misdemeanor	M	1,125	A	+11.1%	+112
	Civil Violation	CV	47	A	+2,250.0%	+45
	Capias	CA	40	▼	-18.4%	_g
	Show Cause	SC	33	▼	-25.0%	-11
	Felony	F	17	▼	-29.2%	- 7
	Other	0	1	A	-	+1
	Total		4,729	▼	-2.8%	-136
Civil	Warrant in Debt	WD	937	A	+30.0%	+216
CIVII	Garnishment	GA	575	A	+12.7%	+65
	Unlawful Detainer	UD	186	▼	-7.5%	-15
	Impoundment	IM	118	A	+15.7%	+16
	Admin License	AL	93	A	+20.8%	+16
	Other	OT	58	A	+23.4%	+11
	Detinue	DT	47	A	+23.7%	+9
	Show Cause	SC	34	A	+126.7%	+19
	Interrogatory	IN	31	A	+181.8%	+20
	Preliminary Protective Order	PP	30	▼	-3.2%	-1
	Protective Order	PO	23	▼	-14.8%	-4
	Abstract	AJ	17	▼	-64.6%	-31
	Bond Forfeiture	BF	9	A	+80.0%	+4
	Overweight	OC	5	A	+150.0%	+3
	Tenants Assertion	TA	3	A	+200.0%	+2
	Counter Claim	CC	2	▼	-60.0%	-3
	Motion for Judgment	MJ	1	▼	-50.0%	-1
	Petition-Restore Arms	PR	1	▼	-50.0%	-1
	Capias	CA	0	▼	-100.0%	-2
	Restricted Operators License	RL	0	▼	-100.0%	-1
	Third Party Claim	TH	0	▼	-100.0%	-2
	Total		2,170		17.3%	+320
Civil	Temporary Detention Order	TD	70	▼	-14.6%	-12
ommitments	Emergency Custody Order	EC	42	A	+31.3%	+10
ommunents	Total		112	▼	-1.8%	-2

Category	Summary	Change	% Change	Absolute Change
Felony	534	▼	+2.3%	+12
,		,	. 2.370	
Garnishment	606	A	+16.3%	+85
Company Civil	000	_	. 20 40/	. 226
General Civil	996	•	+29.4%	+226

 $[\]ensuremath{^{\star}}$ Compared to same time period as previous year

^{**} Case Type Categories are defined in the 2017 Virginia Judicial Workload Assessment

The data reported reflect the case management system. The case types reported may not necessitate judicial involvement.

GRAND TOTAL

January 2024 thru October 2024 Dispositions (Compared to January 2023 thru October 2023) District: 26 FIPS: 187 Infraction/Civil Violation 3,583 -5.5% -210 Landlord /Tenant 189 -6.4% -13 Misdemeanor 2,263 +10.7% +218 Other 812 -7.2% -63 **Protective Orders** 53 -8.6%

9,036

11/15/2024 10:50:59AM

Warren


+250

2.8%

Winchester

January 2024 thru October 2024 Dispositions (Compared to January 2023 thru October 2023)

District: 26 FIPS: 840



Dispositions by Division & Code

Division	Case Type Description	Code	Summary	Change	% Change	Absolute Change
Cuincinal	Misdemeanor	M	1,341	A	+13.7%	+162
Criminal	Felony	F	498	_	+27.0%	+106
	Capias	CA	265	A	+6.9%	+17
	Show Cause	SC	201	A	+13.6%	+24
	Civil Violation	CV	28	▼	-20.0%	-7
	Total		2,333	A	14.9%	+302
Traffic	Infraction	I	2,626	A	+3.9%	+99
Hanne	Misdemeanor	M	898	A	+18.0%	+137
	Other	0	209	A	+25.1%	+42
	Capias	CA	37	▼	-15.9%	-7
	Show Cause	SC	27	▼	-3.6%	-1
	Felony	F	20	A	+150.0%	+12
	Civil Violation	CV	0	▼	-100.0%	-1
	Total		3,817		7.9%	+281
Civil	Warrant in Debt	WD	1,320	A	+18.7%	+208
C.V.	Garnishment	GA	1,127	A	+1.6%	+18
	Unlawful Detainer	UD	284	▼	-2.4%	-7
	Admin License	AL	155	A	+63.2%	+60
	Abstract	AJ	77	A	+22.2%	+14
	Other	ОТ	67	▼	-5.6%	-4
	Detinue	DT	50	▼	-45.1%	-41
	Protective Order	PO	44	A	+2.3%	+1
	Preliminary Protective Order	PP	39	A	+62.5%	+15
	Impoundment	IM	21	A	+50.0%	+7
	Bond Forfeiture	BF	19	V	-17.4%	-4
	Interrogatory	IN	17		+13.3%	+2
	Show Cause	SC	16		-57.9%	-22
	Zoning Violation	ZO	8	▼	-57.9%	-11
	Motion for Judgment	MJ	2	A	-	+2
	Counter Claim	CC	1	<u> </u>		+1
	Petition-Restore Arms	PR	1	<u> </u>	-66.7%	-2
	Capias	CA	0		-100.0%	-3 -5
	Tenants Assertion	TA TH	0	*	-100.0%	-5 -1
	Third Party Claim Total	IH	3,248		-100.0% 7.5%	+228
50.00	Mental Commitment	MC	•		+20.1%	+35
Civil	T D : :: 0 !		209	A		+35
Commitment	Temporary Detention Order Emergency Custody Order	TD EC	76	A	+49.0% +32.5%	+25
	Other	OT	53	A	+32.5%	+13
	Medical Emergency Temporary Detention Order	MT	20	A	+66.7%	+8
	Total	IVI I	361		+50.0%	+ 82
	GRAND TOTAL		9,759	A	10.1%	+893

Category	Summary	Change	% Change	Absolute Change
Felony	518	A	+29.5%	+118
Garnishment	1,144	A	+1.8%	+20

 $[\]ensuremath{^{*}}$ Compared to same time period as previous year

^{**} Case Type Categories are defined in the 2017 Virginia Judicial Workload Assessment

The data reported reflect the case management system. The case types reported may not necessitate judicial involvement.

CPSS - GCMS CASELOAD STATISTICS OF THE GENERAL DISTRICT COURTS
January 2024 thru October 2024 Dispositions (Compared to January 2023 thru October 2023)

Win	chester
District: 26	FIPS: 840

General Civil	1,379	+ 13.6%	+165
Infraction/Civil Violation	2,863	▼ +4.9%	+133
Involuntary Civil Commitments	20	+66.7%	+8
Landlord /Tenant	284	▼ -4.1%	-12
Misdemeanor	2,247	+14.7%	+288
Other	1,221	+14.8%	+157
Protective Orders	83	+23.9%	+16
GRAND TOTAL	9,759	A 10.1%	+893

The data reported reflect the case management system. The case types reported may not necessitate judicial involvement.

11/15/2024 10:50:59AM Source: SCV-SQL-Information

January 2024 thru October 2024 Dispositions (Compared to January 2023 thru October 2023)

Bland

District: 27 FIPS: 021

2024 Overall GRAND TOTAL	Distribution of Caseload	d		Chang	le*	Percentage (%) of Casel	oad	
6,394 -435 -6.4%	Criminal Traffic	364 5,728	6% 90%	26.8% ▲ -9.5% ▼	+77 -602	Criminal Traffic	2023 4.2% 92.7%	2024 5.7% 89.6%
2024	Civil Commitments	296 6	5% 0%	47.3% ▲ -45.5% ▼	+95 -5	Civil Commitments	2.9% 0.2%	4.6% 0.1%
	GRAND TOTAL	6,394	100%	-6.4% ▼	-435	GRAND TOTAL	100%	100%

Dispositions by Division & Code

Division	Case Type Description	Code	Summary	Change	% Change	Absolute Change
Criminal	Misdemeanor	M	204	A	+53.4%	+71
Cililia	Felony	F	115	▼	-8.0%	-10
	Show Cause	SC	30	A	+76.5%	+13
	Capias	CA	9	\leftrightarrow		-
	Civil Violation	CV	6		+100.0%	+3
	Total		364	A	26.8%	+77
Traffic	Infraction	I	4,696	▼	-8.8%	-451
Hairic	Misdemeanor	M	1,018	▼	-13.1%	-154
	Civil Violation	CV	11	A	+175.0%	+7
	Capias	CA	1	\leftrightarrow		-
	Felony	F	1	\Leftrightarrow		-
	Show Cause	SC	1		-80.0%	-4
	Total		5,728	▼	-9.5%	-602
Civil	Warrant in Debt	WD	146	A	+121.2%	+80
CIVII	Garnishment	GA	38	A	+31.0%	+9
	Motor Carrier	MC	26	A	+23.8%	+5
	Overweight	OC	23	A	+76.9%	+10
	Bond Forfeiture	BF	16	A	+45.5%	+5
	Admin License	AL	13	▼	-61.8%	-21
	Unlawful Detainer	UD	11	A	+175.0%	+7
	Other	OT	9	▼	-18.2%	-2
	Preliminary Protective Order	PP	7	A	+75.0%	+3
	Detinue	DT	3	A	+50.0%	+1
	Protective Order	PO	2	A	-	+2
	Abstract	AJ	1	▼	-66.7%	-2
	Show Cause	SC	1	A	-	+1
	Counter Claim	CC	0	▼	-100.0%	-1
	Impoundment	IM	0	▼	-100.0%	-1
	Tenants Assertion	TA	0		-100.0%	-1
	Total		296	A	47.3%	+95
Civil	Temporary Detention Order	TD	5	▼	-16.7%	-1
Commitments	Emergency Custody Order	EC	1	▼	-80.0%	-4
	Total		6	▼	-45.5%	-5
	GRAND TOTAL		6,394	▼	-6.4%	-435

Category	Summary	Change	% Change	Absolute Change
Felony	116	▼	-7.9%	-10
Garnishment	38	A	+31.0%	+9
General Civil	149	A	+119.1%	+81
Infraction/Civil Violation	4,762	A	-8.2%	-426
Landlord /Tenant	11	A	+120.0%	+6
Misdemeanor	1,222	A	-6.4%	-83
Other	87	_	-16.3%	-17
Protective Orders	9	A	+125.0%	+5

 $[\]ensuremath{^{*}}$ Compared to same time period as previous year

^{**} Case Type Categories are defined in the 2017 Virginia Judicial Workload Assessment

The data reported reflect the case management system. The case types reported may not necessitate judicial involvement.

January 2024 thru October 2024 Dispositions (Compared to January 2023 thru October 2023)

Bland
District: 27 FIPS: 021

GRAND TOTAL 6,394 ▼ -6.4% -435

11/15/2024 10:50:59AM

January 2024 thru October 2024 Dispositions (Compared to January 2023 thru October 2023)

Carroll
District: 27 FIPS: 035

2024 Overall GRAND TOTAL Distribution of Caseload Change* Percentage (%) of Caseload 2024 2023 -152 4% Criminal -15.2% **▼** -128 Criminal 4.1% 713 4.8% 17,458 -0.9% 89% -232 89.4% 15,611 -1.5% **▼** 90.0% Civil Civil 1,069 23.9% 🔺 +206 4.9% 6.1% **Civil Commitments** 0% 2023 3.2% ▲ +2 **Civil Commitments** 0.4% 0.4% 65 **GRAND TOTAL** 17,458 100% -0.9% **T** -152 **GRAND TOTAL** 100% 100%

Dispositions by Division & Code

Division	Case Type Description	Code	Summary	Change	% Change	Absolute Change
Criminal	Misdemeanor	M	389	▼	-23.9%	-122
Criminal	Felony	F	242	▼	-3.6%	-9
	Capias	CA	47	A	+9.3%	+4
	Show Cause	SC	23	A	+43.8%	+7
	Civil Violation	CV	12	▼	-40.0%	-8
	Total		713	▼	-15.2%	-128
Traffic	Infraction	I	13,621	▼	-2.3%	-315
Hallic	Misdemeanor	M	1,950	A	+5.1%	+94
	Felony	F	16	▼	-33.3%	-8
	Capias	CA	12	▼	-7.7%	-1
	Show Cause	SC	12	▼	-14.3%	-2
	Total		15,611	▼	-1.5%	-232
Civil	Warrant in Debt	WD	536	A	+70.7%	+222
Civii	Garnishment	GA	254	A	+7.6%	+18
	Unlawful Detainer	UD	70	▼	-32.7%	-34
	Other	OT	50	A	+42.9%	+15
	Impoundment	IM	40	▼	-28.6%	-16
	Preliminary Protective Order	PP	31	A	+24.0%	+6
	Protective Order	PO	24	A	+50.0%	+8
	Bond Forfeiture	BF	21	▼	-12.5%	-3
	Admin License	AL	17	A	+30.8%	+4
	Overweight	OC	9	▼	-30.8%	-4
	Detinue	DT	8	▼	-20.0%	-2
	Abstract	AJ	4	▼	-42.9%	-3
	Show Cause	SC	3	▼	-25.0%	-1
	Interrogatory	IN	1	▼	-50.0%	-1
	Petition-Restore Arms	PR	1	▼	-66.7%	-2
	Tenants Assertion	TA	0		-100.0%	-1
	Total		1,069	A	23.9%	+206
Civil	Temporary Detention Order	TD	38	A	+2.7%	+1
Commitment	Emergency Custody Order	EC	27		+3.8%	+1
	Total		65	A	3.2%	+2
	GRAND TOTAL		17,458	▼	-0.9%	-152

Category	Summary	Change	% Change	Absolute Change
Felony	258	▼	-6.2%	-17
Garnishment	255	▼	+7.1%	+17
General Civil	546	▼	+66.5%	+218
Infraction/Civil Violation	13,642	▼	-2.3%	-327
Landlord /Tenant	70	▼	-33.3%	-35
Misdemeanor	2,339	▼	-1.2%	-28
Other	293	A	+2.1%	+6
Protective Orders	55	A	+34.1%	+14
GRAND TOTAL	17,458	▼	-0.9%	-152

 $[\]ensuremath{^{*}}$ Compared to same time period as previous year

^{**} Case Type Categories are defined in the 2017 Virginia Judicial Workload Assessment

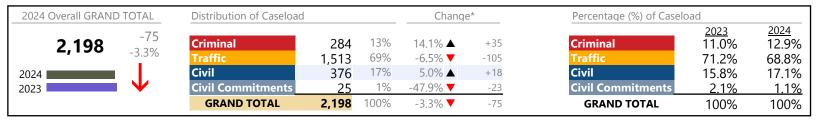
The data reported reflect the case management system. The case types reported may not necessitate judicial involvement.

Carroll
District: 27 FIPS: 035

January 2024 thru October 2024 Dispositions (Compared to January 2023 thru October 2023)

January 2024 thru October 2024 Dispositions (Compared to January 2023 thru October 2023)

Floyd
District: 27 FIPS: 063



Dispositions by Division & Code

Division	Case Type Description	Code	Summary	Change	% Change	Absolute Change
Criminal	Misdemeanor	M	190	A	+24.2%	+37
Criminai	Felony	F	57	A	+21.3%	+10
	Civil Violation	CV	15	▼	-59.5%	-22
	Capias	CA	12	A	+140.0%	+7
	Show Cause	SC	10	A	+42.9%	+3
	Total		284	A	14.1%	+35
Traffic	Infraction	I	1,301	▼	-3.8%	-52
Hairic	Misdemeanor	M	194	▼	-12.2%	-27
	Show Cause	SC	9	▼	-50.0%	-9
	Capias	CA	7	\leftrightarrow		-
	Felony	F	2		-89.5%	-17
	Total		1,513		-6.5%	-105
Civil	Warrant in Debt	WD	205	A	+23.5%	+39
Civii		GA	70	\leftrightarrow		-
	Unlawful Detainer	UD	28	▼	-15.2%	-5
	Preliminary Protective Order	PP	16	A	+33.3%	+4
		OT	15	▼	-16.7%	-3
		PO	11	A	+22.2%	+2
	Warrant in Debt Garnishment Unlawful Detainer Preliminary Protective Order Other Protective Order Interrogatory Impoundment Detinue Show Cause Admin License	IN	9	A	+50.0%	+3
		IM	6	A	+50.0%	+2
		DT	5	A	+25.0%	+1
		SC	5	▼	-37.5%	-3
		AL	3	▼	-88.0%	-22
	Abstract	AJ	1	▼	-50.0%	-1
	Capias	CA	1	A	-	+1
	Petition-Restore Arms	PR	1	A	-	+1
	Counter Claim	CC	0	▼	-100.0%	-1
	Total		376		5.0%	+18
Civil	Temporary Detention Order	TD	16	▼	-44.8%	-13
Commitments	Emergency Custody Order	EC	9		-52.6%	-10
	Total		25	▼	-47.9%	-23
	GRAND TOTAL		2,198	▼	-3.3%	-75

Dispositions by Major Case Category**

Category	Summary	Change	% Change	Absolute Change
Felony	59	▼	-10.6%	-7
Garnishment	79	A	+3.9%	+3
General Civil	213	A	+21.7%	+38
Infraction/Civil Violation	1,316	▼	-5.3%	-74
Landlord /Tenant	28	▼	-15.2%	-5
Misdemeanor	384	A	+2.7%	+10
Other	92	A	-33.3%	-46
Protective Orders	27	A	+28.6%	+6
GRAND TOTAL	2,198	▼	-3.3%	-75

^{*} Compared to same time period as previous year

The data reported reflect the case management system. The case types reported may not necessitate judicial involvement.

^{**} Case Type Categories are defined in the 2017 Virginia Judicial Workload Assessment

January 2024 thru October 2024 Dispositions (Compared to January 2023 thru October 2023)

Galax District: 27 FIPS: 640

Distribution of Caseload Percentage (%) of Caseload Change*

-	2024 Overall GRAND	TOTAL	Distribution of Caseload			Chang	je^	Percentage (%) of Casel	oad	
ı		221							2023	2024
ı	3,137	-231	Criminal	825	26%	8.4% ▲	+64	Criminal	22.6%	26.3%
ı	0,101	-6.9%	Traffic	1,396	45%	-19.4% T	-336	Traffic	51.4%	44.5%
	2024		Civil	778	25%	28.6% ▲	+173	Civil	18.0%	24.8%
	2023	$oldsymbol{\Psi}$	Civil Commitments	138	4%	-48.9% ▼	-132	Civil Commitments	8.0%	4.4%
ı			GRAND TOTAL	3,137	100%	-6.9% T	-231	GRAND TOTAL	100%	100%
- 1										

Dispositions by Division & Code

Division	Case Type Description	Code	Summary	Change	% Change	Absolute Change
Criminal	Misdemeanor	M	466	A	+2.2%	+10
Criminal	Felony	F	182	A	+13.0%	+21
	Capias	CA	90	A	+3.4%	+3
	Show Cause	SC	75	A	+70.5%	+31
	Civil Violation	CV	12	▼	-7.7%	-1
	Total		825	A	8.4%	+64
Traffic	Infraction	I	1,139	▼	-14.8%	-198
Hairic	Misdemeanor	M	251	▼	-32.5%	-121
	Capias	CA	2	▼	-71.4%	-5
	Felony	F	2	▼	-71.4%	-5
	Show Cause	SC	2	▼	-71.4%	-5
	Civil Violation	CV	0		-100.0%	-2
	Total		1,396	▼	-19.4%	-336
Civil	Warrant in Debt	WD	297	A	+29.1%	+67
CIVII	Garnishment	GA	197	A	+34.0%	+50
	Impoundment	IM	68	A	+33.3%	+17
	Detinue	DT	64	A	+36.2%	+17
	Other	OT	48	A	+29.7%	+11
	Unlawful Detainer	UD	37	A	+5.7%	+2
	Admin License	AL	20	A	+25.0%	+4
	Preliminary Protective Order	PP	16	A	+6.7%	+1
	Protective Order	PO	15	A	+25.0%	+3
	Bond Forfeiture	BF	5	▼	-54.5%	-6
	Show Cause	SC	5	A	-	+5
	Interrogatory	IN	3	A	+200.0%	+2
	Abstract	AJ	2	A	-	+2
	Petition-Restore Arms	PR	1	▼	-50.0%	-1
	Tenants Assertion	TA	0	▼	-100.0%	-1
	Total		778	A	28.6%	+173
Civil	Mental Commitment	MC	81	▼	-59.7%	-120
Commitment	Emergency Custody Order	EC	26	A	+18.2%	+4
	Temporary Detention Order	TD	24	▼	-42.9%	-18
	Medical Emergency Temporary Detention Order	MT	4	▼	-20.0%	-1
	Other	ОТ	3		_	+3
	Total		138	▼	-48.9%	-132
			2 427	*	6.00/	

Dispositions by Major Case Category**

GRAND TOTAL

Category	Summary	Change	% Change	Absolute Change
Felony	184	▼	+9.5%	+16
Garnishment	200	A	+35.1%	+52
General Civil	374	A	+31.2%	+89
Infraction/Civil Violation	1,151	▼	-14.9%	-201
Involuntary Civil Commitments	3	A	-	+3
Landlord /Tenant	37	▼	+2.8%	+1
Misdemeanor	717	▼	-13.4%	-111

3,137

-6.9%

-231

^{*} Compared to same time period as previous year

^{**} Case Type Categories are defined in the 2017 Virginia Judicial Workload Assessment

The data reported reflect the case management system. The case types reported may not necessitate judicial involvement.

CPSS - GCMS CASELOAD STATISTICS OF THE GENERAL January 2024 thru October 2024 Dispositions (Compared to January 2024 thru October 2024 Dispositions)			District: 27	Galax FIPS: 640
Other	440	A	-16.0%	-84
Protective Orders	31		+14.8%	+4

3,137

-6.9%

-231

CPSS - GCMS CASELOAD STATISTICS OF THE GENERAL DISTRICT COURTS

GRAND TOTAL

* Compared to same time period as previous year ** Case Type Categories are defined in the 2017 Virginia Judicial Workload Assessment The data reported reflect the case management system. The case types reported may not necessitate judicial involvement.

11/15/2024 10:50:59AM

January 2024 thru October 2024 Dispositions (Compared to January 2023 thru October 2023)

Giles District: 27 FIPS: 071

2024 Overall GRAND TOTAL		Distribution of Caseload	Distribution of Caseload		Change*		Percentage (%) of Caselo	Percentage (%) of Caseload	
5,168	-507 -8.9%	Criminal Traffic	456 4.011	9% 78%	10.1% ▲ -13.5% ▼	+42	Criminal Traffic	2023 7.3% 81.7%	2024 8.8% 77.6%
2024	1	Civil Commitments	659	13% 1%	10.4% A 44.8% A	+62 +13	Civil Civil Commitments	10.5% 0.5%	12.8% 0.8%
		GRAND TOTAL	5,168	100%	-8.9% ▼	-507	GRAND TOTAL	100%	100%

Dispositions by Division & Code

Division	Case Type Description	Code	Summary	Change	% Change	Absolute Change
Criminal	Misdemeanor	M	280	A	+12.9%	+32
Criminal	Felony	F	93	A	+31.0%	+22
	Show Cause	SC	41	▼	-16.3%	-8
	Capias	CA	21	▼	-16.0%	-4
	Civil Violation	CV	21	\leftrightarrow		-
	Total		456	A .	10.1%	+42
Traffic	Infraction	I	3,594	▼	-14.4%	-607
Harric	Misdemeanor	M	404	▼	-2.4%	-10
	Show Cause	SC	7	\leftrightarrow		-
	Felony	F	3	▼	-57.1%	-4
	Capias	CA	2	▼	-66.7%	-4
	Restricted Operators License	RL	1_		-	+1
	Total		4,011	▼	-13.5%	-624
Civil	Warrant in Debt	WD	341	A	+45.7%	+107
Civii	Garnishment	GA	156	A	+3.3%	+5
	Unlawful Detainer	UD	85	▼	-21.3%	-23
	Preliminary Protective Order	PP	21	▼	-38.2%	-13
	Other	OT	15	_	-25.0%	-5
	Protective Order	PO	11	▼	-31.3%	-5
	Admin License	AL	10	▼	-41.2%	-7
	Bond Forfeiture	BF	9	A	+80.0%	+4
	Abstract	AJ	6	A	+50.0%	+2
	Impoundment	IM	2	A	+100.0%	+1
	Overweight	OC	2	A	+100.0%	+1
	Detinue	DT	1	▼	-75.0%	-3
	Interrogatory	IN	0	▼	-100.0%	-1
	Petition-Restore Arms	PR	0	▼	-100.0%	-1
	Total		659		10.4%	+62
Civil	Temporary Detention Order	TD	33	A	+43.5%	+10
Commitments	Emergency Custody Order	EC	9		+50.0%	+3
	Total		42	A	44.8%	+13
	GRAND TOTAL		5,168	▼	-8.9%	-507

Dispositions by Major Case Category**

Category	Summary	Change	% Change	Absolute Change
Felony	96	▼	+23.1%	+18
Garnishment	156	▼	+2.6%	+4
General Civil	344	A	+43.9%	+105
Infraction/Civil Violation	3,617	_	-14.3%	-606
Landlord /Tenant	85	▼	-21.3%	-23
Misdemeanor	685	A	+3.5%	+23
Other	153	_	-6.1%	-10
Protective Orders	32	▼	-36.0%	-18
GRAND TOTAL	5,168	▼	-8.9%	-507

 $[\]ensuremath{^{*}}$ Compared to same time period as previous year

The data reported reflect the case management system. The case types reported may not necessitate judicial involvement.

^{**} Case Type Categories are defined in the 2017 Virginia Judicial Workload Assessment

GraysonDistrict: 27 FIPS: 077

January 2024 thru October 2024 Dispositions (Compared to January 2023 thru October 2023)

2024 Overall GRAND TOTAL		OTAL	Distribution of Caseload		Chang	e*	Percentage (%) of Caselo	Percentage (%) of Caseload		
	1 /1 2 2	-142 -9.0%	Criminal Traffic	363 551	25% 38%	-23.4% ▼ 0.5% ▲	-111 +3	Criminal Traffic	2023 30.0% 34.7%	2024 25.2% 38.3%
	2024		Civil	499	35%	-4.2% ▼	-22	Civil	33.0%	34.7%
	2023	Ψ	Civil Commitments	25	2%	-32.4% ▼	-12	Civil Commitments	2.3%	1.7%
			GRAND TOTAL	1,438	100%	-9.0% ▼	-142	GRAND TOTAL	100%	100%

Dispositions by Division & Code

Division	Case Type Description	Code	Summary	Change	% Change	Absolute Change
Criminal	Misdemeanor	M	196	▼	-21.9%	-55
Criminal	Felony	F	124	▼	-24.4%	-40
	Capias	CA	23	▼	-30.3%	-10
	Show Cause	SC	17	▼	-26.1%	-6
	Civil Violation	CV	3	\Leftrightarrow		-
	Total		363	▼	-23.4%	-111
Traffic	Infraction	I	401	A	+6.9%	+26
Hallic	Misdemeanor	M	146	▼	-10.4%	-17
	Felony	F	4	▼	-33.3%	-2
	Capias	CA	0	▼	-100.0%	-2
	Show Cause	SC	0	▼	-100.0%	-2
	Total		551	A	0.5%	+3
Civil	Warrant in Debt	WD	303	▼	-11.4%	-39
CIVII	Garnishment	GA	83	▼	-3.5%	-3
	Unlawful Detainer	UD	28	▼	-15.2%	-5
	Preliminary Protective Order	PP	23	A	+187.5%	+15
	Other	ОТ	19	A	+216.7%	+13
	Protective Order	PO	18	A	+260.0%	+13
	Bond Forfeiture	BF	7	\Leftrightarrow		-
	Detinue	DT	6	\Leftrightarrow		-
	Impoundment	IM	6	▼	-40.0%	-4
	Abstract	AJ	2	▼	-66.7%	-4
	Admin License	AL	2	▼	-71.4%	-5
	Restricted Operators License	RL	1	A	-	+1
	Show Cause	SC	1	\leftrightarrow		-
	Petition-Restore Arms	PR	0	▼	-100.0%	-3
	Tenants Assertion	TA	0	▼	-100.0%	-1
	Total		499	▼	-4.2%	-22
Civil	Temporary Detention Order	TD	14	▼	-33.3%	-7
Commitments	Emergency Custody Order	EC	8	▼	-33.3%	-4
——————————————————————————————————————	Mental Commitment	MC	3		-25.0%	-1
	Total		25	▼	-32.4%	-12

Summary	Change	% Change	Absolute Change
128	▼	-24.7%	-42
83	▼	-3.5%	-3
312	A	-11.1%	-39
404	A	+6.9%	+26
28	▼	-17.6%	-6
343	A	-17.1%	-71
99	▼	-26.1%	-35
41	A	+215.4%	+28
1,438	▼	-9.0%	-142
	128 83 312 404 28 343 99 41	128	128

^{*} Compared to same time period as previous year

^{**} Case Type Categories are defined in the 2017 Virginia Judicial Workload Assessment

The data reported reflect the case management system. The case types reported may not necessitate judicial involvement.

GraysonDistrict: 27 FIPS: 077

January 2024 thru October 2024 Dispositions (Compared to January 2023 thru October 2023)

MontgomeryDistrict: 27 FIPS: 121

January 2024 thru October 2024 Dispositions (Compared to January 2023 thru October 2023)

2024 Overall GRAND TOTAL Distribution of Caseload Change* Percentage (%) of Caseload 2023 17.6% 2024 +1,151 18% 10.2% 🔺 +319 Criminal 18.3% Criminal 3,439 18,837 6.5% 57% 56.7% 10,672 5.9% ▲ +590 57.0% Civil Civil 4,057 22% 6.7% ▲ +253 21.5% 21.5% **Civil Commitments** 4% 2023 669 -1.6% **▼** -11 **Civil Commitments** 3.8% 3.6% **GRAND TOTAL** 100% 18,837 6.5% ▲ +1,151 **GRAND TOTAL** 100% 100%

Dispositions by Division & Code

Division	Case Type Description	Code	Summary	Change	% Change	Absolute Change
Criminal	Misdemeanor	M	2,120	A	+14.8%	+273
Cililina	Felony	F	867	A	+9.9%	+78
	Capias	CA	232	A	+6.4%	+14
	Show Cause	SC	135	▼	-19.6%	-33
	Civil Violation	CV	85	▼	-13.3%	-13
	Total		3,439	A	10.2%	+319
Traffic	Infraction	I	8,961	A	+5.4%	+456
Hailic	Misdemeanor	M	1,623	A	+10.9%	+160
	Capias	CA	26	A	+52.9%	+9
	Felony	F	24	▼	-29.4%	-10
	Show Cause	SC	16	▼	-40.7%	-11
	Other	0	12	▼	-7.7%	-1
	Civil Violation	CV	5	\leftrightarrow		-
	Restricted Operators License	RL	5	▼	-72.2%	-13
	Total		10,672	A	5.9%	+590
Civil	Warrant in Debt	WD	1,424	A	+16.7%	+204
CIVII	Garnishment	GA	1,158	A	+7.6%	+82
	Unlawful Detainer	UD	629	▼	-17.1%	-130
	Admin License	AL	241	A	+36.2%	+64
	Other	ОТ	156	A	+2.0%	+3
	Preliminary Protective Order	PP	84	A	+3.7%	+3
	Bond Forfeiture	BF	75	A	+36.4%	+20
	Abstract	AJ	73	A	+69.8%	+30
	Protective Order	PO	62	▼	-8.8%	-6
	Interrogatory	IN	43	A	+26.5%	+9
	Impoundment	IM	42	A	+110.0%	+22
	Detinue	DT	31	▼	-53.7%	-36
	Show Cause	SC	28	A	+40.0%	+8
	Counter Claim	CC	4	A	+100.0%	+2
	Tenants Assertion	TA	4	▼	-73.3%	-11
	Capias	CA	2	A	+100.0%	+1
	Motion for Judgment	MJ	1	▼	-80.0%	-4
	Overweight	OC	0	▼	-100.0%	-1
	Petition-Restore Arms	PR	0	▼	-100.0%	-5
	Restricted Operators License	RL	0	▼	-100.0%	-1
	Third Party Claim	TH	0	▼	-100.0%	-1
	Total		4,057		6.7%	+253
Civil	Mental Commitment	MC	327	A	+19.3%	+53
Commitments	Temporary Detention Order	TD	178	▼	-22.3%	-51
	Emergency Custody Order	EC	81	▼	-16.5%	-16
	Other	OT	63	▼	-7.4%	-5
	Medical Emergency Temporary Detention Order	MT	20	A	+81.8%	+9
	Medical Emergency Custody Order	ME	0		-100.0%	-1
	Total		669	▼	-1.6%	-11
	GRAND TOTAL		18,837	A	6.5%	+1,151

 $[\]ensuremath{^{*}}$ Compared to same time period as previous year

^{**} Case Type Categories are defined in the 2017 Virginia Judicial Workload Assessment

The data reported reflect the case management system. The case types reported may not necessitate judicial involvement.

MontgomeryDistrict: 27 FIPS: 121

January 2024 thru October 2024 Dispositions (Compared to January 2023 thru October 2023)

Dispositions by Major Case Category**				
Category	Summary	Change	% Change	Absolute Change
Felony	891	▼	+8.3%	+68
Garnishment	1,201	A	+8.2%	+91
General Civil	1,472	▼	+12.6%	+165
Infraction/Civil Violation	9,063	▼	+5.1%	+441
Involuntary Civil Commitments	63	▼	-7.4%	-5
Landlord /Tenant	633	▼	-18.2%	-141
Misdemeanor	3,748	▼	+12.6%	+419
Other	1,620	A	+7.7%	+116
Protective Orders	146	▼	-2.0%	-3
GRAND TOTAL	18,837	A	6.5%	+1,151

^{*} Compared to same time period as previous year

^{**} Case Type Categories are defined in the 2017 Virginia Judicial Workload Assessment

January 2024 thru October 2024 Dispositions (Compared to January 2023 thru October 2023)

Pulaski
District: 27 FIPS: 155

2024 Overall GRAND TOTAL Distribution of Caseload Percentage (%) of Caseload Change* 2023 17.1% 2024 +1,228 16% 15.6% Criminal 14,151 Criminal 2,211 0.0% 🛦 9.5% 68% 9,632 12.9% ▲ +1,101 66.0% 68.1% Civil Civil 1,998 14% 7.4% ▲ +138 14.4% 14.1% **Civil Commitments** 2% 2023 310 -3.7% **▼** -12 **Civil Commitments** 2.5% 2.2% **GRAND TOTAL** 14,151 100% +1,228 9.5% ▲ **GRAND TOTAL** 100% 100%

Dispositions by Division & Code

Division	Case Type Description	Code	Summary	Change	% Change	Absolute Change
Criminal	Misdemeanor	M	1,445	A	+14.3%	+181
Criminal	Felony	F	423	▼	-15.1%	-75
	Capias	CA	162	▼	-17.3%	-34
	Show Cause	SC	152	▼	-29.6%	-64
	Civil Violation	CV	29	▼	-17.1%	-6
	Motion	MO	0		-100.0%	-1
	Total		2,211	A	0.0%	+1
Traffic	Infraction	I	8,313	A	+13.8%	+1,007
Harric	Misdemeanor	M	1,293	A	+8.7%	+104
	Felony	F	11	▼	-8.3%	-1
	Show Cause	SC	8	\leftrightarrow		-
	Capias	CA	4	▼	-55.6%	-5
	Other	0	2	A	-	+2
	Civil Violation	CV	1	A	-	+1
	Restricted Operators License	RL	0	▼	-100.0%	-7
	Total		9,632	A	12.9%	+1,101
Civil	Warrant in Debt	WD	871	A	+28.7%	+194
CIVII	Garnishment	GA	352	A	+2.3%	+8
	Unlawful Detainer	UD	345	A	+0.3%	+1
	Other	OT	132	_	-15.4%	-24
	Preliminary Protective Order	PP	74	▼	-10.8%	-9
	Detinue	DT	72	A	+38.5%	+20
	Protective Order	PO	59	▼	-7.8%	-5
	Bond Forfeiture	BF	33	▼	-34.0%	-17
	Admin License	AL	28	A	+12.0%	+3
	Interrogatory	IN	9	▼	-57.1%	-12
	Impoundment	IM	6	A	+100.0%	+3
	Motion for Judgment	MJ	5	A	-	+5
	Show Cause	SC	5	▼	-82.8%	-24
	Abstract	AJ	4	A	+100.0%	+2
	Petition-Restore Arms	PR	3	▼	-25.0%	-1
	Capias	CA	0		-100.0%	-3
	Overweight	OC	0	▼	-100.0%	-1
	Tenants Assertion	TA	0	▼	-100.0%	-2
	Total		1,998	A	7.4%	+138
Civil	Temporary Detention Order	TD	134	A	+27.6%	+29
Commitments	Emergency Custody Order	EC	85	▼	-2.3%	-2
	Mental Commitment	MC	77	▼	-32.5%	-37
	Other	ОТ	9	▼	-30.8%	-4
	Medical Emergency Temporary Detention Order	MT	5	A	+150.0%	+3
	Medical Emergency Custody Order	ME	0	▼	-100.0%	-1
	Total		310	•	-3.7%	-12
	GRAND TOTAL		14,151	A	9.5%	+1,228

The data reported reflect the case management system. The case types reported may not necessitate judicial involvement.

^{*} Compared to same time period as previous year

^{**} Case Type Categories are defined in the 2017 Virginia Judicial Workload Assessment

January 2024 thru October 2024 Dispositions (Compared to January 2023 thru October 2023)

Pulaski
District: 27 FIPS: 155


Dispositions by Major Case Category**				
Category	Summary	Change	% Change	Absolute Change
Felony	434	▼	-14.9%	-76
Garnishment	361	▼	-1.1%	-4
General Civil	963	A	+30.1%	+223
Infraction/Civil Violation	8,345	A	+13.7%	+1,003
Involuntary Civil Commitments	9	▼	-30.8%	-4
Landlord /Tenant	345	▼	-0.3%	-1
Misdemeanor	2,738	▼	+11.3%	+278
Other	823	▼	-17.7%	-177
Protective Orders	133	▼	-9.5%	-14
GRAND TOTAL	14.151	A	9.5%	+1.228

^{*} Compared to same time period as previous year

Radford

January 2024 thru October 2024 Dispositions (Compared to January 2023 thru October 2023)

District: 27 FIPS: 750



Dispositions by Division & Code

Case Type Description	Code	Summary	Change	% Change	Absolute Change
Misdemeanor	M	533	A	+2.9%	+15
Felony	F			-18.8%	-13
Show Cause	SC		▼	-43.3%	-39
Civil Violation	CV		A	+3.6%	+1
Capias	CA			+170.0%	+17
Restricted Operators License	RL			-100.0%	-1
Total		696	▼	-2.8%	-20
Infraction	I	1.423	A	+26.6%	+299
Misdemeanor	M			+6.9%	+19
Other	0			-	+9
Show Cause	SC	7	A	+250.0%	+5
Capias	CA	4	A	-	+4
Civil Violation	CV	1	▼	-50.0%	-1
Felony	F	0	▼	-100.0%	-1
Restricted Operators License	RL	0		-100.0%	-8
Total		1,737	A	23.1%	+326
Warrant in Debt	WD	308	A	+33.3%	+77
Unlawful Detainer	UD				-15
Garnishment	GA				-13
	OT				+3
	AL				-25
	PP			-11.1%	-4
	PO				-
		5	A	+150.0%	+3
		4	A	-	+4
		4	▼		-1
		3	A	+50.0%	+1
		1	_	-	+1
		1			-
	AJ				-1
					+30
Temporary Detention Order	TD				+52
	EC			+136.4%	+30
	MC			-	+52
	OT				-1
Total		206	A	182.2%	+133
GRAND TOTAL		3,451	A	15.7%	+469
	Misdemeanor Felony Show Cause Civil Violation Capias Restricted Operators License Total Infraction Misdemeanor Other Show Cause Capias Civil Violation Felony Restricted Operators License Total Warrant in Debt Unlawful Detainer Garnishment Other Admin License Preliminary Protective Order Protective Order Bond Forfeiture Capias Show Cause Interrogatory Detinue Tenants Assertion Abstract Total Temporary Detention Order Emergency Custody Order Mental Commitment Other Total	Misdemeanor Felony Felony Felony Show Cause Civil Violation CApias Restricted Operators License RL Total Infraction Misdemeanor Other Other Show Cause Capias CA Civil Violation CV Felony Restricted Operators License RL Total Warrant in Debt Unlawful Detainer Garnishment Other Other Admin License Preliminary Protective Order Protective Order Bond Forfeiture Capias Show Cause CA Show Cause Capias CA Civil Violation CV Felony Felony Felony Felony Felony Festricted Operators License RL Total Warrant in Debt Unlawful Detainer UD Garnishment GA Other Admin License AL Preliminary Protective Order PP Protective Order Bond Forfeiture Capias CA Show Cause Interrogatory IN Detinue DT Tenants Assertion TA Abstract AJ Total Temporary Detention Order Emergency Custody Order Mental Commitment MC Other Total	Misdemeanor M 533 Felony F 56 Show Cause SC 51 Civil Violation CV 29 Capias CA 27 Restricted Operators License RL 0 Infraction I 1,423 Misdemeanor M 293 Other O 9 Show Cause SC 7 Capias CA 4 Civil Violation CV 1 Felony F 0 Restricted Operators License RL 0 Total 1,737 Warrant in Debt WD 308 Unlawful Detainer UD 222 Garnishment GA 128 Other OT 43 Admin License AL 32 Preliminary Protective Order PP 32 Protective Order PP 32 Bond Forfeiture BF 5	Misdemeanor	Misdemeanor

Category	Summary	Change	% Change	Absolute Change
Felony	56	▼	-20.0%	-14
Garnishment	131	A	-8.4%	-12
General Civil	311	A	+34.1%	+79
Infraction/Civil Violation	1,462	A	+26.7%	+308
Involuntary Civil Commitments	0	▼	-100.0%	-1
Landlord /Tenant	223	▼	-6.3%	-15

 $[\]ensuremath{^{*}}$ Compared to same time period as previous year

^{**} Case Type Categories are defined in the 2017 Virginia Judicial Workload Assessment

The data reported reflect the case management system. The case types reported may not necessitate judicial involvement.

CPSS - GCMS CASELOAD STATISTICS OF THE GENERAL DISTRICT COURTS
January 2024 thru October 2024 Dispositions (Compared to January 2023 thru October 2023)

Radford
District: 27 FIPS: 750

Misdemeanor	826	V	+3.1%	+25
Other	381	•	+37.1%	+103
Protective Orders	61	▼	-6.2%	-4
GRAND TOTAL	3,451	A	15.7%	+469

January 2024 thru October 2024 Dispositions (Compared to January 2023 thru October 2023)

Wythe District: 27 FIPS: 197

2024 Overall GRAND TOTAL Distribution of Caseload Percentage (%) of Caseload Change* 2024 2023 10.1% 13% 28.5% ▲ +397 Criminal 13.0% Criminal 1,789 13,793 -0.4% 73% -731 73.2% 10,098 -6.8% **▼** 78.2% Civil Civil 1,678 12% 15.6% ▲ +226 10.5% 12.2% **Civil Commitments** 2% 30.3% ▲ +53 **Civil Commitments** 1.3% 2023 228 <u>1.7%</u> **GRAND TOTAL** 13,793 100% -0.4% **T** -55 **GRAND TOTAL** 100% 100%

Dispositions by Division & Code

Division	Case Type Description	Code	Summary	Change	% Change	Absolute Change
Criminal	Misdemeanor	M	1,218	A	+45.9%	+383
Criminai	Felony	F	335	A	+2.8%	+9
	Capias	CA	145	A	+9.8%	+13
	Show Cause	SC	61	A	+8.9%	+5
	Civil Violation	CV	29	▼	-31.0%	-13
	Restricted Operators License	RL	1	\leftrightarrow		_
	Total		1,789	A	28.5%	+397
Traffic	Infraction	I	8,287	▼	-10.7%	-994
Hailic	Misdemeanor	M	1,720	A	+16.8%	+248
	Capias	CA	29	A	+20.8%	+5
	Civil Violation	CV	22	A	+46.7%	+7
	Felony	F	21	A	+31.3%	+5
	Show Cause	SC	17	▼	-15.0%	-3
	Restricted Operators License	RL	2	A	+100.0%	+1
	Total		10,098	▼	-6.8%	-731
Civil	Warrant in Debt	WD	844	A	+47.8%	+273
CIVII	Garnishment	GA	422	A	+5.8%	+23
	Unlawful Detainer	UD	106	▼	-31.2%	-48
	Other	OT	95	▼	-6.9%	-7
	Preliminary Protective Order	PP	45	▼	-8.2%	-4
	Protective Order	PO	43	▼	-8.5%	-4
	Admin License	AL	34	A	+17.2%	+5
	Detinue	DT	33	▼	-8.3%	-3
	Bond Forfeiture	BF	23	▼	-25.8%	-8
	Abstract	AJ	13	A	+160.0%	+8
	Show Cause	SC	8	\leftrightarrow		-
	Interrogatory	IN	3	▼	-25.0%	-1
	Petition-Restore Arms	PR	3	▼	-50.0%	-3
	Tenants Assertion	TA	3	A	+50.0%	+1
	Motion for Judgment	MJ	2	▼	-50.0%	-2
	Cross Claim	CR	1	A	-	+1
	Counter Claim	CC	0	▼	-100.0%	-1
	Impoundment	IM	0	▼	-100.0%	-4
	Total		1,678	A	15.6%	+226
Civil	Temporary Detention Order	TD	115	A	+13.9%	+14
Commitments	Emergency Custody Order	EC	113		+52.7%	+39
	Total		228	A	30.3%	+53
	GRAND TOTAL		13,793	▼	-0.4%	-55

Category	Summary	Change	% Change	Absolute Change
Felony	356	A	+4.1%	+14
Garnishment	425	▼	+5.5%	+22
General Civil	883	▼	+42.0%	+261
Infraction/Civil Violation	8,338	A	-10.7%	-1,000
Landlord /Tenant	109	A	-30.1%	-47
Misdemeanor	2,941	A	+27.4%	+632

^{*} Compared to same time period as previous year

^{**} Case Type Categories are defined in the 2017 Virginia Judicial Workload Assessment

The data reported reflect the case management system. The case types reported may not necessitate judicial involvement.

January 2024 thru October 2024 Dispositions (Compared to January 2023 thru October 2023)


WytheDistrict: 27 FIPS: 197

GRAND TOTAL	13,793	▼	-0.4%	-55
Protective Orders	88	▼	-8.3%	-8
Other	653	A	+12.2%	+71

January 2024 thru October 2024 Dispositions (Compared to January 2023 thru October 2023)

District: 28 FIPS: 520

Bristol



Dispositions by Division & Code

Criminal Felony Msidemeanor Felony Msidemeanor Felony F some Sass A sign A	Division	Case Type Description	Code	Summary	Change	% Change	Absolute Change
Felony	Cuincinal	Misdemeanor	M				+123
Capias	Criminai						+89
Civil Violation			CA		A		+37
Show Cause SC 26 V -27,8% -11 Traffic Infraction 1 4,498 V -5.5% -26 Misdemeanor M 1,116 A +26.2% +23 Capias CA 36 A +200.0% -12 Civil Violation CV 36 A +800.0% +3 Felony F 22 A +15.8% +3 Show Cause SC 4 A +33.3% +1 Total S,712 V -0.1% -7 Civil Warrant in Debt WD 496 A +43.8% +15 Unlawful Detainer UD 241 V -31.3% -11 Garnishment GA 22.99 A +12.8% +2 Other OT 84 V -21.5% -22 Preliminary Protective Order PP 71 A +12.7% +4 Protective Order PP 71 A +12.7% +4 Protective Order PP 71 A +12.7% +4 Bond Forfeiture BF 37 V -51.9% -4 Show Cause SC 18 A +80.0% +4 Show Cause SC 18 A +80.0% +4 Detinue DT 13 V -23.5% -4 Abstract AJ 6 A +200.0% +4 Impoundment IM 4 V -66.7% -6 Tenants Assertion CC 0 V -100.0% -2 Interrogatory IN 0 V -100.0% -2 Civil Mental Commitment MC 340 V -5.0% -18 Temporary Detention Order TD 23 V -60.3% -35 Emergency Custody Order EC 17 V -26.1% -66.7% -66.7% Civil Temporary Detention Order EC 17 V -26.1% -66.7% Civil Temporary Detention Order EC 17 V -26.1% -66.7% Civil Temporary Detention Order EC 17 V -26.1% -66.7% Civil Temporary Detention Order EC 17 V -26.1% -66.7% Civil Temporary Detention Order EC 17 V -26.1% -66.7% Civil Temporary Detention Order EC 17 V -26.1% -66.7% Civil Temporary Detention Order EC 17 V -26.1% -66.7% Civil Temporary Detention Order EC 17 V -26.1% -66.7% Civil Temporary Detention Order EC 17 V -26.1% -66.7% Civil Temporary Detention Order EC 17			CV		▼		-2
Traffic		· ·	SC		▼		-10
Misdemeanor Capias CA A B CA B C		Total			A		+237
Civil Civil Capias CA 36 V -25.0% -126 Capias CA 36 V -25.0% -126 Capias Civil Violation CV 36 A +800.0% +326 Civil Violation CV 36 A +800.0% +326 Civil Violation Felony F 22 A +15.8% +26 Civil Civil Capias	Traffic	Infraction	I	4,498	▼		-263
Civil Violation CV 36	Hailic	Misdemeanor	M		A	+26.2%	+232
Felony			CA	36	▼	-25.0%	-12
Show Cause SC 4 A +33.3% +1		Civil Violation	CV	36	A	+800.0%	+32
Show Cause SC 4		Felony	F	22	A	+15.8%	+3
Civil Warrant in Debt WD 496 ▲ +43.8% +15° Garnishment GA 229 ▲ +12.8% +26° Other OT 84 ▼ -21.5% -22° Preliminary Protective Order PP 71 ▲ +12.7% +8° Protective Order PP 71 ▲ +12.7% +8° Preliminary Protective Order PP 71 ▲ +12.7% +8° Admin License AL 38 ▲ +5.6% +2° Admin License AL 38 ▲ +5.6% +2° Show Cause SC 18 ▲ +80.0% +8° Show Cause SC 18 ▲		Show Cause	SC			+33.3%	+1
Unlawful Detainer		Total		5,712	▼	-0.1%	-7
Claimin Detailler Claimin Detail Detail D	Civil				A		+151
Other OT 84 ▼ -21.5% -23 Preliminary Protective Order PP 71 ▲ +12.7% +8 Protective Order PO 62 ▲ +88.8% +5 Admin License AL 38 ▲ +5.6% +2 Admin License AL 38 ▲ +5.6% +2 Bond Forfeiture BF 37 ▼ -51.9% -4 Show Cause SC 18 ▲ +80.0% +8 Detinue DT 13 ▼ -23.5% -4 Abstract AJ 6 ▲ +200.0% +4 Impoundment IM 4 ▼ -66.7% -6 Tenants Assertion TA 2 ▲ +2 Overweight OC 1 ▼ -75.0% -3 Restricted Operators License RL 1 Φ -100.0% -2 Restricted Operators License RL 1 Φ -100.0% -2 Interrogatory IN 0	C.V		UD		▼		-110
Preliminary Protective Order					A		+26
Protective Order			OT		▼		-23
Admin License AL 38					A		+8
Bond Forfeiture					A		
Show Cause					A		+2
Detinue					▼		-40
Abstract AJ 6					A		+8
Impoundment					· .		-4
Tenants Assertion				6	A		+4
Overweight OC 1 ▼ -75.0% -3 Restricted Operators License RL 1 ⊕ -100.0% -2 Counter Claim CC 0 ▼ -100.0% -2 Interrogatory IN 0 ▼ -100.0% -2 Total 1,303 ▲ 1.2% +15 Civil Mental Commitment MC 340 ▼ -5.0% -18 Temporary Detention Order TD 23 ▼ -60.3% -35 Emergency Custody Order EC 17 ▼ -26.1% -6 Other OT 1 ▼ -66.7% -2 Total 381 ▼ -13.8% -61			IM	4	▼	-66.7%	-8
Restricted Operators License				2	A	-	+2
Counter Claim				1	▼	-75.0%	-3
Interrogatory IN 0 V -100.0% -20				1	\leftrightarrow		-
Civil Commitments Mental Commitment MC 340 ▼ -5.0% -18 Commitments Temporary Detention Order Emergency Custody Order Other TD 23 ▼ -60.3% -35 Emergency Custody Order Other EC 17 ▼ -26.1% -6 Other OT 1 ▼ -66.7% -2 Total 381 ▼ -13.8% -61		Counter Claim	CC	0			-1
Civil Commitments Mental Commitment MC 340 V -5.0% -18 Commitments Temporary Detention Order TD 23 V -60.3% -35 Emergency Custody Order EC 17 V -26.1% -6 Other OT 1 V -66.7% -2 Total 381 V -13.8% -61			IN				-2
Temporary Detention Order Emergency Custody Order Other TD 23 V -60.3% -35 Other 60 17 V -26.1% -60.7%							+15
Emergency Custody Order EC 17 V -26.1% -6 Other OT 1 V -66.7% -2 Total 381 V -13.8% -61	Civil						-18
Other OT 1 ▼ -66.7% -2 Total 381 ▼ -13.8% -61					•		
Total 381 ▼ -13.8% -61		Emergency Custody Order		17			-6
			OT	1			-2
GRAND TOTAL 9,425 ▲ 2.0% +184		Total		381		-13.8%	-61
		GRAND TOTAL		9,425		2.0%	+184

Category	Summary	Change	% Change	Absolute Change
Felony	610	A	+17.8%	+92
Garnishment	229	▼	+11.7%	+24
General Civil	512	A	+40.3%	+147
Infraction/Civil Violation	4,571	_	-4.9%	-236
Involuntary Civil Commitments	1	▼	-66.7%	-2
Landlord /Tenant	243	A	-30.8%	-108

^{*} Compared to same time period as previous year

^{**} Case Type Categories are defined in the 2017 Virginia Judicial Workload Assessment

The data reported reflect the case management system. The case types reported may not necessitate judicial involvement.

January 2024 thru October 2024 Dispositions (Compared to January 2023 thru October 2023)

BristolDistrict: 28 FIPS: 520

GRAND TOTAL	9,425	A	2.0%	+184
Protective Orders	133	A	+10.8%	+13
Other	930	▼	-9.8%	-101
Misdemeanor	2,196	A	+19.3%	+355

January 2024 thru October 2024 Dispositions (Compared to January 2023 thru October 2023)

Smyth District: 28 FIPS: 173

2024 Overall GRAND TOTAL Distribution of Caseload Change* Percentage (%) of Caseload 2023 7.4% 2024 +3,270 8% 30.8% ▲ 8.0% Criminal 1,554 +366 Criminal 19,331 20.4% 78% 15,106 20.8% +2,602 77.9% 78.1% Civil Civil 1,653 9% 24.5% +325 8.3% 8.6% **Civil Commitments** 5% 1,018 -2.2% **T** -23 **Civil Commitments** 6.5% 5.3% 2023 +3,270 **GRAND TOTAL** 100% 19,331 20.4% **GRAND TOTAL** 100% 100%

Dispositions by Division & Code

Division	Case Type Description	Code	Summary	Change	% Change	Absolute Change
Criminal	Misdemeanor	M	894	A	+18.4%	+139
Criminal	Felony	F	375	A	+68.9%	+153
	Capias	CA	204	A	+32.5%	+50
	Show Cause	SC	54	A	+35.0%	+14
	Civil Violation	CV	27	A	+58.8%	+10
	Total		1,554	A	30.8%	+366
Traffic	Infraction	I	10,965	A	+11.3%	+1,116
Traffic	Misdemeanor	M	3,947	A	+58.0%	+1,449
	Capias	CA	120	A	+15.4%	+16
	Show Cause	SC	52	A	+23.8%	+10
	Felony	F	12	A	+50.0%	+4
	Civil Violation	CV	10	A	+233.3%	+7
	Total	-	15,106	A	20.8%	+2,602
Civil	Warrant in Debt	WD	688	A	+47.3%	+221
CIVII	Garnishment	GA	489	A	+14.0%	+60
	Other	OT	147	A	+41.3%	+43
	Unlawful Detainer	UD	132	▼	-25.8%	-46
	Protective Order	PO	68	A	+78.9%	+30
	Preliminary Protective Order	PP	64	A	+20.8%	+11
	Admin License	AL	17	A	+70.0%	+7
	Detinue	DT	16	▼	-11.1%	-2
	Show Cause	SC	8	A	+300.0%	+6
	Bond Forfeiture	BF	7	A	-	+7
	Abstract	AJ	6	▼	-40.0%	-4
	Impoundment	IM	3	▼	-66.7%	-6
	Overweight	OC	2	\leftrightarrow		-
	Restricted Operators License	RL	2	A	+100.0%	+1
	Tenants Assertion	TA	2	A	+100.0%	+1
	Interrogatory	IN	1	\Leftrightarrow		-
	Petition-Restore Arms	PR	1	▼	-75.0%	-3
	Motion for Judgment	MJ	0	▼	-100.0%	-1
	Total	_	1,653	A	24.5%	+325
Civil	Mental Commitment	MC	824	A	+2.2%	+18
Commitments	Temporary Detention Order	TD	68	▼	-26.9%	-25
Commitments	Emergency Custody Order	EC	66	A	+15.8%	+9
	Other	ОТ	58	▼	-30.1%	-25
	Medical Emergency Temporary Detention Order	MT	2	A	+100.0%	+1
	Petition	PT	0	▼	-100.0%	-1
	Total		1,018	▼	-2.2%	-23
	GRAND TOTAL		19,331	A	20.4%	+3,270

Dispositions by Major Case Category**

Category	Summary	Change	% Change	Absolute Change
Felony	387	A	+68.3%	+157
Garnishment	490	A	+14.0%	+60
General Civil	708	▼	+43.6%	+215
Infraction/Civil Violation	11,004	A	+11.5%	+1,133

^{*} Compared to same time period as previous year The data reported reflect the case management system. The case types reported may not necessitate judicial involvement.

^{**} Case Type Categories are defined in the 2017 Virginia Judicial Workload Assessment

uary 2024 thru October 2024 Dispositions (Compared to January 2023 thru October 2023)					
		District. 20	FIPS: 173		
58	•	-31.0%	-26		
134	A	-25.1%	-45		
4,843	A	+48.8%	+1,589		
1,575	A	+10.2%	+146		
132	A	+45.1%	+41		
	58 134 4,843 1,575	58 ▼ 134 ▲ 4,843 ▲ 1,575 ▲	58		

GRAND TOTAL

19,331

20.4%

Washington District: 28 FIPS: 191

January 2024 thru October 2024 Dispositions (Compared to January 2023 thru October 2023)

2024 Overall GRAN	ND TOTAL	Distribution of Caseloa	d		Chanc	ge*	Percentage (%) of Caselo	oad	
	-1,800							<u>2023</u>	<u>2024</u>
16,855	-9.6%	Criminal	2,222	13%	6.2% ▲	+129	Criminal	11.2%	13.2%
	-9.0%	Traffic	12,385	73%	-13.8% ▼	-1,981	Traffic	77.0%	73.5%
2024	l ,	Civil	2,102	12%	10.4% ▲	+198	Civil	10.2%	12.5%
2023	• V	Civil Commitments	146	1%	-50.0% T	-146	Civil Commitments	1.6%	0.9%
		GRAND TOTAL	16,855	100%	-9.6% ▼	-1,800	GRAND TOTAL	100%	100%

Dispositions by Division & Code

Criminal Criminal Code Summary Change Schange Absol	te Change
Felony	
Capias	+103
Show Cause	+97
Civil Violation	-53
Traffic	-20
Infraction	+2
Misdemeanor Felony F 32	+129
Felony	-1,625
Capias SC 13	-382
Show Cause Civil Violation CV O V -100.0%	+6
Civil Violation	+18
Restricted Operators License	+7
Total 12,385 ▼	-4
Civil Warrant in Debt Garnishment GA 587 V -1.3%	-1
Garnishment Unlawful Detainer UD	-1,981
Unlawful Detainer	+323
Other OT 154 ▲ -9.4% Preliminary Protective Order PP 72 ▼ -14.3% Protective Order PO 59 ▼ -24.4% Admin License AL 29 ▲ +16.0% Detinue DT 27 ▲ +68.8% Impoundment IM 23 ▲ +91.7% Abstract AJ 11 ▼ -59.3% Bond Forfeiture BF 3 ▼ -50.0% Show Cause SC 3 Φ Interrogatory IN 2 ▼ -33.3% Overweight OC 2 ▼ -33.3% Petition-Restore Arms PR 2 Φ Capias CA 1 ▲ - Restricted Operators License RL 1 Φ	-8
Preliminary Protective Order PP 72 ▼ -14.3% Protective Order PO 59 ▼ -24.4% Admin License AL 29 ▲ +16.0% Detinue DT 27 ▲ +68.8% Impoundment IM 23 ▲ +91.7% Abstract AJ 11 ▼ -59.3% Bond Forfeiture BF 3 ▼ -50.0% Show Cause SC 3 Φ Interrogatory IN 2 ▼ -50.0% Overweight OC 2 ▼ -33.3% Petition-Restore Arms PR 2 Φ Capias CA 1 A - Restricted Operators License RL 1 Φ	-72
Protective Order PO 59 ▼ -24.4% Admin License AL 29 ▲ +16.0% Detinue DT 27 ▲ +68.8% Impoundment IM 23 ▲ +91.7% Abstract AJ 11 ▼ -59.3% Bond Forfeiture BF 3 ▼ -50.0% Show Cause SC 3 Φ Interrogatory IN 2 ▼ -50.0% Overweight OC 2 ▼ -33.3% Petition-Restore Arms PR 2 Φ Capias CA 1 ▲ - Restricted Operators License RL 1 Φ	-16
Admin License AL 29 ▲ +16.0% Detinue DT 27 ▲ +68.8% Impoundment IM 23 ▲ +91.7% Abstract AJ 11 ▼ -59.3% Bond Forfeiture BF 3 ▼ -50.0% Show Cause SC 3 ⊕ Interrogatory IN 2 ▼ -50.0% Overweight OC 2 ▼ -33.3% Petition-Restore Arms PR 2 ⊕ Capias CA 1 ▲ - Restricted Operators License RL 1 ⊕	-12
Detinue DT 27 ▲ +68.8% Impoundment IM 23 ▲ +91.7% Abstract AJ 11 ▼ -59.3% Bond Forfeiture BF 3 ▼ -50.0% Show Cause SC 3 → Interrogatory IN 2 ▼ -50.0% Overweight OC 2 ▼ -33.3% Petition-Restore Arms PR 2 → Capias CA 1 ▲ - Restricted Operators License RL 1 →	-19
Impoundment IM 23 ▲ +91.7% Abstract AJ 11 ▼ -59.3% Bond Forfeiture BF 3 ▼ -50.0% Show Cause SC 3 → Interrogatory IN 2 ▼ -50.0% Overweight OC 2 ▼ -33.3% Petition-Restore Arms PR 2 → Capias CA 1 ▲ - Restricted Operators License RL 1 →	+4
Abstract AJ 11 ▼ -59.3% Bond Forfeiture BF 3 ▼ -50.0% Show Cause SC 3 → Interrogatory IN 2 ▼ -50.0% Overweight OC 2 ▼ -33.3% Petition-Restore Arms PR 2 → Capias CA 1 ▲ - Restricted Operators License RL 1 →	+11
Bond Forfeiture BF 3 ▼ -50.0% Show Cause SC 3 → Interrogatory IN 2 ▼ -50.0% Overweight OC 2 ▼ -33.3% Petition-Restore Arms PR 2 → Capias CA 1 ▲ - Restricted Operators License RL 1 →	+11
Show Cause SC 3 → Interrogatory IN 2 ▼ -50.0% Overweight OC 2 ▼ -33.3% Petition-Restore Arms PR 2 → Capias CA 1 ▲ - Restricted Operators License RL 1 →	-16
Interrogatory IN 2 ▼ -50.0% Overweight OC 2 ▼ -33.3% Petition-Restore Arms PR 2 → Capias CA 1 ▲ - Restricted Operators License RL 1 →	-3
Overweight OC 2 ▼ -33.3% Petition-Restore Arms PR 2 → Capias CA 1 ▲ - Restricted Operators License RL 1 →	-
Petition-Restore Arms PR 2 ↔ Capias CA 1 ▲ - Restricted Operators License RL 1 ↔	-2
Capias CA 1	-1
Restricted Operators License RL 1	-
	+1
Tenants Assertion TA 1 ▼ -66.7%	-
	-2
Motion for Judgment MJ 0 ▼ -100.0%	-1
Total 2,102 ▲ 10.4%	+198
Civil Temporary Detention Order TD 76 ▼ -49.3%	-74
Commitments Emergency Custody Order EC 70 ▼ -49.6%	-69
Medical Emergency Temporary Detention Order MT 0 -100.0%	-3
Total 146 ▼ -50.0%	-146
GRAND TOTAL 16,855 ▼ -9.6%	-1,800

Dispositions by Major Case Category**

Category	Summary	Change	% Change	Absolute Change
Felony	736	A	+16.3%	+103
Garnishment	589	▼	-1.7%	-10
General Civil	1,002	A	+50.0%	+334
Infraction/Civil Violation	10,989	▼	-12.9%	-1,628
Landlord /Tenant	159	▼	-31.8%	-74

^{*} Compared to same time period as previous year

^{**} Case Type Categories are defined in the 2017 Virginia Judicial Workload Assessment

The data reported reflect the case management system. The case types reported may not necessitate judicial involvement.

CPSS - GCMS CASELOAD STATISTICS OF THE GENERAL DISTRICT COURTS	
January 2024 thru October 2024 Dispositions (Compared to January 2023 thru October 2023))

Wasl	hington
District: 28	FIPS: 191

Source: SCV-SQL-Information


Misdemeanor	2,516	▼	-10.0%	-280
Other	733	A	-22.6%	-214
Protective Orders	131	▼	-19.1%	-31
GRAND TOTAL	16,855	▼	-9.6%	-1,800

* Compared to same time period as previous year ** Case Type Categories are defined in the 2017 Virginia Judicial Workload Assessment The data reported reflect the case management system. The case types reported may not necessitate judicial involvement.

Buchanan

January 2024 thru October 2024 Dispositions (Compared to January 2023 thru October 2023)

District: 29 FIPS: 027



Dispositions by Division & Code

Division	Case Type Description	Code	Summary	Change	% Change	Absolute Change
Criminal	Misdemeanor	M	490	▼	-2.2%	-11
Criminal	Show Cause	SC	182	A	+250.0%	+130
	Felony	F	164	▼	-24.1%	-52
	Capias	CA	119	A	+2.6%	+3
	Civil Violation	CV	22	▼	-12.0%	-3
	Total		977	A	7.4%	+67
Traffic	Infraction	I	1,713	▼	-0.8%	-14
Haine	Show Cause	SC	562	A	+714.5%	+493
	Misdemeanor	M	347	▼	-3.9%	-14
	Capias	CA	84	A	+64.7%	+33
	Felony	F	6	▼	-25.0%	-2
	Civil Violation	CV	1	A	-	+1
	Restricted Operators License	RL	0	▼	-100.0%	-1
	Total		2,713	A	22.4%	+496
Civil	Warrant in Debt	WD	654	A	+12.4%	+72
CIVII	Garnishment	GA	209	▼	-5.9%	-13
	Other	OT	80	A	+11.1%	+8
	Preliminary Protective Order	PP	40	A	+2.6%	+1
	Protective Order	PO	28	▼	-20.0%	-7
	Unlawful Detainer	UD	21	▼	-8.7%	-2
	Bond Forfeiture	BF	17	▼	-43.3%	-13
	Detinue	DT	13	A	+85.7%	+6
	Impoundment	IM	13	A	+30.0%	+3
	Abstract	AJ	7	▼	-12.5%	-1
	Admin License	AL	6	▼	-57.1%	-8
	Overweight	OC	4	A	+33.3%	+1
	Motion for Judgment	MJ	3	A	-	+3
	Show Cause	SC	2	▼	-77.8%	-7
	Tenants Assertion	TA	1		-	+1
	Total		1,098	<u> </u>	4.2%	+44
Civil	Temporary Detention Order	TD	14	▼	-57.6%	-19
Commitments	Emergency Custody Order	EC	9	▼	-59.1%	-13
	Total		23	▼	-58.2%	-32
	GRAND TOTAL		4,811	A	13.6%	+575

Category	Summary	Change	% Change	Absolute Change
Felony	170	▼	-24.1%	-54
Garnishment	209	▼	-5.9%	-13
General Civil	677	A	+14.2%	+84
Infraction/Civil Violation	1,740	_	-0.9%	-15
Landlord /Tenant	22	A	-4.3%	-1
Misdemeanor	837	▼	-3.0%	-26
Other	1,088	A	+125.7%	+606
Protective Orders	68	▼	-8.1%	-6

 $[\]ensuremath{^{*}}$ Compared to same time period as previous year

^{**} Case Type Categories are defined in the 2017 Virginia Judicial Workload Assessment

The data reported reflect the case management system. The case types reported may not necessitate judicial involvement.

January 2024 thru October 2024 Dispositions (Compared to January 2023 thru October 2023)

Buchanan

District: 29 FIPS: 027

GRAND TOTAL 4,811 △ 13.6% +575

The data reported reflect the case management system. The case types reported may not necessitate judicial involvement.

11/15/2024 10:50:59AM Source: SCV-SQL-Information

Dickenson

FIPS: 051

District: 29

January 2024 thru October 2024 Dispositions (Compared to January 2023 thru October 2023)

2024 Overall GRAND TOTAL Distribution of Caseload Percentage (%) of Caseload Change* 2024 32.3% 2023 24.0% 32% Criminal +62 Criminal 629 10.9% 🔺 -17.6% 32% -506 627 -44.7% **T** 48.0% 32.2% Civil Civil 544 28% 6.9% ▲ +35 21.5% 27.9% 2024 ▮ **Civil Commitments** 8% -3.9% **T** 2023 147 -6 **Civil Commitments** 6.5% 7.6% **GRAND TOTAL** 1,947 100% -17.6% **▼** -415 **GRAND TOTAL** 100% 100%

Dispositions by Division & Code

Division	Case Type Description	Code	Summary	Change	% Change	Absolute Change
Criminal	Misdemeanor	M	331	▼	-1.2%	-4
Criminal	Felony	F	191	A	+28.2%	+42
	Capias	CA	82	A	+34.4%	+21
	Show Cause	SC	18	A	+50.0%	+6
	Civil Violation	CV	5	▼	-44.4%	-4
	Restricted Operators License	RL	2	A	+100.0%	+1
	Total		629	A	10.9%	+62
Traffic	Infraction	I	487	▼	-46.7%	-427
Traine	Misdemeanor	M	122	▼	-36.5%	-70
	Capias	CA	17	▼	-22.7%	-5
	Felony	F	1	▼	-66.7%	-2
	Show Cause	SC	0	▼	-100.0%	-2
	Total		627	▼	-44.7%	-506
Civil	Warrant in Debt	WD	245	A	+19.5%	+40
CIVII	Garnishment	GA	145	A	+54.3%	+51
	Other	ОТ	37	▼	-38.3%	-23
	Show Cause	SC	37	A	+164.3%	+23
	Unlawful Detainer	UD	24	▼	-20.0%	-6
	Protective Order	PO	17	▼	-45.2%	-14
	Impoundment	IM	14	▼	-60.0%	-21
	Preliminary Protective Order	PP	13	▼	-27.8%	-5
	Detinue	DT	5	▼	-54.5%	-6
	Admin License	AL	3	▼	-72.7%	-8
	Interrogatory	IN	1	A	-	+1
	Overweight	OC	1	A	-	+1
	Petition-Restore Arms	PR	1	A	-	+1
	Restricted Operators License	RL	1	A	-	+1
	Total		544	A	6.9%	+35
Civil	Mental Commitment	MC	92	A	+35.3%	+24
Commitments	Temporary Detention Order	TD	36	▼	-32.1%	-17
	Emergency Custody Order	EC	16	▼	-40.7%	-11
	Other	ОТ	3	▼	-40.0%	-2
	Total		147	▼	-3.9%	-6
	GRAND TOTAL		1,947	▼	-17.6%	-415

Category	Summary	Change	% Change	Absolute Change
Felony	192	▼	+26.3%	+40
Garnishment	146	A	+55.3%	+52
General Civil	257	A	+11.3%	+26
Infraction/Civil Violation	493	A	-46.6%	-430
Involuntary Civil Commitments	3	▼	-40.0%	-2
Landlord /Tenant	24	▼	-20.0%	-6
Misdemeanor	456	A	-13.6%	-72
Other	346	▼	-1.1%	-4
Protective Orders	30	▼	-38.8%	-19

 $[\]ensuremath{^{*}}$ Compared to same time period as previous year

^{**} Case Type Categories are defined in the 2017 Virginia Judicial Workload Assessment

The data reported reflect the case management system. The case types reported may not necessitate judicial involvement.

Dickenson

January 2024 thru October 2024 Dispositions (Compared to January 2023 thru October 2023)

District: 29 FIPS: 051

GRAND TOTAL 1,947 ▼ -17.6% -415

The data reported reflect the case management system. The case types reported may not necessitate judicial involvement.

11/15/2024 10:50:59AM Source: SCV-SQL-Information

GRAND TOTAL

January 2024 thru October 2024 Dispositions (Compared to January 2023 thru October 2023)

Russell
District: 29 FIPS: 167

100%

100%

2024 Overall GRAND TOTAL Distribution of Caseload Change* Percentage (%) of Caseload 2023 22.5% 2024 24% -35 Criminal 24.4% Criminal 1,288 -2.6% **T** -10.4% 45% -713 45.1% 2,382 -23.0% **T** 52.5% Civil Civil 1,317 25% 21.3% +231 18.4% 24.9% 2024 ■ **Civil Commitments** 2023 293 6% -24.7% **T** -96 **Civil Commitments** 6.6% 5.5%

-10.4% **T**

-613

GRAND TOTAL

5,280

100%

Dispositions by Division & Code

Division	Case Type Description	Code	Summary	Change	% Change	Absolute Change
Criminal	Misdemeanor	M	541	A	+15.8%	+74
Criminal	Felony	F	362	▼	-19.6%	-88
	Show Cause	SC	249	▼	-8.5%	-23
	Capias	CA	117	▼	-2.5%	-3
	Civil Violation	CV	19	A	+35.7%	+5
	Total		1,288	▼	-2.6%	-35
Traffic	Infraction	I	1,173	▼	-33.1%	-580
Trairie	Show Cause	SC	762	▼	-10.1%	-86
	Misdemeanor	M	346	▼	-8.2%	-31
	Capias	CA	78	▼	-17.9%	-17
	Felony	F	15	A	+50.0%	+5
	Civil Violation	CV	4	▼	-55.6%	-5
	Restricted Operators License	RL	3	\leftrightarrow		-
	Motion	MO	1		_	+1
	Total		2,382	▼	-23.0%	-713
Civil	Warrant in Debt	WD	726	A	+37.5%	+198
CIVII	Garnishment	GA	282	A	+16.5%	+40
	Other	OT	97	A	+9.0%	+8
	Preliminary Protective Order	PP	52	A	+6.1%	+3
	Bond Forfeiture	BF	48	▼	-11.1%	-6
	Unlawful Detainer	UD	44	▼	-30.2%	-19
	Protective Order	PO	20	A	+17.6%	+3
	Overweight	OC	11	▼	-8.3%	-1
	Impoundment	IM	9	A	+80.0%	+4
	Admin License	AL	8	A	+33.3%	+2
	Detinue	DT	8	A	+14.3%	+1
	Abstract	AJ	5	▼	-37.5%	-3
	Petition-Restore Arms	PR	3	A	+200.0%	+2
	Interrogatory	IN	2	\leftrightarrow		-
	Motion for Judgment	MJ	1	A	-	+1
	Show Cause	SC	1	▼	-66.7%	-2
	Total		1,317	A	21.3%	+231
Civil Commitments	Mental Commitment	MC	215	▼	-30.9%	-96
	Temporary Detention Order	TD	41	▼	-6.8%	-3
	Emergency Custody Order	EC	29	A	+7.4%	+2
	Other	ОТ	8		+14.3%	+1
	Total		293	▼	-24.7%	-96
			F 200		10.40/	642

Dispositions by Major Case Category**

GRAND TOTAL

Category	Summary	Change	% Change	Absolute Change
Felony	377	A	-18.0%	-83
Garnishment	284	A	+16.4%	+40
General Civil	749	A	+39.0%	+210
Infraction/Civil Violation	1,207	▼	-32.5%	-581
Involuntary Civil Commitments	8	A	+14.3%	+1
Landlord /Tenant	44	▼	-30.2%	-19

5,280

-613

-10.4%

 $[\]ensuremath{^{*}}$ Compared to same time period as previous year

^{**} Case Type Categories are defined in the 2017 Virginia Judicial Workload Assessment

The data reported reflect the case management system. The case types reported may not necessitate judicial involvement.

CPSS - GCMS CASELOAD STATISTICS OF THE GENERAL DISTRICT COURT

GRAND TOTAL

January 2024 thru October 2024 Dispositions (Compared to January 2023 thru October 2023) District: 29 FIPS: 167 Misdemeanor 890 +5.1% +43 Other 1,649 -230 -12.2% **Protective Orders** 72 +9.1% \blacktriangle +6

5,280

11/15/2024 10:50:59AM

Russell


-613

-10.4%

Tazewell

January 2024 thru October 2024 Dispositions (Compared to January 2023 thru October 2023)

District: 29 FIPS: 185



Dispositions by Division & Code

Division	Case Type Description	Code	Summary	Change	% Change	Absolute Change
Criminal	Misdemeanor	M	1,548	A	+8.8%	+125
Criminai	Felony	F	503	A	+4.4%	+21
	Capias	CA	246	▼	-15.2%	-44
	Civil Violation	CV	92	▼	-5.2%	-[
	Show Cause	SC	43	▼	-12.2%	-(
	Restricted Operators License	RL	2	A	-	+2
	Total		2,434	A	4.0%	+93
Traffic	Infraction	I	3,342	▼	-2.7%	-94
Haine	Misdemeanor	M	799	A	+3.2%	+2!
	Capias	CA	66	A	+26.9%	+14
	Felony	F	18	A	+12.5%	+ 2
	Show Cause	SC	7	▼	-30.0%	-3
	Civil Violation	CV	4	A	+300.0%	+3
	Restricted Operators License	RL	2	\leftrightarrow		
	Total		4,238	▼	-1.2%	-53
Civil	Warrant in Debt	WD	771	A	+21.0%	+134
	Garnishment	GA	458	A	+0.4%	+2
	Unlawful Detainer	UD	208	A	+3.0%	+
	Other	OT	189	▼	+1.6%	+
	Preliminary Protective Order	PP	72	A	+26.3%	+1
	Bond Forfeiture	BF	70	▼	-29.3%	-2
	Detinue	DT	64	▼	-39.0%	-4
	Protective Order	PO	37	A	+85.0%	+1
	Impoundment	IM	29	▼	-42.0%	-2
	Admin License	AL	23	▼	-30.3%	-1
	Abstract	AJ	7	▼	-30.0%	-3
	Show Cause	SC	6	▼	-25.0%	-7
	Petition-Restore Arms	PR	5	A	+400.0%	+4
	Interrogatory	IN	4	▼	-69.2%	
	Motion for Judgment	MJ	3	▼	-25.0%	
	Counter Claim	CC	1	▼	-80.0%	-4
	Tenants Assertion	TA	0	▼	-100.0%	-3
	Total		1,947	A	3.1%	+58
Civil	Temporary Detention Order	TD	73	▼	-6.4%	-[
Commitments	Emergency Custody Order	EC	47	A	+38.2%	+13
ommunients	Medical Emergency Temporary Detention Order	MT	1	A	-	+1
	Mental Commitment	MC	1	▼	-66.7%	-2
	Total		122	A .	6.1%	+7
	GRAND TOTAL		8.741		1.2%	+105

Category	Summary	Change	% Change	Absolute Change
Felony	521	A	+4.6%	+23
Garnishment	462	▼	-1.5%	-7
General Civil	852	A	+12.1%	+92
Infraction/Civil Violation	3,438	A	-2.7%	-96
Landlord /Tenant	208	▼	+1.5%	+3

^{*} Compared to same time period as previous year

^{**} Case Type Categories are defined in the 2017 Virginia Judicial Workload Assessment

The data reported reflect the case management system. The case types reported may not necessitate judicial involvement.

CPSS - GCMS CASELOAD STATISTICS OF THE GENERAL DISTRICT COURTS
January 2024 thru October 2024 Dispositions (Compared to January 2023 thru October 2023)

	azewell
District: 29	FIPS: 185

Misdemeanor	2,351	A	+6.9%	+152
Other	800	A	-10.5%	-94
Protective Orders	109	A	+41.6%	+32
GRAND TOTAL	8,741	A	1.2%	+105

^{*} Compared to same time period as previous year

^{**} Case Type Categories are defined in the 2017 Virginia Judicial Workload Assessment

January 2024 thru October 2024 Dispositions (Compared to January 2023 thru October 2023)

District: 30 FIPS: 105

Lee

2024 Overall GRAND TOTAL Distribution of Caseload Change* Percentage (%) of Caseload 2023 25.6% 2024 20% -251 Criminal 19.8% Criminal 935 -21.2% **▼** 4,721 1.9% 60% 59.9% 2,828 4.6% ▲ +125 58.4% Civil Civil 907 19% 31.4% ▲ +217 14.9% 19.2% 2024 ■ **Civil Commitments** 1% 2023 51 -3.8% **▼ Civil Commitments** 1.1% <u>1.1%</u> **GRAND TOTAL** 100% 4,721 1.9% ▲ +89 **GRAND TOTAL** 100% 100%

Dispositions by Division & Code

	GRAND TOTAL		4,721	A	1.9%	+89
	Total		51	▼	-3.8%	-2
	Medical Emergency Custody Order	ME	0		-100.0%	-1
Commitments	Temporary Detention Order	TD	19	▼	-13.6%	-3
Civil	Emergency Custody Order	EC	32	A	+6.7%	+2
	Total		907	A	31.4%	+217
	Tenants Assertion	TA	0	▼	-100.0%	-1
	Petition-Restore Arms	PR	0	▼	-100.0%	-3
	Abstract	AJ	0	▼	-100.0%	-4
	Capias	CA	1	\leftrightarrow		-
	Restricted Operators License	RL	2	A	_	+2
	Motion for Judgment	MJ	2	\leftrightarrow		-
	Show Cause	SC	3		-76.9%	-10
	Interrogatory	IN	3	A	+200.0%	+2
	Impoundment	IM	4	▼	-20.0%	-1
	Overweight	OC	5	<u> </u>	-50.0%	-5
	Admin License	AL	5	, A	+400.0%	+4
	Detinue	DT	8	-	-27.3%	-3
	Protective Order	PO	51		+30.8%	+17
	Preliminary Protective Order	PP	63		+37.0%	+17
	Unlawful Detainer	UD	72	•	-2.7%	+29 -2
	Other	OT	192	A	+35.8%	+32
Civil	Garnishment	GA	386 192	A	+62.2%	+ 148
C0 11	Warrant in Debt	WD	386		+62.2%	+148
	Total		2,828		4.6%	+125
	Civil Violation	CV	1	1	- 100.070	+1
	Restricted Operators License	RL	2	A	+100.0%	+1
	Felony	F F	7	↔	-22.170	-5
	Show Cause	SC	26 17	· ·	-21.2%	-7 -5
	Capias	CA	455 26	▲	+6.8% -21.2%	+29
Traffic	Infraction Misdemeanor	I M	2,320	A	+4.8% +6.8%	+106 +29
	Total		935	<u>.</u>		-251
	Restricted Operators License	RL	005	▼	-21.2%	- 251
	Civil Violation	CV	12	₩	-66.7%	-24
	Show Cause	SC	31		-45.6%	-26
	Capias	CA	76	▼	-27.6%	-29
	Felony	F	243		-28.5%	-97
Criminal	Misdemeanor	M	572	<u> </u>	-11.6%	-75

Dispositions by Major Case Category**

Category	Summary	Change	% Change	Absolute Change
Felony	250	▼	-28.0%	-97
Garnishment	195	A	+21.1%	+34
General Civil	401	▼	+54.2%	+141
Infraction/Civil Violation	2,338	A	+3.5%	+78
Landlord /Tenant	72	▼	-4.0%	-3

 $[\]ensuremath{^{*}}$ Compared to same time period as previous year

^{**} Case Type Categories are defined in the 2017 Virginia Judicial Workload Assessment

The data reported reflect the case management system. The case types reported may not necessitate judicial involvement.

CPSS - GCMS CASELOAD STATISTICS OF THE GENERAL DISTRICT COURTS
January 2024 thru October 2024 Dispositions (Compared to January 2023 thru October 2023)

GRAND TOTAL

 Misdemeanor
 1,032
 4
 -4.0%
 -43

 Other
 319
 4
 -13.6%
 -50

 Protective Orders
 114
 4
 +34.1%
 +29

4,721

11/15/2024 10:50:59AM

Lee

+89

1.9%

Scott
District: 30 FIPS: 169

January 2024 thru October 2024 Dispositions (Compared to January 2023 thru October 2023)

2024 Overall GRAND TOTAL Distribution of Caseload Change* Percentage (%) of Caseload 2023 20.1% 2024 +434 16% -185 16.0% 6,598 Criminal 1,056 -14.9% **T** Criminal 7.0% 73% +479 73.3% 4,836 11.0% 70.7% Civil Civil 672 10% 22.6% +124 8.9% 10.2% 2024 ▮ **Civil Commitments** 1% 88.9% 🔺 +16 **Civil Commitments** 0.3% 0.5% 2023 <u>34</u> **GRAND TOTAL** 6,598 100% 7.0% ▲ +434 **GRAND TOTAL** 100% 100%

Dispositions by Division & Code

Division	Case Type Description	Code	Summary	Change	% Change	Absolute Change
Criminal	Misdemeanor	M	603	▼	-9.6%	-64
Criminai	Felony	F	308	▼	-19.8%	-76
	Capias	CA	81	▼	-25.7%	-28
	Show Cause	SC	35	▼	-31.4%	-16
	Civil Violation	CV	29	A	+3.6%	+1
	Restricted Operators License	RL	0	▼	-100.0%	-2
	Total		1,056	▼	-14.9%	-185
Traffic	Infraction	I	3,986	A	+16.0%	+549
Harric	Misdemeanor	M	793	▼	-4.3%	-36
	Capias	CA	24	▼	-41.5%	-17
	Show Cause	SC	20	▼	-25.9%	-7
	Felony	F	9	▼	-40.0%	-6
	Civil Violation	CV	4	▼	-50.0%	-4
	Total		4,836	A	11.0%	+479
Civil	Warrant in Debt	WD	322	A	+56.3%	+116
Civii	Garnishment	GA	215	A	+47.3%	+69
	Other	OT	41	▼	-34.9%	-22
	Preliminary Protective Order	PP	27	▼	-18.2%	-6
	Unlawful Detainer	UD	27	▼	-49.1%	-26
	Admin License	AL	11	A	+83.3%	+5
	Detinue	DT	10	A	+100.0%	+5
	Protective Order	PO	10	▼	-16.7%	-2
	Restricted Operators License	RL	4	A	+33.3%	+1
	Abstract	AJ	3	A	+200.0%	+2
	Impoundment	IM	1	▼	-85.7%	-6
	Overweight	OC	1	▼	-66.7%	-2
	Emergency Substantial Risk Order	SR	0	▼	-100.0%	-1
	Interrogatory	IN	0	▼	-100.0%	-5
	Motion for Judgment	MJ	0	▼	-100.0%	-1
	Show Cause	SC	0	▼	-100.0%	-3
	Total		672	A	22.6%	+124
Civil	Emergency Custody Order	EC	19	A	+72.7%	+8
Commitments	Temporary Detention Order	TD	14	A	+100.0%	+7
——————————————————————————————————————	Mental Commitment	MC	1	A	_	+1
	Total		34	A	88.9%	+16
	GRAND TOTAL		6,598	A	7.0%	+434

Category	Summary	Change	% Change	Absolute Change
Felony	317	▼	-20.6%	-82
Garnishment	215	▼	+42.4%	+64
General Civil	336	A	+53.4%	+117
Infraction/Civil Violation	4,020	▼	+15.7%	+544
Landlord /Tenant	27	▼	-49.1%	-26
Misdemeanor	1,400	▼	-6.7%	-101
New to Workload Study	0	V	-100.0%	-1

 $[\]ensuremath{^{*}}$ Compared to same time period as previous year

^{**} Case Type Categories are defined in the 2017 Virginia Judicial Workload Assessment

The data reported reflect the case management system. The case types reported may not necessitate judicial involvement.

CDSS -	GCMS	CASFINAN	STATISTICS	OF THE	GENERAL	DISTRICT COURTS
CI 33 -		CASELVAD	21417177	OI IIIL	OFIAFIXVE	DISTINCT COOKIS

January 2024 thru October 2024 Dispositions (Compared to January 2023 thru October 2023)

Scott
District: 30 FIPS: 169

 Other
 246
 ▲ -22.9%
 -73

 Protective Orders
 37
 ▼ -17.8%
 -8

 GRAND TOTAL
 6,598
 ▲ 7.0%
 +434

District: 30 FIPS: 195

Wise

January 2024 thru October 2024 Dispositions (Compared to January 2023 thru October 2023)

2024 Overall GRAND TOTAL Distribution of Caseload Change* Percentage (%) of Caseload 2023 28.2% 2024 +487 24% -261 24.3% Criminal 2,440 -9.7% **▼** Criminal 10,052 5.1% 53% 53.2% 5,344 11.4% ▲ +546 50.2% Civil Civil 2,189 22% 11.1% 🔺 +219 20.6% 21.8% Civil Commitments 1% -17.7% **T** -17 **Civil Commitments** 1.0% 0.8% 2023 79 **GRAND TOTAL** 10,052 100% 5.1% ▲ +487 **GRAND TOTAL** 100% 100%

Dispositions by Division & Code

Division	Case Type Description	Code	Summary	Change	% Change	Absolute Change
Criminal	Misdemeanor	M	1,564	▼	-3.2%	-51
Criminal	Felony	F	358	▼	-28.7%	-144
	Capias	CA	306	▼	-16.6%	-61
	Show Cause	SC	184	A	+1.7%	+3
	Civil Violation	CV	28	▼	-22.2%	-8
	Total	-	2,440	▼	-9.7%	-261
Traffic	Infraction	I	3,946	A	+16.0%	+543
Hanne	Misdemeanor	M	1,257	A	+2.1%	+26
	Show Cause	SC	67	▼	-17.3%	-14
	Capias	CA	58	▼	-12.1%	-8
	Felony	F	14	▼	-6.7%	-1
	Civil Violation	CV	2	\leftrightarrow		-
	Total		5,344	A	11.4%	+546
Civil	Warrant in Debt	WD	823	A	+37.6%	+225
CIVII	Garnishment	GA	632	A	+11.1%	+63
	Other	OT	233	▼	-10.4%	-27
	Unlawful Detainer	UD	220	▼	-13.7%	-35
	Preliminary Protective Order	PP	86	A	+6.2%	+5
	Protective Order	PO	77	A	+67.4%	+31
	Show Cause	SC	28	▼	-12.5%	-4
	Detinue	DT	23	▼	-20.7%	-6
	Admin License	AL	19	A	+90.0%	+9
	Impoundment	IM	14	▼	-53.3%	-16
	Bond Forfeiture	BF	8	▼	-55.6%	-10
	Abstract	AJ	5	A	-	+5
	Interrogatory	IN	5	A	_	+5
	Motion for Judgment	MJ	5	\leftrightarrow		-
	Tenants Assertion	TA	5	A	+150.0%	+3
	Restricted Operators License	RL	3	▼	-25.0%	-1
	Overweight	OC	2	▼	-81.8%	-9
	Capias	CA	1	▼	-94.1%	-16
	Petition-Restore Arms	PR	0	▼	-100.0%	-3
	Total		2,189	A	11.1%	+219
Civil	Emergency Custody Order	EC	44	▼	-8.3%	-4
Commitments	T 0 1	TD	32	\leftrightarrow		-
Commitment	Medical Emergency Custody Order	ME	1	A	-	+1
	Medical Emergency Temporary Detention Order	MT	1	A	_	+1
	Other	ОТ	1	A	_	+1
	Mental Commitment	MC	Ö	▼	-100.0%	-15
	Petition	PT	Õ	▼	-100.0%	-1
	Total		79		-17.7%	-17

Dispositions by Major Case Category**

GRAND TOTAL

Category	Summary	Change	% Change	Absolute Change
Felony	372	▼	-28.0%	-145
Garnishment	637	A	+12.0%	+68

10,052

▲

+487

5.1%

 $[\]ensuremath{^{*}}$ Compared to same time period as previous year

^{**} Case Type Categories are defined in the 2017 Virginia Judicial Workload Assessment

The data reported reflect the case management system. The case types reported may not necessitate judicial involvement.

CPSS -	GCMS CASELO	AD STATISTICS	OF THE GENERAL	DISTRICT COURTS

January 2024 thru October 2024 Dispositions (Compared to January 2023 thru October 2023)

Wise District: 30 FIPS: 195

General Civil	884	▼	+27.7%	+192
Infraction/Civil Violation	3,978	▼	+15.2%	+526
Involuntary Civil Commitments	1	A		0
Landlord /Tenant	225	A	-12.5%	-32
Misdemeanor	2,824	▼	-0.9%	-26
Other	968	A	-12.0%	-132
Protective Orders	163	A	+28.3%	+36
GRAND TOTAL	10,052	A	5.1%	+487

The data reported reflect the case management system. The case types reported may not necessitate judicial involvement.

Prince WilliamDistrict: 31 FIPS: 153

January 2024 thru October 2024 Dispositions (Compared to January 2023 thru October 2023)

		ad Change*		Percentage (%) of Caseload				
103,802 +14,205 15.9%	Criminal Traffic	16,846 60,719	16% 58%	20.6% ▲ 15.4% ▲	+2,877 +8,100	Criminal Traffic	<u>2023</u> 15.6% 58.7%	2024 16.2% 58.5%
2024	Civil Commitments	25,307 930	24% 1%	14.4% ▲ 5.9% ▲	+3,176	Civil Civil Commitments	24.7% 1.0%	24.4% 0.9%
2023	GRAND TOTAL	103,802	100%	15.9% ▲	+14,205	GRAND TOTAL	100%	100%

Dispositions by Division & Code

Division	Case Type Description	Code	Summary	Change	% Change	Absolute Change
Criminal	Misdemeanor	M	8,371	A	+13.7%	+1,008
Criminal	Felony	F	3,948	A	+17.5%	+587
	Capias	CA	3,226	A	+48.3%	+1,050
	Show Cause	SC	796	A	+24.6%	+157
	Civil Violation	CV	505	A	+17.4%	+75
	Total		16,846	A	20.6%	+2,877
Traffic	Infraction	I	49,686	A	+16.0%	+6,853
Haine	Misdemeanor	M	10,298	A	+11.7%	+1,081
	Capias	CA	220	A	+36.6%	+59
	Civil Violation	CV	189	A	+103.2%	+96
	Felony	F	156	▼	-16.1%	-30
	Other	0	102	A	+72.9%	+43
	Show Cause	SC	49	\leftrightarrow		-
	Restricted Operators License	RL	19	▼	-9.5%	-2
	Total		60,719	A	15.4%	+8,100
Civil	Warrant in Debt	WD	11,112	A	+33.5%	+2,790
Civii	Garnishment	GA	6,470	A	+7.7%	+461
	Unlawful Detainer	UD	4,026	A	+0.2%	+7
	Admin License	AL	761	▼	-6.7%	-55
	Other	ОТ	500	▼	-1.0%	-5
	Zoning Violation	ZO	462	▼	-14.3%	-77
	Preliminary Protective Order	PP	404	A	+7.7%	+29
	Show Cause	SC	400	A	+2.6%	+10
	Protective Order	PO	328	A	+6.8%	+21
	Interrogatory	IN	273	▼	-9.6%	-29
	Abstract	AJ	238	A	+22.1%	+43
	Impoundment	IM	141	A	+9.3%	+12
	Overweight	OC	35	▼	-22.2%	-10
	Counter Claim	CC	32	▼	-5.9%	-2
	Detinue	DT	31	▼	-36.7%	-18
	Tenants Assertion	TA	31	A	+10.7%	+3
	Motion for Judgment	MJ	16	▼	-30.4%	-7
	Capias	CA	12	▼	-36.8%	-7
	Bond Forfeiture	BF	10	A	+100.0%	+5
	Motor Carrier	MC	10	A	+42.9%	+3
	Petition-Restore Arms	PR	7	A	+16.7%	+1
	Third Party Claim	TH	5	A	+150.0%	+3
	Petition to Require Blood Test	BT	2	A	-	+2
	Restricted Operators License	RL	1	▼	-75.0%	-3
	Mechanic's Lien	ML	0		-100.0%	-1
	Total		25,307		14.4%	+3,176
Civil	Temporary Detention Order	TD	441	A	+6.5%	+27
	Mental Commitment	MC	372	A	+19.6%	+61
	Emergency Custody Order	EC	101	▼	-24.6%	-33
	Petition	PT	13	A	+225.0%	+9
	Medical Emergency Temporary Detention Order	MT	2	▼	-71.4%	-5
	Medical Emergency Custody Order	ME	1	▼	-83.3%	-5
	Other	OT	0		-100.0%	-2
	Total		930	A	5.9%	+52
			103,802		15.9%	+14,205

 $[\]ensuremath{^{*}}$ Compared to same time period as previous year

^{**} Case Type Categories are defined in the 2017 Virginia Judicial Workload Assessment

The data reported reflect the case management system. The case types reported may not necessitate judicial involvement.

January 2024 thru October 2024 Dispositions (Compared to January 2023 thru October 2023)

Prince William
District: 31 FIPS: 153

Category	Summary	Change	% Change	Absolute Change
Felony	4,104	A	+15.7%	+557
Garnishment	6,743	▼	+6.8%	+432
General Civil	11,469	▼	+32.1%	+2,786
Infraction/Civil Violation	50,527	A	+16.2%	+7,060
Involuntary Civil Commitments	13	A	+116.7%	+7
Landlord /Tenant	4,057	A	+0.2%	+10
Misdemeanor	19,151	▼	+11.7%	+2,007
Other	7,006	A	+22.7%	+1,296
Protective Orders	732	A	+7.3%	+50
GRAND TOTAL	103,802	A	15.9%	+14,205

^{*} Compared to same time period as previous year

Accomack

FIPS: 001

District: 32

January 2024 thru October 2024 Dispositions (Compared to January 2023 thru October 2023)

2024 Overall GRAND TOTAL Distribution of Caseload Change* Percentage (%) of Caseload 2023 8.5% 2024 +1,786 8% 7.8% 6.5% ▲ +62 Criminal Criminal 1,011 12,958 16.0% 73% 9,413 24.3% +1,841 67.8% 72.6% Civil Civil -4.5% **T** 2,465 19% -115 23.1% 19.0% -2.8% **T Civil Commitments** 1% **Civil Commitments** 0.6% 0.5% 2023 69 **GRAND TOTAL** 12,958 100% 16.0% 🔺 +1,786 **GRAND TOTAL** 100% 100%

Dispositions by Division & Code

Division	Case Type Description	Code	Summary	Change	% Change	Absolute Change
Criminal	Misdemeanor	M	684	A	+20.8%	+118
Criminal	Felony	F	187	▼	-22.4%	-54
	Show Cause	SC	69	A	+7.8%	+5
	Capias	CA	54	▼	-8.5%	-5
	Civil Violation	CV	17	▼	-10.5%	-2
	Total		1,011	A	6.5%	+62
Traffic	Infraction	I	7,004	A	+17.8%	+1,057
Hailic	Misdemeanor	M	2,314	A	+49.4%	+765
	Capias	CA	55	A	+12.2%	+6
	Felony	F	21	A	+90.9%	+10
	Show Cause	SC	17	A	+13.3%	+2
	Civil Violation	CV	2	A	+100.0%	+1
	Total		9,413	A	24.3%	+1,841
Civil	Warrant in Debt	WD	1,018	▼	-4.0%	-42
CIVII	Garnishment	GA	961	A	+2.3%	+22
	Unlawful Detainer	UD	156	▼	-17.0%	-32
	Other	OT	111	▼	-2.6%	-3
	Detinue	DT	59	▼	-21.3%	-16
	Preliminary Protective Order	PP	41	▼	-12.8%	-6
	Protective Order	PO	35	▼	-22.2%	-10
	Abstract	AJ	24	\Leftrightarrow		-
	Admin License	AL	24	A	+14.3%	+3
	Impoundment	IM	14	A	+100.0%	+7
	Overweight	OC	10	▼	-79.6%	-39
	Counter Claim	CC	3	▼	-25.0%	-1
	Interrogatory	IN	2	\Leftrightarrow		-
	Motion for Judgment	MJ	2	A	-	+2
	Tenants Assertion	TA	2	\leftrightarrow		-
	Capias	CA	1	A	-	+1
	Restricted Operators License	RL	1	▼	-50.0%	-1
	Third Party Claim	TH	1	A	-	+1
	Show Cause	SC	0	▼	-100.0%	-1
	Total		2,465	▼	-4.5%	-115
Civil	Temporary Detention Order	TD	50	▼	-5.7%	-3
Commitments	Emergency Custody Order	EC	18	A	+5.9%	+1
Communents	Mental Commitment	MC	1	\leftrightarrow		-
	Total		69	▼	-2.8%	-2
	GRAND TOTAL		12,958	A	16.0%	+1,786

Dispositions by Major Case Category**

Category	Summary	Change	% Change	Absolute Change
Felony	208	A	-17.5%	-44
Garnishment	963	A	+2.3%	+22
General Civil	1,086	A	-4.9%	-56
Infraction/Civil Violation	7,033	A	+16.9%	+1,017
Landlord /Tenant	158	▼	-16.8%	-32
Misdemeanor	2,999	A	+41.7%	+882

^{*} Compared to same time period as previous year

^{**} Case Type Categories are defined in the 2017 Virginia Judicial Workload Assessment

The data reported reflect the case management system. The case types reported may not necessitate judicial involvement.

Accomack District: 32 FIPS: 001

January 2024 thru October 2024 Dispositions (Compared to January 2023 thru October 2023)

Other	435	A	+3.1%	+13
Protective Orders	76	▼	-17.4%	-16
GRAND TOTAL	12,958	A	16.0%	+1,786

^{*} Compared to same time period as previous year The data reported reflect the case management system. The case types reported may not necessitate judicial involvement.

Northampton District: 32 FIPS: 131

January 2024 thru October 2024 Dispositions (Compared to January 2023 thru October 2023)

2024 Overall GRAND TOTAL Distribution of Caseload Change* Percentage (%) of Caseload 2023 2.5% 2024 +1,8392% 2.3% 0.8% +5 Criminal Criminal 607 7.6% 95% 94.9% 24,581 8.5% 🛦 +1,918 94.1% Civil Civil 708 3% -8.3% **T** -64 3.2% 2.7% **Civil Commitments** 0% -52.6% **▼** 2023 -20 **Civil Commitments** 0.2% 0.1% 18 **GRAND TOTAL** 25,914 100% 7.6% ▲ +1,839 **GRAND TOTAL** 100% 100%

Dispositions by Division & Code

Division	Case Type Description	Code	Summary	Change	% Change	Absolute Change
Criminal	Misdemeanor	M	386	A	+4.6%	+17
Criminai	Felony	F	152	A	+5.6%	+8
	Show Cause	SC	29	▼	-32.6%	-14
	Civil Violation	CV	21	A	+320.0%	+16
	Capias	CA	19	▼	-53.7%	-22
	Total		607	A	0.8%	+5
Traffic	Infraction	I	20,579	A	+8.6%	+1,633
Hailic	Misdemeanor	M	3,859	A	+7.3%	+263
	Capias	CA	104	A	+3.0%	+3
	Show Cause	SC	27	A	+125.0%	+15
	Felony	F	12	A	+50.0%	+4
	Total		24,581	A	8.5%	+1,918
Civil	Warrant in Debt	WD	315	\Leftrightarrow		-
CIVII	Garnishment	GA	219	▼	-12.7%	-32
	Unlawful Detainer	UD	61	▼	-3.2%	-2
	Other	OT	46	▼	-31.3%	-21
	Admin License	AL	19	A	+11.8%	+2
	Preliminary Protective Order	PP	17	A	+41.7%	+5
	Protective Order	PO	14	A	+75.0%	+6
	Detinue	DT	6	A	+20.0%	+1
	Impoundment	IM	5	▼	-44.4%	-4
	Abstract	AJ	4	▼	-77.8%	-14
	Interrogatory	IN	2	▼	-50.0%	-2
	Bond Forfeiture	BF	0	▼	-100.0%	-1
	Overweight	OC	0	▼	-100.0%	-1
	Show Cause	SC	0		-100.0%	-1
	Total		708	▼	-8.3%	-64
Civil	Temporary Detention Order	TD	12	▼	-55.6%	-15
Commitments	Emergency Custody Order	EC	6	▼	-40.0%	-4
com illiuments	Other	ОТ	0	▼	-100.0%	-1
	Total		18	▼	-52.6%	-20
	GRAND TOTAL		25,914	A	7.6%	+1,839

Dispositions by Major Case Category**

Category	Summary	Change	% Change	Absolute Change
Felony	164	A	+7.9%	+12
Garnishment	221	▼	-13.3%	-34
General Civil	323	▼		0
Infraction/Civil Violation	20,600	A	+8.7%	+1,648
Involuntary Civil Commitments	0	▼	-100.0%	-1
Landlord /Tenant	61	▼	-3.2%	-2
Misdemeanor	4,245	A	+7.1%	+280
Other	269	▼	-21.8%	-75
Protective Orders	31	A	+55.0%	+11
GRAND TOTAL	25,914	A	7.6%	+1,839

 $[\]ensuremath{^{*}}$ Compared to same time period as previous year

^{**} Case Type Categories are defined in the 2017 Virginia Judicial Workload Assessment

The data reported reflect the case management system. The case types reported may not necessitate judicial involvement.

Northampton
District: 32 FIPS: 131

January 2024 thru October 2024 Dispositions (Compared to January 2023 thru October 2023)