Virginia

January 2024 thru December 2024 Filings (Compared to January 2023 thru December 2023)

2024 Overall GRAND TOTAL	Distribution of Caselo	ad		Chand	ge*	Percentage (%) of Caselo	oad	
2,394,154 ^{+139,403}	Criminal	313,131	13%	3.7% ▲	+11,209	Criminal	2023 13.4%	2024 13.1%
2,55 1,15 1	Traffic	1,368,176	57%	6.5% ▲	+83,777	Traffic	57.0%	57.1%
2024	Civil	662,867	28%	6.9% ▲	+42,896	Civil	27.5%	27.7%
2023	Civil Commitments	49,980	2%	3.1% ▲	+1,521	Civil Commitments	2.1%	2.1%
	GRAND TOTAL	2,394,154	100%	6.2% ▲	+139,403	GRAND TOTAL	100%	100%

Division	Case Type Description	Code	Summary	Change	% Change	Absolute Change
Criminal	Misdemeanor	M	182,839	A	+6.3%	+10,863
Sillilliai	Felony	F	82,076	▼	-1.8%	-1,538
	Capias	CA	26,594	A	+5.7%	+1,440
	Show Cause	SC	13,593	A	+3.0%	+394
	Civil Violation	CV	7,770	A	+0.9%	+68
	Motion	MO	137	▼	-18.0%	-30
	Restricted Operators License	RL	122	A	+10.9%	+12
	Total		313,131	A	3.7%	+11,209
Traffic	Infraction	I	1,082,836	A	+7.0%	+71,217
Hairic	Misdemeanor	M	255,657	A	+5.0%	+12,285
	Capias	CA	9,267	▼	-2.6%	-248
	Show Cause	SC	7,043	A	+7.3%	+478
	Civil Violation	CV	4,508	A	+14.8%	+581
	Felony	F	4,086	A	+5.5%	+213
	Other	0	3,985	▼	-9.2%	-403
	Motion	MO	402	▼	-25.7%	-139
	Restricted Operators License	RL	392	▼	-34.6%	-207
	Total		1,368,176	A	6.5%	+83,777
Civil	Warrant in Debt	WD	266,117	A	+27.2%	+56,906
CIVII	Garnishment	GA	173,797	A	+0.6%	+1,027
	Unlawful Detainer	UD	124,255	▼	-8.6%	-11,737
	Other	ОТ	20,715	▼	-1.1%	-233
	Admin License	AL	12,582	▼	-1.3%	-164
	Preliminary Protective Order	PP	12,303	A	+2.1%	+253
	Protective Order	PO	9,707	A	+4.9%	+453
	Show Cause	SC	7,231	▼	-4.8%	-368
	Detinue	DT	6,602	▼	-15.7%	-1,230
	Motion for Judgment	MJ	6,188	▼	-12.9%	-914
	Interrogatory	IN	5,952	A	+3.9%	+225
	Abstract	AJ	5,197	▼	-10.0%	-579
	Impoundment	IM	3,702	▼	-0.3%	-11
	Bond Forfeiture	BF	3,595	▼	-2.5%	-92
	Zoning Violation	ZO	1,443	V	-21.0%	-383
	Tenants Assertion	TA	1,075	A	+4.3%	+44
	Overweight	OC	770	_ ▼	-14.3%	-128
	Counter Claim	CC	634	<u>.</u>	-15.2%	-114
	Capias	CA	274	~	-6.8%	-20
	Petition-Restore Arms	PR	247	▼	-11.8%	-33
	Motor Carrier	MC	190	<u> </u>	-7.8%	-16
	Interrogatory-Not	IC	143	<u> </u>	+18.2%	+22
	Third Party Claim	TH	46	Ţ	-25.8%	-16
	Restricted Operators License	RL	45	· ·	-26.2%	-16
	Cross Claim	CR	19	<u> </u>	+26.7%	+4
	Petition to Require Blood Test	BT	13	_	+116.7%	+7
	Mechanic's Lien	ML	11	A	+110.7%	+7
	Detinue Seizure	DZ	7	A	+22.2%	
			<i>l</i>	A		+3
	Distress Seizure	DS	3		+200.0%	+2
	Financian and Cook atomstick Dick Cooks	CD	2			. 4
	Emergency Substantial Risk Order Attachment	SR AT	3	A	+50.0%	+1 +1

^{*} Compared to same time period as previous year

^{**} Case Type Categories are defined in the 2017 Virginia Judicial Workload Assessment

Virginia

January 2024 thru December 2024 Filings (Compared to January 2023 thru December 2023)

			Summary	Change	% Change	Absolute Change
Civil	Mental Commitment	MC	21,620	A	+3.5%	+723
Commitments	Temporary Detention Order	TD	16,003	A	+1.1%	+172
Communents	Emergency Custody Order	EC	7,414	A	+0.6%	+44
	Other	OT	4,247	A	+16.8%	+610
	Medical Emergency Temporary Detention Order	MT	383	▼	-8.8%	-37
	Petition	PT	286	A	+4.8%	+13
	Medical Emergency Custody Order	ME	27	▼	-12.9%	-4
	Total		49,980	A	3.1%	+1,521
	GRAND TOTAL		2,394,154	A	6.2%	+139,403

Category	Summary	Change	% Change	Absolute Change
Felony	86,162	A	-1.5%	-1,325
Garnishment	179,749	A	+0.7%	+1,252
General Civil	282,293	A	+24.0%	+54,628
Infraction/Civil Violation	1,100,059	▼	+6.9%	+71,319
Involuntary Civil Commitments	4,533	A	+15.9%	+623
Landlord /Tenant	125,330	▼	-8.5%	-11,693
Misdemeanor	440,498	▼	+5.4%	+22,554
New to Workload Study	3	A	+50.0%	+1
Other	153,517	A	+0.9%	+1,338
Protective Orders	22,010	A	+3.3%	+706
GRAND TOTAL	2,394,154	A	6.2%	+139,403

^{*} Compared to same time period as previous year

^{**} Case Type Categories are defined in the 2017 Virginia Judicial Workload Assessment

Chesapeake
District: 1 FIPS: 550

January 2024 thru December 2024 Filings (Compared to January 2023 thru December 2023)

2024 Overall GRAND TOTAL Distribution of Caseload Change* Percentage (%) of Caseload 2023 12.8% 2024 +2,918 6,284 12% -2.4% **T** Criminal 11.8% 53,106 Criminal -156 36% 35.7% 18,959 19.0% ▲ +3,031 31.7% Civil Civil 26,726 50% 0.1% +24 53.2% 50.3% 2024 **Civil Commitments** 2% 2023 1,137 1.7% ▲ +19 **Civil Commitments** 2.2% 2.1% **GRAND TOTAL** 100% +2,918 53,106 5.8% ▲ **GRAND TOTAL** 100% 100%

Division	Case Type Description	Code	Summary	Change	% Change	Absolute Change
Criminal	Misdemeanor	M	3,190	A	+4.7%	+143
Criminai	Felony	F	2,270	▼	-13.3%	-34
	Capias	CA	641	A	+17.8%	+9
	Show Cause	SC	137	▼	-23.5%	-4
	Civil Violation	CV	45	▼	-11.8%	-
	Restricted Operators License	RL	1	A	-	+
	Total		6,284	▼	-2.4%	-15
Traffic	Infraction	I	12,798	A	+38.6%	+3,56
Hailic	Misdemeanor	M	4,577	A	+7.6%	+32
	Civil Violation	CV	830	▼	-50.0%	-83
	Capias	CA	424	A	+14.0%	+5
	Felony	F	164	▼	-18.8%	-3
	Other	0	85	A	+6.3%	+
	Show Cause	SC	79	▼	-37.3%	-4
	Restricted Operators License	RL	2	\Leftrightarrow		
	Total		18,959	A	19.0%	+3,03
C:-:I	Warrant in Debt	WD	10,830	A	+16.1%	+1,50
Civil	Garnishment	GA	8,911	▼	-3.8%	-35!
	Unlawful Detainer	UD	3,718	~	-15.3%	-67
	Other	OT	524	▼	-4.9%	-2
	Zoning Violation	ZO	463	<u> </u>	-39.5%	-30
	Preliminary Protective Order	PP	411	Ă	+3.3%	+1
	Show Cause	SC	387	~	-11.8%	-5
	Protective Order	PO	369	À	+17.1%	+5
	Admin License	AL	308	A	+10.0%	+2
	Abstract	AL	161	•	-35.1%	-8
		IN		× A	+27.4%	+3
	Interrogatory		144	•	-6.9%	
	Detinue	DT	122			-1
	Motion for Judgment	MJ	108		-31.6%	-5
	Bond Forfeiture	BF	105		-30.5%	-4
	Impoundment	IM	55	V	-28.6%	-2
	Overweight	OC	53	A	+112.0%	+2
	Tenants Assertion	TA	31	A	+6.9%	+7
	Petition-Restore Arms	PR	9	A	+12.5%	+
	Counter Claim	CC	8	▼	-55.6%	-1
	Capias	CA	3	▼	-57.1%	-4
	Third Party Claim	TH	3	\Leftrightarrow		
	Cross Claim	CR	1	\Leftrightarrow		
	Interrogatory-Not	IC	1	A	-	+
	Restricted Operators License	RL	1	A	-	+
	Mechanic's Lien	ML	0	▼	-100.0%	-
	Total		26,726	A	0.1%	+24
Civil	Temporary Detention Order	TD	414	A	+8.9%	+34
	Emergency Custody Order	EC	372	▼	-2.1%	-
ommitments	Mental Commitment	MC	311	▼	-4.9%	-1
	Other	ОТ	25	A	+150.0%	+1
	Medical Emergency Temporary Detention Order	MT	14	V	-26.3%	-
	Petition	PT	1	A		+
	Medical Emergency Custody Order	ME	0	-	-100.0%	-2
	medical Efficigency Custody Order	.v	U	<u> </u>	100.070	

^{*} Compared to same time period as previous year

^{**} Case Type Categories are defined in the 2017 Virginia Judicial Workload Assessment

Chesapeake
District: 1 FIPS: 550

January 2024 thru December 2024 Filings (Compared to January 2023 thru December 2023)

	Summary	Change	% Change	Absolute Change
GRAND TOTAL	53,106	A	5.8%	+2,918
Filings by Major Case Category**				
Category	Summary	Change	% Change	Absolute Change
Felony	2,434	▼	-13.7%	-387
Garnishment	9,055	A	-3.5%	-324
General Civil	11,095	▼	+14.9%	+1,435
Infraction/Civil Violation	13,811	A	+25.0%	+2,762
Involuntary Civil Commitments	26	A	+160.0%	+16
Landlord /Tenant	3,749	▼	-15.1%	-668
Misdemeanor	8,234	A	+2.1%	+167
Other	3,922	A	-3.7%	-150
Protective Orders	780	A	+9.4%	+67
GRAND TOTAL	53,106	A	5.8%	+2,918

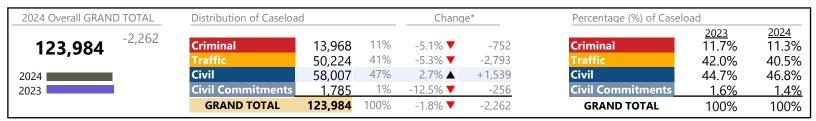
^{*} Compared to same time period as previous year

^{**} Case Type Categories are defined in the 2017 Virginia Judicial Workload Assessment

January 2024 thru December 2024 Filings (Compared to January 2023 thru December 2023)

Virginia Beach

District: 2 FIPS: 810



Division	Case Type Description	Code	Summary	Change	% Change	Absolute Change
Criminal	Misdemeanor	M	8,537	▼	-2.7%	-241
Criminai	Felony	F	3,704	▼	-13.7%	-587
	Capias	CA	878	A	+12.7%	+99
	Civil Violation	CV	640	▼	-0.8%	-5
	Show Cause	SC	209	▼	-7.9%	-18
	Total		13,968	▼	-5.1%	-752
Traffic	Infraction	I	36,083	▼	-3.6%	-1,350
Haine	Misdemeanor	M	12,249	▼	-8.6%	-1,157
	Capias	CA	1,085	▼	-0.3%	-3
	Show Cause	SC	439	A	+7.9%	+32
	Other	0	341	▼	-11.9%	-46
	Civil Violation	CV	23	▼	-91.9%	-261
	Restricted Operators License	RL	4	▼	-66.7%	-8
	Total		50,224	▼	-5.3%	-2,793
Civil	Garnishment	GA	22,313	A	+11.6%	+2,326
CIVII	Warrant in Debt	WD	17,383	A	+18.4%	+2,698
	Unlawful Detainer	UD	9,119	▼	-23.5%	-2,807
	Motion for Judgment	MJ	2,065	▼	-11.1%	-257
	Abstract	AJ	1,299	A	+19.0%	+207
	Admin License	AL	1,134	▼	-18.6%	-259
	Other	ОТ	831	▼	-15.5%	-152
	Show Cause	SC	827	V	-2.1%	-18
	Preliminary Protective Order	PP	705		-0.8%	-6
	Protective Order	PO	608	▼	-1.3%	-8
	Interrogatory	IN	500	▼	-4.9%	-26
	Bond Forfeiture	BF	464		-3.1%	-15
	Detinue	DT	412		-20.5%	-106
	Impoundment	IM	108	V	-25.5%	-37
	Tenants Assertion	TA	97		+9.0%	+8
	Counter Claim	CC	54	▼	-11.5%	-7
	Overweight	OC	49	<u> </u>	+14.0%	+6
	Capias	CA	15		-34.8%	-8
	Petition-Restore Arms	PR	12		-7.7%	-1
	Third Party Claim	TH	5	V	-16.7%	-1
	Cross Claim	CR	3	<u> </u>	+200.0%	+2
	Mechanic's Lien	ML	2	♦	-	+2
	Restricted Operators License	RL BT	2	▼	-100.0%	-
	Petition to Require Blood Test Total	DI	58, 007		2.7%	-2 +1,539
· · ·	Mental Commitment		•	_		
Civil	Tanananana Datantian Ondan	MC TD	1,110	*	-5.4%	-63 -160
ommitments	Temporary Detention Order		471	V	-25.4% +1.7%	
	Other Emergency Custody Order	OT EC	118	*	-38.3%	+2 -46
	Petition	PT	74 11	*	-30.3%	+11
	Medical Emergency Temporary Detention Order	MT	11	\Leftrightarrow	-	+
	Total	IVI I	1,785	▼	-12.5%	-256
					:	
	GRAND TOTAL		123,984	▼	-1.8%	-2,262

^{*} Compared to same time period as previous year

^{**} Case Type Categories are defined in the 2017 Virginia Judicial Workload Assessment

January 2024 thru December 2024 Filings (Compared to January 2023 thru December 2023)

Virginia BeachDistrict: 2 FIPS: 810

Filings by Major Case Category**				
Category	Summary	Change	% Change	Absolute Change
Felony	3,704	▼	-13.7%	-587
Garnishment	22,813	A	+11.2%	+2,300
General Civil	19,924	A	+13.3%	+2,333
Infraction/Civil Violation	37,136	▼	-4.3%	-1,656
Involuntary Civil Commitments	129	A	+11.2%	+13
Landlord /Tenant	9,216	▼	-23.3%	-2,799
Misdemeanor	20,792	▼	-6.3%	-1,406
Other	8,957	▼	-4.7%	-446
Protective Orders	1,313	▼	-1.1%	-14
GRAND TOTAL	123,984	▼	-1.8%	-2,262

^{*} Compared to same time period as previous year

^{**} Case Type Categories are defined in the 2017 Virginia Judicial Workload Assessment

Portsmouth District: 3 FIPS: 740

January 2024 thru December 2024 Filings (Compared to January 2023 thru December 2023)

2024 Overall GRAND TOTAL_	Distribution of Caseload	d		Chang	je*	Percentage (%) of Caselo	oad	
31,383 +1,438	Criminal Traffic	4,126 14,025	13% 45%	-3.0% ▼ 15.7% ▲	-127 +1,899	Criminal Traffic	2023 14.2% 40.5%	2024 13.1% 44.7%
2024	Civil Commitments	12,637 595	40%	-2.7% ▼ 3.7% ▲	-355 +21	Civil Commitments	43.4% 1.9%	44.7% 40.3% 1.9%
	GRAND TOTAL	31,383	100%	4.8% ▲	+1,438	GRAND TOTAL	100%	100%

Criminal Felony Mischemeanor Felony F 1.263 ✓ -1.1% Felony Capias Capias CA 385 A +64% SANOW Cause SC 107 A +81.4% C101 Violation CV 57 ✓ -22.19% C21.9% TV -2.19% TV							
Felony	Division	Case Type Description	Code	Summary	Change	% Change	Absolute Change
Felony	Criminal	Misdemeanor	M	2,314	▼	-1.1%	-26
Show Cause	Cilililiai	Felony	F	1,263	▼	-11.0%	-156
Civil Violation		Capias	CA	385	A	+6.4%	+23
Traffic Infraction		Show Cause	SC	107	A		+48
Traffic Infraction I 11,983 ▲ +14,9% +M Misdemeanor Civil Violation CV 200 ▲ +6,566.7% Capias CA 184 ▲ +7,60% Show Cause SC 162 ▼ -21,4% Restricted Operators License RL 16 ▼ -20,0% Felony F 2 Å - - Other O 1 Å - - Other Total 14,025 Å 15,7% + Total 14,025 Å 15,7% + Civil Warrant in Debt WD 3,969 Å 136,4% + Civil Warrant in Debt WD 3,949 Å -8,9% + Civil Warrant in Debt WD 3,949 Å -8,9% + Civil Warrant in Debt WD 3,949 Å -8,0% + -2,0% +		Civil Violation	CV		· · · · · · · · · · · · · · · · · · ·	-21.9%	-16
Misdemeanor		Total		4,126	▼	-3.0%	-127
Misdemelanor	Traffic	Infraction	I	11,983	A	+14.9%	+1,552
Capias Show Cause SC 162 Y -21.4%	Haine	Misdemeanor	M	1,477	A	+14.1%	+182
Show Cause		Civil Violation	CV	200	A	+6,566.7%	+197
Restricted Operators License			CA		A	+7.6%	+13
Felony			SC	162	▼	-21.4%	-44
Other		Restricted Operators License	RL	16	▼	-20.0%	-4
Total		Felony	F	2	A	-	+2
Civil Warrant in Debt		Other	0	1		_	+1
Unlawful Detainer		Total		14,025	A	15.7%	+1,899
Unlawful Defainer	Civil		WD		A		+1,059
Other Motion for Judgment Motion for Judgment Preliminary Protective Order MJ 468 ▼ -9.2% Motion for Judgment Protective Order PP 293 ▼ -13.1% Protective Order PO 251 ▼ -25.3% Abstract AJ 104 ▼ -23.5% Show Cause SC 101 ▼ -16.5% Interrogatory IN 72 ▼ -21.7% Admin License AL 61 ▼ -10.3% Detinue DT 52 A +33.3% Bond Forfeiture BF 16 A +6.7% Counter Claim CC 14 ▼ -51.7% Tenants Assertion TA 14 ▼ -22.2% Capias CA 7 ▼ -41.7% Petition-Restore Arms PR 3 Φ Overweight OC 1 A - Restricted Operators License RL 1 A - Impoundment IM 0 ▼ -100.0% Third Party Claim TH 0 <td>CIVII</td> <td>Unlawful Detainer</td> <td>UD</td> <td></td> <td>·</td> <td></td> <td>-383</td>	CIVII	Unlawful Detainer	UD		·		-383
Motion for Judgment MJ 468 ▼		Garnishment	GA		▼		-712
Preliminary Protective Order			OT		▼		-59
Protective Order			MJ		▼		-40
Abstract AJ 104		Preliminary Protective Order	PP		▼		-44
Show Cause SC 101		Protective Order	PO		▼		-85
Interrogatory		Abstract	AJ		▼		-32
Admin License			SC		▼		-20
Detinue		Interrogatory	IN		▼		-20
Bond Forfeiture		Admin License	AL		▼		-7
Counter Claim			DT		A		+13
Tenants Assertion		Bond Forfeiture	BF	16	A		+1
Capias CA 7 ▼ -41.7% Petition-Restore Arms PR 3 ⊕ Overweight OC 1 ▲ - Restricted Operators License RL 1 ▲ - Impoundment IM 0 ▼ -100.0% Third Party Claim TH 0 ▼ -100.0% Total 12,637 ▼ -2.7% Civil Emergency Custody Order EC 334 ▼ -4.8% Mental Commitment MC 230 ▲ +25.7% Other OT 31 ▼ -18.4% Temporary Detention Order TD 0 ▼ -100.0% Total 595 ▲ 3.7%		Counter Claim	CC	14	▼		-15
Petition-Restore Arms PR 3 ↔ Overweight OC 1 ▲ - Restricted Operators License RL 1 ▲ - Impoundment IM 0 ▼ -100.0% Third Party Claim TH 0 ▼ -100.0% Total 12,637 ▼ -2.7% Mental Commitments MC 230 ▲ +25.7% Other OT 31 ▼ -18.4% Temporary Detention Order TD 0 ▼ -100.0% Total 595 ▲ 3.7%		Tenants Assertion	TA	14	▼		-4
Civil Commitments Emergency Custody Order Dither Temporary Detention Order Emporary Detention Order Emporary Detention Order Impoundment Total Impoundme			CA	7	▼	-41.7%	-5
Restricted Operators License RL 1		Petition-Restore Arms		3	\leftrightarrow		-
Impoundment			OC	1	A	-	+1
Third Party Claim TH 0 ▼ -100.0% Total 12,637 ▼ -2.7% Civil Commitments Emergency Custody Order EC 334 ▼ -4.8% Mental Commitment Other MC 230 ▲ +25.7% Other Other Tomporary Detention Order TD 0 ▼ -100.0% Total 595 ▲ 3.7%			RL	1	A	-	+1
Civil Commitments Emergency Custody Order EC 334 ▼ -4.8% Mental Commitment Other MC Other OT OT TOTAL 31 ▼ -18.4% Total Total 595 ▲ 3.7%			IM	0	▼		-2
Civil Commitments Emergency Custody Order EC 334 ▼ -4.8% Mental Commitment Other MC Other 230 ▲ +25.7% Other Temporary Detention Order TD 0 ▼ -100.0% Total 595 ▲ 3.7%			TH	0	·	-100.0%	-2
Commitments Mental Commitment Other MC Other 230 Other ▲ +25.7% Other Temporary Detention Order Total 0 ▼ -100.0% Total 595 ▲ 3.7%				12,637	·	-2.7%	-355
Commitments Mental Commitment Other MC OT	Civil		EC		▼		-17
Temporary Detention Order TD 0 ▼ -18.4% Total 595 ▲ 3.7%			MC		A		+47
Total 595 ▲ 3.7%		Other		31			-7
		Temporary Detention Order	TD			-100.0%	-2
		Total		595	A	3.7%	+21
GRAND TOTAL 31,383 ▲ 4.8% +		GRAND TOTAL		31,383	A	4.8%	+1,438

^{*} Compared to same time period as previous year

^{**} Case Type Categories are defined in the 2017 Virginia Judicial Workload Assessment

PortsmouthDistrict: 3 FIPS: 740

January 2024 thru December 2024 Filings (Compared to January 2023 thru December 2023)

Filings by Major Case Category**				
Category	Summary	Change	% Change	Absolute Change
Felony	1,265	A	-10.9%	-154
Garnishment	2,783	▼	-20.8%	-732
General Civil	4,498	A	+29.6%	+1,028
Infraction/Civil Violation	12,242	A	+16.5%	+1,735
Involuntary Civil Commitments	31	▼	-18.4%	-7
Landlord /Tenant	3,928	▼	-9.0%	-387
Misdemeanor	3,808	A	+4.2%	+153
Other	2,284	▼	-2.9%	-69
Protective Orders	544	▼	-19.2%	-129
GRAND TOTAL	31,383	A	4.8%	+1,438


^{*} Compared to same time period as previous year

^{**} Case Type Categories are defined in the 2017 Virginia Judicial Workload Assessment

Norfolk

January 2024 thru December 2024 Filings (Compared to January 2023 thru December 2023)

District: 4 FIPS: 710



coundment ord Party Claim ord	CC IM TH CA PR OC DZ IC RL EC MC TD PT OT ME MT	36 14 7 3 2 1 0 0 38,497 255 251 94 43 34 1 0 678	A V V V V V V V V V V V V V	+5.9% +40.0% -12.5% -40.0% -50.0% -50.0% -100.0% -100.0% -100.0% -12.2% +18.6% -18.5% +67.9% -41.9% -47.7% -100.0% -6.7%	+2 +4 -1 -2 -2 -1 -1 -1 -2 -5,345 +40 -57 +38 -31 -31 -9 -49
coundment rd Party Claim coias cition-Restore Arms erweight tinue Seizure errogatory-Not stricted Operators License Total ergency Custody Order ental Commitment emporary Detention Order cition er cdical Emergency Custody Order dical Emergency Temporary Detention Order	IM TH CA PR OC DZ IC RL EC MC TD PT OT ME	14 7 3 2 1 0 0 0 38,497 255 251 94 43 34 1 0	* * * * * * * * * * * * * * * * * * *	+5.9% +40.0% -12.5% -40.0% -50.0% -50.0% -100.0% -100.0% -12.2% +18.6% -18.5% +67.9% -41.9% -47.7%	+2 +4 -1 -2 -2 -1 -1 -1 -2 -5,345 +40 -57 +38 -31 -31 +1
coundment rd Party Claim pias pition-Restore Arms erweight tinue Seizure errogatory-Not stricted Operators License Total ergency Custody Order ental Commitment emporary Detention Order pition er dical Emergency Custody Order	IM TH CA PR OC DZ IC RL EC MC TD PT OT ME	14 7 3 2 1 0 0 0 38,497 255 251 94 43	* * * * * * * * * * * * * * * * * * *	+5.9% +40.0% -12.5% -40.0% -50.0% -50.0% -100.0% -100.0% -12.2% +18.6% -18.5% +67.9% -41.9%	+2 +4 -1 -2 -2 -1 -1 -1 -2 -5,345 +40 -57 +38 -31 -31 +1
ooundment rd Party Claim bias iition-Restore Arms erweight tinue Seizure errogatory-Not stricted Operators License Total ergency Custody Order ental Commitment mporary Detention Order iition ner	IM TH CA PR OC DZ IC RL EC MC TD PT OT	14 7 3 2 1 0 0 0 38,497 255 251 94 43	* * * * * * * * * * * * * * * * * * *	+5.9% +40.0% -12.5% -40.0% -50.0% -100.0% -100.0% -100.0% -12.2% +18.6% -18.5% +67.9% -41.9%	+2 +4 -1 -2 -2 -1 -1 -1 -2 -5,345 +40 -57 +38 -31
coundment rd Party Claim pias pias pition-Restore Arms erweight tinue Seizure errogatory-Not stricted Operators License Total ergency Custody Order ental Commitment mporary Detention Order cition	IM TH CA PR OC DZ IC RL EC MC TD PT	14 7 3 2 1 0 0 0 38,497 255 251 94 43	* * * * * * * * * * * * * * * * * * *	+5.9% +40.0% -12.5% -40.0% -50.0% -100.0% -100.0% -100.0% -12.2% +18.6% -18.5% +67.9% -41.9%	+2 +4 -1 -2 -2 -1 -1 -1 -2 -5,345 +40 -57 +38 -31
coundment rd Party Claim pias pias pition-Restore Arms erweight tinue Seizure errogatory-Not stricted Operators License Total ergency Custody Order ental Commitment mporary Detention Order	IM TH CA PR OC DZ IC RL EC MC TD	14 7 3 2 1 0 0 0 38,497 255 251 94	* * * * * * * * * * * * * * * * * * *	+5.9% +40.0% -12.5% -40.0% -50.0% -100.0% -100.0% -100.0% -12.2% +18.6% -18.5% +67.9%	+2 +4 -1 -2 -2 -1 -1 -1 -2 -5,345 +40 -57 +38
coundment rd Party Claim pias pias ition-Restore Arms erweight tinue Seizure errogatory-Not stricted Operators License Total ergency Custody Order	IM TH CA PR OC DZ IC RL EC MC	14 7 3 2 1 0 0 0 38,497 255 251	* * * * * * * * * * * * * * * * * * *	+5.9% +40.0% -12.5% -40.0% -50.0% -100.0% -100.0% -100.0% -12.2% +18.6% -18.5%	+2 +4 -1 -2 -2 -1 -1 -1 -2 -5,345 +40
poundment rd Party Claim pias pias ition-Restore Arms erweight tinue Seizure errogatory-Not stricted Operators License Total ergency Custody Order	IM TH CA PR OC DZ IC RL	14 7 3 2 1 0 0 0 38,497	* * * * * * * * * * * * * * * * * * *	+5.9% +40.0% -12.5% -40.0% -50.0% -100.0% -100.0% -100.0% -12.2% +18.6%	+2 +4 -1 -2 -2 -1 -1 -1 -2 -5,345
ooundment rd Party Claim oias ition-Restore Arms erweight tinue Seizure errogatory-Not stricted Operators License	IM TH CA PR OC DZ IC	14 7 3 2 1 0 0	* * * * * * * * * * * * * * * * * * *	+5.9% +40.0% -12.5% -40.0% -50.0% -50.0% -100.0% -100.0%	+2 +4 -1 -2 -2 -1 -1 -1
ooundment rd Party Claim oias iition-Restore Arms erweight tinue Seizure errogatory-Not	IM TH CA PR OC DZ IC	14 7 3 2 1 0 0	* * * * * * * * * * * * * * * * * * *	+5.9% +40.0% -12.5% -40.0% -50.0% -50.0% -100.0% -100.0%	+2 +4 -1 -2 -2 -1 -1 -1
ooundment rd Party Claim oias iition-Restore Arms erweight tinue Seizure errogatory-Not	IM TH CA PR OC DZ IC	14 7 3 2 1	* * * * * * * * * * * * * * * * * * *	+5.9% +40.0% -12.5% -40.0% -50.0% -50.0% -100.0%	+2 +4 -1 -2 -2 -1 -1
ooundment rd Party Claim oias ition-Restore Arms erweight tinue Seizure	IM TH CA PR OC DZ	14 7 3 2 1	* * * * * * * * * * * * * * * * * * *	+5.9% +40.0% -12.5% -40.0% -50.0% -50.0% -100.0%	+2 +4 -1 -2 -2 -1
ooundment rd Party Claim oias ition-Restore Arms	IM TH CA PR	14 7 3	* *	+5.9% +40.0% -12.5% -40.0% -50.0%	+2 +4 -1 -2 -2
ooundment rd Party Claim oias	IM TH CA	14 7 3	A V V	+5.9% +40.0% -12.5% -40.0%	+2 +4 -1 -2
ooundment rd Party Claim oias	IM TH	14 7	A	+5.9% +40.0% -12.5%	+2 +4 -1
ooundment	IM	14	A	+5.9% +40.0%	+2 +4 -1
				+5.9%	+2
ariter claim	CC	36	A		
unter Claim					
nants Assertion	TA		A		+14
tinue	DT		▼	-24.0%	-55
otion for Judgment	MJ		▼		-51
	IN		▼		+23
					+37
	BF		· ▼		-35
			▼		-236
					-109
					+29
					-5
			•		+63
		11,072	_		-1,567
			· ·		-4,918 +1,469
	C A	•			-4,918
		A1 733			+13,434
		2			+1
					-21 -14
					+13 -21
					-27
					+122
					+729
					+12,631
		•			
	CV				+1,210
					+17
					-19
	-		∀	. 21 /0/	+74
			_	+18.2%	+1,138
					Absolute Change
	nants Assertion	sidemeanor M Sony F Sow Cause Socials CA Sil Violation Total Section I Section I Section Sec	dedemeanor M 7,407 cony F 2,738 cow Cause SC 419 coias CA 193 di Violation CV 142 Total 10,899 dection I 36,519 dedemeanor M 4,568 dew Cause SC 261 deer O 225 cony F 121 stricticted Operators License RL 28 citricted Operators License RL 28 colas CA 9 29 il Violation CV 2 2 Total 41,733 41,733 41,733 41,733 cris and In	M	M

^{*} Compared to same time period as previous year

^{**} Case Type Categories are defined in the 2017 Virginia Judicial Workload Assessment

Norfolk
District: 4 FIPS: 710

January 2024 thru December 2024 Filings (Compared to January 2023 thru December 2023)

Filings by Major Case Category**				
Category	Summary	Change	% Change	Absolute Change
Felony	2,859	A	+0.5%	+13
Garnishment	13,272	▼	-26.9%	-4,895
General Civil	11,625	▼	+13.4%	+1,373
Infraction/Civil Violation	36,889	A	+52.0%	+12,621
Involuntary Civil Commitments	77	▼	-44.6%	-62
Landlord /Tenant	8,401	▼	-15.6%	-1,553
Misdemeanor	12,003	▼	+18.2%	+1,844
Other	4,916	A	-2.3%	-115
Protective Orders	1,765	A	+1.4%	+24
GRAND TOTAL	91,807	A	11.2%	+9,250

^{*} Compared to same time period as previous year

^{**} Case Type Categories are defined in the 2017 Virginia Judicial Workload Assessment

Franklin City
District: 5 FIPS: 620

January 2024 thru December 2024 Filings (Compared to January 2023 thru December 2023)

2024 Overall GRAND TOTAL Distribution of Caseload Change* Percentage (%) of Caseload 2023 25.5% 2024 +724 24% Criminal 23.9% Criminal 953 14.7% ▲ +122 3,982 49% 1,963 38.0% ▲ +541 43.6% 49.3% Civil 998 25% 4.2% ▲ +40 29.4% 25.1% 2024 **Civil Commitments** 2% 2023 44.7% +21 **Civil Commitments** 1.4% 68 <u>1.7%</u> **GRAND TOTAL** 100% 3,982 22.2% 🔺 +724 **GRAND TOTAL** 100% 100%

Filings by Division & Code

% Change +10.3% +67.3% -23.7% -19.4% +40.0% 14.7% +44.2% +20.8% +100.0% -33.3% -100.0% -100.0%	+47 +113 -37 -7 +6 +122 +462 +76 +6 -1 -1
+67.3% -23.7% -19.4% +40.0% 14.7% +44.2% +20.8% +100.0% -33.3% -100.0%	+113 -37 -7 +6 +122 +462 +76 +6 -1
-23.7% -19.4% +40.0% 14.7% +44.2% +20.8% +100.0% -33.3% -100.0%	-37 -7 +6 +122 +462 +76 +6 -1
-19.4% +40.0% 14.7% +44.2% +20.8% +100.0% -33.3% -100.0% -100.0%	-7 +6 +122 +462 +76 +6 -1
+40.0% 14.7% +44.2% +20.8% +100.0% -33.3% -100.0%	+6 +122 +462 +76 +6 -1
14.7% +44.2% +20.8% +100.0% -33.3% -100.0% -100.0%	+122 +462 +76 +6 -1
+44.2% +20.8% +100.0% -33.3% -100.0% -100.0%	+462 +76 +6 -1
+20.8% +100.0% -33.3% -100.0%	+76 +6 -1 -1
+100.0% -33.3% -100.0% -100.0%	+6 -1 -1
-33.3% -100.0% -100.0%	-1 -1
-100.0% -100.0%	-1
-100.0%	
	-1
38.0%	
	+541
+33.8%	+71
	-28
	+6
	-20
	-16
+16.7%	+4
-	+20
+5.9%	+1
+7.1%	+1
	-
	-
-25.0%	-2
	-
	-
-	+2
-	+1
-	+1
-100.0%	-1
4.2%	+40
+47.8%	+11
	+16
-100.0%	-6
44.7%	+21
22.2%	+724
	+33.8% -9.2% +2.9% -19.4% -31.4% +16.7% - +5.9% +7.1% -25.0% 100.0% 4.2% +47.8% +88.9% -100.0% 44.7%

Category	Summary	Change	% Change	Absolute Change
Felony	281	▼	+66.3%	+112
Garnishment	280	▼	-9.1%	-28
General Civil	339	A	+29.4%	+77
Infraction/Civil Violation	1,530	A	+43.9%	+467
Landlord /Tenant	211	▼	+2.4%	+5
Misdemeanor	945	A	+15.0%	+123

^{*} Compared to same time period as previous year

^{**} Case Type Categories are defined in the 2017 Virginia Judicial Workload Assessment

Franklin CityDistrict: 5 FIPS: 620

January 2024 thru December 2024 Filings (Compared to January 2023 thru December 2023)

Other	353	A	-9.5%	-37
Protective Orders	43	A	+13.2%	+5
GRAND TOTAL	3,982	A	22.2%	+724

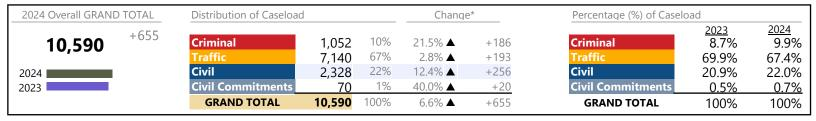
^{*} Compared to same time period as previous year

^{**} Case Type Categories are defined in the 2017 Virginia Judicial Workload Assessment

Isle of Wight

January 2024 thru December 2024 Filings (Compared to January 2023 thru December 2023)

District: 5 FIPS: 093



Filings by Division & Code

Division	Case Type Description	Code	Summary	Change	% Change	Absolute Change
Criminal	Misdemeanor	M	568	A	+8.0%	+42
Criminal	Felony	F	370	A	+56.8%	+134
	Capias	CA	54	A	+20.0%	+9
	Civil Violation	CV	32	A	+39.1%	+9
	Show Cause	SC	28	▼	-22.2%	-8
	Total		1,052	A	21.5%	+186
Traffic	Infraction	I	5,375	A	+3.0%	+157
Hallic	Misdemeanor	M	1,535	A	+5.2%	+76
	Capias	CA	181	▼	-18.5%	-41
	Show Cause	SC	34	A	+3.0%	+1
	Felony	F	12	A	+20.0%	+2
	Civil Violation	CV	2	▼	-60.0%	-3
	Other	0	1	A	-	+1
	Total		7,140	A	2.8%	+193
Civil	Warrant in Debt	WD	934	A	+39.6%	+265
GIVII	Garnishment	GA	586	A	+7.1%	+39
	Unlawful Detainer	UD	481	▼	-20.6%	-125
	Admin License	AL	75	A	+2.7%	+2
	Other	OT	58	A	+23.4%	+11
	Protective Order	PO	44	A	+100.0%	+22
	Preliminary Protective Order	PP	41	A	+156.3%	+25
	Abstract	AJ	18	A	+20.0%	+3
	Detinue	DT	18	▼	-14.3%	-3
	Show Cause	SC	18	A	+200.0%	+12
	Bond Forfeiture	BF	16	A	+300.0%	+12
	Impoundment	IM	15	▼	-16.7%	-3
	Interrogatory	IN	9	▼	-35.7%	-5
	Motion for Judgment	MJ	6	▼	-14.3%	-1
	Capias	CA	4	A	+100.0%	+2
	Counter Claim	СС	1	A	-	+1
	Emergency Substantial Risk Order	SR	1	A	-	+1
	Interrogatory-Not	IC	1	A	-	+1
	Petition-Restore Arms	PR	1	A		+1
	Tenants Assertion	TA	1	▼	-50.0%	-1
	Overweight	OC	0	<u> </u>	-100.0%	-3
	Total		2,328		12.4%	+256
Civil	Temporary Detention Order	TD	52	A	+23.8%	+10
Commitments	Emergency Custody Order	EC	18	A	+125.0%	+10
	Total		70	A	40.0%	+20
	GRAND TOTAL		10,590	A	6.6%	+655

Category	Summary	Change	% Change	Absolute Change
Felony	382	A	+55.3%	+136
Garnishment	595	▼	+6.1%	+34
General Civil	968	A	+37.3%	+263

^{*} Compared to same time period as previous year

^{**} Case Type Categories are defined in the 2017 Virginia Judicial Workload Assessment

January 2024 thru December 2024 Filings (Compared to January 2023 thru December 2023)

Isle of	f Wight
District: 5	FIPS: 093

Landlord /Tenant 482 ▼ -20.7% -7 Misdemeanor 2,103 ▲ +5.9% +7 New to Workload Study 1 ▲ - - Other 564 ▲ +3.9% +	GRAND TOTAL	10,590	A	6.6%	+655
Landlord /Tenant 482 ▼ -20.7% -7 Misdemeanor 2,103 ▲ +5.9% +7 New to Workload Study 1 ▲ - -	Protective Orders	85	A	+123.7%	+47
Landlord /Tenant 482 ▼ -20.7% -1 Misdemeanor 2,103 ▲ +5.9% +7	Other	564	A	+3.9%	+21
Landlord /Tenant 482 ▼ -20.7% -7	New to Workload Study	1	A	-	+1
	Misdemeanor	2,103	A	+5.9%	+118
$S_i = 0$	Landlord /Tenant	482	▼	-20.7%	-126
Infraction/Civil Violation 5.410 A ±3.1%	Infraction/Civil Violation	5,410	A	+3.1%	+161

^{*} Compared to same time period as previous year

^{**} Case Type Categories are defined in the 2017 Virginia Judicial Workload Assessment

Southampton District: 5 FIPS: 175

January 2024 thru December 2024 Filings (Compared to January 2023 thru December 2023)

_ 2024 Overall GRAND TOTA	Distribution of Caseloa	nd	Change* Percentage (%) of Caseload		oad			
11,959 ⁻⁶⁶	3 Criminal	569	5%	19.0% ▲	+91	Criminal	2023 3.8%	2024 4.8%
,	Traffic	10,327	86%	-7.7% T	-863	Traffic	88.7%	86.4%
2024	Civil	1,029	9%	12.8% ▲	+117	Civil	7.2%	8.6%
2023	Civil Commitments	34	0%	-19.0% ▼	-8	Civil Commitments	0.3%	0.3%
	GRAND TOTAL	11,959	100%	-5.3% ▼	-663	GRAND TOTAL	100%	100%

Filings by Division & Code

Division	Case Type Description	Code	Summary	Change	% Change	Absolute Change
Criminal	Misdemeanor	M	367	A	+20.3%	+62
Criminal	Felony	F	148	A	+52.6%	+51
	Capias	CA	24	▼	-35.1%	-13
	Show Cause	SC	16	▼	-48.4%	-15
	Civil Violation	CV	14		+75.0%	+6
	Total		569	A	19.0%	+91
Traffic	Infraction	I	8,903	▼	-8.0%	-771
Trairie	Misdemeanor	M	1,196	▼	-3.2%	-40
	Capias	CA	184	▼	-16.7%	-37
	Show Cause	SC	39	▼	-22.0%	-11
	Felony	F	3	A	+50.0%	+1
	Civil Violation	CV	2	▼	-60.0%	-3
	Restricted Operators License	RL	0	▼	-100.0%	-2
	Total		10,327		-7.7%	-863
Civil	Warrant in Debt	WD	401	A	+29.8%	+92
CIVII	Garnishment	GA	298	A	+8.4%	+23
	Unlawful Detainer	UD	146	▼	-4.6%	-7
	Other	OT	77	A	+6.9%	+5
	Preliminary Protective Order	PP	29	▼	-9.4%	-3
	Protective Order	PO	24	▼	-7.7%	-2
	Admin License	AL	20	A	+122.2%	+11
	Impoundment	IM	8	A	+300.0%	+6
	Interrogatory	IN	6	▼	-33.3%	-3
	Show Cause	SC	5	A	+66.7%	+2
	Overweight	OC	4	A	-	+4
	Abstract	AJ	3	▼	-70.0%	- 7
	Detinue	DT	3	▼	-50.0%	-3
	Bond Forfeiture	BF	2	\leftrightarrow		-
	Tenants Assertion	TA	2	A	-	+2
	Motion for Judgment	MJ	1	▼	-50.0%	-1
	Petition-Restore Arms	PR	0		-100.0%	-2
	Total		1,029		12.8%	+117
Civil	Temporary Detention Order	TD	21	▼	-19.2%	-5
Commitments	Emergency Custody Order	EC	13	▼	-18.8%	-3
	Total		34	▼	-19.0%	-8
	GRAND TOTAL		11,959	▼	-5.3%	-663

Category	Summary	Change	% Change	Absolute Change
Felony	151	A	+52.5%	+52
Garnishment	304	▼	+7.0%	+20
General Civil	412	▼	+28.0%	+90
Infraction/Civil Violation	8,923	A	-7.9%	-764
Landlord /Tenant	148	A	-3.3%	-5
Misdemeanor	1,563	▼	+1.3%	+20
Other	405	A	-14.9%	-71

^{*} Compared to same time period as previous year

^{**} Case Type Categories are defined in the 2017 Virginia Judicial Workload Assessment

SouthamptonDistrict: 5 FIPS: 175

 Protective Orders
 53
 ▼
 -8.6%
 -5

 GRAND TOTAL
 11,959
 ▼
 -5.3%
 -663

^{*} Compared to same time period as previous year

^{**} Case Type Categories are defined in the 2017 Virginia Judicial Workload Assessment

January 2024 thru December 2024 Filings (Compared to January 2023 thru December 2023)

Suffolk

District: 5 FIPS: 800

2024 Overall GRAND TOTAL	Distribution of Caseload	d Change*			Percentage (%) of Caselo	ad		
22,448 +2,585	Criminal Traffic	3,673 8,298	16% 37%	4.3% ▲ 23.3% ▲	+150 +1,568	Criminal Traffic	<u>2023</u> 17.7% 33.9%	2024 16.4% 37.0%
2024	Civil	9,914	44%	9.5% ▲	+861	Civil	45.6%	44.2%
2023	Civil Commitments	563	3%	1.1% ▲	+6	Civil Commitments	2.8%	2.5%
	GRAND TOTAL	22,448	100%	13.0% ▲	+2,585	GRAND TOTAL	100%	100%

Division	Case Type Description	Code	Summary	Change	% Change	Absolute Change
Criminal	Misdemeanor	M	2,228	A	+5.4%	+115
Criminal	Felony	F	1,050	A	+5.3%	+53
	Capias	CA	225	A	+7.7%	+16
	Show Cause	SC	94	▼	-25.4%	-32
	Civil Violation	CV	76	▼	-2.6%	-2
	Total		3,673	A	4.3%	+150
Traffic	Infraction	I	4,649	A		+474
Hanne	Misdemeanor	M	2,240	A	- = 515 7 6	+461
	Civil Violation	CV	1,135	A	+143.6%	+669
	Capias	CA	183	▼	-16.4%	-36
	Show Cause	SC	75	▼	-5.1%	-4
	Felony	F	16		+33.3%	+4
	Total		8,298	A	23.3%	+1,568
Civil	Warrant in Debt	WD	4,027	A	+26.0%	+832
CIVII	Garnishment	GA	2,833	A	+6.0%	+160
	Unlawful Detainer	UD	1,504	A	+0.9%	+14
	Other	OT	411	A	+6.2%	+24
	Preliminary Protective Order	PP	185	V	-2.1%	-4
	Protective Order	PO	143	A	+10.0%	+13
	Zoning Violation	ZO	129	▼	-18.4%	-29
	Overweight	OC	113	A	+32.9%	+28
	Show Cause	SC	112	\leftrightarrow		-
	Detinue	DT	106	▼	-50.5%	-108
	Abstract	AJ	93	▼	-38.8%	-59
	Admin License	AL	88	▼	-2.2%	-2
	Motor Carrier	MC	59	A	+18.0%	+9
	Interrogatory	IN	46	A	+7.0%	+3
	Motion for Judgment	MJ	39	▼	_5.570	-12
	Tenants Assertion	TA	15	A	+87.5%	+7
	Counter Claim	CC	6	▼	-33.3%	-3
	Capias	CA	2	▼	-50.0%	-2
	Bond Forfeiture	BF	1	▼	-88.9%	-8
	Impoundment	IM	1	A	-	+1
	Petition-Restore Arms	PR	1	▼	-66.7%	-2
	Third Party Claim	TH	0		-100.0%	-1
	Total		9,914	A	9.5%	+861
Civil	Temporary Detention Order	TD	228	▼	101=70	-41
Commitments	Emergency Custody Order	EC	178	A	- ==10.0	+33
Committeetts	Mental Commitment	MC	147	A	+7.3%	+10
	Medical Emergency Temporary Detention Order	MT	7	A	+133.3%	+4
	Medical Emergency Custody Order	ME	3	\leftrightarrow		-
	Total		563	A	1.1%	+6
	GRAND TOTAL		22,448	A	13.0%	+2,585
					-	

^{*} Compared to same time period as previous year

^{**} Case Type Categories are defined in the 2017 Virginia Judicial Workload Assessment

January 2024 thru December 2024 Filings (Compared to January 2023 thru December 2023)

Suffolk
District: 5 FIPS: 800

Filings by Major Case Category**				
Category	Summary	Change	% Change	Absolute Change
Felony	1,066	A	+5.6%	+57
Garnishment	2,879	A	+6.0%	+163
General Civil	4,259	▼	+21.3%	+748
Infraction/Civil Violation	6,032	A	+24.3%	+1,178
Landlord /Tenant	1,519	A	+1.4%	+21
Misdemeanor	4,597	A	+13.5%	+547
Other	1,768	A	-7.2%	-138
Protective Orders	328	A	+2.8%	+9
GRAND TOTAL	22,448	A	13.0%	+2,585


^{*} Compared to same time period as previous year

^{**} Case Type Categories are defined in the 2017 Virginia Judicial Workload Assessment

Brunswick

January 2024 thru December 2024 Filings (Compared to January 2023 thru December 2023)

District: 6 FIPS: 025



Filings by Division & Code

Division	Case Type Description	Code	Summary	Change	% Change	Absolute Change
Criminal	Misdemeanor	M	351	A	+0.9%	+3
Criminal	Felony	F	158	A	+51.9%	+54
	Capias	CA	30	A	+114.3%	+16
	Show Cause	SC	23	A	+21.1%	+4
	Civil Violation	CV	17	A	+54.5%	+6
	Total		579	A	16.7%	+83
Traffic	Infraction	I	21,687	A	+11.7%	+2,276
Hairic	Misdemeanor	M	5,284	A	+1.4%	+74
	Felony	F	16	A	+60.0%	+6
	Capias	CA	13	A	+85.7%	+6
	Civil Violation	CV	5	\leftrightarrow		-
	Restricted Operators License	RL	3	A	-	+3
	Other	0	1	A	-	+1
	Show Cause	SC	1	A	-	+1
	Total		27,010	A	9.6%	+2,367
Civil	Warrant in Debt	WD	448	A	+60.6%	+169
Civii	Garnishment	GA	286	A	+9.2%	+24
	Unlawful Detainer	UD	104	A	+30.0%	+24
	Admin License	AL	32	A	+39.1%	+9
	Other	OT	27	A	-25.0%	-9
	Overweight	OC	20	▼	-23.1%	-6
	Preliminary Protective Order	PP	17	A	+13.3%	+2
	Motor Carrier	MC	14	A	+75.0%	+6
	Impoundment	IM	10	A	+400.0%	+8
	Bond Forfeiture	BF	6	▼	-40.0%	-4
	Detinue	DT	6	A	+50.0%	+2
	Motion for Judgment	MJ	4	A	+100.0%	+2
	Protective Order	PO	4	▼	-42.9%	-3
	Interrogatory	IN	3	A	+50.0%	+1
	Show Cause	SC	2	A	-	+2
	Tenants Assertion	TA	1	A	-	+1
	Abstract	AJ	0	▼	-100.0%	-2
	Petition-Restore Arms	PR	0	▼	-100.0%	-1
	Total		984	A	29.6%	+225
Civil	Temporary Detention Order	TD	23	▼	-14.8%	-4
Commitments	Emergency Custody Order	EC	7	▼	-30.0%	-3
	Mental Commitment	MC	1	▼	-50.0%	-1
	Total		31	▼	-20.5%	-8
	GRAND TOTAL		28,604	A	10.3%	+2,667

Category	Summary	Change	% Change	Absolute Change
Felony	174	A	+52.6%	+60
Garnishment	289	A	+9.5%	+25
General Civil	466	A	+60.1%	+175
Infraction/Civil Violation	21,744	A	+11.7%	+2,283

^{*} Compared to same time period as previous year

^{**} Case Type Categories are defined in the 2017 Virginia Judicial Workload Assessment

CPSS - GCMS CASELOAD STATISTICS OF THE GENERAL DISTRICT COURTS
January 2024 thru December 2024 Filings (Compared to January 2023 thru December 2023)

Bru	ınswi	c	K
District: 6	FIDS:	กว	5

GRAND TOTAL	28,604	A 10.39	% +2,667
Protective Orders	21	▼ -4.5°	% -1
Other	167	+13.6	% +20
Misdemeanor	5,638	+1.4	% +80
Landlord /Tenant	105	▲ +31.3′	% +25

^{*} Compared to same time period as previous year

^{**} Case Type Categories are defined in the 2017 Virginia Judicial Workload Assessment

Emporia

January 2024 thru December 2024 Filings (Compared to January 2023 thru December 2023)

District: 6 FIPS: 595

2024 Overall GRAND TOTAL Distribution of Caseload Change* Percentage (%) of Caseload 2023 6.0% 2024 +226 7.1% 7% Criminal 20.8% Criminal 626 +108 8,827 78% -1.3% **▼** 78.1% 6,898 -93 81.3% Civil Civil 14.5% 1,280 15% 20.3% +216 12.4% 2024 -17.9<u>%</u> 🔻 **Civil Commitments** 0% 2023 **Civil Commitments** 0.3% 0.3% 23 **GRAND TOTAL** 8,827 100% 2.6% +226 **GRAND TOTAL** 100% 100%

Filings by Division & Code

Division	Case Type Description	Code	Summary	Change	% Change	Absolute Change
Criminal	Misdemeanor	M	351	A	+27.2%	+75
Criminal	Felony	F	141	A	+11.0%	+14
	Capias	CA	81	A	+6.6%	+5
	Show Cause	SC	37	A	+60.9%	+14
	Civil Violation	CV	16	\leftrightarrow		-
	Total		626	A	20.8%	+108
Traffic	Infraction	I	5,819	A	+4.4%	+244
Haine	Misdemeanor	M	1,051	▼	-24.4%	-340
	Capias	CA	15	A	+15.4%	+2
	Show Cause	SC	5	A	+25.0%	+1
	Felony	F	4	▼	-33.3%	-2
	Other	0	4		+100.0%	+2
	Total		6,898	▼	-1.3%	-93
Civil	Interrogatory	IN	364	A	+4.9%	+17
CIVII	Warrant in Debt	WD	349	A	+56.5%	+126
	Garnishment	GA	263	A	+16.4%	+37
	Detinue	DT	169	A	+55.0%	+60
	Unlawful Detainer	UD	71	▼	-34.3%	-37
	Other	OT	19			-
	Preliminary Protective Order	PP	14	A	+250.0%	+10
	Admin License	AL	10	A	+66.7%	+4
	Protective Order	PO	8	A	-	+8
	Bond Forfeiture	BF	5	\Leftrightarrow		-
	Show Cause	SC	5	▼	-54.5%	-6
	Capias	CA	1	▼	-50.0%	-1
	Impoundment	IM	1_	▼	-50.0%	-1
	Tenants Assertion	TA	1	A	-	+1
	Motion for Judgment	MJ	0	▼	-100.0%	-2
	Total		1,280	A	20.3%	+216
Civil	Temporary Detention Order	TD	17	▼	-15.0%	-3
Commitments	Emergency Custody Order	EC	6	▼	-14.3%	-1
——	Mental Commitment	MC	0	▼	-100.0%	-1
	Total		23	▼	-17.9%	-5
	GRAND TOTAL		8,827	A	2.6%	+226

Category	Summary	Change	% Change	Absolute Change
Felony	145	▼	+9.0%	+12
Garnishment	627	A	+9.4%	+54
General Civil	522	A	+54.9%	+185
Infraction/Civil Violation	5,839	A	+4.4%	+246
Landlord /Tenant	72	A	-33.3%	-36
Misdemeanor	1,402	A	-15.9%	-265
Other	198	▼	+6.5%	+12
Protective Orders	22	A	+450.0%	+18

^{*} Compared to same time period as previous year

^{**} Case Type Categories are defined in the 2017 Virginia Judicial Workload Assessment

Emporia January 2024 thru December 2024 Filings (Compared to January 2023 thru December 2023) District: 6 FIPS: 595


8,827 +226 **GRAND TOTAL** 2.6%

^{*} Compared to same time period as previous year

Greensville

January 2024 thru December 2024 Filings (Compared to January 2023 thru December 2023)

District: 6 FIPS: 081



Filings by Division & Code

Division	Case Type Description	Code	Summary	Change	% Change	Absolute Change
Criminal	Misdemeanor	M	129	▼	-23.2%	-39
Criminai	Felony	F	116	▼	-18.9%	-27
	Capias	CA	32	▼	-25.6%	-11
	Show Cause	SC	22	A	+10.0%	+2
	Civil Violation	CV	5	▼	-61.5%	-8
	Total		304	▼	-21.4%	-83
Traffic	Infraction	I	9,884	▼	-5.4%	-561
Traine	Misdemeanor	M	4,529	▼	-12.2%	-628
	Capias	CA	57	A	+32.6%	+14
	Show Cause	SC	10	A	+233.3%	+7
	Felony	F	7	▼	-22.2%	-2
	Other	0	5	A	-	+5
	Civil Violation	CV	0	▼	-100.0%	-2
	Total		14,492	▼	-7.5%	-1,167
Civil	Interrogatory	IN	624	A	+4.9%	+29
<u> </u>	Warrant in Debt	WD	312	A	+35.7%	+82
	Garnishment	GA	184	▼	-2.6%	-5
	Unlawful Detainer	UD	76	▼	-7.3%	-6
	Other	OT	26	A	-10.3%	-3
	Preliminary Protective Order	PP	13	A	+30.0%	+3
	Show Cause	SC	12	A	+20.0%	+2
	Admin License	AL	5	▼	-50.0%	-5
	Bond Forfeiture	BF	5	A	+25.0%	+1
	Motion for Judgment	MJ	4	A	+300.0%	+3
	Protective Order	PO	4	\leftrightarrow		-
	Detinue	DT	3	\leftrightarrow		-
	Tenants Assertion	TA	3	A	-	+3
	Overweight	OC	2	▼	-33.3%	-1
	Impoundment	IM	1	↔	100.001	-
	Capias	CA	0	<u>▼</u>	-100.0%	-2
	Petition-Restore Arms	PR	0	<u> </u>	-100.0%	-1
	Total		1,274		8.5%	+100
Civil	Temporary Detention Order	TD	33	A	+32.0%	+8
Commitments	Mental Commitment	MC	27	▼	-10.0%	-3
	Emergency Custody Order	EC	24		+50.0%	+8
	Total		84	A	18.3%	+13
	GRAND TOTAL		16,154	V	-6.6%	-1,137

Category	Summary	Change	% Change	Absolute Change
Felony	123	▼	-19.1%	-29
Garnishment	808	A	+3.1%	+24
General Civil	323	A	+36.9%	+87
Infraction/Civil Violation	9,896	A	-5.4%	-567
Landlord /Tenant	79	A	-3.7%	-3
Misdemeanor	4.658	▼	-12 5%	-667

^{*} Compared to same time period as previous year

^{**} Case Type Categories are defined in the 2017 Virginia Judicial Workload Assessment

CPSS - GCMS CASELOAD STATISTICS OF THE GENERAL DISTRICT COUR
--

January 2024 thru December 2024 Filings (Compared to January 2023 thru December 2023)

GreensvilleDistrict: 6 FIPS: 081

Other	250	A	+6.4%	+15
Protective Orders	17	A	+21.4%	+3
GRAND TOTAL	16,154	▼	-6.6%	-1,137


^{*} Compared to same time period as previous year

^{**} Case Type Categories are defined in the 2017 Virginia Judicial Workload Assessment

Hopewell

January 2024 thru December 2024 Filings (Compared to January 2023 thru December 2023)

District: 6 FIPS: 670



Division	Case Type Description	Code	Summary	Change	% Change	Absolute Change
Criminal	Misdemeanor	M	731	A	+14.4%	+92
Criminal	Felony	F	502	A	+10.6%	+48
	Capias	CA	154	▼	-1.9%	-3
	Show Cause	SC	59	A	+22.9%	+11
	Civil Violation	CV	12	▼	-29.4%	-5
	Motion	MO	1	A	-	+1
	Total		1,459	A	11.0%	+144
Traffic	Infraction	I	8,560	▼	-15.2%	-1,539
Hailic	Misdemeanor	M	1,678		-23.8%	-525
	Capias	CA	75	▼	-8.5%	-7
	Show Cause	SC	22	▼	-37.1%	-13
	Felony	F	18	▼	-5.3%	-1
	Civil Violation	CV	0	▼	-100.0%	-1
	Total		10,353	▼	-16.8%	-2,086
Civil	Warrant in Debt	WD	1,283	A	+57.0%	+466
CIVII	Garnishment	GA	980	▼	-3.5%	-36
	Unlawful Detainer	UD	915	A	+7.5%	+64
	Preliminary Protective Order	PP	86	A	+22.9%	+16
	Other	OT	84	A	+64.7%	+33
	Protective Order	PO	45	A	+25.0%	+9
	Show Cause	SC	40	▼	-9.1%	-4
	Abstract	AJ	20	A	+66.7%	+8
	Motion for Judgment	MJ	18	▼	-10.0%	-2
	Detinue	DT	15		-58.3%	-21
	Admin License	AL	13	▼	-40.9%	-9
	Interrogatory	IN	11	A	+120.0%	+6
	Tenants Assertion	TA	7	A	+40.0%	+2
	Bond Forfeiture	BF	5	A	+25.0%	+1
	Impoundment	IM	4	A	-	+4
	Petition-Restore Arms	PR	3	▼	-40.0%	-2
	Counter Claim	CC	1	\leftrightarrow		-
	Cross Claim	CR	1	A	-	+1
	Interrogatory-Not	IC	1	▼	-66.7%	-2
	Capias	CA	0	▼	-100.0%	-2
	Restricted Operators License	RL	0	▼	-100.0%	-1
	Total		3,532	A	17.7%	+531
Civil	Mental Commitment	MC	325		-7.7%	-27
Commitments	Emergency Custody Order	EC	134	A	+59.5%	+50
	Temporary Detention Order	TD	85	▼	-2.3%	-2
	Other	ОТ	47	A	+6.8%	+3
	Medical Emergency Temporary Detention Order	MT	2	▼	-60.0%	-3
	Medical Emergency Custody Order	ME	0	▼	-100.0%	-1
	Total		593	A	3.5%	+20
	GRAND TOTAL		15,937	▼	-8.0%	-1,391

^{*} Compared to same time period as previous year

^{**} Case Type Categories are defined in the 2017 Virginia Judicial Workload Assessment

January 2024 thru December 2024 Filings (Compared to January 2023 thru December 2023)

Hopewell District: 6 FIPS: 670


Filings by Major Case Category**				
Category	Summary	Change	% Change	Absolute Change
Felony	520	A	+9.9%	+47
Garnishment	991	A	-2.9%	-30
General Civil	1,326	A	+50.9%	+447
Infraction/Civil Violation	8,572	▼	-15.3%	-1,545
Involuntary Civil Commitments	47	A	+6.8%	+3
Landlord /Tenant	922	A	+7.7%	+66
Misdemeanor	2,409	▼	-15.3%	-434
Other	1,019	A	+3.0%	+30
Protective Orders	131		+23.6%	+25
GRAND TOTAL	15,937	▼	-8.0%	-1,391

^{*} Compared to same time period as previous year

^{**} Case Type Categories are defined in the 2017 Virginia Judicial Workload Assessment

January 2024 thru December 2024 Filings (Compared to January 2023 thru December 2023)

Prince GeorgeDistrict: 6 FIPS: 149



D1 1.1.	Control Description	<u> </u>			04.77	
Division	Case Type Description	Code	Summary	Change	% Change	Absolute Change
Criminal	Misdemeanor	M	889	_	+27.0%	+189
	Felony	F CA	428	*	-8.0% -3.4%	-37 -5
	Capias Show Cause	SC	142	· ·	-3.4% +21.7%	-5 +10
	Civil Violation	CV	56		+181.3%	+10
	Restricted Operators License	RL	45 5	A	+400.0%	+23
	Motion	MO	J 1	A	+400.076	+1
	Total	IVIO .	1,566		13.9%	+191
Traffic	Infraction	I	8,886	A	+27.2%	+1,902
Traffic	Misdemeanor	M	1,838	A	+15.2%	+242
	Capias	CA	79	▼	-22.5%	-23
	Felony	F	23	A	+187.5%	+15
	Show Cause	SC	15	▼	-28.6%	-6
	Restricted Operators License	RL	9	A	+200.0%	+6
	Civil Violation	CV	3	\leftrightarrow		-
	Other	0	1	A	-	+1
	Motion	MO	0		-100.0%	-3
	Total		10,854		24.5%	+2,134
Civil	Warrant in Debt	WD	1,078	_	+7.7%	+77
	Garnishment	GA	902	<u> </u>	-1.7%	-16
	Unlawful Detainer	UD	453		-22.4%	-131
	Other	ОТ	62		-30.3%	-27
	Protective Order	PO	49		-7.5%	-4
	Preliminary Protective Order	PP	44		-30.2%	-19
	Admin License	AL	20		-13.0%	-3
	Show Cause	SC IM	19	*	-57.8% -21.1%	-26 -4
	Impoundment Abstract	AJ	15	¥	-35.7%	-4
	Motion for Judgment	MJ	9 9	¥	-43.8%	-5 -7
	Detinue	DT	6	× ×	+500.0%	+5
	Interrogatory	IN	5	-	-54.5%	-6
	Bond Forfeiture	BF	4	*	-54.576	+4
	Overweight	OC	4		-60.0%	-6
	Motor Carrier	MC	3	À	+200.0%	+2
	Petition-Restore Arms	PR	3	_	-	+3
	Tenants Assertion	TA	3	\leftrightarrow		-
	Interrogatory-Not	IC	2	A	_	+2
	Restricted Operators License	RL	1	▼	-83.3%	-5
	Third Party Claim	TH	1	A	-	+1
	Emergency Substantial Risk Order	SR	0	▼	-100.0%	-1
	Total		2,692	▼	-5.8%	-166
Civil	Emergency Custody Order	EC	20	A	-	+20
Commitments	Temporary Detention Order	TD	20	A	+100.0%	+10
	Mental Commitment	MC	1	A	-	+1
	Total		41	A	310.0%	+31
	GRAND TOTAL		15,153	A	16.9%	+2,190

^{*} Compared to same time period as previous year

^{**} Case Type Categories are defined in the 2017 Virginia Judicial Workload Assessment

January 2024 thru December 2024 Filings (Compared to January 2023 thru December 2023)

Prince GeorgeDistrict: 6 FIPS: 149

Filings by Major Case Category**				
Category	Summary	Change	% Change	Absolute Change
Felony	451	A	-4.7%	-22
Garnishment	907	▼	-2.4%	-22
General Civil	1,107	A	+7.6%	+78
Infraction/Civil Violation	8,942	A	+27.5%	+1,928
Landlord /Tenant	456	▼	-22.3%	-131
Misdemeanor	2,742	A	+18.9%	+436
New to Workload Study	0	▼	-100.0%	-1
Other	455	A	-10.4%	-53
Protective Orders	93	▼	-19.8%	-23
GRAND TOTAL	15,153	A	16.9%	+2,190

^{*} Compared to same time period as previous year

^{**} Case Type Categories are defined in the 2017 Virginia Judicial Workload Assessment

January 2024 thru December 2024 Filings (Compared to January 2023 thru December 2023)

Surry
District: 6 FIPS: 181

2024 Overall GRAND TOTAL Distribution of Caseload Change* Percentage (%) of Caseload 2023 12.2% 2024 +199 9% Criminal -16.7% **T** Criminal 8.8% 130 -26 1,481 71% 1,054 +183 67.9% 71.2% 21.0% Civil Civil 290 20% 16.9% +42 19.3% 19.6% 2024 ■ **Civil Commitments** 0% 0.0% 0.5% 2023 0 **Civil Commitments** 0.5% **GRAND TOTAL** 1,481 100% 15.5% ▲ +199 **GRAND TOTAL** 100% 100%

Filings by Division & Code

Division	Case Type Description	Code	C	Channa	0/ 6	Absolute Channe
DIVISION	_		Summary	Change	% Change	Absolute Change
Criminal	Misdemeanor	M	86		-7.5%	-7
	Felony	F	17	▼	-62.2%	-28
	Civil Violation	CV	11	A	+83.3%	+ :
	Capias	CA	10	A	+150.0%	+ (
	Show Cause	SC	6		-25.0%	-2
	Total		130	▼	-16.7%	-20
Traffic	Infraction	I	898	A	+24.5%	+177
Hairie	Misdemeanor	M	147	A	+5.0%	+ 7
	Felony	F	4	A	+300.0%	+3
	Show Cause	SC	3	A	+200.0%	+2
	Capias	CA	2	A	+100.0%	+ 1
	Restricted Operators License	RL	0	▼	-100.0%	- 7
	Total		1,054	A	21.0%	+183
Civil	Warrant in Debt	WD	150	A	+40.2%	+43
CIVII	Garnishment	GA	89	A	+4.7%	+4
	Unlawful Detainer	UD	29	A	+70.6%	+12
	Other	OT	7	▼	-53.3%	-8
	Admin License	AL	5	A	+66.7%	+2
	Detinue	DT	2	A	-	+2
	Motion for Judgment	MJ	2	A	-	+2
	Protective Order	PO	2	▼	-71.4%	-[
	Interrogatory	IN	1	A	-	+ 1
	Preliminary Protective Order	PP	1	▼	-91.7%	-11
	Show Cause	SC	1	\leftrightarrow		
	Tenants Assertion	TA	1	A	-	+ 1
	Overweight	OC	0	▼	-100.0%	-1
	Total		290	A	16.9%	+42
Civil	Temporary Detention Order	TD	5	A	+25.0%	+ ′
ommitments	Emergency Custody Order	EC	2	▼	-33.3%	-1
ommitments 	Total		7		0.0%	0
	GRAND TOTAL		1,481		15.5%	+199

Category	Summary	Change	% Change	Absolute Change
Felony	21	A	-54.3%	-25
Garnishment	90	A	+5.9%	+5
General Civil	154	A	+43.9%	+47
Infraction/Civil Violation	909	A	+24.9%	+181
Landlord /Tenant	30	A	+76.5%	+13
Misdemeanor	233	▼	-2.9%	-7
Other	41	A	+2.5%	+1
Protective Orders	3	▼	-84.2%	-16
GRAND TOTAL	1,481	A	15.5%	+199


^{*} Compared to same time period as previous year

^{**} Case Type Categories are defined in the 2017 Virginia Judicial Workload Assessment

January 2024 thru December 2024 Filings (Compared to January 2023 thru December 2023)

Sussex

District: 6 FIPS: 183



Filings by Division & Code

Division	Case Type Description	Code	Summary	Change	% Change	Absolute Change
Criminal	Misdemeanor	M	226	A	+26.3%	+47
Criminai	Felony	F	117	A	+1.7%	+2
	Civil Violation	CV	28	A	+27.3%	+6
	Capias	CA	23	A	+15.0%	+3
	Show Cause	SC	16	A	+23.1%	+3
	Total		410	A	17.5%	+61
Traffic	Infraction	I	14,232	A	+50.7%	+4,789
Hairic	Misdemeanor	M	3,691	A	+5.9%	+204
	Civil Violation	CV	108	A	-	+108
	Capias	CA	95	A	+66.7%	+38
	Show Cause	SC	25	▼	-46.8%	-22
	Felony	F	17	A	+142.9%	+10
	Other	0	2	A	-	+2
	Total		18,170	A	39.3%	+5,129
Civil	Warrant in Debt	WD	346	A	+29.1%	+78
CIVII	Garnishment	GA	226	▼	-1.3%	-3
	Unlawful Detainer	UD	61	A	+24.5%	+12
	Other	ОТ	17	A	+21.4%	+3
	Admin License	AL	16	▼	-11.1%	-2
	Preliminary Protective Order	PP	12	▼	-14.3%	-2
	Impoundment	IM	7	▼	-36.4%	-4
	Motion for Judgment	MJ	5	A	+400.0%	+4
	Abstract	AJ	4	A	-	+4
	Detinue	DT	3	A	+50.0%	+1
	Overweight	OC	3	▼	-25.0%	-1
	Protective Order	PO	2	▼	-80.0%	-8
	Tenants Assertion	TA	2	A	+100.0%	+1
	Interrogatory	IN	1	A	-	+1
	Show Cause	SC	1	\leftrightarrow		-
	Bond Forfeiture	BF	0	▼	-100.0%	-4
	Capias	CA	0	▼	-100.0%	-1
	Mechanic's Lien	ML	0		-100.0%	-1
	Total		706	A	12.4%	+78
Civil	Temporary Detention Order	TD	20	\Leftrightarrow		-
Commitments	Emergency Custody Order	EC	6	\Leftrightarrow		-
	Medical Emergency Custody Order	ME	1	\leftrightarrow		-
	Mental Commitment	MC	1		_	+1
	Total		28	A	3.7%	+1
	GRAND TOTAL		19,314	A	37.5%	+5,269

Category	Summary	Change	% Change	Absolute Change
Felony	134	A	+9.8%	+12
Garnishment	227	A	-0.9%	-2
General Civil	357	A	+29.3%	+81
Infraction/Civil Violation	14,373	A	+51.8%	+4,904

^{*} Compared to same time period as previous year

^{**} Case Type Categories are defined in the 2017 Virginia Judicial Workload Assessment

January 2024 thru December 2024 Filings (Compared to January	December 2024 Filings (Compared to January 2022 thru December 2022)		District: 6	Sussex FIPS: 183
Loodland (Tanant	(2)		. 26.00/	. 12
Landlord /Tenant	63	A	+26.0%	+13
Misdemeanor	3,917	A	+6.8%	+251
Other	229	A	+9.6%	+20
Protective Orders	14	▼	-41.7%	-10
GRAND TOTAL	19.314	A	37.5%	+5.269

^{*} Compared to same time period as previous year

^{**} Case Type Categories are defined in the 2017 Virginia Judicial Workload Assessment

Newport News-Civil

District: 7 FIPS: 703

2024 Overall GRAND TOTAL Distribution of Caseload Change* Percentage (%) of Caseload 2023 0.0% 2024 +708 0% 0.0% Criminal -80.0% **T Criminal** 32,886 Civil 97% 31,855 2.0% 🛦 96.9% +611 97.1% **Civil Commitments** 3% **Civil Commitments** 1,030 10.9% +101 2.9% 3.1% 2024 2023 **GRAND TOTAL** 32,886 100% +708 100% 2.2% **GRAND TOTAL** 100%

Filings by Division & Code

Division Case Type Description Code Summary Change		
y,	% Change	Absolute Change
Criminal Show Cause SC 1	>	_
Capias CA 0	-100.0%	-3
Misdemeanor M 0 ▼	-100.0%	-1
Total 1 ▼	-80.0%	-4
Civil Garnishment GA 10,496	-5.2%	-577
Unlawful Detainer UD 9,613 ▼	-3.3%	-333
Warrant in Debt WD 8,252 ▲	+28.3%	+1,821
Other	+19.1%	+165
Motion for Judgment MJ 675 ▼	-1.0%	-7
Preliminary Protective Order PP 488	+11.4%	+50
Show Cause SC 440 ▼	-40.9%	-305
Protective Order PO 351	+14.0%	+43
Interrogatory IN 211 ▼	-24.6%	-69
Abstract AJ 187 ▼	-15.0%	-33
Detinue DT 53 ▼	-74.1%	-152
Tenants Assertion TA 47	+51.6%	+16
Counter Claim CC 8 ▼	-33.3%	-4
Petition-Restore Arms PR 2	-33.3%	-1
Bond Forfeiture BF 1	_	+1
Emergency Substantial Risk Order SR 1	-	+1
Cross Claim CR 0 ▼	-100.0%	-1
Petition to Require Blood Test BT 0	-100.0%	-1
Third Party Claim TH 0 ▼	-100.0%	-3
Total 31,855 ▲	2.0%	+611
Civil Temporary Detention Order TD 602 ▼	-3.5%	-22
Commitments Emergency Custody Order EC 426	+39.7%	+121
Medical Emergency Temporary Detention Order MT 1	_	+1
Mental Commitment MC 1	_	+1
Total 1,030 ▲	10.9%	+101
GRAND TOTAL 32,886 ▲	2.2%	+708


Category	Summary	Change	% Change	Absolute Change
Garnishment	10,707	▼	-5.7%	-646
General Civil	9,002	▼	+22.7%	+1,666
Landlord /Tenant	9,660	A	-3.2%	-317
Misdemeanor	0	▼	-100.0%	-1
New to Workload Study	1	A	-	+1
Other	2,677	A	-3.2%	-88
Protective Orders	839	A	+12.5%	+93
GRAND TOTAL	32,886	A	2.2%	+708

^{*} Compared to same time period as previous year

^{**} Case Type Categories are defined in the 2017 Virginia Judicial Workload Assessment

Newport News-Criminal

District: 7 FIPS: 701



Filings by Division & Code

Division	Case Type Description	Code	Summary	Change	% Change	Absolute Change
Criminal	Misdemeanor	M	6,296	A	+3.8%	+231
Criminal	Felony	F	2,526	▼	-11.2%	-320
	Show Cause	SC	153	▼	-1.3%	-2
	Civil Violation	CV	142	▼	-13.9%	-23
	Capias	CA	130	▼	-9.7%	-14
	Motion	MO	0	▼	-100.0%	-1
	Restricted Operators License	RL	0		-100.0%	-10
	Total		9,247	▼	-1.5%	-139
Traffic	Infraction	I	284	A	+18.8%	+45
Hailic	Misdemeanor	M	143	A	+7.5%	+10
	Felony	F	18	▼	-14.3%	-3
	Capias	CA	1	A		+1
	Civil Violation	CV	1	A	-	+1
	Show Cause	SC	1	A	_	+1
	Total		448	A	14.0%	+55
Civil	Garnishment	GA	7		-	+7
Civii	Bond Forfeiture	BF	6	▼	-62.5%	-10
	Admin License	AL	2	A	-	+2
	Other	OT	2	A	-	+2
	Impoundment	IM	1	A		+1
	Preliminary Protective Order	PP	0		-100.0%	-1
	Total		18	A	5.9%	+1
	GRAND TOTAL		9,713	▼	-0.8%	-83

Category	Summary	Change	% Change	Absolute Change
Felony	2,544	▼	-11.3%	-323
Garnishment	7	A	-	+7
General Civil	2	A	-	+2
Infraction/Civil Violation	427	A	+5.7%	+23
Misdemeanor	6,439	▼	+3.7%	+231
Other	294	A	-7.0%	-22
Protective Orders	0	▼	-100.0%	-1
GRAND TOTAL	9,713	▼	-0.8%	-83

^{*} Compared to same time period as previous year

^{**} Case Type Categories are defined in the 2017 Virginia Judicial Workload Assessment

Newport News-Traffic

District: 7 FIPS: 702

2024 Overall GRAND TOTAL Distribution of Caseload Percentage (%) of Caseload Change* 2023 10.7% 2024 +2,612 8% Criminal -12.7% **▼** Criminal 8.3% 1,831 -267 22,185 90% 89.6% 19,876 18.3% ▲ +3,07185.9% Civil Civil 2% 478 -192 3.4% 2.2% 2024 **GRAND TOTAL** 2023 22,185 100% 13.3% 🔺 +2,612 **GRAND TOTAL** 100% 100%

Filings by Division & Code

Case Type Description	Code	Summary	Change	% Change	Absolute Change
Misdemeanor	M	1.302	▼	-15.4%	-237
Civil Violation	CV		▼	-21.5%	-58
Felony	F		A	+9.9%	+16
Show Cause	SC		A	+2.2%	+2
Restricted Operators License	RL		A	+100.0%	+13
Capias	CA	18	▼	-25.0%	-6
Motion	MO	4	A	+300.0%	+3
Total		1,831	▼	-12.7%	-267
Infraction	I	13,905	A	+20.5%	+2,361
Misdemeanor	M		A	+15.7%	+699
Other	0		▼	-11.9%	-76
Civil Violation	CV		A	+192.3%	+100
Felony	F	89	▼	-4.3%	-4
Show Cause	SC	13	▼	-13.3%	-2
Capias	CA	2	▼	-77.8%	-7
Restricted Operators License	RL	2	\Leftrightarrow		-
Total		19,876	A	18.3%	+3,071
Admin License	AL	383	▼	-33.0%	-189
Impoundment	IM	54	▼	-10.0%	-6
Bond Forfeiture	BF	21	A	+5.0%	+1
Other	OT	20	A	+11.1%	+2
Total		478	▼	-28.7%	-192
GRAND TOTAL		22,185	A	13.3%	+2,612
	Misdemeanor Civil Violation Felony Show Cause Restricted Operators License Capias Motion Total Infraction Misdemeanor Other Civil Violation Felony Show Cause Capias Restricted Operators License Total Admin License Impoundment Bond Forfeiture Other Total	Misdemeanor Civil Violation Civil Violation Felony Felony Show Cause Restricted Operators License Capias Motion Total Infraction Misdemeanor Other Civil Violation Felony Felony Felony Show Cause Capias CA Restricted Operators License Total Admin License Impoundment Bond Forfeiture Other	Misdemeanor M 1,302 Civil Violation CV 212 Felony F 177 Show Cause SC 92 Restricted Operators License RL 26 Capias CA 18 Motion MO 4 Total 1,831 Infraction I 13,905 Misdemeanor M 5,148 Other O 565 Civil Violation CV 152 Felony F 89 Show Cause SC 13 Capias CA 2 Restricted Operators License RL 2 Total 19,876 Admin License AL 383 Impoundment IM 54 Bond Forfeiture BF 21 Other OT 20 Total 478	Misdemeanor M 1,302 ▼ Civil Violation CV 212 ▼ Felony F 177 ▲ Show Cause SC 92 ▲ Restricted Operators License RL 26 ▲ Capias CA 18 ▼ Motion MO 4 ▲ Infraction I 1,831 ▼ Infraction I 13,905 ▲ Misdemeanor M 5,148 ▲ Other O 565 ▼ Civil Violation CV 152 ▲ Felony F 89 ▼ Show Cause SC 13 ▼ Capias CA 2 ▼ Restricted Operators License RL 2 ▼ Total 19,876 ▲ Admin License AL 383 ▼ Impoundment IM 54 ▼	Misdemeanor M 1,302 ▼ -15.4% Civil Violation CV 212 ▼ -21.5% Felony F 177 ▲ +9.9% Show Cause SC 92 ▲ +2.2% Restricted Operators License RL 26 ▲ +100.0% Capias CA 18 ▼ -25.0% Motion MO 4 ▲ +300.0% Motion MO 4 ▲ +300.0% Infraction I 13,905 ▲ +20.5% Misdemeanor M 5,148 ▲ +15.7% Other O 565 ▼ -11.9% Civil Violation CV 152 ▲ +192.3% Felony F 89 ▼ -4.3% Show Cause SC 13 ▼ -13.3% Capias CA 2 ▼ -77.8% Restricted Operators License RL <td< td=""></td<>

Felony 266 ▲ +4.7% General Civil 20 ▲ +11.1% Infraction/Civil Violation 14,834 ▲ +18.6% Misdemeanor 6,478 ▲ +7.9% Other 587 ▲ -25.8%	GRAND TOTAL	22,185	A	13.3%	+2,612
Felony 266 ▲ +4.7% General Civil 20 ▲ +11.1% Infraction/Civil Violation 14,834 ▲ +18.6%	Other	587	A	-25.8%	-204
Felony 266 ▲ +4.7% General Civil 20 ▲ +11.1%	Misdemeanor	6,478	A	+7.9%	+475
Felony 266 ▲ +4.7%	Infraction/Civil Violation	14,834	A	+18.6%	+2,327
	General Civil	20	A	+11.1%	+2
Category Summary Change % Change Absor	Felony	266	A	+4.7%	+12
Cotagonia Change (/ Change Abeal	Category	Summary	Change	% Change	Absolute Change

^{*} Compared to same time period as previous year

^{**} Case Type Categories are defined in the 2017 Virginia Judicial Workload Assessment

Hampton

January 2024 thru December 2024 Filings (Compared to January 2023 thru December 2023)

District: 8 FIPS: 650

2024 Overall GRAND TOTAL	Distribution of Caseload			Change*		Percentage (%) of Caselo	Percentage (%) of Caseload		
49,954 +5,960	Criminal Traffic	6,845 16,345	14% 33%	16.6% ▲ 23.1% ▲	+976 +3,062	Criminal Traffic	2023 13.3% 30.2%	2024 13.7% 32.7%	
2024	Civil Civil Commitments	24,029 2,735	48%	7.6% ▲ 9.2% ▲	+1,691	Civil Civil Commitments	50.8% 5.7%	48.1% 5.5%	
2023	GRAND TOTAL	49,954	100%	13.5% ▲	+5,960	GRAND TOTAL	100%	100%	

Division	Case Type Description	Code	Summary	Change	% Change	Absolute Change
Criminal	Misdemeanor	M	4,200	A	+14.0%	+517
Criminal	Felony	F	1,859	A	+38.0%	+512
	Show Cause	SC	351	▼	-1.4%	-5
	Capias	CA	297	▼	-6.3%	-20
	Civil Violation	CV	138	▼	-16.9%	-28
	Total		6,845	A	16.6%	+976
Traffic	Infraction	I	11,400	A	+22.3%	+2,079
Haine	Misdemeanor	M	4,711	A	+24.8%	+937
	Felony	F	102	A	+32.5%	+25
	Capias	CA	62	A	+37.8%	+17
	Show Cause	SC	57	A	+29.5%	+13
	Restricted Operators License	RL	12	▼	-40.0%	-8
	Other	0	1	A	-	+1
	Civil Violation	CV	0	▼	-100.0%	-2
	Total		16,345	A	23.1%	+3,062
Civil	Warrant in Debt	WD	9,616	A	+24.0%	+1,860
CIVII	Unlawful Detainer	UD	5,712	▼	-14.5%	-972
	Garnishment	GA	5,704	A	+17.2%	+839
	Other	ОТ	587	A		-
	Preliminary Protective Order	PP	474	▼	-15.1%	-84
	Protective Order	РО	337	▼	-9.7%	-36
	Bond Forfeiture	BF	319	A	+52.6%	+110
	Show Cause	SC	291	A	+15.5%	+39
	Motion for Judgment	MJ	235	A	+43.3%	+71
	Admin License	AL	232	▼	-2.9%	-7
	Abstract	AJ	164	▼	-13.7%	-26
	Interrogatory	IN	138	▼	-21.1%	-37
	Detinue	DT	99	▼	-43.1%	-75
	Tenants Assertion	TA	68	A	+25.9%	+14
	Counter Claim	CC	39	A	+8.3%	+3
	Impoundment	IM	6	▼	-14.3%	-1
	Capias	CA	3	▼	-62.5%	-5
	Restricted Operators License	RL	3	A	-	+3
	Petition-Restore Arms	PR	1	▼	-83.3%	-5
	Third Party Claim	TH	1	\leftrightarrow		
	Total		24,029	A	7.6%	+1,691
Civil	Mental Commitment	MC	1,205	▼	-13.7%	-191
Commitments	Temporary Detention Order	TD	922	A	+19.4%	+150
Commitments	Emergency Custody Order	EC	449	A	+140.1%	+262
	Other	ОТ	124	A	+17.0%	+18
	Medical Emergency Temporary Detention Order	MT	35	▼	-16.7%	-7
	Medical Emergency Custody Order	ME	0	▼	-100.0%	-1
	Total		2,735	A	9.2%	+231
	GRAND TOTAL		49,954	A	13.5%	+5,960
			,			- 1 -

^{*} Compared to same time period as previous year

^{**} Case Type Categories are defined in the 2017 Virginia Judicial Workload Assessment

January 2024 thru December 2024 Filings (Compared to January 2023 thru December 2023)

Hampton
District: 8 FIPS: 650

Filings by Major Case Category**				
Category	Summary	Change	% Change	Absolute Change
Felony	1,961	A	+37.7%	+537
Garnishment	5,842	▼	+15.9%	+802
General Civil	10,117	▼	+23.3%	+1,911
Infraction/Civil Violation	11,539	A	+21.6%	+2,050
Involuntary Civil Commitments	124	A	+17.0%	+18
Landlord /Tenant	5,780	A	-14.2%	-958
Misdemeanor	8,926	A	+19.4%	+1,449
Other	4,854	A	+5.9%	+271
Protective Orders	811	▼	-12.9%	-120
GRAND TOTAL	49,954	A	13.5%	+5,960

^{*} Compared to same time period as previous year

^{**} Case Type Categories are defined in the 2017 Virginia Judicial Workload Assessment

Charles CityDistrict: 9 FIPS: 036

January 2024 thru December 2024 Filings (Compared to January 2023 thru December 2023)

2024 Overall GRAND TOTAL	Distribution of Caseload		Change*		Percentage (%) of Caselo	Percentage (%) of Caseload		
1,568 +556	Criminal Traffic	195 1,020	12% 65%	12.1% ▲ 91.0% ▲	+21 +486	Criminal Traffic	<u>2023</u> 17.2% 52.8%	2024 12.4% 65.1%
2024	Civil	347	22%	14.5% ▲	+44	Civil	29.9%	22.1%
2023	Civil Commitments	6	0%	500.0% ▲	+5	Civil Commitments	0.1%	0.4%
	GRAND TOTAL	1,568	100%	54.9% ▲	+556	GRAND TOTAL	100%	100%

Filings by Division & Code

Division	Case Type Description	Code	Summary	Change	% Change	Absolute Change
Criminal	Misdemeanor	M	123	▼	-6.8%	_9
Criminai	Felony	F	35	A	+94.4%	+17
	Civil Violation	CV	16	A	+300.0%	+12
	Capias	CA	14	▼	-22.2%	-4
	Show Cause	SC	6	A	+200.0%	+4
	Restricted Operators License	RL	1	A	-	+ '
	Total		195	A	12.1%	+21
Traffic	Infraction	I	829	A	+104.2%	+423
Hailic	Misdemeanor	M	172	A	+56.4%	+62
	Show Cause	SC	12	A	+100.0%	+6
	Capias	CA	5	▼	-37.5%	-3
	Restricted Operators License	RL	2	\leftrightarrow		-
	Felony	F	0	▼	-100.0%	-2
	Total		1,020	A	91.0%	+486
Civil	Warrant in Debt	WD	182	A	+42.2%	+54
CIVII	Garnishment	GA	95	▼	-3.1%	-3
	Unlawful Detainer	UD	18	▼	-21.7%	-5
	Other	OT	16	▼	+6.7%	+1
	Preliminary Protective Order	PP	10	▼	-23.1%	-3
	Protective Order	PO	10	▼	-23.1%	-3
	Abstract	AJ	4	A	+300.0%	+3
	Interrogatory	IN	4	A	+300.0%	+3
	Detinue	DT	3	A	+50.0%	+1
	Admin License	AL	1	\leftrightarrow		-
	Bond Forfeiture	BF	1	▼	-50.0%	-1
	Counter Claim	CC	1	▼	-66.7%	-2
	Motion for Judgment	MJ	1	A	-	+1
	Show Cause	SC	1	\Leftrightarrow		-
	Tenants Assertion	TA	0		-100.0%	-2
	Total		347	A	14.5%	+44
Civil	Emergency Custody Order	EC	3	A	_	+3
mmitments	Temporary Detention Order	TD	3	A	+200.0%	+2
	Total		6	A	500.0%	+5
	GRAND TOTAL		1,568	A	54.9%	+556

Category	Summary	Change	% Change	Absolute Change
Felony	35	•	+75.0%	+15
Garnishment	99	A		0
General Civil	186	A	+42.0%	+55
Infraction/Civil Violation	845	A	+106.1%	+435
Landlord /Tenant	18	▼	-28.0%	-7
Misdemeanor	298	A	+22.1%	+54
Other	67	A	+17.5%	+10
Protective Orders	20	▼	-23.1%	-6

^{*} Compared to same time period as previous year

^{**} Case Type Categories are defined in the 2017 Virginia Judicial Workload Assessment

January 2024 thru December 2024 Filings (Compared to January 2023 thru December 2023)

Charles CityDistrict: 9 FIPS: 036


GRAND TOTAL 1,568 ▲ 54.9% +556

^{*} Compared to same time period as previous year

Gloucester

January 2024 thru December 2024 Filings (Compared to January 2023 thru December 2023)

District: 9 FIPS: 073



Filings by Division & Code

Absolute Change 5% +114 2% -93 0% -17 5% +48 5% -1 0% +51 7% -661 3% +23 - +30 5% -4 5% -24 2% -9 0% -3 1% -648 5% +83
-93 -98 -98 -98 -98 -98 -17 -58 -48 -19 -661 -68 -4 -68 -4 -68 -24 -9 -9 -3 -648 -648
-17 -5% +48 -5% -1 -1 -6% +51 -661 -661 -6% -23 - +30 -6% -24 -9 -9 -3 -648
6% +48 6% -1 9% +51 7% -661 8% +23 - +30 5% -4 5% -24 2% -9 0% -3 1% -648
5% -1 2% +51 7% -661 3% +23 - +30 5% -4 5% -24 2% -9 3% -3 4% -648
9% +51 7% -661 8% +23 - +30 5% -4 5% -24 2% -9 3% -3 4% -648
7% -661 8% +23 - +30 5% -4 5% -24 2% -9 0% -3
+23 - +30 5% -4 5% -24 2% -9 0% -3
- +30 5% -4 5% -24 2% -9 0% -3
-4 5% -24 2% -9 0% -3 1% -648
5% -24 2% -9 3% -3 4% -648
-9 0% -3 11% -648
-3 1% -648
-648
+83
3% +44
2% -47
-11
7% -16
-2
2% +6
5% -5
3% +5
)% -11
-2
2% +2
5% -4
)% -16
3% +1
)% +1
- +1
)% -3
7% -2
+24
7% -7
1% -12
)% +4
)% -1
)% -16
-589
8 2 5 7 1 2 6 3 0 3 2 6 0 0 7 7 1 1 7 7 4 0 0 0 0 0 0 0 0 0 0 0 0 0 0 0 0 0

Category	Summary	Change	% Change	Absolute Change
Felony	301	▼	-24.4%	-97
Garnishment	506	▼	+7.0%	+33
General Civil	993	A	+7.1%	+66

^{*} Compared to same time period as previous year

^{**} Case Type Categories are defined in the 2017 Virginia Judicial Workload Assessment

CPSS - GCMS CASELOAD STATISTICS OF THE GENERAL DISTRICT COURTS
January 2024 thru December 2024 Filings (Compared to January 2023 thru December 2023)

GloucesterDistrict: 9 FIPS: 073

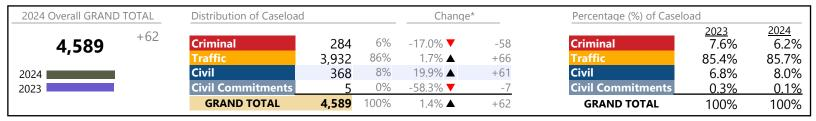
Infraction/Civil Violation	6,215		-9.3%	-634
Landlord /Tenant	247	A	-15.7%	-46
Misdemeanor	2,042	▼	+7.0%	+134
Other	723	A	-5.0%	-38
Protective Orders	134	▼	-5.0%	-7
GRAND TOTAL	11,161	▼	-5.0%	-589

^{*} Compared to same time period as previous year

^{**} Case Type Categories are defined in the 2017 Virginia Judicial Workload Assessment

January 2024 thru December 2024 Filings (Compared to January 2023 thru December 2023)

King & Queen
District: 9 FIPS: 097



Filings by Division & Code

Division	Case Type Description	Code	Summary	Change	% Change	Absolute Change
Criminal	Misdemeanor	M	218	▼	-6.8%	-16
Criminal	Felony	F	36	▼	-29.4%	-15
	Capias	CA	15	▼	-44.4%	-12
	Civil Violation	CV	8	A	+33.3%	+2
	Show Cause	SC	6	▼	-75.0%	-18
	Restricted Operators License	RL	1_		_	+1
	Total		284	▼	-17.0%	-58
Traffic	Infraction	I	3,419	A	+0.1%	+2
Hailic	Misdemeanor	M	496	A	+13.5%	+59
	Capias	CA	9	A	+125.0%	+5
	Show Cause	SC	6	A	+50.0%	+2
	Restricted Operators License	RL	2	▼	-33.3%	-1
	Civil Violation	CV	0	▼	-100.0%	-1
	Total		3,932	A	1.7%	+66
Civil	Warrant in Debt	WD	184	A	+40.5%	+53
CIVII	Garnishment	GA	86	A	+7.5%	+6
	Other	ОТ	29	▼	+3.6%	+1
	Unlawful Detainer	UD	18	▼	-14.3%	-3
	Admin License	AL	17	A	+88.9%	+8
	Preliminary Protective Order	PP	15	A	+36.4%	+4
	Protective Order	PO	10	▼	-23.1%	-3
	Detinue	DT	5	A	+150.0%	+3
	Abstract	AJ	2	\leftrightarrow		-
	Impoundment	IM	2	▼	-66.7%	-4
	Counter Claim	CC	0	▼	-100.0%	-1
	Interrogatory	IN	0	▼	-100.0%	-1
	Petition-Restore Arms	PR	0	▼	-100.0%	-2
	Total		368	A	19.9%	+61
Civil	Temporary Detention Order	TD	5	▼	-54.5%	-6
Commitments	Emergency Custody Order	EC	0	▼	-100.0%	-1 - 7
Commitments	Total		5	▼	-58.3%	-7
	GRAND TOTAL		4,589	A	1.4%	+62

Category	Summary	Change	% Change	Absolute Change
Felony	36	▼	-29.4%	-15
Garnishment	86	▼	+6.2%	+5
General Civil	192	A	+38.1%	+53
Infraction/Civil Violation	3,427	▼	+0.1%	+3
Landlord /Tenant	18	▼	-14.3%	-3
Misdemeanor	717	A	+6.4%	+43
Other	88	▼	-22.1%	-25
Protective Orders	25	A	+4.2%	+1
GRAND TOTAL	4,589	A	1.4%	+62

^{*} Compared to same time period as previous year


^{**} Case Type Categories are defined in the 2017 Virginia Judicial Workload Assessment

January 2024 thru December 2024 Filings (Compared to January 2023 thru December 2023)

King & Queen
District: 9 FIPS: 097

January 2024 thru December 2024 Filings (Compared to January 2023 thru December 2023)

King WilliamDistrict: 9 FIPS: 101



Filings by Division & Code

Division	Case Type Description	Code	Summary	Change	% Change	Absolute Change
Criminal	Misdemeanor	M	301	A	+2.7%	+8
Criminal	Felony	F	102	A	+32.5%	+25
	Capias	CA	32	▼	-3.0%	-1
	Show Cause	SC	14	▼	-30.0%	-6
	Civil Violation	CV	9	▼	-40.0%	-6
	Restricted Operators License	RL	3	A	+200.0%	+2
	Total		461	A	5.0%	+22
Traffic	Infraction	I	3,439	A	+7.4%	+238
Haine	Misdemeanor	M	466	▼	-4.3%	-21
	Capias	CA	5	▼	-73.7%	-14
	Civil Violation	CV	5	▼	-28.6%	-2
	Show Cause	SC	4	▼	-33.3%	-2
	Felony	F	2	▼	-33.3%	-1
	Restricted Operators License	RL	0	▼	-100.0%	-1
	Total		3,921	A	5.3%	+197
Civil	Warrant in Debt	WD	474	A	+47.2%	+152
CIVII	Garnishment	GA	225	A	+19.7%	+37
	Unlawful Detainer	UD	71	▼	-30.4%	-31
	Other	OT	68	A	+25.9%	+14
	Preliminary Protective Order	PP	25	A	+4.2%	+1
	Protective Order	PO	18	A	+5.9%	+1
	Admin License	AL	13	▼	-31.6%	-6
	Impoundment	IM	5	▼	-54.5%	-6
	Abstract	AJ	3	\leftrightarrow		-
	Counter Claim	CC	3	A	+200.0%	+2
	Detinue	DT	3	▼	-25.0%	-1
	Interrogatory	IN	3	\leftrightarrow		-
	Motion for Judgment	MJ	2	A	-	+2
	Petition-Restore Arms	PR	2	A	-	+2
į	Show Cause	SC	1	A	-	+1
	Bond Forfeiture	BF	0	▼	-100.0%	-1
	Total		916	A	22.3%	+167
Civil	Temporary Detention Order	TD	8	A	+14.3%	+1
Commitments	Emergency Custody Order	EC	3	▼	-62.5%	-5
Commitments	Total		11	▼	-26.7%	-4

Category	Summary	Change	% Change	Absolute Change
Felony	104	▼	+30.0%	+24
Garnishment	228	A	+19.4%	+37
General Civil	488	A	+45.7%	+153
Infraction/Civil Violation	3,453	▼	+7.1%	+230
Landlord /Tenant	71	▼	-30.4%	-31
Misdemeanor	770	A	-1.5%	-12
Other	152	A	-12.1%	-21

^{*} Compared to same time period as previous year

^{**} Case Type Categories are defined in the 2017 Virginia Judicial Workload Assessment

January 2024 thru December 2024 Filings (Compared to January 2023 thru December 2023)

King William
District: 9 FIPS: 101

 Protective Orders
 43
 ▲
 +4.9%
 +7.8%

 GRAND TOTAL
 5,309
 ▲
 7.8%
 +382


^{*} Compared to same time period as previous year

^{**} Case Type Categories are defined in the 2017 Virginia Judicial Workload Assessment

Mathews

January 2024 thru December 2024 Filings (Compared to January 2023 thru December 2023)

District: 9 FIPS: 115



Filings by Division & Code

Division	Case Type Description	Code	Summary	Change	% Change	Absolute Change
Criminal	Misdemeanor	M	180	▼	-2.7%	-5
Criminai	Felony	F	44	A	+25.7%	+9
	Civil Violation	CV	12	A	+71.4%	+5
	Show Cause	SC	12	A	+9.1%	+1
	Capias	CA	10	A	+25.0%	+2
	Total		258	A	4.9%	+12
Traffic	Infraction	I	1,109	A	+2.9%	+31
Hairic	Misdemeanor	M	233	A	+5.4%	+12
	Capias	CA	2	▼	-33.3%	-1
	Felony	F	1	▼	-50.0%	-1
	Show Cause	SC	1	▼	-80.0%	-4
	Civil Violation	CV	0	▼	-100.0%	-1
	Restricted Operators License	RL	0	▼	-100.0%	-2
	Total		1,346	A	2.6%	+34
Civil	Warrant in Debt	WD	160	A	+49.5%	+53
CIVII	Garnishment	GA	68	A	+15.3%	+9
	Unlawful Detainer	UD	30	▼	-25.0%	-10
	Other	OT	28	A	+100.0%	+14
	Admin License	AL	27	A	+170.0%	+17
	Preliminary Protective Order	PP	15	A	+150.0%	+9
	Protective Order	PO	9	A	+125.0%	+5
	Detinue	DT	5	A	+66.7%	+2
	Abstract	AJ	3	\Leftrightarrow		-
	Impoundment	IM	3	▼	-25.0%	-1
	Interrogatory	IN	2	▼	-60.0%	-3
	Motion for Judgment	MJ	2	A	-	+2
	Counter Claim	CC	0	▼	-100.0%	-1
	Show Cause	SC	0	▼	-100.0%	-4
	Tenants Assertion	TA	0	▼	-100.0%	-1
	Total		352	A	34.9%	+91
Civil	Temporary Detention Order	TD	8	▼	-11.1%	-1
Commitments	Emergency Custody Order	EC	4	▼	-50.0%	-4
	Total		12	▼	-29.4%	-5
	GRAND TOTAL		1,968	A	7.2%	+132

Category	Summary	Change	% Change	Absolute Change
Felony	45	▼	+21.6%	+8
Garnishment	70	▼	+9.4%	+6
General Civil	170	A	+51.8%	+58
Infraction/Civil Violation	1,121	▼	+3.2%	+35
Landlord /Tenant	30	▼	-26.8%	-11
Misdemeanor	413	▼	+1.2%	+5
Other	95	▼	+21.8%	+17
Protective Orders	24	A	+140.0%	+14

^{*} Compared to same time period as previous year

^{**} Case Type Categories are defined in the 2017 Virginia Judicial Workload Assessment

MathewsDistrict: 9 FIPS: 115

January 2024 thru December 2024 Filings (Compared to January 2023 thru December 2023)

 GRAND TOTAL
 1,968
 ▲
 7.2%
 +132


^{*} Compared to same time period as previous year

^{**} Case Type Categories are defined in the 2017 Virginia Judicial Workload Assessment

Middlesex

January 2024 thru December 2024 Filings (Compared to January 2023 thru December 2023)

District: 9 FIPS: 119



Filings by Division & Code

Division	Case Type Description	Code	Summary	Change	% Change	Absolute Change
			3411111111			
Criminal	Misdemeanor	M	370	<u> </u>	+71.3%	+154
	Felony	F	49	<u> </u>	+19.5%	+{
	Civil Violation	CV	20	_	+66.7%	+6
	Show Cause	SC	10	<u> </u>	-61.5%	-1(
	Capias	CA	9	<u> </u>	-60.9%	-14
	Total		458	<u> </u>	44.0%	+140
Traffic	Infraction	I	1,072	A	+11.3%	+109
	Misdemeanor	M	221	A	+5.2%	+1
	Capias	CA	3		+50.0%	+
	Felony	F	3	<u> </u>	-40.0%	-7
	Show Cause	SC	3	V	-25.0%	-
	Civil Violation	CV	1		-	+
	Restricted Operators License	RL	0	<u> </u>	-100.0%	
	Total		1,303	A	10.0%	+118
Civil	Warrant in Debt	WD	193	A	+32.2%	+4
Civii	Garnishment	GA	74	A	+51.0%	+2
	Other	OT	38	▼	-13.6%	-
	Unlawful Detainer	UD	31	▼	-34.0%	-1
	Admin License	AL	19	A	+5.6%	+
	Preliminary Protective Order	PP	18	▼	-14.3%	-
	Protective Order	PO	10	▼	-9.1%	-
	Detinue	DT	8	A	+60.0%	+
	Impoundment	IM	6	\leftrightarrow		
	Abstract	AJ	3	A	+50.0%	+
	Bond Forfeiture	BF	2	A	-	+
	Interrogatory	IN	2	A	+100.0%	+
	Petition-Restore Arms	PR	2	A	-	+
	Motion for Judgment	MJ	1	\leftrightarrow		
	Show Cause	SC	1	▼	-50.0%	-
	Tenants Assertion	TA	1		-	+
	Total		409	<u> </u>	15.9%	+5
Civil	Temporary Detention Order	TD	16	▼	-23.8%	
commitments	Emergency Custody Order	EC	8		+60.0%	+,
	Total		24	▼	-7.7%	-2
	GRAND TOTAL		2,194	A	16.6%	+312

Category	Summary	Change	% Change	Absolute Change
Felony	52	▼	+13.0%	+6
Garnishment	76	A	+52.0%	+26
General Civil	208	A	+33.3%	+52
Infraction/Civil Violation	1,093	A	+12.1%	+118
Landlord /Tenant	32	A	-31.9%	-15
Misdemeanor	591	▼	+38.4%	+164
Other	114	A	-23.5%	-35
Protective Orders	28	▼	-12.5%	-4

^{*} Compared to same time period as previous year

^{**} Case Type Categories are defined in the 2017 Virginia Judicial Workload Assessment

MiddlesexDistrict: 9 FIPS: 119

January 2024 thru December 2024 Filings (Compared to January 2023 thru December 2023)

GRAND TOTAL 2,194 ▲ 16.6% +312

^{*} Compared to same time period as previous year

New Kent

January 2024 thru December 2024 Filings (Compared to January 2023 thru December 2023)

District: 9 FIPS: 127



Filings by Division & Code

Division	Case Type Description	Code	Summary	Change	% Change	Absolute Change
Criminal	Misdemeanor	M	775	A	+18.9%	+123
Criminal	Felony	F	252	▼	-30.6%	-111
	Capias	CA	116	A	+41.5%	+34
	Civil Violation	CV	53	A	+76.7%	+23
	Show Cause	SC	50	A	+51.5%	+17
	Total		1,246	A	7.4%	+86
Traffic	Infraction	I	5,131	▼	-28.3%	-2,023
Hailic	Misdemeanor	M	2,696	▼	-12.8%	-395
	Capias	CA	123	▼	-22.2%	-35
	Show Cause	SC	65	▼	-20.7%	-17
	Civil Violation	CV	23	A	+666.7%	+20
	Felony	F	16	▼	-33.3%	-8
	Total		8,054	▼	-23.4%	-2,458
Civil	Warrant in Debt	WD	638	A	+44.3%	+196
CIVII	Garnishment	GA	285	A	+31.3%	+68
	Admin License	AL	94	A	+22.1%	+17
	Other	ОТ	52	A	+4.0%	+2
	Unlawful Detainer	UD	35	\leftrightarrow		-
	Preliminary Protective Order	PP	33	A	+94.1%	+16
	Bond Forfeiture	BF	20	A	+300.0%	+15
	Impoundment	IM	18	▼	-35.7%	-10
	Abstract	AJ	12	A	+71.4%	+5
	Protective Order	PO	12	\Leftrightarrow		-
	Interrogatory	IN	10	A	+100.0%	+5
	Detinue	DT	6	A	+200.0%	+4
	Motion for Judgment	MJ	6	A	+50.0%	+2
	Show Cause	SC	6	▼	-14.3%	-1
	Counter Claim	CC	1	▼	-66.7%	-2
	Tenants Assertion	TA	0		-100.0%	-2
	Total		1,228	A	34.5%	+315
Civil	Emergency Custody Order	EC	8	A	+14.3%	+1
Commitments	Temporary Detention Order	TD	4	▼	-33.3%	-2
	Mental Commitment	MC	0	▼	-100.0%	-1
	Petition	PT	0		-100.0%	-2
	Total		12	▼	-25.0%	-4
	GRAND TOTAL		10,540	▼	-16.4%	-2,061

Category	Summary	Change	% Change	Absolute Change
Felony	268	▼	-30.7%	-119
Garnishment	295	A	+32.9%	+73
General Civil	665	A	+41.5%	+195
Infraction/Civil Violation	5,207	A	-27.5%	-1,980
Involuntary Civil Commitments	0	▼	-100.0%	-2
Landlord /Tenant	35	▼	-5.4%	-2
Misdemeanor	3,471	<u> </u>	-7.3%	-272

^{*} Compared to same time period as previous year

^{**} Case Type Categories are defined in the 2017 Virginia Judicial Workload Assessment

January 2024 thru December 2024 Filings (Compared	to January 2023 thru December 2023)		District: 9	FIPS: 127
Other	554	A	+5.7%	+30
Destruction Orders	45		. FF 20/	. 10

Other	554	A	+5.7%	+30
Protective Orders	45	A	+55.2%	+16
GRAND TOTAL	10,540	▼	-16.4%	-2,061
	_			

New Kent

^{*} Compared to same time period as previous year

^{**} Case Type Categories are defined in the 2017 Virginia Judicial Workload Assessment

Williamsburg

January 2024 thru December 2024 Filings (Compared to January 2023 thru December 2023)

District: 9 FIPS: 830

2024 Overall GRAND TOTAL	Distribution of Caseloa	Distribution of Caseload Change*			Percentage (%) of Caseload			
20,416 +4,724	Criminal Traffic	2,845 10,364	14% 51%	9.9% ▲ 59.1% ▲	+257 +3,851	Criminal Traffic	<u>2023</u> 16.5% 41.5%	2024 13.9% 50.8%
2024	Civil	4,966	24%	13.5% ▲	+589	Civil	27.9%	24.3%
2023	Civil Commitments GRAND TOTAL	2,241 20,416	11%	1.2% ▲ 30.1% ▲	+27	Civil Commitments GRAND TOTAL	<u>14.1%</u> 100%	<u>11.0%</u> 100%

Filings by Division & Code

Division	Case Type Description	Code	Summary	Change	% Change	Absolute Change
Criminal	Misdemeanor	M	1,624	A	+5.5%	+85
Criminal	Felony	F	642	A	+32.4%	+157
	Capias	CA	307	A	+4.8%	+14
	Show Cause	SC	182	A	+7.1%	+12
	Civil Violation	CV	58	▼	-6.5%	-4
	Motion	MO	32	▼	-17.9%	-7
	Total		2,845	A	9.9%	+257
Traffic	Infraction	I	7,907	A	+64.3%	+3,093
Hanne	Misdemeanor	M	2,228	A	+47.1%	+713
	Show Cause	SC	77	A	+1.3%	+1
	Capias	CA	64	A	+16.4%	+9
	Civil Violation	CV	44	A	+144.4%	+26
	Felony	F	39	A	+18.2%	+6
	Other	0	2	A	-	+2
	Restricted Operators License	RL	2	\leftrightarrow		-
	Motion	MO	1	A	-	+1
	Total		10,364	A	59.1%	+3,851
Civil	Warrant in Debt	WD	2,084	A	+56.2%	+750
CIVII	Garnishment	GA	1,051	A	+10.7%	+102
	Unlawful Detainer	UD	1,031	▼	-12.7%	-150
	Other	ОТ	189		-25.0%	-63
	Preliminary Protective Order	PP	120	▼	-7.0%	-9
	Protective Order	PO	107	▼	-6.1%	-7
	Admin License	AL	106	▼	-25.4%	-36
	Interrogatory	IN	77	A	+42.6%	+23
	Show Cause	SC	51	A	+50.0%	+17
	Impoundment	IM	42	A	+50.0%	+14
	Motion for Judgment	MJ	24	▼	-59.3%	-35
	Bond Forfeiture	BF	23	A	+2,200.0%	+22
	Detinue	DT	21	A	+110.0%	+11
	Abstract	AJ	17	▼	-66.0%	-33
	Tenants Assertion	TA	13	▼	-45.8%	-11
	Counter Claim	CC	5	▼	-37.5%	-3
	Petition-Restore Arms	PR	3	A	+200.0%	+2
	Capias	CA	1	\leftrightarrow		_
	Overweight	ОС	1	▼	-83.3%	-5
	Total		4,966	A	13.5%	+589
Civil	Mental Commitment	MC	1,400	A	+1.4%	+20
Commitments	Other	ОТ	585	A	+0.9%	+5
Commitments	Temporary Detention Order	TD	185	▼	-8.4%	-17
	Emergency Custody Order	EC	71	A	+36.5%	+19
	Total		2,241	A	1.2%	+27
	GRAND TOTAL		20,416	A	30.1%	+4,724

^{*} Compared to same time period as previous year

^{**} Case Type Categories are defined in the 2017 Virginia Judicial Workload Assessment

January 2024 thru December 2024 Filings (Compared to January 2023 thru December 2023)

WilliamsburgDistrict: 9 FIPS: 830

Filings by Major Case Category**				
Category	Summary	Change	% Change	Absolute Change
Felony	681	A	+31.5%	+163
Garnishment	1,128	A	+12.5%	+125
General Civil	2,164	A	+52.5%	+745
Infraction/Civil Violation	8,012	A	+63.5%	+3,112
Involuntary Civil Commitments	585	A	+0.9%	+5
Landlord /Tenant	1,044	▼	-13.4%	-161
Misdemeanor	3,854	A	+26.1%	+798
Other	2,721	A	-1.7%	-47
Protective Orders	227	▼	-6.6%	-16
GRAND TOTAL	20,416	A	30.1%	+4,724

^{*} Compared to same time period as previous year

^{**} Case Type Categories are defined in the 2017 Virginia Judicial Workload Assessment

January 2024 thru December 2024 Filings (Compared to January 2023 thru December 2023)

York

District: 9 FIPS: 199

2024 Overall GRAND TOTAL	Distribution of Caseload Change		je*	Percentage (%) of Caseload				
21,929 +3,434	Criminal Traffic	2,664 14,952	12% 68%	18.1% ▲ 19.9% ▲	+409 +2,481	Criminal Traffic	<u>2023</u> 12.2% 67.4%	2024 12.1% 68.2%
2024	Civil	4,189	19%	13.7% ▲	+505	Civil	19.9%	19.1%
2023	Civil Commitments	124	1%	45.9% ▲	+39	Civil Commitments	0.5%	0.6%
	GRAND TOTAL	21,929	100%	18.6% ▲	+3,434	GRAND TOTAL	100%	100%

Filings by Division & Code

Division	Casa Tyma Description	Code	C	Charrie	0/ Cha	Alasaluta Classici
DIVISION	Case Type Description		Summary	Change	% Change	Absolute Change
Criminal	Misdemeanor	M	1,540	A	+10.8%	+150
	Felony	F	727	A	+40.9%	+211
	Capias	CA	230	A	+16.8%	+33
	Show Cause	SC	108	A	+3.8%	+4
	Civil Violation	CV	59	<u> </u>	+22.9%	+11
	Total		2,664		18.1%	+409
Traffic	Infraction	I	11,665	A	+20.1%	+1,955
Trairie	Misdemeanor	M	3,186	A	+20.1%	+534
	Felony	F	48	A	+77.8%	+21
	Capias	CA	38	▼	-34.5%	-20
	Show Cause	SC	14	▼	-30.0%	-6
	Restricted Operators License	RL	1	▼	-66.7%	-2
	Civil Violation	CV	0	▼	-100.0%	-1
	Total		14,952	A	19.9%	+2,481
Civil	Warrant in Debt	WD	1,794	A	+38.4%	+498
CIVII	Garnishment	GA	969	▼	-7.0%	-73
	Unlawful Detainer	UD	660	▼	-12.2%	-92
	Other	OT	214	A	+33.8%	+54
	Admin License	AL	118	A	+66.2%	+47
	Impoundment	IM	100	A	+112.8%	+53
	Preliminary Protective Order	PP	84	A	+12.0%	+9
	Protective Order	PO	63	▼	-12.5%	-9
	Abstract	AJ	60	A	+53.8%	+21
	Motion for Judgment	MJ	34	▼	-22.7%	-10
	Interrogatory	IN	31	A	+82.4%	+14
	Zoning Violation	ZO	24	▼	-31.4%	-11
	Show Cause	SC	14	A	+27.3%	+3
	Detinue	DT	10	A	+100.0%	+5
	Tenants Assertion	TA	8	A	+14.3%	+1
	Counter Claim	CC	2	▼	-50.0%	-2
	Petition-Restore Arms	PR	2	\leftrightarrow		-
	Capias	CA	1	\leftrightarrow		-
	Overweight	OC	1	▼	-66.7%	-2
	Restricted Operators License	RL	0	▼	-100.0%	-1
	Total		4,189	A	13.7%	+505
Civil	Temporary Detention Order	TD	82	A	+57.7%	+30
Commitments	Emergency Custody Order	EC	38	A	+65.2%	+15
	Medical Emergency Temporary Detention Order	MT	4	▼	-60.0%	-6
	Total		124	A	45.9%	+39
	GRAND TOTAL		21,929	A	18.6%	+3,434

Category	Summary	Change	% Change	Absolute Change
Felony	775	A	+42.7%	+232
Garnishment	1,000	A	-5.6%	-59
General Civil	1,864	A	+37.2%	+505

^{*} Compared to same time period as previous year

^{**} Case Type Categories are defined in the 2017 Virginia Judicial Workload Assessment

January 2024 thru December 2024 Filings (Compared to January 2	2023 thru December 2023)		District: 9	FIPS: 199
Infraction/Civil Violation	11,725	▼	+20.1%	+1,963
Landlord /Tenant	668		-12.0%	-91
Misdemeanor	4,751	▼	+16.4%	+670
Other	999	A	+27.3%	+214
Protective Orders	147	\blacksquare		0
GRAND TOTAL	21,929	A	18.6%	+3,434

York

^{*} Compared to same time period as previous year

^{**} Case Type Categories are defined in the 2017 Virginia Judicial Workload Assessment

AppomattoxDistrict: 10 FIPS: 011

January 2024 thru December 2024 Filings (Compared to January 2023 thru December 2023)

2024 Overall GRAND TOTAL	Distribution of Caseload	Distribution of Caseload Change* Percentage (%) of Caseload		oad				
4,891 +413	Criminal Traffic	448 3,326	9% 68%	-38.1% ▼ 15.9% ▲	-276 +456	Criminal Traffic	2023 16.2% 64.1%	2024 9.2% 68.0%
2024	Civil	1,092	22%	27.0% ▲	+232	Civil	19.2%	22.3%
2023	Civil Commitments	25	1%	4.2% ▲	+1	Civil Commitments	0.5%	0.5%
	GRAND TOTAL	4,891	100%	9.2% ▲	+413	GRAND TOTAL	100%	100%

Filings by Division & Code

Division	Case Type Description	Code	Summary	Change	% Change	Absolute Change
Criminal	Misdemeanor	M	229	▼	-50.3%	-232
Criminai	Felony	F	111	▼	-9.8%	-12
	Capias	CA	53	A	+12.8%	+(
	Show Cause	SC	35	▼	-34.0%	-18
	Civil Violation	CV	20	▼	-50.0%	-20
	Total		448	▼	-38.1%	-276
Traffic	Infraction	I	2,897	A	+25.8%	+594
Traine	Misdemeanor	M	398	▼	-22.4%	-115
	Show Cause	SC	16	▼	-5.9%	-1
	Capias	CA	9	▼	-43.8%	-7
	Felony	F	6		-71.4%	-15
	Total		3,326		15.9%	+456
Civil	Warrant in Debt	WD	542	A	+67.8%	+219
CIVII	Garnishment	GA	242	▼	-8.3%	-22
	Detinue	DT	78	A	+122.9%	+43
	Unlawful Detainer	UD	48	▼	-27.3%	-18
	Other	OT	45	A	-2.2%	-1
	Preliminary Protective Order	PP	40	A	+37.9%	+11
	Protective Order	PO	39	A	+44.4%	+12
	Admin License	AL	19	▼	-48.6%	-18
	Show Cause	SC	17	A	+54.5%	+6
	Impoundment	IM	6	\leftrightarrow		-
	Bond Forfeiture	BF	5	A	+66.7%	+2
	Abstract	AJ	4	▼	-33.3%	-2
	Interrogatory	IN	3	A	+200.0%	+2
	Capias	CA	2	A	-	+2
	Restricted Operators License	RL	1	A	-	+1
	Zoning Violation	ZO	1	▼	-75.0%	-3
	Motion for Judgment	MJ	0	▼	-100.0%	-1
	Petition-Restore Arms	PR	0	•	-100.0%	-1
	Total		1,092		27.0%	+232
Civil	Emergency Custody Order	EC	15	A	+50.0%	+5
ommitment	Temporary Detention Order	TD	9	▼	-25.0%	-3
	Mental Commitment	MC	1		-50.0%	-1
	Total		25	A	4.2%	+1
	GRAND TOTAL		4,891		9.2%	+413

Category	Summary	Change	% Change	Absolute Change
Felony	117	▼	-18.8%	-27
Garnishment	245	A	-7.5%	-20
General Civil	624	A	+72.9%	+263
Infraction/Civil Violation	2,917	▼	+24.5%	+574
Landlord /Tenant	48	▼	-27.3%	-18
Misdemeanor	629	A	-35.7%	-349
Other	232	A	-12 5%	_33

^{*} Compared to same time period as previous year

^{**} Case Type Categories are defined in the 2017 Virginia Judicial Workload Assessment

January 2024 thru December 2024 Filings (Compared to January 2023 thru December 2023)

AppomattoxDistrict: 10 FIPS: 011

Protective Orders	79	A	+41.1%	+23
GRAND TOTAL	4,891	A	9.2%	+413

^{*} Compared to same time period as previous year

^{**} Case Type Categories are defined in the 2017 Virginia Judicial Workload Assessment

BuckinghamDistrict: 10 FIPS: 029

January 2024 thru December 2024 Filings (Compared to January 2023 thru December 2023)

2024 Overall GRAND TOTAL	Distribution of Caseload	ad Change* Percentage (%) of Caseload			oad			
4,012 +439	Criminal Traffic	502 2,691	13% 67%	-18.8% ▼ 15.0% ▲	-116 +350	Criminal Traffic	<u>2023</u> 17.3% 65.5%	2024 12.5% 67.1%
2024 2023	Civil Commitments	789 30	20%	36.3% ▲ -14.3% ▼	+210	Civil Civil Commitments	16.2% 1.0%	19.7% 0.7%
2023	GRAND TOTAL	4,012	100%	12.3% ▲	+439	GRAND TOTAL	100%	100%

Filings by Division & Code

Division	Case Type Description	Code	Summary	Change	% Change	Absolute Change
			341111141		_	
Criminal	Misdemeanor	M F	287		-25.3% -4.2%	-97 -6
	Felony	SC	137	*	-4.2% -12.5%	
	Show Cause	CA	42	*	-12.5% -24.2%	-6 -8
	Capias Civil Violation	CV	25 11	•	+10.0%	-o +1
	Total	CV		<u> </u>	-18.8%	-116
			502	•		
Traffic	Infraction	I	2,141	A	+12.1%	+231
	Misdemeanor	M	534	A	+25.1%	+107
	Show Cause	SC	9	A	+125.0%	+5
	Civil Violation	CV	4	A	-	+4
	Capias	CA	2	<u> </u>	-	+2
	Felony	F	1		-	+1
	Total		2,691		15.0%	+350
Civil	Warrant in Debt	WD	389	A	+87.0%	+181
Civii	Garnishment	GA	158	A	+15.3%	+21
	Other	OT	65	A	+14.0%	+8
	Impoundment	IM	47	A	+56.7%	+17
	Unlawful Detainer	UD	38	▼	-42.4%	-28
	Admin License	AL	29	A	+20.8%	+5
	Preliminary Protective Order	PP	23	A	+9.5%	+2
	Protective Order	РО	23	A	+43.8%	+7
	Detinue	DT	11	A	+57.1%	+4
	Show Cause	SC	3	▼	-40.0%	-2
	Bond Forfeiture	BF	1	A	-	+1
	Interrogatory	IN	1	▼	-50.0%	-1
	Petition-Restore Arms	PR	1	A	-	+1
	Motion for Judgment	MJ	0	▼	-100.0%	-4
	Overweight	OC	0	▼	-100.0%	-1
	Restricted Operators License	RL	0	▼	-100.0%	-1
	Total		789	A	36.3%	+210
Civil	Temporary Detention Order	TD	26	A	+4.0%	+1
Commitments	Emergency Custody Order	EC	4	▼	-50.0%	-4
Committeents	Other	OT	0	▼	-100.0%	-1
	Petition	PT	0	▼	-100.0%	-1
	Total		30	▼	-14.3%	-5
	GRAND TOTAL		4,012	A	12.3%	+439

Category	Summary	Change	% Change	Absolute Change
Felony	138	A	-3.5%	-5
Garnishment	159	▼	+14.4%	+20
General Civil	404	A	+82.0%	+182
Infraction/Civil Violation	2,156	A	+12.2%	+235
Involuntary Civil Commitments	0	▼	-100.0%	-2
Landlord /Tenant	38	▼	-42.4%	-28
Misdemeanor	821	▼	+1.1%	+9

^{*} Compared to same time period as previous year

^{**} Case Type Categories are defined in the 2017 Virginia Judicial Workload Assessment

CPSS - GCMS CASELOAD STATISTICS OF THE GENERAL DISTRICT COURTS
January 2024 thru December 2024 Filings (Compared to January 2023 thru December 2023)

BuckinghamDistrict: 10 FIPS: 029

GRAND TOTAL	4,012		12.3%	+439
Protective Orders	46	A	+24.3%	+9
Other	250	A	+8.2%	+19


^{*} Compared to same time period as previous year

^{**} Case Type Categories are defined in the 2017 Virginia Judicial Workload Assessment

Charlotte

January 2024 thru December 2024 Filings (Compared to January 2023 thru December 2023)

District: 10 FIPS: 037



Filings by Division & Code

Division	Case Type Description	Code	Summary	Change	% Change	Absolute Change
Criminal	Misdemeanor	M	191	▼	-19.7%	-47
Criminai	Felony	F	132	A	+21.1%	+23
	Show Cause	SC	41	A	+46.4%	+13
	Capias	CA	23	A	+27.8%	+!
	Civil Violation	CV	3	A	-	+3
	Total		390	▼	-0.8%	-3
Traffic	Infraction	I	2,086	▼	-52.9%	-2,341
Hairic	Misdemeanor	M	421	▼	-28.6%	-169
	Show Cause	SC	12	▼	-40.0%	3-
	Felony	F	10	A	+100.0%	+5
	Capias	CA	5	▼	-61.5%	-8
	Total		2,534	▼	-49.9%	-2,521
Civil	Warrant in Debt	WD	361	A	+22.0%	+65
CIVII	Garnishment	GA	136	A	+20.4%	+23
	Other	OT	44	▼	-17.0%	-9
	Unlawful Detainer	UD	22	▼	-57.7%	-30
	Bond Forfeiture	BF	13	A	+85.7%	+6
	Impoundment	IM	13	▼	-13.3%	-2
	Protective Order	PO	11	▼	-47.6%	-10
	Preliminary Protective Order	PP	10	▼	-47.4%	-9
	Admin License	AL	9	▼	-30.8%	-4
	Detinue	DT	5	A	+400.0%	+4
	Abstract	AJ	2	A	+100.0%	+1
	Overweight	OC	2	A	-	+2
	Petition-Restore Arms	PR	1	A	-	+1
	Interrogatory	IN	0	▼	-100.0%	-3
	Show Cause	SC	0	▼	-100.0%	-3
	Tenants Assertion	TA	0	▼	-100.0%	-1
	Total		629	A	5.2%	+31
Civil	Temporary Detention Order	TD	15	\leftrightarrow		-
ommitments	Emergency Custody Order	EC	3		+50.0%	+1
om muments	Total		18	A	5.9%	+1
	GRAND TOTAL		3,571	▼	-41.1%	-2,492

Category	Summary	Change	% Change	Absolute Change
Felony	142	A	+24.6%	+28
Garnishment	136	▼	+17.2%	+20
General Civil	368	A	+22.3%	+67
Infraction/Civil Violation	2,091	A	-52.8%	-2,336
Landlord /Tenant	22	▼	-58.5%	-31
Misdemeanor	612	▼	-26.1%	-216
Other	179	A	-2.7%	-5
Protective Orders	21	▼	-47.5%	-19
GRAND TOTAL	3,571	▼	-41.1%	-2,492

^{*} Compared to same time period as previous year

^{**} Case Type Categories are defined in the 2017 Virginia Judicial Workload Assessment


CharlotteDistrict: 10 FIPS: 037

January 2024 thru December 2024 Filings (Compared to January 2023 thru December 2023)

^{*} Compared to same time period as previous year

CumberlandDistrict: 10 FIPS: 049

January 2024 thru December 2024 Filings (Compared to January 2023 thru December 2023)



Filings by Division & Code

Division	Case Type Description	Code	Summary	Change	% Change	Absolute Change
Criminal	Misdemeanor	M	175	A	+22.4%	+32
Criminal	Show Cause	SC	22	A	+144.4%	+13
	Felony	F	18	▼	-71.9%	-46
	Capias	CA	10	▼	-28.6%	-4
	Civil Violation	CV	2	▼	-80.0%	-8
	Total		227	▼	-5.4%	-13
Traffic	Infraction	I	2,069	▼	-23.7%	-642
Hairic	Misdemeanor	M	312	▼	-27.4%	-118
	Show Cause	SC	8	▼	-11.1%	-1
	Capias	CA	6	A	+50.0%	+2
	Felony	F	1	\leftrightarrow		_
	Total		2,396	▼	-24.1%	-759
Civil	Warrant in Debt	WD	257	A	+53.9%	+90
CIVII	Garnishment	GA	107	▼	-19.5%	-26
	Other	OT	44	▼	+46.7%	+14
	Unlawful Detainer	UD	36	▼	-36.8%	-21
	Preliminary Protective Order	PP	26	A	+30.0%	+6
	Protective Order	PO	17	A	+325.0%	+13
	Abstract	AJ	4	A	-	+4
	Admin License	AL	4	▼	-55.6%	-5
	Impoundment	IM	4	▼	-63.6%	-7
	Detinue	DT	3	A	+50.0%	+1
	Motion for Judgment	MJ	3	A	-	+3
	Interrogatory	IN	2	\leftrightarrow		-
	Show Cause	SC	2	\leftrightarrow		-
	Bond Forfeiture	BF	1	A	-	+1
	Capias	CA	1	A	-	+1
	Overweight	OC	1	\leftrightarrow		-
	Petition to Require Blood Test	ВТ	1	A	-	+1
	Restricted Operators License	RL	1	A	-	+1
	Total		514		17.4%	+76
Civil	Temporary Detention Order	TD	9	▼	-43.8%	-7
Commitments	Emergency Custody Order	EC	5	\leftrightarrow		_
	Total		14	▼	-33.3%	-7
	GRAND TOTAL		3,151	▼	-18.2%	-703

Category	Summary	Change	% Change	Absolute Change
Felony	19	▼	-70.8%	-46
Garnishment	109	▼	-19.3%	-26
General Civil	263	A	+53.8%	+92
Infraction/Civil Violation	2,072	▼	-23.9%	-650
Landlord /Tenant	36	▼	-36.8%	-21
Misdemeanor	488	A	-14.8%	-85
Other	121	A	+13.1%	+14
Protective Orders	43	A	+79.2%	+19

^{*} Compared to same time period as previous year

^{**} Case Type Categories are defined in the 2017 Virginia Judicial Workload Assessment

CumberlandDistrict: 10 FIPS: 049

January 2024 thru December 2024 Filings (Compared to January 2023 thru December 2023)

GRAND TOTAL 3,151 ▼ -18.2% -703

^{*} Compared to same time period as previous year

^{**} Case Type Categories are defined in the 2017 Virginia Judicial Workload Assessment

January 2024 thru December 2024 Filings (Compared to January 2023 thru December 2023)

Halifax
District: 10 FIPS: 083

2024 Overall GRAND TOTAL Distribution of Caseload Change* Percentage (%) of Caseload 2024 2023 14.9% -926 16% 16.1% Criminal Criminal 1,641 -1.0% **▼** -16 10,197 62.8% 63% 6,406 -15.1% **▼** -1,13567.8% Civil Civil 2,053 20% 11.5% +212 16.6% 20.1% 2024 **Civil Commitments** 1% 15.5% 🛦 2023 97 +13 **Civil Commitments** 0.8% 1.0% **GRAND TOTAL** 10,197 100% -8.3% **T** -926 **GRAND TOTAL** 100% 100%

Filings by Division & Code

Division	Case Type Description	Code	Summary	Change	% Change	Absolute Change
Criminal	Misdemeanor	M	932	A	+3.7%	+33
Criminai	Felony	F	329	▼	-23.0%	-98
	Show Cause	SC	169	A	+36.3%	+45
	Capias	CA	158	A	+19.7%	+26
	Civil Violation	CV	36	▼	-39.0%	-23
	Restricted Operators License	RL	17	A	+21.4%	+3
	Motion	MO	0	▼	-100.0%	-2
	Total		1,641	▼	-1.0%	-16
Traffic	Infraction	I	4,972	▼	-18.3%	-1,117
Harric	Misdemeanor	M	1,305	▼	-0.7%	-9
	Show Cause	SC	64	A	+10.3%	+6
	Capias	CA	50	▼	-2.0%	-1
	Restricted Operators License	RL	8	\leftrightarrow		-
	Felony	F	5	▼	-76.2%	-16
	Civil Violation	CV	1	A	-	+1
	Motion	MO	1	A	-	+1
	Total		6,406	▼	-15.1%	-1,135
Civil	Warrant in Debt	WD	949	A	+37.7%	+260
Civii	Garnishment	GA	546	A	+5.6%	+29
	Other	OT	148	A	+4.2%	+6
	Unlawful Detainer	UD	113	▼	-22.6%	-33
	Detinue	DT	75	▼	-29.9%	-32
	Admin License	AL	70	▼	-10.3%	-8
	Preliminary Protective Order	PP	62	A	+8.8%	+5
	Protective Order	PO	31	A	+55.0%	+11
	Bond Forfeiture	BF	22	▼	-12.0%	-3
	Impoundment	IM	18	▼	-50.0%	-18
	Show Cause	SC	5	A	+66.7%	+2
	Abstract	AJ	4	▼	-55.6%	-5
	Interrogatory	IN	4	▼	-20.0%	-1
	Petition-Restore Arms	PR	3	▼	-25.0%	-1
	Motion for Judgment	MJ	2	A	+100.0%	+1
	Capias	CA	1	A	-	+1
	Overweight	OC	0	▼	-100.0%	-1
	Tenants Assertion	TA	0		-100.0%	-1
	Total		2,053		11.5%	+212
Civil	Temporary Detention Order	TD	62	A	+8.8%	+5
Commitments	Emergency Custody Order	EC	34	A	+36.0%	+9
	Mental Commitment	MC	1	\leftrightarrow		-
	Medical Emergency Temporary Detention Order	MT	0		-100.0%	-1
	Total		97	A	15.5%	+13
	GRAND TOTAL		10,197	▼	-8.3%	-926

^{*} Compared to same time period as previous year

^{**} Case Type Categories are defined in the 2017 Virginia Judicial Workload Assessment

January 2024 thru December 2024 Filings (Compared to January 2023 thru December 2023)

Halifax
District: 10 FIPS: 083

Filings by Major Case Category**				
Category	Summary	Change	% Change	Absolute Change
Felony	334	▼	-25.4%	-114
Garnishment	550	▼	+5.4%	+28
General Civil	1,042	A	+28.8%	+233
Infraction/Civil Violation	5,009	A	-18.5%	-1,140
Landlord /Tenant	113	▼	-23.1%	-34
Misdemeanor	2,262	A	+1.2%	+27
Other	794	A	+7.9%	+58
Protective Orders	93	A	+20.8%	+16
GRAND TOTAL	10,197	▼	-8.3%	-926

^{*} Compared to same time period as previous year

LunenburgDistrict: 10 FIPS: 111

January 2024 thru December 2024 Filings (Compared to January 2023 thru December 2023)

2024 Overall GRAND TOTAL Distribution of C		oad Change*		Percentage (%) of Caseload				
2,239 +306	Criminal Traffic	339 1,369	15% 61%	29.4% ▲ 15.8% ▲	+77 +187	Criminal Traffic	<u>2023</u> 13.6% 61.1%	2024 15.1% 61.1%
2024	Civil	506	23%	7.7% ▲	+36	Civil	24.3%	22.6%
2023	Civil Commitments	25	1%	31.6% ▲	+6	Civil Commitments	1.0%	1.1%
	GRAND TOTAL	2,239	100%	15.8% ▲	+306	GRAND TOTAL	100%	100%

Filings by Division & Code

Division	Case Type Description	Code	Summary	Change	% Change	Absolute Change
Criminal	Misdemeanor	M	190	A	+34.8%	+49
Criminai	Felony	F	83	A	+43.1%	+25
	Show Cause	SC	34	A	+30.8%	+8
	Capias	CA	21	▼	-4.5%	-1
	Civil Violation	CV	11	▼	-26.7%	-4
	Total		339	A	29.4%	+77
Traffic	Infraction	I	1,076	A	+17.9%	+163
Hallic	Misdemeanor	M	279	A	+6.1%	+16
	Show Cause	SC	8	A	+300.0%	+6
	Capias	CA	3	A	+50.0%	+1
	Felony	F	2	\leftrightarrow		-
	Civil Violation	CV	1	A	_	+1
	Total		1,369	A	15.8%	+187
Civil	Warrant in Debt	WD	263	A	+59.4%	+98
CIVII	Garnishment	GA	106	▼	-0.9%	-1
	Unlawful Detainer	UD	49	▼	-24.6%	-16
	Other	OT	35	_	-37.5%	-21
	Preliminary Protective Order	PP	22	▼	-33.3%	-11
	Protective Order	PO	20	▼	-41.2%	-14
	Interrogatory	IN	4	A	-	+4
	Detinue	DT	3	▼	-25.0%	-1
	Abstract	AJ	2	\Leftrightarrow		-
	Admin License	AL	1	▼	-50.0%	-1
	Show Cause	SC	1	A	-	+1
	Motion for Judgment	MJ	0	▼	-100.0%	-1
	Petition-Restore Arms	PR	0		-100.0%	-1
	Total		506	A	7.7%	+36
Civil	Temporary Detention Order	TD	13	A	+18.2%	+2
Commitments	Emergency Custody Order	EC	11	A	+37.5%	+3
Committee	Medical Emergency Temporary Detention Order	MT	1		-	+1
	Total		25	A	31.6%	+6
	GRAND TOTAL		2,239	A	15.8%	+306
			,			

Category	Summary	Change	% Change	Absolute Change
Felony	85	A	+41.7%	+25
Garnishment	110	A	+2.8%	+3
General Civil	267	A	+56.1%	+96
Infraction/Civil Violation	1,088	A	+17.2%	+160
Landlord /Tenant	49	▼	-24.6%	-16
Misdemeanor	469	A	+16.1%	+65
Other	129	A	-1.5%	-2
Protective Orders	42	▼	-37.3%	-25
GRAND TOTAL	2,239	A	15.8%	+306

^{*} Compared to same time period as previous year

^{**} Case Type Categories are defined in the 2017 Virginia Judicial Workload Assessment

January 2024 thru December 2024 Filings (Compared to January 2023 thru December 2023)

LunenburgDistrict: 10 FIPS: 111

^{*} Compared to same time period as previous year

MecklenburgDistrict: 10 FIPS: 117

January 2024 thru December 2024 Filings (Compared to January 2023 thru December 2023)

2024 Overall GRAND TOTAL	RAND TOTAL Distribution of Caseload		Change*		Percentage (%) of Caselo	Percentage (%) of Caseload		
17,085 +2,463	Criminal	1,564	9%	4.7% ▲	+70	Criminal	2023 10.2%	2024 9.2%
11,000	Traffic	12,719	74%	18.1% ▲	+1,952	Traffic	73.6%	74.4%
2024	Civil	2,700	16%	19.1% ▲	+433	Civil	15.5%	15.8%
2023	Civil Commitments	102	1%	8.5% ▲	+8	Civil Commitments	0.6%	0.6%
	GRAND TOTAL	17,085	100%	16.8% ▲	+2,463	GRAND TOTAL	100%	100%

Filings by Division & Code

Division	Case Type Description	Code	Summary	Change	% Change	Absolute Change
Criminal	Misdemeanor	M	948	A	+8.5%	+74
Criminai	Felony	F	281	▼	-16.9%	-57
	Show Cause	SC	164	A	+5.8%	+9
	Capias	CA	134	A	+38.1%	+37
	Civil Violation	CV	37	A	+23.3%	+7
	Total		1,564	A	4.7%	+70
Traffic	Infraction	I	9,566	A	+16.7%	+1,367
Hairic	Misdemeanor	M	3,091	A	+23.1%	+580
	Show Cause	SC	27	A	+50.0%	+9
	Felony	F	18	\leftrightarrow		-
	Capias	CA	15	▼	-25.0%	-5
	Civil Violation	CV	2		+100.0%	+1
	Total		12,719	A	18.1%	+1,952
Civil	Warrant in Debt	WD	1,560	A	+46.6%	+496
CIVII	Garnishment	GA	477	A	+11.4%	+49
	Unlawful Detainer	UD	147	▼	-35.8%	-82
	Detinue	DT	134	▼	-14.6%	-23
	Other	ОТ	111	▼	-5.9%	-7
	Protective Order	PO	58	▼	-9.4%	-6
	Preliminary Protective Order	PP	57	▼	-12.3%	-8
	Bond Forfeiture	BF	49	A	+16.7%	+7
	Admin License	AL	46	▼	-9.8%	-5
	Impoundment	IM	26	A	+13.0%	+3
	Abstract	AJ	9	▼	-18.2%	-2
	Interrogatory	IN	9	A	+125.0%	+5
	Motion for Judgment	MJ	9	A	+50.0%	+3
	Show Cause	SC	6	A	+50.0%	+2
	Petition-Restore Arms	PR	1	A	-	+1
	Tenants Assertion	TA	1_	\leftrightarrow		-
	Total		2,700	A	19.1%	+433
Civil	Temporary Detention Order	TD	60	A	+15.4%	+8
Commitments	Emergency Custody Order	EC	39	A	+2.6%	+1
	Mental Commitment	MC	3	▼	-25.0%	-1
	Total		102	A	8.5%	+8
	GRAND TOTAL		17,085	A	16.8%	+2,463

Category	Summary	Change	% Change	Absolute Change
Felony	299	▼	-16.0%	-57
Garnishment	486	A	+12.5%	+54
General Civil	1,708	A	+38.1%	+471
Infraction/Civil Violation	9,605	A	+16.7%	+1,375
Landlord /Tenant	148	▼	-35.7%	-82
Misdemeanor	4,039	A	+19.3%	+654
Other	685	A	+10.0%	+62
Protective Orders	115	▼	-10.9%	-14

^{*} Compared to same time period as previous year

^{**} Case Type Categories are defined in the 2017 Virginia Judicial Workload Assessment

MecklenburgDistrict: 10 FIPS: 117

January 2024 thru December 2024 Filings (Compared to January 2023 thru December 2023)


GRAND TOTAL 17,085 ▲ 16.8% +2,463

^{*} Compared to same time period as previous year

Prince Edward

January 2024 thru December 2024 Filings (Compared to January 2023 thru December 2023)

District: 10 FIPS: 147



Filings by Division & Code

Division	Case Type Description	Code	Summary	Change	% Change	Absolute Change
Criminal	Misdemeanor	M	712		+27.1%	+152
Criminal	Felony	F	168	A	+5.7%	+9
	Show Cause	SC	150	A	+3.4%	+5
	Capias	CA	52	▼	-25.7%	-18
	Civil Violation	CV	49	A	+75.0%	+21
	Total		1,131		17.6%	+169
Traffic	Infraction	I	5,117		-18.4%	-1,152
Trairie	Misdemeanor	M	677	▼	-7.0%	-51
	Felony	F	19		+533.3%	+16
	Show Cause	SC	12	▼	-20.0%	-3
	Capias	CA	11	▼	-8.3%	-1
	Civil Violation	CV	1			+1
	Total		5,837	· · · · · · · · · · · · · · · · · · ·	-16.9%	-1,190
Civil	Warrant in Debt	WD	0.5		+78.0%	+295
CIVII	Garnishment	GA	417	▼	-11.1%	-52
	Unlawful Detainer	UD	189	▼	-29.5%	-79
	Detinue	DT	165	▼.	-6.3%	-11
	Other	OT	92	▼	+4.5%	+4
	Admin License	AL	64		-35.4%	-35
	Preliminary Protective Order	PP	36		+50.0%	+12
	Show Cause	SC	19		+280.0%	+14
	Protective Order	РО	15		+15.4%	+2
	Motion for Judgment	MJ	6		+100.0%	+3
	Interrogatory	IN	5		+25.0%	+1
	Abstract	AJ	2		-	+2
	Tenants Assertion	TA	2		-	+2
	Capias	CA	1	A	-	+1
	Impoundment	IM	1	▼	-50.0%	-1
	Restricted Operators License	RL	1		-	+1
	Detinue Seizure	DZ	0		-100.0%	-3
	Overweight	OC	0	·	-100.0%	-1
	Total		1,688	A	10.1%	+155
Civil	Temporary Detention Order	TD	61		+5.2%	+3
Commitments	Emergency Custody Order	EC	35		+2.9%	+1
Commitments	Medical Emergency Temporary Detention Order	MT	_		+100.0%	+1
	Medical Emergency Custody Order	ME	•		-100.0%	-1
	Mental Commitment	MC			-100.0%	-1
	Total		98	A	3.2%	+3
	GRAND TOTAL		8,754	▼	-9.0%	-863

Category	Summary	Change	% Change	Absolute Change
Felony	187	A	+15.4%	+25
Garnishment	422	A	-10.8%	-51
General Civil	845	A	+50.4%	+283
Infraction/Civil Violation	5,167	A	-18.0%	-1,131

^{*} Compared to same time period as previous year

^{**} Case Type Categories are defined in the 2017 Virginia Judicial Workload Assessment

January 2024 thru December 2024 Filings (Compared to January 2023 thru December 2023)			District: 10	FIPS: 147	
Landlord /Tenant	191	<u> </u>	-28.7%	-77	
Misdemeanor	1,390	_ _	+7.9%	+102	
Other	501	_	-5.3%	-28	
Protective Orders	51	A .	+37.8%	+14	

8,754

CPSS - GCMS CASELOAD STATISTICS OF THE GENERAL DISTRICT COURTS

GRAND TOTAL

Prince Edward

-9.0%

-863

^{*} Compared to same time period as previous year

^{**} Case Type Categories are defined in the 2017 Virginia Judicial Workload Assessment

January 2024 thru December 2024 Filings (Compared to January 2023 thru December 2023)

Amelia

District: 11 FIPS: 007

2024 Overall GRAND TOTAL	Distribution of Caseload	tribution of Caseload Change*		e*	Percentage (%) of Caselo	Percentage (%) of Caseload		
3,913 +818	Criminal Traffic	440 2,821	11% 72%	30.6% ▲ 28.2% ▲	+103 +620	Criminal Traffic	2023 10.9% 71.1%	2024 11.2% 72.1%
2024	Civil	639	16%	19.0% 🔺	+102	Civil	17.4%	16.3%
2023	GRAND TOTAL	3, 913	100%	-35.0% ▼ 26.4% ▲	+818	Civil Commitments GRAND TOTAL	<u>0.6%</u> 100%	<u>0.3%</u> 100%

Filings by Division & Code

Case Type Description	Code	Summary	Change	% Change	Absolute Change
Misdemeanor	M	231	A	+14.4%	+29
Felony	F	100	A	+33.3%	+25
Show Cause	SC	61	A	+177.3%	+39
Civil Violation	CV	25	A	+47.1%	+8
Capias	CA	23	A	+15.0%	+3
Restricted Operators License	RL	0	▼	-100.0%	-1
Total		440	A	30.6%	+103
Infraction	I	2,025	A	+20.2%	+340
Misdemeanor	M		A		+220
Show Cause	SC		A	+290.0%	+58
Capias	CA	16	\Leftrightarrow		-
		2	A	-	+2
			▼	-50.0%	-2
Restricted Operators License	RL			-	+2
Total		2,821	A	28.2%	+620
Warrant in Debt	WD	368	A	+49.0%	+121
	GA		A	+19.3%	+26
	AL		▼		-1
			▼		-13
			A	-53.6%	-15
		7			-
		7	▼		-6
		•	▼		-5
		-			-3
		_	A		+1
					+1
			<u> </u>		-1
			<u> </u>		-1
					-1
	PR	<u> </u>			-1
					+102
		9			-1
	EC	4			-6
Total		13	▼	-35.0%	-7
GRAND TOTAL		3,913	A	26.4%	+818
	Misdemeanor Felony Show Cause Civil Violation Capias Restricted Operators License Total Infraction Misdemeanor Show Cause Capias Civil Violation Felony Restricted Operators License Total Warrant in Debt Garnishment Admin License Unlawful Detainer Other Abstract Preliminary Protective Order Protective Order Impoundment Detinue Show Cause Counter Claim Interrogatory Motion for Judgment Petition-Restore Arms Total Temporary Detention Order Emergency Custody Order Total	Misdemeanor Felony Felony Show Cause Civil Violation Cy Capias Restricted Operators License Total Infraction Misdemeanor Show Cause Capias Capias Capias Capias Civil Violation Cy Felony Felony Felony Festricted Operators License Total Warrant in Debt Garnishment Gan Admin License Unlawful Detainer Other Abstract Preliminary Protective Order Protective Order Protective Order Impoundment Detinue Show Cause Counter Claim Interrogatory Motion for Judgment Petition-Restore Arms FR Total Temporary Detention Order Emergency Custody Order FC Interrogatory FR Total Temporary Detention Order Emergency Custody Order FC Interrogatory FR Total Temporary Detention Order Emergency Custody Order FC Interrogatory FR Total	Misdemeanor M 231 Felony F 100 Show Cause SC 61 Civil Violation CV 25 Capias CA 23 Restricted Operators License RL 0 Total 440 Infraction I 2,025 Misdemeanor M 696 Show Cause SC 78 Capias CA 16 Civil Violation CV 2 Felony F 2 Restricted Operators License RL 2 Total 36A 161 Admin License AL 37 Unlawful Detainer UD 27 <td>Misdemeanor M 231 ▲ Felony F 100 ▲ Show Cause SC 61 ▲ Civil Violation CV 25 ▲ Capias CA 23 ▲ Restricted Operators License RL 0 ▼ Total 440 ▲ Infraction I 2,025 ▲ Misdemeanor M 696 ▲ Show Cause SC 78 ▲ Capias CA 16 ⊕ Civil Violation CV 2 ▲ Felony F 2 ▼ Restricted Operators License RL 2 ✓ Restricted Operators License RL 2 ✓ Warrant in Debt WD 368 ▲ Warrant in Debt WD 368 ▲ Garnishment GA 161 ▲ Admir License AL 37 ▼</td> <td>Misdemeanor M 231 ▲ +14.4% Felony F 100 ▲ +33.3% Show Cause SC 61 ▲ +177.3% Civil Violation CV 25 ▲ +47.1% Capias CA 23 ▲ +15.0% Restricted Operators License RL 0 ▼ -100.0% Total 440 ▲ 30.6% Infraction I 2,025 ▲ +20.2% Misdemeanor M 696 ▲ +20.2% Show Cause SC 78 ▲ +290.0% Capias CA 16 □ □ Civil Violation CV 2 ▲ □ □ Felony F 2 ▼<</td>	Misdemeanor M 231 ▲ Felony F 100 ▲ Show Cause SC 61 ▲ Civil Violation CV 25 ▲ Capias CA 23 ▲ Restricted Operators License RL 0 ▼ Total 440 ▲ Infraction I 2,025 ▲ Misdemeanor M 696 ▲ Show Cause SC 78 ▲ Capias CA 16 ⊕ Civil Violation CV 2 ▲ Felony F 2 ▼ Restricted Operators License RL 2 ✓ Restricted Operators License RL 2 ✓ Warrant in Debt WD 368 ▲ Warrant in Debt WD 368 ▲ Garnishment GA 161 ▲ Admir License AL 37 ▼	Misdemeanor M 231 ▲ +14.4% Felony F 100 ▲ +33.3% Show Cause SC 61 ▲ +177.3% Civil Violation CV 25 ▲ +47.1% Capias CA 23 ▲ +15.0% Restricted Operators License RL 0 ▼ -100.0% Total 440 ▲ 30.6% Infraction I 2,025 ▲ +20.2% Misdemeanor M 696 ▲ +20.2% Show Cause SC 78 ▲ +290.0% Capias CA 16 □ □ Civil Violation CV 2 ▲ □ □ Felony F 2 ▼<

Category	Summary	Change	% Change	Absolute Change
Felony	102	▼	+29.1%	+23
Garnishment	161	▼	+18.4%	+25
General Civil	372	A	+48.2%	+121
Infraction/Civil Violation	2,052	A	+20.6%	+350
Landlord /Tenant	27	▼	-32.5%	-13
Misdemeanor	929	A	+36.8%	+250
Other	256	A	+39.9%	+73
Protective Orders	14	▼	-44.0%	-11

^{*} Compared to same time period as previous year

^{**} Case Type Categories are defined in the 2017 Virginia Judicial Workload Assessment

CPSS - GCMS CASELOAD STATISTICS OF THE GENERAL DISTRICT COURTS
January 2024 thru December 2024 Filings (Compared to January 2023 thru December 2023)

Amelia
District: 11 FIPS: 007

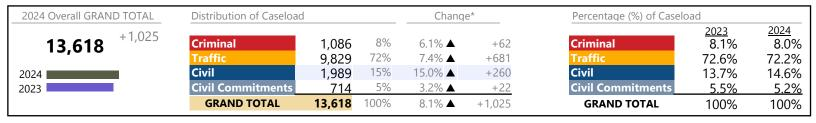
GRAND TOTAL 3,913 ▲ 26.4% +818

^{*} Compared to same time period as previous year

Dinwiddie

January 2024 thru December 2024 Filings (Compared to January 2023 thru December 2023)

District: 11 FIPS: 053



Filings by Division & Code

Division	Case Type Description	Code	Summary	Change	% Change	Absolute Change
Criminal	Misdemeanor	M	725	A	+10.4%	+68
Criminai	Felony	F	219	▼	-11.3%	-28
	Capias	CA	97	A	+36.6%	+26
	Show Cause	SC	25	A	+25.0%	+5
	Civil Violation	CV	20	▼	-31.0%	-9
	Total		1,086	A	6.1%	+62
Traffic	Infraction	I	7,190	A	+13.6%	+860
Hailic	Misdemeanor	M	2,523	▼	-7.1%	-193
	Capias	CA	103	A	+22.6%	+19
	Show Cause	SC	8	A	+100.0%	+4
	Felony	F	3	A	-	+3
	Restricted Operators License	RL	2	▼	-60.0%	-3
	Civil Violation	CV	0	▼	-100.0%	-3
	Other	0	0	▼	-100.0%	-6
	Total		9,829	A	7.4%	+681
Civil	Warrant in Debt	WD	866	A	+38.8%	+242
CIVII	Garnishment	GA	702	A	+25.6%	+143
	Unlawful Detainer	UD	168	▼	-34.4%	-88
	Other	OT	84	▼	-33.3%	-42
	Protective Order	PO	42	A	+27.3%	+9
	Preliminary Protective Order	PP	39	▼	-13.3%	-6
	Admin License	AL	18	▼	-47.1%	-16
	Show Cause	SC	18	\leftrightarrow		-
	Motion for Judgment	MJ	15	A	+200.0%	+10
	Abstract	AJ	12	A	+33.3%	+3
	Detinue	DT	9	A	+50.0%	+3
	Interrogatory-Not	IC	7	A	+600.0%	+6
	Impoundment	IM	4	\Leftrightarrow		-
	Petition-Restore Arms	PR	3	▼	-57.1%	-4
	Capias	CA	1	A	-	+1
	Mechanic's Lien	ML	1	A	-	+1
	Overweight	OC	0	▼	-100.0%	-1
	Tenants Assertion	TA	0	▼	-100.0%	-1
	Total		1,989	A	15.0%	+260
Civil	Other	OT	373	A	+12.3%	+41
Commitments	Mental Commitment	MC	265	▼	-4.0%	-11
Commitments	Temporary Detention Order	TD	43	A	+230.8%	+30
	Emergency Custody Order	EC	33	▼	-53.5%	-38
	Total		714	A	3.2%	+22
	GRAND TOTAL		13,618	A	8.1%	+1,025

Category	Summary	Change	% Change	Absolute Change
Felony	222	A	-10.1%	-25
Garnishment	702	A	+25.6%	+143
General Civil	894	A	+39.0%	+251

^{*} Compared to same time period as previous year

^{**} Case Type Categories are defined in the 2017 Virginia Judicial Workload Assessment

CPSS - GCMS CASELOAD STATISTICS OF THE GENERAL DISTRICT COURTS January 2024 thru December 2024 Filings (Compared to January 2023 thru December 2023)

GRAND TOTAL

Protective Orders

	D	inwiddie
District:	11	FIPS: 053

+3.8%

8.1%

Infraction/Civil Violation	7,210	▼ +13.29	+841
Involuntary Civil Commitments	373	+12.39	6 +41
Landlord /Tenant	168	-34.69	-89
Misdemeanor	3,250	▼ -3.89	6 -128
Other	718	-1.69	6 -12

81

13,618


* Compared to same time period as previous year

^{**} Case Type Categories are defined in the 2017 Virginia Judicial Workload Assessment

Nottoway

January 2024 thru December 2024 Filings (Compared to January 2023 thru December 2023)

District: 11 FIPS: 135



Filings by Division & Code

Division	Case Type Description	Code	Summary	Change	% Change	Absolute Change
Criminal	Misdemeanor	M	439	A	+15.2%	+58
Criminal	Felony	F	176	A	+14.3%	+22
	Show Cause	SC	43	▼	-24.6%	-14
	Capias	CA	36	▼	-5.3%	-2
	Civil Violation	CV	14	▼	-22.2%	-4
	Total		708	A	9.3%	+60
Traffic	Infraction	I	2,551	A	+13.3%	+299
Haine	Misdemeanor	M	679	A	+28.6%	+151
	Show Cause	SC	24	▼	-14.3%	-4
	Capias	CA	15	▼	-21.1%	-4
	Felony	F	9	A	+80.0%	+4
	Civil Violation	CV	0	▼	-100.0%	-1
	Other	0	0	▼	-100.0%	-1
	Total		3,278	A	15.7%	+444
Civil	Warrant in Debt	WD	431	A	+21.4%	+76
CIVII	Garnishment	GA	207	▼	-17.5%	-44
	Unlawful Detainer	UD	104	▼	-18.8%	-24
	Detinue	DT	88	▼	-4.3%	-4
	Other	ОТ	48	A	-9.4%	-5
	Admin License	AL	24	A	+33.3%	+6
	Protective Order	PO	20	▼	-13.0%	-3
	Preliminary Protective Order	PP	18	V	-33.3%	-9
	Abstract	AJ	8	A	+700.0%	+7
	Show Cause	SC	5	\leftrightarrow	100.05	-
	Impoundment	IM	4	A	+100.0%	+2
	Counter Claim	CC	2	A	+100.0%	+1
	Bond Forfeiture	BF	1	<u> </u>	-	+1
	Motion for Judgment	MJ	1	▼	-83.3%	-5
	Petition-Restore Arms	PR	1		-	+1
	Tenants Assertion	TA	1		-66.7%	-2
	Interrogatory	IN	0		-100.0%	-7
	Total		963	▼	-0.9%	-9
Civil	Mental Commitment	MC	391	▼	-25.0%	-130
Commitments	Other	OT	103	A	+1,044.4%	+94
	Temporary Detention Order	TD	45	A	+40.6%	+13
	Emergency Custody Order	EC	17	▼	-15.0%	-3
	Medical Emergency Temporary Detention Order	MT	1_		-	+1
	Total		557	▼	-4.3%	-25
	GRAND TOTAL		5,506	A	9.3%	+470

Category	Summary	Change	% Change	Absolute Change
Felony	185	A	+16.4%	+26
Garnishment	207	▼	-19.8%	-51
General Civil	526	A	+15.1%	+69
Infraction/Civil Violation	2,565	▼	+12.9%	+293

^{*} Compared to same time period as previous year

^{**} Case Type Categories are defined in the 2017 Virginia Judicial Workload Assessment

CPSS - GCMS CASELOAD STATISTICS OF THE GENERAL DISTRICT COURTS January 2024 thru December 2024 Filings (Compared to January 2023 thru December 2023)

	N	ottoway
District.	11	FIPS: 135

GRAND TOTAL	5 506	•	9 3%	+470
Protective Orders	38	▼	-24.0%	-12
Other	659	A	-16.7%	-132
Misdemeanor	1,118	A	+23.0%	+209
Landlord /Tenant	105	•	-19.8%	-26
Involuntary Civil Commitments	103	A	+1,044.4%	+94

^{*} Compared to same time period as previous year

^{**} Case Type Categories are defined in the 2017 Virginia Judicial Workload Assessment

PetersburgDistrict: 11 FIPS: 730

January 2024 thru December 2024 Filings (Compared to January 2023 thru December 2023)

2024 Overall GRAND TOTAL	Distribution of Caseload	d		Chang	e*	Percentage (%) of Caseload		
23,138 -1,459	Criminal Traffic	2,847 7,338	12% 32%	9.0% ▲	+234 -3,766	Criminal Traffic	2023 10.6% 45.1%	2024 12.3% 31.7%
2024	Civil	8,997	39%	12.6% ▲	+1,009	Civil	32.5%	38.9%
2023	Civil Commitments	3,956	17%	36.8% ▲	+1,064	Civil Commitments	11.8%	<u> 17.1%</u>
	GRAND TOTAL	23,138	100%	-5.9% ▼	-1,459	GRAND TOTAL	100%	100%

Case Type Description	Code	Summary	Change	% Change	Absolute Change
Misdemeanor	M	1.522	A	+1.3%	+19
Felony	F	796	A	+26.6%	+167
Capias	CA	292	A	+5.8%	+16
Show Cause	SC	192	A	+14.3%	+24
Civil Violation	CV	45	A	+21.6%	+8
Total		2,847	A	9.0%	+234
Infraction	I	4,898	▼	-39.4%	-3,191
Misdemeanor	M	2,124	▼	-24.0%	-669
Civil Violation	CV	101	A	+910.0%	+91
Capias	CA	81	A	+17.4%	+12
Felony	F	54	A	+3.8%	+2
Other	0	44	▼	-6.4%	-3
Restricted Operators License	RL	20	▼	-23.1%	-6
Show Cause	SC	16	▼	-11.1%	-2
Total		7,338	▼	-33.9%	-3,766
Garnishment	GA	2,948	A	+42.8%	+884
Unlawful Detainer	UD	2,838	▼	-15.0%	-500
Warrant in Debt	WD	2,281	A	+39.8%	+649
Other	OT	244	▼	-21.0%	-65
Bond Forfeiture	BF	149	A	+140.3%	+87
Preliminary Protective Order	PP	130	A	+34.0%	+33
Protective Order	PO	108	A		+32
Show Cause	SC	101	▼	-5.6%	-6
Abstract			\leftrightarrow		-
3	MJ		▼		-12
Detinue	DT		▼		-106
Interrogatory	IN		A		+10
Tenants Assertion	TA		A		+1
Admin License	AL		A		+3
Petition-Restore Arms	PR		▼	-35.7%	-5
Impoundment	IM	5	A	-	+5
·	CA	3	A		+2
Counter Claim	CC		▼		-2
Mechanic's Lien	ML	•		-100.0%	-1
		8,997	A	12.6%	+1,009
Mental Commitment	MC	2,676	A	+32.2%	+652
Other	ОТ	1,027	A	+49.1%	+338
	TD	170	A		+35
Emergency Custody Order	EC		A	+84.1%	+37
	MT	2		-	+2
Total		3,956	A	36.8%	+1,064
GRAND TOTAL		23,138	▼	-5.9%	-1,459
	Misdemeanor Felony Capias Show Cause Civil Violation Total Infraction Misdemeanor Civil Violation Capias Felony Other Restricted Operators License Show Cause Total Garnishment Unlawful Detainer Warrant in Debt Other Preliminary Protective Order Protective Order Show Cause Abstract Motion for Judgment Detinue Interrogatory Tenants Assertion Admin License Petition-Restore Arms Impoundment Capias Counter Claim Mechanic's Lien Total Mental Commitment Other Temporary Detention Order Emergency Custody Order Medical Emergency Temporary Detention Order Total	Misdemeanor Felony Felony Capias Show Cause Civil Violation Total Infraction Infraction Misdemeanor Misdemeanor Civil Violation CV Capias Felony Capias Felony Cher Correct Capias Felony Cother Correct Capias Cother Correct Corder Cother	Misdemeanor M 1,522 Felony F 796 Capias CA 292 Show Cause SC 192 Civil Violation CV 455 Total 2,847 Infraction I 4,898 Misdemeanor M 2,124 Civil Violation CV 101 Capias CA 81 Felony F 54 Other O 44 Restricted Operators License RL 20 Show Cause SC 16 Total 7,338 7,338 Garnishment GA 2,948 Unlawful Detainer UD 2,838 Warrant in Debt UD 2,838 Warrant in Debt WD 2,281 Other OT 244 Bod Feiture BF 149 Preleiminary Protective Order PP 130 Protective Order PP <td< th=""><th> Misdemeanor</th><th>Misdemeanor M 1,522 A +1.3% Felony F 796 A +26.6% Capias CA 292 A +5.8% Show Cause SC 192 A +14.3% Civil Violation CV 45 A +21.6% Infraction 1 4,898 ▼ -39.4% Misdemeanor M 2,124 ▼ -24.0% Civil Violation CV 101 A +910.0% Capias CA 81 A +17.4% Felony F 54 A +3.8% Other O 44 Y -6.4% Restricted Operators License RL 20 Y -23.1% Show Cause SC 16 Y -11.1% Show Cause SC 16 Y -11.1% Warratin In Debt WD 2,281 A +39.8% Other OT 244</th></td<>	Misdemeanor	Misdemeanor M 1,522 A +1.3% Felony F 796 A +26.6% Capias CA 292 A +5.8% Show Cause SC 192 A +14.3% Civil Violation CV 45 A +21.6% Infraction 1 4,898 ▼ -39.4% Misdemeanor M 2,124 ▼ -24.0% Civil Violation CV 101 A +910.0% Capias CA 81 A +17.4% Felony F 54 A +3.8% Other O 44 Y -6.4% Restricted Operators License RL 20 Y -23.1% Show Cause SC 16 Y -11.1% Show Cause SC 16 Y -11.1% Warratin In Debt WD 2,281 A +39.8% Other OT 244

^{*} Compared to same time period as previous year

^{**} Case Type Categories are defined in the 2017 Virginia Judicial Workload Assessment

PetersburgDistrict: 11 FIPS: 730

January 2024 thru December 2024 Filings (Compared to January 2023 thru December 2023)


Filings by Major Case Category**				
Category	Summary	Change	% Change	Absolute Change
Felony	850	A	+24.8%	+169
Garnishment	2,970	A	+43.1%	+894
General Civil	2,395	▼	+25.0%	+479
Infraction/Civil Violation	5,088	_	-37.8%	-3,095
Involuntary Civil Commitments	1,027	A	+49.1%	+338
Landlord /Tenant	2,855	▼	-14.9%	-499
Misdemeanor	3,666	▼	-15.2%	-656
Other	4,049	A	+26.4%	+846
Protective Orders	238	A	+37.6%	+65
GRAND TOTAL	23,138	▼	-5.9%	-1,459

^{*} Compared to same time period as previous year

Powhatan

January 2024 thru December 2024 Filings (Compared to January 2023 thru December 2023)

District: 11 FIPS: 145



Filings by Division & Code

Tillings by bivision						
Division	Case Type Description	Code	Summary	Change	% Change	Absolute Change
Criminal	Misdemeanor	M	346	A	+9.8%	+31
Criminai	Felony	F	164	▼	-13.2%	-25
	Show Cause	SC	48	▼	-22.6%	-14
	Civil Violation	CV	31	▼	-22.5%	-9
	Capias	CA	27	▼	-28.9%	-11
	Total		616	▼	-4.3%	-28
Traffic	Infraction	I	2,938	A	+12.4%	+324
Harrie	Misdemeanor	M	579	A	+19.4%	+94
	Show Cause	SC	25	▼	-19.4%	-6
	Capias	CA	19	▼	-20.8%	-5
	Felony	F	10	A	+66.7%	+4
	Civil Violation	CV	2		_	+2
	Total		3,573	A	13.1%	+413
Civil	Warrant in Debt	WD	581	A	+62.3%	+223
0.0	Garnishment	GA	210	A	+9.9%	+19
	Admin License	AL	50	A	+16.3%	+7
	Unlawful Detainer	UD	48	▼	-29.4%	-20
	Impoundment	IM	31	A	+6.9%	+2
	Protective Order	PO	27	A	+107.7%	+14
	Preliminary Protective Order	PP	24	A	+84.6%	+11
	Other	OT	23	A	+43.8%	+7
	Detinue	DT	9	A	+125.0%	+5
	Show Cause	SC	5	A	+400.0%	+4
	Abstract	AJ	4	A	+33.3%	+1
	Motion for Judgment	MJ	3	▼	-50.0%	-3
	Petition-Restore Arms	PR	2	A	+100.0%	+1
	Interrogatory	IN	0	▼	-100.0%	-2
	Interrogatory-Not	IC	0	▼	-100.0%	-1
	Tenants Assertion	TA	0	▼	-100.0%	-2
	Zoning Violation	ZO	0	▼	-100.0%	-37
	Total		1,017	A	29.1%	+229
Civil	Temporary Detention Order	TD	12	▼	-7.7%	-1
Commitments	Emergency Custody Order	EC	4	▼	-50.0%	-4
	Other	ОТ	3	A	+50.0%	+1
	Mental Commitment	MC	2	A	+100.0%	+1
	Total		21	▼	-12.5%	-3
	GRAND TOTAL		5,227	A	13.2%	+611

Summary	Change	% Change	Absolute Change
174	A	-10.8%	-21
210	▼	+8.8%	+17
598	A	+61.6%	+228
2,971	A	+11.9%	+317
3	A	+50.0%	+1
48	▼	-31.4%	-22
	174 210 598 2,971	174 210 598 2,971 3	174

^{*} Compared to same time period as previous year

^{**} Case Type Categories are defined in the 2017 Virginia Judicial Workload Assessment

CPSS - GCMS CAS	SELOAD S	STATISTICS C	OF THE GENERAL	DISTRICT COURTS
-----------------	----------	--------------	----------------	-----------------

Po	whatan
District: 11	FIPS: 145

January	2024	thru	December	2024	Filings	(Compared	to.	January	2023	thru	December	2023)
---------	------	------	----------	------	---------	-----------	-----	---------	------	------	----------	------	---

Misdemeanor	925	▼	+10.5%	+88
Other	247	A	-8.2%	-22
Protective Orders	51	A	+96.2%	+25
GRAND TOTAL	5,227	A	13.2%	+611


^{*} Compared to same time period as previous year

^{**} Case Type Categories are defined in the 2017 Virginia Judicial Workload Assessment

Chesterfield

January 2024 thru December 2024 Filings (Compared to January 2023 thru December 2023)

District: 12 FIPS: 041



Motion Mo 17	Division	Case Type Description	Code	Summary	Change	% Change	Absolute Change
Capias	Criminal	Misdemeanor	M	6,157	A	+6.1%	+356
Show Cause SC 534	Cililina	Felony	F	3,502	A		+131
Civil Violation		Capias	CA		▼		-115
Motion Mo 17		Show Cause	SC	534	A		
Restricted Operators License		Civil Violation	CV		▼	-24.6%	-33
Traffic			MO	17	A	+21.4%	
Traffic Infraction I 18,754 V -15.0% -3.315 Misdemeanor M 11,206 V -10.8% -1,338 Capias CA 742 V -27.7% -284 Show Cause SC 657 A +9.0% +54 Felony F 321 V -11.3% -41 Civil Wolation CV 162 V -22.5% -47 Motion Mo 161 V -22.8% -40 Other O 2 A +100.0% +1 Other O 2 A +100.0% +1 Other Total 32,062 V -13.6% -5,062 Civil Total 32,062 V -13.6% -5,062 Civil Total 32,062 V -13.6% +3.69 Garnishment GA 9,593 A +5.8% +530 Other <t< td=""><td></td><td>Restricted Operators License</td><td>RL</td><td>2</td><td></td><td>-</td><td></td></t<>		Restricted Operators License	RL	2		-	
Misdemeanor							+467
Capias C	Traffic						
Show Cause SC 657	Hairie						
Felony							
Civil Volation							
Motion							
Restricted Operators License							
Other Total S2,062 ▼ -13.6% -5,062							
Total 32,062 Y		•			▼		
Civil Warrant in Debt Garnishment WD 15,573 ▲ +34,8% +4,020 Garnishment Unlawful Detainer GA 9,593 Å +5.8% +530 Other OT 1,033 Å +5.3% +520 Preliminary Protective Order PP 585 Å +7.3% +40 Protective Order PP 585 Å +7.3% +40 Admin License AL 524 ¥ +18.5% +119 Admin License SC 502 Å +24.6% +99 Motion for Judgment MJ 220 Å +22.2% +40 Interrogatory IN 182 Å +13.8% +22 Abstract AJ 155 ¥ 17.76% -33 Detinue DT 135 Å +36.4% +36 Impoundment IM 103 Å +22.6% +19 Bond Forfeiture BF 76 ¥ -53.9			0				
Garnishment GA 9,593 A +5.8% +530		<u>-</u>			▼		-5,062
Garnishmer Ga 9,993	Civil						
Other Preliminary Protective Order OT PP 1,033				9,593			
Preliminary Protective Order				6,533			
Protective Order							
Admin License							
Show Cause							
Motion for Judgment MJ 220							
Interrogatory							
Abstract							
Detinue							
Impoundment IM 103							
Bond Forfeiture							
Interrogatory-Not IC 58							
Tenants Assertion					·		
Counter Claim							
Capias							
Petition-Restore Arms							
Third Party Claim Cross Claim Cross Claim Mechanic's Lien Mechanic's Lien Petition to Require Blood Test Total Civil Commitments Temporary Detention Order TD 314 ▼ -0.9% -3							
Cross Claim							
Mechanic's Lien ML 1 ▲ - +1 Petition to Require Blood Test BT 1 ▲ - +1 Total 35,950 ▲ 12.1% +3,884 Civil Commitments Temporary Detention Order TD 314 ▼ -0.9% -3 Emergency Custody Order EC 114 ▼ -26.9% -42 Medical Emergency Temporary Detention Order Medical Emergency Custody Order ME 2 → +42.9% +3 Mental Commitment MC 2 ▲ +100.0% +1 Total 442 ▼ -8.5% -41				5		+150.0%	+3
Petition to Require Blood Test BT 1							-
Civil Commitments Temporary Detention Order TD 314 ▼ -0.9% -3 Commitments Emergency Custody Order EC 114 ▼ -26.9% -42 Medical Emergency Temporary Detention Order Medical Emergency Custody Order ME 10 ▲ +42.9% +3 Mental Commitment MC 2 ▲ +100.0% +1 Total 442 ▼ -8.5% -41				l 1	A	-	
Civil Commitments Temporary Detention Order Emergency Custody Order Emergency Custody Order Medical Emergency Temporary Detention Order MT Medical Emergency Custody Order ME Medical Emergency Custody Order ME Mental Commitment MC 2 ★ +100.0% +1 Total 314 ▼ -0.9% -3 -3 Medical Emergency Custody Order ME ME Mental Commitment MC 2 ★ +100.0% +1 +3 Total 442 ▼ -8.5% -41			BI	35.050		12 10/	
Emergency Custody Order EC 114 ▼ -26.9% -42 Medical Emergency Temporary Detention Order Modical Emergency Custody Order Medical Emergency Custody Order ME 10 ▲ +42.9% +3 Mental Commitment MC 2 ▲ +100.0% +1 Total 442 ▼ -8.5% -41			TD				
Medical Emergency Temporary Detention Order MT Medical Emergency Custody Order ME 2 ME 2 +42.9% +3 Medical Emergency Custody Order ME MC 2 ME 2 +100.0% +1 Total 442 ▼ 8.5% -41		Francisco de Contrado Ondos			· ·		
Medical Emergency Custody Order ME 2 →	Commitments				•		
Mental Commitment MC 2 ▲ +100.0% +1 Total 442 ▼ -8.5% -41					▲	+42.5%	+3
Total 442 ▼ -8.5% -41					<u> </u>	+100.0%	- ⊥1
			1410	_			-41
		GRAND TOTAL		80,009	▼	-0.9%	-752

 $[\]ensuremath{^{*}}$ Compared to same time period as previous year

^{**} Case Type Categories are defined in the 2017 Virginia Judicial Workload Assessment

ChesterfieldDistrict: 12 FIPS: 041

January 2024 thru December 2024 Filings (Compared to January 2023 thru December 2023)

Category	Summary	Change	% Change	Absolute Change
Felony	3,823	▼	+2.4%	+90
Garnishment	9,775	A	+6.0%	+552
General Civil	16,265	A	+34.3%	+4,153
Infraction/Civil Violation	19,019	A	-15.1%	-3,394
Landlord /Tenant	6,563	A	-10.4%	-760
Misdemeanor	17,422	A	-5.5%	-1,010
Other	5,982	A	-6.8%	-439
Protective Orders	1,160	A	+5.1%	+56
GRAND TOTAL	80,009	▼	-0.9%	-752

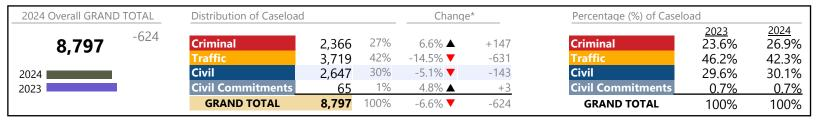
^{*} Compared to same time period as previous year

^{**} Case Type Categories are defined in the 2017 Virginia Judicial Workload Assessment

January 2024 thru December 2024 Filings (Compared to January 2023 thru December 2023)

Colonial Heights

District: 12 FIPS: 570



Filings by Division & Code

- Inings by Divisio	- Code					
Division	Case Type Description	Code	e Summary	Change	% Change	Absolute Change
Criminal	Misdemeanor	M	1,262		+11.3%	+128
Criminal	Felony	F	591	▼	-3.6%	-22
	Capias	CA	313		+1.0%	+3
	Show Cause	SC	150	_	+38.9%	+42
	Civil Violation	CV	50	▼	-7.4%	-4
	Total		2,366	A	6.6%	+147
Traffic	Infraction	I	2,599		-18.1%	-576
Trairie	Misdemeanor	M	1,013		-4.8%	-51
	Capias	CA	55	▼	-16.7%	-11
	Show Cause	SC	25		+13.6%	+3
	Felony	F	23		+64.3%	+9
	Civil Violation	CV	3		-25.0%	-1
	Other	0	1		-66.7%	-2
	Restricted Operators License	RL	0		-100.0%	-2
	Total		3,719	▼	-14.5%	-631
Civil	Warrant in Debt	WD	.,052		-1.1%	-12
CIVII	Garnishment	GA	680		-10.2%	-77
	Unlawful Detainer	UD	487		-10.0%	-54
	Detinue	DT	106		+39.5%	+30
	Other	ОТ	72		-31.4%	-33
	Admin License	AL	65		-9.7%	-7
	Preliminary Protective Order	PP	50		+11.1%	+5
	Protective Order	PO	47	_	+6.8%	+3
	Motion for Judgment	MJ	22	A	+15.8%	+3
	Abstract	AJ	21		-8.7%	-2
	Show Cause	SC	21	▼	-34.4%	-11
	Bond Forfeiture	BF	13		+44.4%	+4
	Impoundment	IM	12	▼	-14.3%	-2
	Interrogatory	IN	12		+300.0%	+9
	Tenants Assertion	TA	4			-
	Capias	CA	1		-	+1
	Interrogatory-Not	IC	1	A	-	+1
	Petition-Restore Arms	PR	1	\leftrightarrow		-
	Counter Claim	CC	0	▼	-100.0%	-1
	Total		2,647	▼	-5.1%	-143
Civil	Temporary Detention Order	TD	43	A	+7.5%	+3
Commitments	For a very six of Constantly Outline	EC	22			
Commitments 	Total		65		4.8%	+3
	GRAND TOTAL		8,797	▼	-6.6%	-624

Category	Summary	Change	% Change	Absolute Change
Felony	614		-2.1%	-13
,	C02		0.00/	60
Garnishment	692		-8.9%	-68
General Civil	1,166	A	+1.7%	+20
	2,652	_	10.00/	F02
Infraction/Civil Violation	2,653	•	-18.0%	-583

^{*} Compared to same time period as previous year

^{**} Case Type Categories are defined in the 2017 Virginia Judicial Workload Assessment

January 2024 thru December 2024 Filings (Compared to J			Colonia District: 12	Heights 2 FIPS: 570
Landlord /Tenant	491	▼	-9.9%	-54
Misdemeanor	2,275	▼	+3.4%	+75
Other	809	A	-1.1%	-9
Protective Orders	97	A	+9.0%	+8
GRAND TOTAL	8,797	▼	-6.6%	-624

^{*} Compared to same time period as previous year

^{**} Case Type Categories are defined in the 2017 Virginia Judicial Workload Assessment

Richmond

January 2024 thru December 2024 Filings (Compared to January 2023 thru December 2023)

District: 13 FIPS: 760

2024 Overall GRAND TOTAL	Distribution of Caseload		Change*		Percentage (%) of Caselo	oad		
89,319 +14,239	Criminal	9,235	10%	0.4% ▲	+33	Criminal	<u>2023</u> 12.3%	2024 10.3%
,	Traffic	33,337	37%	57.4% ▲	+12,162	Traffic	28.2%	37.3%
2024	Civil	43,846	49%	4.5% ▲	+1,894	Civil	55.9%	49.1%
2023	Civil Commitments	2,901	3%	5.5% ▲	+150	Civil Commitments	3.7%	3.2%
	GRAND TOTAL	89,319	100%	19.0% ▲	+14,239	GRAND TOTAL	100%	100%

Division	Case Type Description	Code	Summary	Change	% Change	Absolute Change
Crimainal	Misdemeanor	M	5,368	A	+6.4%	+321
Criminal	Felony	F	2,519	▼	-4.1%	-109
	Capias	CA	970	▼	-3.9%	-39
	Show Cause	SC	266	▼	-8.0%	-23
	Civil Violation	CV	106	▼	-52.7%	-118
	Restricted Operators License	RL	6		+20.0%	+1
	Total		9,235	A	0.4%	+33
Traffic	Infraction	I	24,862	A	+81.9%	+11,194
Hanne	Misdemeanor	M	7,456	A	+16.6%	+1,059
	Other	0	431	▼	-28.3%	-170
	Capias	CA	253	▼	+26.5%	+53
	Felony	F	178	A	+27.1%	+38
	Show Cause	SC	118	▼	+11.3%	+12
	Restricted Operators License	RL	33	•	-45.9%	-28
	Civil Violation	CV	6		+200.0%	+4
	Total		33,337		57.4%	+12,162
Civil	Warrant in Debt	WD	15,406	▼	+10.5%	+1,468
Civii	Unlawful Detainer	UD	12,310	▼	-3.2%	-406
	Garnishment	GA	12,085	A	+11.2%	+1,213
	Other	ОТ	1,563	▼	-12.7%	-228
	Preliminary Protective Order	PP	551	<u> </u>	+2.4%	+13
	Motion for Judgment	MJ	510	<u> </u>	-3.8%	-20
	Show Cause	SC	390		-10.3%	-45
	Detinue	DT	213	•	-18.1%	-47
	Interrogatory	IN	157	A	+8.3%	+12
	Admin License	AL	151		+22.8%	+28
	Protective Order	PO	146	<u> </u>	-6.4% -43.8%	-10
	Abstract Tenants Assertion	AJ TA	132		-43.8% +37.5%	-103 +33
	Counter Claim	CC	121 36		+37.5% -40.0%	+33 -24
	Interrogatory-Not	IC	32	· ·	-5.9%	-24
	Capias	CA	24	× ×	+242.9%	+17
	Petition-Restore Arms	PR	10	*	-23.1%	-3
	Impoundment	IM	6	<u> </u>	+200.0%	+4
	Mechanic's Lien	ML	2	_	- 200.070	+2
	Cross Claim	CR	1	\leftrightarrow		-
	Bond Forfeiture	BF	Ö	_	-100.0%	-5
	Restricted Operators License	RL	0	· · · · · · · · · · · · · · · · · · ·	-100.0%	-2
	Third Party Claim	TH	ő	▼	-100.0%	-1
	Total		43,846	A	4.5%	+1,894
Civil	Mental Commitment	MC	1,540	A	+4.3%	+63
Commitments	Temporary Detention Order	TD	1,211	A	+4.9%	+57
Communents	Emergency Custody Order	EC	, 150	A	+26.1%	+31
	Medical Emergency Temporary Detention Order	MT	0	▼	-100.0%	-1
	Total		2,901	A	5.5%	+150
	GRAND TOTAL		89,319	A	19.0%	+14,239

^{*} Compared to same time period as previous year

^{**} Case Type Categories are defined in the 2017 Virginia Judicial Workload Assessment

RichmondDistrict: 13 FIPS: 760

January 2024 thru December 2024 Filings (Compared to January 2023 thru December 2023)

Filings by Major Case Category**				
Category	Summary	Change	% Change	Absolute Change
Felony	2,697	A	-2.6%	-71
Garnishment	12,242	A	+11.1%	+1,225
General Civil	16,699	A	+7.3%	+1,130
Infraction/Civil Violation	25,405	A	+75.3%	+10,910
Landlord /Tenant	12,431	A	-2.9%	-373
Misdemeanor	12,863	▼	+11.7%	+1,351
Other	6,285	▼	+1.0%	+64
Protective Orders	697	▼	+0.4%	+3
GRAND TOTAL	89,319	A	19.0%	+14,239

^{*} Compared to same time period as previous year

^{**} Case Type Categories are defined in the 2017 Virginia Judicial Workload Assessment

Henrico
District: 14 FIPS: 087

January 2024 thru December 2024 Filings (Compared to January 2023 thru December 2023)

2024 Overall GRAND TOTAL Distribution of Caseload Change* Percentage (%) of Caseload 2023 12.9% <u>2024</u> +9,893 108,975 13% 12.6% Criminal 7.6% ▲ Criminal 13,739 +967 52% 12.5% 50.5% 51.7% 56,321 +6,236 Civil Civil 37,769 35% 7.9% ▲ +2,76635.3% 34.7% 2024 **Civil Commitments** 1% -6.2% **T** 2023 -76 **Civil Commitments** 1.2% 1.1% 1,146 **GRAND TOTAL** 108,975 100% 10.0% 🔺 +9,893 **GRAND TOTAL** 100% 100%

Division	Case Type Description	Code	Summary	Change	% Change	Absolute Change
Criminal	Misdemeanor	M	7,115	A	+5.1%	+348
Crimmai	Felony	F	4,278	A	+13.2%	+498
	Capias	CA	1,704	A	+11.0%	+169
	Show Cause	SC	484	▼	-8.5%	-45
	Civil Violation	CV	158	▼	-1.9%	-3
	Total		13,739		7.6%	+967
Traffic	Infraction	I	43,618	A	+11.4%	+4,466
Hairie	Misdemeanor	M	12,014	A	+17.2%	+1,767
	Capias	CA	360	A	+6.2%	+21
	Felony	F	165	▼	-13.6%	-26
	Show Cause	SC	125	A	+14.7%	+16
	Restricted Operators License	RL	35	▼	-18.6%	-8
	Civil Violation	CV	4	\leftrightarrow		-
	Total		56,321	A	12.5%	+6,236
Civil	Warrant in Debt	WD	14,687	A	+28.5%	+3,261
G. V.	Garnishment	GA	10,495	A	+4.1%	+415
	Unlawful Detainer	UD	9,651	▼	-8.5%	-897
	Admin License	AL	467	A	+9.9%	+42
	Preliminary Protective Order	PP	453	A	+9.7%	+40
	Protective Order	PO	382	A	+18.6%	+60
	Other	OT	365	A	-1.6%	-6
	Abstract	AJ	252	▼	-29.2%	-104
	Motion for Judgment	MJ	239	▼	-12.8%	-35
	Detinue	DT	227	▼	-8.5%	-21
	Show Cause	SC	126	▼	-1.6%	-2
	Interrogatory	IN	102	A	+4.1%	+4
	Impoundment	IM	73	A	+14.1%	+9
	Tenants Assertion	TA	68	\Leftrightarrow		-
	Bond Forfeiture	BF	63	▼	-11.3%	-8
	Interrogatory-Not	IC	38	A	+52.0%	+13
	Overweight	OC	29	A	+45.0%	+9
	Counter Claim	CC	25	▼	-37.5%	-15
	Petition-Restore Arms	PR	15	▼	-11.8%	-2
	Restricted Operators License	RL	5	A	+150.0%	+3
	Capias	CA	2	▼	-60.0%	-3
	Cross Claim	CR	2	A	-	+2
	Mechanic's Lien	ML	2	A	-	+2
	Emergency Substantial Risk Order	SR	1	A	-	+1
	Motor Carrier	MC	0	▼	-100.0%	-1
	Third Party Claim	TH	0	▼	-100.0%	-1
	Total		37,769	A	7.9%	+2,766
Civil	Temporary Detention Order	TD	662	A	+4.3%	+27
Commitments	Mental Commitment	MC	398	▼	-14.4%	-67
-ommunents	Emergency Custody Order	EC	54	▼	-8.5%	-5
	Other	ОТ	15	▼	-67.4%	-31
	Medical Emergency Temporary Detention Order	MT	9	▼	-43.8%	-7
	Medical Emergency Custody Order	ME	8	A	+700.0%	+7
	Total		1,146	▼	-6.2%	-76
			•			

^{*} Compared to same time period as previous year

^{**} Case Type Categories are defined in the 2017 Virginia Judicial Workload Assessment

January 2024 thru December 2024 Filings (Compared to January 2023 thru December 2023)

Henrico
District: 14 FIPS: 087

Category	Summary	Change	% Change	Absolute Change
Felony	4,443	▼	+11.9%	+472
Garnishment	10,597	A	+4.1%	+419
General Civil	15,248	A	+26.8%	+3,226
Infraction/Civil Violation	43,809	▼	+11.4%	+4,471
Involuntary Civil Commitments	15	▼	-67.4%	-31
Landlord /Tenant	9,719	▼	-8.4%	-897
Misdemeanor	19,169	A	+12.4%	+2,110
New to Workload Study	1	A	-	+1
Other	5,139	A	+0.4%	+22
Protective Orders	835	A	+13.6%	+100
GRAND TOTAL	108,975	A	10.0%	+9,893


^{*} Compared to same time period as previous year

^{**} Case Type Categories are defined in the 2017 Virginia Judicial Workload Assessment

Caroline

January 2024 thru December 2024 Filings (Compared to January 2023 thru December 2023)

District: 15 FIPS: 033



Filings by Division & Code

Division	Case Type Description	Code	Summary	Change	% Change	Absolute Change
Criminal	Misdemeanor	M	778	A	+6.9%	+50
Criminai	Felony	F	359	A	+25.5%	+73
	Capias	CA	102	A	+25.9%	+21
	Civil Violation	CV	24	▼	-41.5%	-17
	Show Cause	SC	10	▼	-23.1%	-3
	Total		1,273	A	10.8%	+124
Traffic	Infraction	I	6,072	A	+18.1%	+931
Hailic	Misdemeanor	M	1,345	A	+34.6%	+346
	Capias	CA	80	A	+33.3%	+20
	Felony	F	31	A	+82.4%	+14
	Show Cause	SC	11	A	+10.0%	+1
	Civil Violation	CV	3	A ,	+50.0%	+1
	Total		7,542	A	21.1%	+1,313
Civil	Warrant in Debt	WD	1,315	A	+39.3%	+371
CIVII	Garnishment	GA	468	▼	-0.8%	-4
	Unlawful Detainer	UD	145	▼	-14.2%	-24
	Other	OT	91	A	+13.8%	+11
	Preliminary Protective Order	PP	42	▼	-27.6%	-16
	Admin License	AL	40	▼	-7.0%	-3
	Interrogatory	IN	23	A	+76.9%	+10
	Protective Order	PO	22	▼	-18.5%	-5
	Show Cause	SC	20	▼	-13.0%	-3
	Abstract	AJ	15	A	+25.0%	+3
	Detinue	DT	9	\leftrightarrow		-
	Petition-Restore Arms	PR	2	A	-	+2
	Capias	CA	1	A	-	+1
	Impoundment	IM	1	▼	-80.0%	-4
	Overweight	OC	1	\Leftrightarrow		-
	Counter Claim	CC	0	▼	-100.0%	-3
	Total		2,195	A	18.1%	+336
Civil	Temporary Detention Order	TD	56	A	+30.2%	+13
Commitments	Emergency Custody Order	EC	11	▼	-60.7%	-17
	Total		67	▼	-5.6%	-4
	GRAND TOTAL		11,077	A	19.0%	+1,769

Summary	Change	% Change	Absolute Change
390	A	+28.7%	+87
491	A	+1.2%	+6
1,327	A	+39.2%	+374
6,100	A	+17.6%	+915
145	▼	-14.2%	-24
2,123	A	+22.9%	+396
437	A	+9.0%	+36
64	▼	-24.7%	-21
	390 491 1,327 6,100 145 2,123 437	390	390

^{*} Compared to same time period as previous year

^{**} Case Type Categories are defined in the 2017 Virginia Judicial Workload Assessment

Caroline
District: 15 FIPS: 033

January 2024 thru December 2024 Filings (Compared to January 2023 thru December 2023)

19.0%

GRAND TOTAL

11,077

A

+1,769

^{*} Compared to same time period as previous year

January 2024 thru December 2024 Filings (Compared to January 2023 thru December 2023)

District: 15 FIPS: 057

Essex

2024 Overall GRAND TOTAL Distribution of Caseload Change* Percentage (%) of Caseload 2024 2023 7.3% -5 8% Criminal 8.3% Criminal 567 14.3% 🔺 +71 6,823 76% 75.8% 5,175 -4.2% **▼** -226 79.1% Civil Civil 1,058 16% 17.0% ▲ +154 13.2% 15.5% 2024 **Civil Commitments** 0% -14.8% **▼** 2023 **Civil Commitments** 0.4% 0.3% 23 -4 **GRAND TOTAL** 6,823 100% -5 -0.1% **▼ GRAND TOTAL** 100% 100%

Filings by Division & Code

Division	Case Type Description	Code	Summary	Change	% Change	Absolute Change
Criminal	Misdemeanor	M	415	A	+18.9%	+66
Criminai	Felony	F	99	A	+5.3%	+5
	Capias	CA	25	▼	-19.4%	-6
	Civil Violation	CV	14	A	+27.3%	+3
	Show Cause	SC	13	A	+18.2%	+2
	Restricted Operators License	RL	1	A	-	+1
	Total		567	A	14.3%	+71
Traffic	Infraction	I	4,488	▼	-4.4%	-209
Hailic	Misdemeanor	M	660	▼	-3.6%	-25
	Capias	CA	11	A	+10.0%	+1
	Show Cause	SC	11	A	+1,000.0%	+10
	Felony	F	3	▼	-40.0%	-2
	Civil Violation	CV	1	▼	-50.0%	-1
	Other	0	1	A	-	+1
	Restricted Operators License	RL	0		-100.0%	-1
	Total		5,175	▼	-4.2%	-226
Civil	Warrant in Debt	WD	405	A	+57.0%	+147
Civii	Garnishment	GA	236	A	+2.2%	+5
	Detinue	DT	147	▼	-1.3%	-2
	Unlawful Detainer	UD	92	▼	-22.7%	-27
	Other	ОТ	64	A	+28.0%	+14
	Impoundment	IM	39	A	+50.0%	+13
	Admin License	AL	29	A	+38.1%	+8
	Protective Order	PO	20	A	+11.1%	+2
	Abstract	AJ	9	A	+125.0%	+5
	Preliminary Protective Order	PP	5	▼	-28.6%	-2
	Show Cause	SC	5	▼	-72.2%	-13
	Motion for Judgment	MJ	3	A	_	+3
	Counter Claim	CC	2	▼	-33.3%	-1
	Interrogatory	IN	2	A	-	+2
	Total		1,058		17.0%	+154
Civil	Mental Commitment	MC	11	A	+1,000.0%	+10
Commitments	Emergency Custody Order	EC	7	▼	-30.0%	-3
	Temporary Detention Order	TD	5	▼	-66.7%	-10
	Medical Emergency Temporary Detention Order	MT	0	▼	-100.0%	-1
	Total		23	▼	-14.8%	-4
				· · · · · · · · · · · · · · · · · · ·		

Filings by Major Case Category**

Category	Summary	Change	% Change	Absolute Change
Felony	102	•	+3.0%	+3
Garnishment	238	A	+3.0%	+7
General Civil	572	A	+36.2%	+152
Infraction/Civil Violation	4,504	A	-4.4%	-206
Landlord /Tenant	92	▼	-22.7%	-27
Misdemeanor	1,076	A	+4.0%	+41

6,823

GRAND TOTAL

-0.1%

-5

^{*} Compared to same time period as previous year

^{**} Case Type Categories are defined in the 2017 Virginia Judicial Workload Assessment

January 2024 thru December 2024 Filings (Compared to January 2023 thru December 2023)

District: 15 FIPS: 057

Essex

GRAND TOTAL	6,823	▼	-0.1%	-5
Protective Orders	25	\blacksquare		0
Other	214	A	+13.2%	+25
Other	214	A	. 10 00/	

^{*} Compared to same time period as previous year

^{**} Case Type Categories are defined in the 2017 Virginia Judicial Workload Assessment

Fredericksburg
District: 15 FIPS: 630

January 2024 thru December 2024 Filings (Compared to January 2023 thru December 2023)

2024 Overall GRAND TOTAL Distribution of Caseload Change* Percentage (%) of Caseload 2023 17.3% 2024 -493 18% 2.5% 🔺 +79 Criminal 18.3% Criminal 3,192 17,480 37% 40.9% 37.2% 6,504 -11.4% **T** -838 Civil Civil 6,647 38% 4.3% ▲ +271 35.5% 38.0% 2024 Civil Commitments 7% -0.4% **T** 2023 1,137 **Civil Commitments** 6.4% 6.5% **GRAND TOTAL** 17,480 100% -493 -2.7% **T GRAND TOTAL** 100% 100%

Division	Case Type Description	Code	Summary	Change	% Change	Absolute Change
Criminal	Misdemeanor	M	1,912	▼	-3.3%	-65
Criminai	Felony	F	841	A	+24.4%	+165
	Capias	CA	237	▼	-11.6%	-31
	Show Cause	SC	130	A	+15.0%	+17
	Civil Violation	CV	71	▼	-9.0%	-7
	Restricted Operators License	RL	1	\leftrightarrow		-
	Total		3,192	A	2.5%	+79
Traffic	Infraction	I	4,982	▼	-16.5%	-981
Harric	Misdemeanor	M	1,363	A	+7.5%	+95
	Capias	CA	90	A	+18.4%	+14
	Felony	F	42	A	+180.0%	+27
	Show Cause	SC	16	\leftrightarrow		-
	Civil Violation	CV	6	A	-	+6
	Restricted Operators License	RL	5	A	+25.0%	+1
	Total		6,504	▼	-11.4%	-838
Civil	Warrant in Debt	WD	3,239	A	+7.5%	+226
G. V	Garnishment	GA	1,584	▼	-4.4%	-73
	Unlawful Detainer	UD	959	A	+13.0%	+110
	Admin License	AL	170	A	+20.6%	+29
	Bond Forfeiture	BF	145	A	+45.0%	+45
	Other	OT	143	A	+1.4%	+2
	Show Cause	SC	103	A	+60.9%	+39
	Impoundment	IM	96	A	+12.9%	+11
	Abstract	AJ	76	▼	-9.5%	-8
	Preliminary Protective Order	PP	54	▼	-22.9%	-16
	Detinue	DT	25	▼	-77.5%	-86
	Protective Order	PO	25	▼	-21.9%	-7
	Interrogatory	IN	19	\Leftrightarrow		-
	Capias	CA	3	A	+200.0%	+2
	Counter Claim	CC	3	\leftrightarrow		-
	Motion for Judgment	MJ	2	A	+100.0%	+1
	Overweight	OC	1	\leftrightarrow		-
	Petition-Restore Arms	PR	0	▼	-100.0%	-2
	Tenants Assertion	TA	0	▼	-100.0%	-2
	Total		6,647	A	4.3%	+271
Civil	Mental Commitment	MC	654	▼	-4.5%	-31
Commitments	Other	ОТ	190	A	+29.3%	+43
	Emergency Custody Order	EC	154	A	+10.0%	+14
	Temporary Detention Order	TD	137	▼	-18.0%	-30
	Medical Emergency Temporary Detention Order	MT	2	↔		-
	Petition	PT	0	<u> </u>	-100.0%	-1
	Total		1,137	V	-0.4%	-5
	GRAND TOTAL		17,480	▼	-2.7%	-493

^{*} Compared to same time period as previous year

^{**} Case Type Categories are defined in the 2017 Virginia Judicial Workload Assessment

Fredericksburg
District: 15 FIPS: 630

January 2024 thru December 2024 Filings (Compared to January 2023 thru December 2023)

Filings by Major Case Category**				
Category	Summary	Change	% Change	Absolute Change
Felony	883	A	+27.8%	+192
Garnishment	1,603	▼	-4.4%	-73
General Civil	3,308	▼	+4.5%	+142
Infraction/Civil Violation	5,060	A	-16.3%	-982
Involuntary Civil Commitments	190	▼	+28.4%	+42
Landlord /Tenant	959	▼	+12.7%	+108
Misdemeanor	3,281	A	+1.0%	+31
Other	2,117	A	+3.4%	+70
Protective Orders	79		-22.5%	-23
GRAND TOTAL	17,480	▼	-2.7%	-493


^{*} Compared to same time period as previous year

^{**} Case Type Categories are defined in the 2017 Virginia Judicial Workload Assessment

Hanover

January 2024 thru December 2024 Filings (Compared to January 2023 thru December 2023)

District: 15 FIPS: 085



Division	Case Type Description	Code	Summary	Change	% Change	Absolute Change
Criminal	Misdemeanor	M	1,792	A	+2.9%	+5(
Criminal	Felony	F	1,056	A	+2.9%	+30
	Capias	CA	292	▼	-4.9%	-1.
	Show Cause	SC	138	▼	-4.2%	-(
	Civil Violation	CV	74	A	+7.2%	+ [
	Total		3,352	A	1.9%	+64
Traffic	Infraction	I	9,095	A	+5.6%	+484
Harric	Misdemeanor	M	4,937	A	+25.4%	+1,000
	Capias	CA	168	A	+12.0%	+18
	Felony	F	56	A	+21.7%	+1(
	Show Cause	SC	40	A	+81.8%	+18
	Restricted Operators License	RL	19	▼	-32.1%	-9
	Civil Violation	CV	1	▼	-66.7%	-2
	Total		14,316	A	11.9%	+1,519
Civil	Warrant in Debt	WD	2,736	A	+20.7%	+469
CIVII	Garnishment	GA	1,670	▼	-9.0%	-166
	Unlawful Detainer	UD	436	▼	-9.5%	-46
	Other	OT	167	A	+7.7%	+12
	Preliminary Protective Order	PP	136	A	+10.6%	+13
	Admin License	AL	131	A	+19.1%	+21
	Show Cause	SC	131	A	+65.8%	+52
	Protective Order	PO	105	A	+7.1%	+7
	Bond Forfeiture	BF	95	▼	-22.8%	-28
	Impoundment	IM	65	\leftrightarrow		
	Detinue	DT	38	A	+15.2%	+ [
	Interrogatory	IN	36	A	+80.0%	+16
	Abstract	AJ	32	▼	-11.1%	-2
	Motion for Judgment	MJ	29	▼	-27.5%	-11
	Tenants Assertion	TA	7	A	+75.0%	+3
	Counter Claim	CC	4	\Leftrightarrow		
	Capias	CA	3	A	+200.0%	+2
	Petition-Restore Arms	PR	2	▼	-60.0%	-3
	Interrogatory-Not	IC	1	A	-	+1
	Third Party Claim	TH	1	\leftrightarrow		-
	Mechanic's Lien	ML	0	▼	-100.0%	-1
	Petition to Require Blood Test	ВТ	Ö	▼	-100.0%	-1
	Restricted Operators License	RL	0	▼	-100.0%	-1
	Total		5,825	A	6.2%	+340
Civil	Temporary Detention Order	TD	80	A	+33.3%	+20
	Emergency Custody Order	EC	22	-	-8.3%	-2
ommitments	Mental Commitment	MC	8	<u> </u>	+100.0%	+4
	Other	ОТ	1	\leftrightarrow	.00,070	
	Petition	PT	Ó	▼	-100.0%	-2
	Total		111	<u> </u>	22.0%	+20

^{*} Compared to same time period as previous year

^{**} Case Type Categories are defined in the 2017 Virginia Judicial Workload Assessment

Hanover
District: 15 FIPS: 085

January 2024 thru December 2024 Filings (Compared to January 2023 thru December 2023)

Filings by Major Case Category**				
Category	Summary	Change	% Change	Absolute Change
Felony	1,112	A	+3.7%	+40
Garnishment	1,706	A	-8.1%	-150
General Civil	2,830	▼	+19.2%	+456
Infraction/Civil Violation	9,170	▼	+5.6%	+487
Involuntary Civil Commitments	1	▼	-66.7%	-2
Landlord /Tenant	443	A	-8.8%	-43
Misdemeanor	6,748	▼	+18.2%	+1,040
Other	1,353	A	+7.6%	+95
Protective Orders	241	A	+9.0%	+20
GRAND TOTAL	23,604	A	9.0%	+1,943

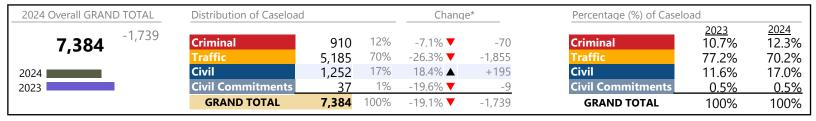
^{*} Compared to same time period as previous year

^{**} Case Type Categories are defined in the 2017 Virginia Judicial Workload Assessment

King George

January 2024 thru December 2024 Filings (Compared to January 2023 thru December 2023)

District: 15 FIPS: 099



Filings by Division & Code

Tillings by Divisio						
Division	Case Type Description	Code	Summary	Change	% Change	Absolute Change
Criminal	Misdemeanor	M	549	▼	-2.7%	-15
Crimmai	Felony	F	181	▼	-18.8%	-42
	Capias	CA	68	▼	-2.9%	-2
	Civil Violation	CV	56	▼	-34.9%	-30
	Show Cause	SC	56	A	+51.4%	+19
	Total		910	▼	-7.1%	-70
Traffic	Infraction	I	4,245	▼	-28.9%	-1,725
Trairie	Misdemeanor	M	877	▼	-13.1%	-132
	Felony	F	32	A	+10.3%	+3
	Capias	CA	22	\leftrightarrow		-
	Show Cause	SC	7	▼	-12.5%	-1
	Civil Violation	CV	1	▼	-50.0%	-1
	Restricted Operators License	RL	1	A	-	+1
	Total		5,185	▼	-26.3%	-1,855
Civil	Warrant in Debt	WD	561	A	+50.4%	+188
CIVII	Garnishment	GA	221	A	+9.4%	+19
	Unlawful Detainer	UD	192	▼	-3.0%	-6
	Admin License	AL	106	A	+5.0%	+5
	Other	ОТ	44	A	-6.4%	-3
	Preliminary Protective Order	PP	25	\leftrightarrow		_
	Protective Order	PO	24	A	+50.0%	+8
	Show Cause	SC	19	\leftrightarrow		-
	Impoundment	IM	14	\Leftrightarrow		-
	Overweight	OC	14	▼	-26.3%	-5
	Abstract	AJ	12	A	+200.0%	+8
	Interrogatory	IN	10	▼	-28.6%	-4
	Motion for Judgment	MJ	5	▼	-50.0%	-5
	Detinue	DT	2	▼	-77.8%	-7
	Tenants Assertion	TA	2	▼	-33.3%	-1
	Capias	CA	1	▼	-50.0%	-1
	Petition-Restore Arms	PR	0	▼	-100.0%	-1
	Total		1,252	A	18.4%	+195
Civil	Temporary Detention Order	TD	33	\leftrightarrow		_
Commitments	Emergency Custody Order	EC	3	▼	-76.9%	-10
Commitments	Mental Commitment	MC	1	A		+1
	Total		37	▼	-19.6%	-9
	GRAND TOTAL		7,384	▼	-19.1%	-1,739
						<u> </u>

Category	Summary	Change	% Change	Absolute Change
Felony	213	▼	-15.5%	-39
Garnishment	231	▼	+6.9%	+15
General Civil	576	▼	+44.0%	+176
Infraction/Civil Violation	4,316	▼	-29.0%	-1,761
Landlord /Tenant	194	▼	-3.5%	-7
Misdemeanor	1,427	A	-9.3%	-146

^{*} Compared to same time period as previous year

^{**} Case Type Categories are defined in the 2017 Virginia Judicial Workload Assessment

January 2024 thru December 2024 Filings (Compared to January 2023 thru December 2023)

King GeorgeDistrict: 15 FIPS: 099

Other	378	A	+4.1%	+15
Protective Orders	49	A	+19.5%	+8
GRAND TOTAL	7,384	▼	-19.1%	-1,739

^{*} Compared to same time period as previous year

^{**} Case Type Categories are defined in the 2017 Virginia Judicial Workload Assessment

Lancaster

January 2024 thru December 2024 Filings (Compared to January 2023 thru December 2023)

District: 15 FIPS: 103

2024 Overall GRAND TOTAL Distribution of Caseload Change* Percentage (%) of Caseload 2024 19.0% 2023 16.9% -154 19% Criminal 6.9% ▲ Criminal 557 +36 2,929 54% 54.3% 1,591 -16.1% **T** -306 61.5% Civil Civil 24.5% 718 25% 22.3% +131 19.0% 2024 **Civil Commitments** 2% -19.2% **▼** 2023 -15 **Civil Commitments** 2.5% 2.2% 63 **GRAND TOTAL** 2,929 100% -154 -5.0% **▼ GRAND TOTAL** 100% 100%

Filings by Division & Code

Division	Case Type Description	Code	Summary	Change	% Change	Absolute Change
Criminal	Misdemeanor	M	421	A	+11.1%	+42
Criminal	Felony	F	70	\leftrightarrow		-
	Capias	CA	36	A	+20.0%	+6
	Show Cause	SC	17	▼	-46.9%	-15
	Civil Violation	CV	12	A	+20.0%	+2
	Restricted Operators License	RL	1	A	-	+1
	Total		557	A	6.9%	+36
Traffic	Infraction	I	1,304	▼	-17.5%	-277
Hairic	Misdemeanor	M	264	▼	-8.3%	-24
	Felony	F	10	A	+100.0%	+5
	Show Cause	SC	9	A	+12.5%	+1
	Capias	CA	3	▼	-75.0%	-9
	Restricted Operators License	RL	1	▼	-66.7%	-2
	Total		1,591	▼	-16.1%	-306
Civil	Warrant in Debt	WD	355	A	+51.1%	+120
CIVII	Garnishment	GA	135	▼	-0.7%	-1
	Other	OT	59	A	+28.3%	+13
	Unlawful Detainer	UD	51	▼	-22.7%	-15
	Detinue	DT	34	A	+126.7%	+19
	Admin License	AL	31	▼	-8.8%	-3
	Preliminary Protective Order	PP	29	▼	-6.5%	-2
	Impoundment	IM	7	A	+133.3%	+4
	Interrogatory	IN	7	A	+40.0%	+2
	Abstract	AJ	4	A	+100.0%	+2
	Show Cause	SC	3	▼	-62.5%	-5
	Tenants Assertion	TA	2	\leftrightarrow		-
	Capias	CA	1	A	-	+1
	Overweight	OC	0	▼	-100.0%	-1
	Protective Order	PO	0	▼	-100.0%	-3
	Total		718	A	22.3%	+131
Civil	Mental Commitment	MC	30	▼	-37.5%	-18
Commitments	Temporary Detention Order	TD	20	A	+25.0%	+4
	Emergency Custody Order	EC	9	A	+12.5%	+1
	Other	ОТ	4		-33.3%	-2
	Total		63	▼	-19.2%	-15
	GRAND TOTAL		2,929	▼	-5.0%	-154

Category	Summary	Change	% Change	Absolute Change
Felony	80	A	+6.7%	+5
Garnishment	142	A	+0.7%	+1
General Civil	397	A	+55.7%	+142
Infraction/Civil Violation	1,316	▼	-17.3%	-276
Involuntary Civil Commitments	4	▼	-33.3%	-2
Landlord /Tenant	53	▼	-22.1%	-15
Misdemeanor	687	A	+2.5%	+17

^{*} Compared to same time period as previous year

^{**} Case Type Categories are defined in the 2017 Virginia Judicial Workload Assessment

January 2024 thru December 2024 Filings (Compared to January 2023 thru		District: 15	FIPS: 103	
Other	221	A	-8.7%	-21
Protective Orders	29	▼	-14.7%	-5

GRAND TOTAL

2,929

Lancaster

-5.0%

^{*} Compared to same time period as previous year

^{**} Case Type Categories are defined in the 2017 Virginia Judicial Workload Assessment

Northumberland

FIPS: 133

District: 15

January 2024 thru December 2024 Filings (Compared to January 2023 thru December 2023)

2024 Overall GRAND TOTAL Distribution of Caseload Percentage (%) of Caseload Change* 2024 23.8% 2023 23.8% -605 24% Criminal -26.9% **T** Criminal 394 -145 1,658 50% -38.0% **T** 49.6% 822 -503 58.6% Civil Civil 428 26% 9.5% ▲ +37 17.3% 25.8% 2024 **Civil Commitments** 1% 75.0% ▲ 2023 **Civil Commitments** 0.4% 0.8% 14 +6 **GRAND TOTAL** 1,658 100% -26.7% **T** -605 **GRAND TOTAL** 100% 100%

Filings by Division & Code

Division	Case Type Description	Code	Summary	Change	% Change	Absolute Change
Criminal	Misdemeanor	M	274	▼	-22.8%	-81
Criminal	Felony	F	77	▼	-44.2%	-61
	Civil Violation	CV	15	\leftrightarrow		-
	Show Cause	SC	14	A	+7.7%	+1
	Capias	CA	13	▼	-13.3%	-2
	Motion	MO	1	▼	-66.7%	-2
	Total		394	▼	-26.9%	-145
Traffic	Infraction	I	589	▼	-43.9%	-460
Haine	Misdemeanor	M	213	▼	-20.5%	-55
	Show Cause	SC	10	A	+233.3%	+7
	Felony	F	6	A	+100.0%	+3
	Capias	CA	4	A	-	+4
	Restricted Operators License	RL	0_	▼	-100.0%	-2
	Total		822	▼	-38.0%	-503
Civil	Warrant in Debt	WD	215	A	+28.0%	+47
CIVII	Garnishment	GA	91	▼	-5.2%	-5
	Unlawful Detainer	UD	32	▼	-5.9%	-2
	Other	OT	31	▼	+10.7%	+3
	Preliminary Protective Order	PP	16	A	+128.6%	+9
	Protective Order	PO	16	A	+300.0%	+12
	Admin License	AL	10	▼	-44.4%	-8
	Detinue	DT	4	A	+33.3%	+1
	Abstract	AJ	3	▼	-25.0%	-1
	Impoundment	IM	3	▼	-57.1%	-4
	Interrogatory	IN	3	▼	-57.1%	-4
	Bond Forfeiture	BF	1	▼	-83.3%	-5
	Motion for Judgment	MJ	1	\leftrightarrow		-
	Show Cause	SC	1	▼	-85.7%	-6
	Tenants Assertion	TA	1_	\leftrightarrow		
	Total		428		9.5%	+37
Civil	Temporary Detention Order	TD	12	A	+71.4%	+5
Commitments	Emergency Custody Order	EC	2	A	+100.0%	+1
	Total		14	A	75.0%	+6
	GRAND TOTAL		1,658	▼	-26.7%	-605

Category	Summary	Change	% Change	Absolute Change
Felony	83	A	-41.1%	-58
Garnishment	94	▼	-8.7%	-9
General Civil	220	▼	+25.0%	+44
Infraction/Civil Violation	604	▼	-43.2%	-460
Landlord /Tenant	33	▼	-5.7%	-2
Misdemeanor	487	▼	-22.1%	-138
Other	105	_	-2.8%	-3
Protective Orders	32	A	+190.9%	+21

^{*} Compared to same time period as previous year

^{**} Case Type Categories are defined in the 2017 Virginia Judicial Workload Assessment

Northumberland
District: 15 FIPS: 133

January 2024 thru December 2024 Filings (Compared to January 2023 thru December 2023)

GRAND TOTAL 1,658 ▼ -26.7% -605

^{*} Compared to same time period as previous year

^{**} Case Type Categories are defined in the 2017 Virginia Judicial Workload Assessment

Richmond County
District: 15 FIPS: 159

January 2024 thru December 2024 Filings (Compared to January 2023 thru December 2023)

2024 Overall GRAND TOTAL Distribution of Caseload Change* Percentage (%) of Caseload 2023 7.7% 2024 -232 12% Criminal Criminal 11.9% 373 45.1% ▲ +116 3,124 45% -26.0% **T** -498 57.2% 45.5% 1,421 Civil Civil 1,323 42% 13.0% ▲ +152 34.9% 42.3% 2024 **Civil Commitments** 0% -22.2% **▼** 2023 **Civil Commitments** 0.3% 0.2% **GRAND TOTAL** 3,124 100% -232 -6.9% **T GRAND TOTAL** 100% 100%

Filings by Division & Code

Division	Case Type Description	Code	Summary	Change	% Change	Absolute Change
Criminal	Misdemeanor	M	226	A	+61.4%	+86
Criminai	Felony	F	101	A	+87.0%	+47
	Capias	CA	22	▼	-33.3%	-11
	Show Cause	SC	14	▼	-22.2%	-4
	Civil Violation	CV	8	▼	-33.3%	-4
	Restricted Operators License	RL	2	A	-	+2
	Total		373	A	45.1%	+116
Traffic	Infraction	I	1,217	▼	-27.0%	-449
Hallic	Misdemeanor	M	201	▼	-19.0%	-47
	Felony	F	2	\Leftrightarrow		-
	Restricted Operators License	RL	1	A	-	+1
	Capias	CA	0	▼	-100.0%	-1
	Civil Violation	CV	0	▼	-100.0%	-1
	Show Cause	SC	0	▼	-100.0%	-1
	Total		1,421	▼	-26.0%	-498
Civil	Warrant in Debt	WD	1,152	A	+15.3%	+153
CIVII	Garnishment	GA	76	▼	-3.8%	-3
	Unlawful Detainer	UD	36	▼	-5.3%	-2
	Other	ОТ	17	▼	-15.0%	-3
	Admin License	AL	16	▼	-11.1%	-2
	Detinue	DT	6	A	+500.0%	+5
	Preliminary Protective Order	PP	6	\Leftrightarrow		-
	Counter Claim	CC	3	A	-	+3
	Show Cause	SC	3	A	+200.0%	+2
	Abstract	AJ	2	A	-	+2
	Interrogatory	IN	2	\Leftrightarrow		-
	Motion for Judgment	MJ	2	A	-	+2
	Detinue Seizure	DZ	1	A	-	+1
	Impoundment	IM	1	▼	-80.0%	-4
	Protective Order	PO	0	▼	-100.0%	-1
	Restricted Operators License	RL	0	▼	-100.0%	-1
	Total		1,323	A	13.0%	+152
Civil	Temporary Detention Order	TD	7	▼	-12.5%	-1
Commitments	Emergency Custody Order	EC	0	▼	-100.0%	-1
Communication	Total		7	▼	-22.2%	-2
	GRAND TOTAL		3,124	▼	-6.9%	-232

Category	Summary	Change	% Change	Absolute Change
Felony	103	A	+83.9%	+47
Garnishment	78	▼	-3.7%	-3
General Civil	1,164	A	+15.6%	+157
Infraction/Civil Violation	1,225	▼	-27.0%	-454
Landlord /Tenant	36	▼	-5.3%	-2
Misdemeanor	430	A	+10.5%	+41
Other	82	_	-17.2%	-17

^{*} Compared to same time period as previous year

^{**} Case Type Categories are defined in the 2017 Virginia Judicial Workload Assessment

Richmond County
District: 15 FIPS: 159

January 2024 thru December 2024 Filings (Compared to January 2023 thru December 2023)

 Protective Orders
 6
 ▼
 -14.3%
 -1

 GRAND TOTAL
 3,124
 ▼
 -6.9%
 -232

^{*} Compared to same time period as previous year

^{**} Case Type Categories are defined in the 2017 Virginia Judicial Workload Assessment

SpotsylvaniaDistrict: 15 FIPS: 177

January 2024 thru December 2024 Filings (Compared to January 2023 thru December 2023)

2024 Overall GRAND TOTAL Distribution of Caseload Change* Percentage (%) of Caseload 2023 16.0% 2024 +4,058 14% 13.9% Criminal Criminal 3,985 1.6% ▲ +62 28,609 50% 50.4% 14,407 26.0% ▲ +2,97146.6% Civil Civil 9,851 34% 12.7% ▲ +1,11235.6% 34.4% 2024 **Civil Commitments** 1% -19.2% **▼** 2023 -87 **Civil Commitments** 1.8% 1.3% 366 **GRAND TOTAL** 28,609 100% +4,058 16.5% ▲ **GRAND TOTAL** 100% 100%

Division	Case Type Description	Code	Summary	Change	% Change	Absolute Change
Criminal	Misdemeanor	M	2,561	A	+12.7%	+289
Criminal	Felony	F	969	▼	-13.9%	-156
	Capias	CA	297	▼	-15.6%	-55
	Civil Violation	CV	100	▼	-2.9%	-3
	Show Cause	SC	58	▼	-18.3%	-13
	Total		3,985	A	1.6%	+62
Traffic	Infraction	I	11,085	A	+26.2%	+2,298
Trairie	Misdemeanor	M	3,220	A	+26.2%	+668
	Capias	CA	66	A	+40.4%	+19
	Felony	F	26	▼	-27.8%	-10
	Show Cause	SC	7	▼	-41.7%	-5
	Civil Violation	CV	3		+50.0%	+1
	Total		14,407	A	26.0%	+2,971
Civil	Warrant in Debt	WD	5,061	A	+24.4%	+992
CIVII	Garnishment	GA	2,280	A	+6.2%	+134
	Unlawful Detainer	UD	1,182	▼	-8.3%	-107
	Other	OT	263	A	+67.5%	+106
	Preliminary Protective Order	PP	200	A	+8.7%	+16
	Admin License	AL	165	▼	-4.1%	-7
	Protective Order	PO	161		+8.1%	+12
	Show Cause	SC	127	A	+19.8%	+21
	Interrogatory	IN	115	A	+33.7%	+29
	Impoundment	IM	73	▼	-12.0%	-10
	Abstract	AJ	64	▼	-22.9%	-19
	Detinue	DT	61	▼	-40.8%	-42
	Motion for Judgment	MJ	54	▼	-22.9%	-16
	Counter Claim	CC	14	A	+55.6%	+5
	Bond Forfeiture	BF	11	A	+57.1%	+4
	Capias	CA	11	A	+175.0%	+7
	Petition-Restore Arms	PR	5	\leftrightarrow		-
	Tenants Assertion	TA	3	▼	-70.0%	-7
	Overweight	OC	1	▼	-66.7%	-2
	Cross Claim	CR	0	▼	-100.0%	-1
	Restricted Operators License	RL	0	▼	-100.0%	-1
	Third Party Claim	TH	0	▼	-100.0%	-2
	Total		9,851	A	12.7%	+1,112
Civil	Temporary Detention Order	TD	227	▼	-12.4%	-32
Commitments	Emergency Custody Order	EC	85	▼	-22.7%	-25
	Mental Commitment	MC	49	▼	-32.9%	-24
	Other	OT	4	▼	-63.6%	-7
	Medical Emergency Custody Order	ME	1	A	-	+1
	Total		366	▼	-19.2%	-87
	GRAND TOTAL		28,609	A	16.5%	+4,058

^{*} Compared to same time period as previous year

^{**} Case Type Categories are defined in the 2017 Virginia Judicial Workload Assessment

SpotsylvaniaDistrict: 15 FIPS: 177

January 2024 thru December 2024 Filings (Compared to January 2023 thru December 2023)

Filings by Major Case Category**				
Category	Summary	Change	% Change	Absolute Change
Felony	995	▼	-14.3%	-166
Garnishment	2,395	A	+7.3%	+163
General Civil	5,207	A	+22.3%	+950
Infraction/Civil Violation	11,189	A	+25.8%	+2,294
Involuntary Civil Commitments	4	▼	-63.6%	-7
Landlord /Tenant	1,185	▼	-8.8%	-114
Misdemeanor	5,781	▼	+19.8%	+956
Other	1,492	A	-3.0%	-46
Protective Orders	361	A	+8.4%	+28
GRAND TOTAL	28,609	A	16.5%	+4,058


^{*} Compared to same time period as previous year

^{**} Case Type Categories are defined in the 2017 Virginia Judicial Workload Assessment

Stafford

January 2024 thru December 2024 Filings (Compared to January 2023 thru December 2023)

District: 15 FIPS: 179



Division	Case Type Description	Code	Summary	Change	% Change	Absolute Change
Criminal	Misdemeanor	M	3,204		+2.8%	+87
Criminal	Felony	F	1,534		-15.6%	-284
	Capias	CA	643		+14.8%	+83
	Civil Violation	CV	165		+25.0%	+33
	Show Cause	SC	130		-5.8%	-8
	Total		5,676		-1.5%	-89
Traffic	Infraction	I	11,249	A	+22.6%	+2,076
Hallic	Misdemeanor	M	3,450		+19.5%	+562
	Felony	F	117		-3.3%	-4
	Capias	CA	100		+25.0%	+20
	Civil Violation	CV	32		-22.0%	-9
	Show Cause	SC	12			+1
	Total		14,960	A	21.5%	+2,646
Civil	Warrant in Debt	WD	4,276	A	+41.3%	+1,250
CIVII	Garnishment	GA	2,270		+25.4%	+460
	Unlawful Detainer	UD	1,273		+9.6%	+112
	Admin License	AL	342		+3.6%	+12
	Impoundment	IM	296	A	+14.3%	+37
	Show Cause	SC	245		+7.5%	+17
	Other	OT	238		-5.2%	-13
	Preliminary Protective Order	PP	162	A		+7
	Interrogatory	IN	109	▼	-7.6%	-9
	Abstract	AJ	76	▼	-34.5%	-40
	Bond Forfeiture	BF	70	A	+89.2%	+33
	Motion for Judgment	MJ	58	A	+5.5%	+3
	Protective Order	PO	43		+19.4%	+7
	Zoning Violation	ZO	29	A	+2,800.0%	+28
	Detinue	DT	19	A	+46.2%	+6
	Tenants Assertion	TA	16		+60.0%	+6
	Capias	CA	7	A	+16.7%	+1
	Counter Claim	CC	3	▼	-50.0%	-3
	Petition to Require Blood Test	BT	3	_	-	+3
	Overweight	OC	2	A	-	+2
	Restricted Operators License	RL	2	_	-	+2
	Attachment	AT	1	A	-	+1
	Petition-Restore Arms	PR	1	_	-	+1
	Total		9,541	A	25.2%	+1,923
Civil	Temporary Detention Order	TD	128	A	+26.7%	+27
Commitments	Emergency Custody Order	EC	75	▼	-20.2%	-19
Communents	Mental Commitment	MC	1		-	+1
	Medical Emergency Temporary Detention Order	MT	0	V	-100.0%	-1
	Total		204		4.1%	+8
	GRAND TOTAL		30,381	A	17.3%	+4,488
						•

^{*} Compared to same time period as previous year

^{**} Case Type Categories are defined in the 2017 Virginia Judicial Workload Assessment

Stafford District: 15 FIPS: 179

January 2024 thru December 2024 Filings (Compared to January 2023 thru December 2023)

District

Filings by Major Case Category**				
Category	Summary	Change	% Change	Absolute Change
Felony	1,651	▼	-14.9%	-288
Garnishment	2,379	A	+23.4%	+451
General Civil	4,417	A	+40.0%	+1,261
Infraction/Civil Violation	11,448	A	+22.5%	+2,102
Landlord /Tenant	1,289	A	+10.1%	+118
Misdemeanor	6,685	A	+11.3%	+679
Other	2,307	A	+7.0%	+151
Protective Orders	205	A	+7.3%	+14
GRAND TOTAL	30,381	A	17.3%	+4,488


^{*} Compared to same time period as previous year

^{**} Case Type Categories are defined in the 2017 Virginia Judicial Workload Assessment

Westmoreland

January 2024 thru December 2024 Filings (Compared to January 2023 thru December 2023)

District: 15 FIPS: 193



Filings by Division & Code

Division	Case Type Description	Code	Summary	Change	% Change	Absolute Change
Criminal	Misdemeanor	M	551	A	+42.7%	+165
Criminai	Felony	F	139	A	+15.8%	+19
	Capias	CA	26	A	+4.0%	+ 1
	Show Cause	SC	9	▼	-18.2%	-2
	Civil Violation	CV	8	▼	-46.7%	- 7
	Total		733	A	31.6%	+176
Traffic	Infraction	I	3,110	▼	-1.3%	-4(
Hailic	Misdemeanor	M	614	A	+24.3%	+120
	Capias	CA	31	▼	-6.1%	-2
	Show Cause	SC	15	▼	-55.9%	-19
	Felony	F	14	A	+7.7%	+ 1
	Civil Violation	CV	12		+50.0%	+4
	Total		3,796	A	1.7%	+64
Civil	Warrant in Debt	WD	632	A	+117.9%	+342
CIVII	Garnishment	GA	183	▼	-8.0%	-16
	Unlawful Detainer	UD	98	▼	-9.3%	-1(
	Other	OT	59	A	+11.3%	+(
	Impoundment	IM	56	▼	-30.0%	-24
	Admin License	AL	46	A	+12.2%	+ [
	Protective Order	PO	25	A	+66.7%	+1(
	Preliminary Protective Order	PP	8	A	+33.3%	+2
	Interrogatory	IN	6	A	+50.0%	+2
	Show Cause	SC	3	A	+200.0%	+2
	Detinue	DT	2	▼	-66.7%	-2
	Abstract	AJ	1	▼	-83.3%	- 5
	Petition-Restore Arms	PR	1	\Leftrightarrow		
	Tenants Assertion	TA	1	A	-	+1
	Counter Claim	CC	0	▼	-100.0%	-1
	Motion for Judgment	MJ	0	▼	-100.0%	-2
	Total		1,121	A	37.9%	+308
Civil	Temporary Detention Order	TD	40	A	+11.1%	+4
ommitments	Emergency Custody Order	EC	4	\leftrightarrow		-
	Total		44	A	10.0%	+4
	GRAND TOTAL		5,694	A	10.7%	+552

Category	Summary	Change	% Change	Absolute Change
Felony	153	A	+15.0%	+20
Garnishment	189	A	-6.9%	-14
General Civil	647	A	+110.7%	+340
Infraction/Civil Violation	3,130	A	-1.4%	-43
Landlord /Tenant	99	A	-8.3%	-9
Misdemeanor	1,165	A	+32.4%	+285
Other	278	▼	-12.3%	-39
Protective Orders	33	A	+57.1%	+12

^{*} Compared to same time period as previous year

^{**} Case Type Categories are defined in the 2017 Virginia Judicial Workload Assessment

Westmoreland
District: 15 FIPS: 193

January 2024 thru December 2024 Filings (Compared to January 2023 thru December 2023)

 GRAND TOTAL
 5,694
 ▲
 10.7%
 +552

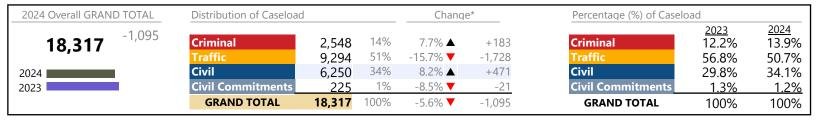
^{*} Compared to same time period as previous year

^{**} Case Type Categories are defined in the 2017 Virginia Judicial Workload Assessment

Albemarle

January 2024 thru December 2024 Filings (Compared to January 2023 thru December 2023)

District: 16 FIPS: 003



Filings by Division & Code

Division	Case Type Description	Code	Summary	Change	% Change	Absolute Change
Criminal	Misdemeanor	M	1,384	A	+3.9%	+52
Criminal	Felony	F	575	A	+14.1%	+71
	Capias	CA	263	A	+0.4%	+1
	Show Cause	SC	243	A	+7.0%	+16
	Civil Violation	CV	80	A	+100.0%	+40
	Restricted Operators License	RL	3	A	-	+3
	Total		2,548	A	7.7%	+183
Traffic	Infraction	I	7,349	▼	-17.0%	-1,509
Haine	Misdemeanor	M	1,762	▼	-11.9%	-239
	Capias	CA	75	▼	-15.7%	-14
	Show Cause	SC	71	A	+102.9%	+36
	Felony	F	32	▼	-15.8%	-6
	Civil Violation	CV	5	A	+400.0%	+4
	Total		9,294	▼	-15.7%	-1,728
Civil	Warrant in Debt	WD	2,437	A	+23.3%	+461
Civii	Garnishment	GA	1,604	A	+25.3%	+324
	Unlawful Detainer	UD	1,146	▼	-14.0%	-187
	Other	OT	265	A	-3.3%	-9
	Detinue	DT	218	▼	-22.7%	-64
	Protective Order	PO	128	▼	-2.3%	-3
	Preliminary Protective Order	PP	127	▼	-19.6%	-31
	Admin License	AL	78	▼	-4.9%	-4
	Interrogatory	IN	75	▼	-6.3%	-5
	Abstract	AJ	61	A	+90.6%	+29
	Show Cause	SC	37	▼	-45.6%	-31
	Motion for Judgment	MJ	19	A	+35.7%	+5
	Impoundment	IM	17	▼	-43.3%	-13
	Counter Claim	CC	13	▼	-23.5%	-4
	Tenants Assertion	TA	7	A	+16.7%	+1
	Overweight	OC	5	A	+400.0%	+4
	Zoning Violation	ZO	5	▼	-37.5%	-3
	Bond Forfeiture	BF	2	▼	-33.3%	-1
	Petition-Restore Arms	PR	2	\leftrightarrow		-
	Restricted Operators License	RL	2	A	-	+2
	Distress Seizure	DS	11	A	-	+1
	Petition to Require Blood Test	ВТ	1	A	-	+1
	Capias	CA	0		-100.0%	-2
	Total		6,250	A	8.2%	+471
Civil	Temporary Detention Order	TD	140	▼	-18.1%	-31
Commitments	Emergency Custody Order	EC	83	A	+10.7%	+8
	Medical Emergency Temporary Detention Order	MT	1	A	-	+1
	Mental Commitment	MC	1		-	+1
	Total		225	▼	-8.5%	-21
	GRAND TOTAL		18,317	▼	-5.6%	-1,095

^{*} Compared to same time period as previous year

^{**} Case Type Categories are defined in the 2017 Virginia Judicial Workload Assessment

AlbemarleDistrict: 16 FIPS: 003

January 2024 thru December 2024 Filings (Compared to January 2023 thru December 2023)

Filings by Major Case Category**				
Category	Summary	Change	% Change	Absolute Change
Felony	607	▼	+12.0%	+65
Garnishment	1,679	A	+23.5%	+319
General Civil	2,771	A	+17.6%	+414
Infraction/Civil Violation	7,439	A	-16.4%	-1,461
Landlord /Tenant	1,153	A	-13.9%	-186
Misdemeanor	3,156	A	-5.5%	-185
Other	1,257	A	-2.1%	-27
Protective Orders	255	▼	-11.8%	-34
GRAND TOTAL	18,317	▼	-5.6%	-1,095

^{*} Compared to same time period as previous year

^{**} Case Type Categories are defined in the 2017 Virginia Judicial Workload Assessment

Charlottesville District: 16 FIPS: 540

January 2024 thru December 2024 Filings (Compared to January 2023 thru December 2023)

2023 20.9% 2024 21.1% 41.5%



Filings by Division & Code

Division	Case Type Description	Code	Summary	Change	% Change	Absolute Change
Criminal	Misdemeanor	M	974	▼	-1.3%	-13
Cilililiai	Felony	F	279	▼	-20.1%	-70
	Capias	CA	187	A	+6.9%	+12
	Show Cause	SC	146	A	+13.2%	+17
	Civil Violation	CV	30	▼	-28.6%	-12
	Total		1,616	▼	-3.9%	-66
Traffic	Infraction	I	2,210	▼	-20.7%	-577
Hairic	Misdemeanor	M	470	▼	-7.5%	-38
	Show Cause	SC	30	A	+66.7%	+12
	Capias	CA	25	A	+66.7%	+10
	Felony	F	5	A	+400.0%	+4
	Civil Violation	CV	0	▼	-100.0%	-1
	Other	0	0	▼	-100.0%	-1
	Total		2,740		-17.7%	-591
Civil	Warrant in Debt	WD	1,079	A	+32.1%	+262
CIVII	Garnishment	GA	493	A	+0.8%	+4
	Unlawful Detainer	UD	356	A	+11.6%	+37
	Other	OT	236	▼	+2.6%	+6
	Preliminary Protective Order	PP	84	▼	-24.3%	-27
	Protective Order	PO	81	▼	-23.6%	-25
	Admin License	AL	43	▼	-32.8%	-21
	Interrogatory	IN	23	A	+21.1%	+4
	Abstract	AJ	20	A	+900.0%	+18
	Show Cause	SC	14	▼	-36.4%	-8
	Impoundment	IM	11	▼	-15.4%	-2
	Motion for Judgment	MJ	11	▼	-26.7%	-4
	Tenants Assertion	TA	8	A	+300.0%	+6
	Detinue	DT	7	▼	-58.8%	-10
	Counter Claim	CC	2	\leftrightarrow		-
	Bond Forfeiture	BF	0	▼	-100.0%	-1
	Petition-Restore Arms	PR	0	▼	-100.0%	-1
	Zoning Violation	ZO	0	▼	-100.0%	
	Total		2,468		10.6%	+237
Civil	Mental Commitment	MC	349	A	+44.8%	+108
Commitments	Temporary Detention Order	TD	210	▼	-16.3%	-41
	Emergency Custody Order	EC	163	▼	-15.5%	-30
	Other	ОТ	108	A	+8.0%	+8
	Medical Emergency Temporary Detention Order	MT	4	A	+33.3%	+1
	Medical Emergency Custody Order	ME	0		-100.0%	-2
	Total		834	A	5.6%	+44
	GRAND TOTAL		7,658	▼	-4.7%	-376

Category	Summary	Change	% Change	Absolute Change
Felony	284	A	-18.9%	-66
Garnishment	516	A	+1.6%	+8
General Civil	1,153	▼	+25.9%	+237

^{*} Compared to same time period as previous year

^{**} Case Type Categories are defined in the 2017 Virginia Judicial Workload Assessment

CPSS - GCMS CASELOAD STATISTICS OF THE GENERAL DISTRICT COURTS January 2024 thru December 2024 Filings (Compared to January 2023 thru December 2023)

Charlottesville
District: 16 FIPS: 540

Infraction/Civil Violation 2,240 -20.9% -591 **Involuntary Civil Commitments** 108 +8.0% +8 Landlord /Tenant 364 +43 +13.4% Misdemeanor 1,444 -3.5% -52 Other 1,384 +89 +6.9% **Protective Orders** 165 -24.0% -52 -4.7% -376 **GRAND TOTAL** 7,658

^{*} Compared to same time period as previous year

^{**} Case Type Categories are defined in the 2017 Virginia Judicial Workload Assessment

CulpeperDistrict: 16 FIPS: 047

January 2024 thru December 2024 Filings (Compared to January 2023 thru December 2023)

2024 Overall GRAND TOTAL	Distribution of Caseloa	d Change*			je*	Percentage (%) of Caselo	eload	
+1,347							2023	<u>2024</u>
12,667	Criminal	1,590	13%	-17.9% ▼	-347	Criminal	17.1%	12.6%
12,561	Traffic	7,862	62%	14.4% ▲	+987	Traffic	60.7%	62.1%
2024	Civil	3,153	25%	31.1% ▲	+748	Civil	21.2%	24.9%
2023	Civil Commitments	62	0%	-39.8% ▼	-41	Civil Commitments	0.9%	0.5%
	GRAND TOTAL	12,667	100%	11.9% ▲	+1,347	GRAND TOTAL	100%	100%

Filings by Division & Code

Division	Case Type Description	Code	Summary	Change	% Change	Absolute Change
Criminal	Misdemeanor	M	873	▼	-10.7%	-105
Criminai	Felony	F	409	▼	-26.2%	-145
	Capias	CA	140	▼	-16.7%	-28
	Show Cause	SC	133	▼	-29.6%	-56
	Civil Violation	CV	35	▼	-27.1%	-13
	Total		1,590	▼	-17.9%	-347
Traffic	Infraction	I	5,145	A	+15.6%	+696
Hailic	Misdemeanor	M	2,204	A	+12.0%	+236
	Show Cause	SC	223	A	+0.9%	+2
	Capias	CA	199	A	+19.2%	+32
	Felony	F	57	A	+32.6%	+14
	Civil Violation	CV	31	A	+47.6%	+10
	Restricted Operators License	RL	3	▼	-50.0%	-3
	Total		7,862	A	14.4%	+987
Civil	Warrant in Debt	WD	1,491	A	+66.2%	+594
Civii	Garnishment	GA	835	A	+11.8%	+88
	Unlawful Detainer	UD	309	A	+1.0%	+3
	Other	OT	100	A	+53.8%	+35
	Admin License	AL	74	A	+5.7%	+4
	Impoundment	IM	62	A	+1.6%	+1
	Preliminary Protective Order	PP	59	A	+37.2%	+16
	Protective Order	PO	51	A	+59.4%	+19
	Detinue	DT	44	▼	-31.3%	-20
	Show Cause	SC	35	A	+6.1%	+2
	Interrogatory	IN	28	A	+3.7%	+1
	Abstract	AJ	25	▼	-7.4%	-2
	Bond Forfeiture	BF	24	A	+50.0%	+8
	Overweight	OC	7	A	+600.0%	+6
	Motion for Judgment	MJ	3	▼	-62.5%	-5
	Capias	CA	2	▼	-33.3%	-1
	Petition-Restore Arms	PR	2	A	+100.0%	+1
	Restricted Operators License	RL	1	A	-	+1
	Zoning Violation	ZO	1	A	-	+1
	Counter Claim	CC	0	▼	-100.0%	-3
	Petition to Require Blood Test	ВТ	0		-100.0%	-1
	Total		3,153	A	31.1%	+748
Civil	Temporary Detention Order	TD	47	▼	-39.7%	-31
Commitments	Emergency Custody Order	EC	15	▼	-34.8%	-8
Communication	Medical Emergency Temporary Detention Order	MT	0	▼	-100.0%	-1
	Mental Commitment	MC	0	▼	-100.0%	-1
	Total		62	▼	-39.8%	-41
	GRAND TOTAL		12,667	A	11.9%	+1,347

^{*} Compared to same time period as previous year

^{**} Case Type Categories are defined in the 2017 Virginia Judicial Workload Assessment

January 2024 thru December 2024 Filings (Compared to January 2023 thru December 2023)

CulpeperDistrict: 16 FIPS: 047

Filings by Major Case Category**				
Category	Summary	Change	% Change	Absolute Change
Felony	466	A	-21.9%	-131
Garnishment	863	A	+11.5%	+89
General Civil	1,563	A	+58.4%	+576
Infraction/Civil Violation	5,218	A	+15.5%	+699
Landlord /Tenant	309	A	+1.0%	+3
Misdemeanor	3,082	A	+4.4%	+130
Other	1,056	▼	-4.9%	-54
Protective Orders	110	A	+46.7%	+35
GRAND TOTAL	12,667	A	11.9%	+1,347


^{*} Compared to same time period as previous year

^{**} Case Type Categories are defined in the 2017 Virginia Judicial Workload Assessment

Fluvanna

District: 16 FIPS: 065

January 2024 thru December 2024 Filings (Compared to January 2023 thru December 2023)



Filings by Division & Code

Division	Case Type Description	Code	Summary	Change	% Change	Absolute Change
Criminal	Misdemeanor	M	255	A	+9.4%	+22
Criminai	Felony	F	93	▼	-11.4%	-12
	Show Cause	SC	61	▼	-1.6%	-1
	Capias	CA	35	A	+6.1%	+2
	Civil Violation	CV	24	A	+9.1%	+2
	Total		468	A	2.9%	+13
Traffic	Infraction	I	1,918	▼	-38.0%	-1,175
Hailic	Misdemeanor	M	438	▼	-9.1%	-44
	Show Cause	SC	92	A	+13.6%	+11
	Capias	CA	33	▼	-2.9%	-1
	Felony	F	3	▼	-25.0%	-1
	Civil Violation	CV	0	<u> </u>	-100.0%	-1
	Total		2,484	▼	-32.8%	-1,211
Civil	Warrant in Debt	WD	625	A	+75.1%	+268
CIVII	Garnishment	GA	230	A	+11.7%	+24
	Impoundment	IM	62	▼	-34.7%	-33
	Other	OT	38	lacktriangledown	+2.7%	+1
	Preliminary Protective Order	PP	31	A	+82.4%	+14
	Unlawful Detainer	UD	23	▼	-45.2%	-19
	Admin License	AL	14	▼	-22.2%	-4
	Interrogatory	IN	12	▼	-20.0%	-3
	Protective Order	PO	12	A	+9.1%	+1
	Show Cause	SC	7	▼	-30.0%	-3
	Detinue	DT	5	▼	-16.7%	-1
	Abstract	AJ	1	A	-	+1
	Motion for Judgment	MJ	1	\Leftrightarrow		-
	Petition-Restore Arms	PR	1	A	-	+1
	Overweight	OC	0	▼	-100.0%	-1
	Tenants Assertion	TA	0	▼	-100.0%	-1
	Total		1,062	A .	30.0%	+245
Civil	Temporary Detention Order	TD	26	▼	-31.6%	-12
Commitments	Mental Commitment	MC	21	A	+31.3%	+5
Commitments	Emergency Custody Order	EC	10	▼	-23.1%	-3
	Medical Emergency Custody Order	ME	1_	A		+1
	Total		58	▼	-13.4%	-9
	GRAND TOTAL		4,072	▼	-19.1%	-962

Category	Summary	Change	% Change	Absolute Change
Felony	96	▼	-11.9%	-13
Garnishment	242	▼	+9.5%	+21
General Civil	640	A	+70.7%	+265
Infraction/Civil Violation	1,942	▼	-37.7%	-1,175
Landlord /Tenant	23	▼	-46.5%	-20
Misdemeanor	693	A	-3.1%	-22
Other	393	A	-7 7%	-33

^{*} Compared to same time period as previous year

^{**} Case Type Categories are defined in the 2017 Virginia Judicial Workload Assessment

Fluvanna

January 2024 thru December 2024 Filings (Compared to January 2023 thru December 2023)

District: 16 FIPS: 065

 Protective Orders
 43
 ▲
 +53.6%
 +11

 GRAND TOTAL
 4,072
 ▼
 -19.1%
 -962

^{*} Compared to same time period as previous year

^{**} Case Type Categories are defined in the 2017 Virginia Judicial Workload Assessment

Goochland

January 2024 thru December 2024 Filings (Compared to January 2023 thru December 2023)

District: 16 FIPS: 075

2024 Overall GRAND TOTAL	TAL Distribution of Caseload			Change*		Percentage (%) of Caselo	Percentage (%) of Caseload	
+624	6:	525	70/	0.70/ •	42		<u>2023</u>	<u>2024</u>
7,509	Criminal	535	7%	8.7% ▲	+43	Criminal	7.1%	7.1%
	Traffic	6,084	81%	5.2% ▲	+303	Traffic	84.0%	81.0%
2024	Civil	880	12%	44.3% ▲	+270	Civil	8.9%	11.7%
2023	Civil Commitments	10	0%	400.0% ▲	+8	Civil Commitments	0.0%	0.1%
	GRAND TOTAL	7,509	100%	9.1% ▲	+624	GRAND TOTAL	100%	100%

Filings by Division & Code

go wy =						
Division	Case Type Description	Code	Summary	Change	% Change	Absolute Change
Criminal	Misdemeanor	M	351	A	+2.0%	+7
Criminal	Felony	F	100	A	+75.4%	+43
	Civil Violation	CV	34	▼	-19.0%	-8
	Show Cause	SC	32	A	+52.4%	+11
	Capias	CA	18	▼	-35.7%	-10
	Total		535	A	8.7%	+43
Traffic	Infraction	I	4,835	A	+5.9%	+271
Hairic	Misdemeanor	M	1,232	A	+2.9%	+35
	Felony	F	6	A	+20.0%	+1
	Capias	CA	4	▼	-66.7%	-8
	Show Cause	SC	4	A	+33.3%	+1
	Civil Violation	CV	2	A	-	+2
	Other	0	1	A	-	+1
	Total		6,084	A	5.2%	+303
Civil	Warrant in Debt	WD	473	A	+93.9%	+229
CIVII	Garnishment	GA	150	A	+2.0%	+3
	Admin License	AL	78	A	+14.7%	+10
	Unlawful Detainer	UD	62	A	+21.6%	+11
	Other	OT	37	A	+5.7%	+2
	Impoundment	IM	20	A	+100.0%	+10
	Preliminary Protective Order	PP	15	▼	-11.8%	-2
	Overweight	OC	9	A	+50.0%	+3
	Detinue	DT	8	A	+166.7%	+5
	Motion for Judgment	MJ	8	A	+33.3%	+2
	Protective Order	PO	7	A	+16.7%	+1
	Show Cause	SC	6	\Leftrightarrow		-
	Interrogatory	IN	5	▼	-16.7%	-1
	Abstract	AJ	1	A	-	+1
	Tenants Assertion	TA	1	\leftrightarrow		-
	Counter Claim	CC	0	▼	-100.0%	-3
	Third Party Claim	TH	0	▼	-100.0%	-1
	Total		880	A	44.3%	+270
Civil	Emergency Custody Order	EC	6	A	+200.0%	+4
Commitments	Temporary Detention Order	TD	3	A	-	+3
——————————————————————————————————————	Mental Commitment	MC	1	A	-	+1
	Total		10	A	400.0%	+8
	GRAND TOTAL		7,509	A	9.1%	+624
			1,505		3.170	<u>'</u>

Category	Summary	Change	% Change	Absolute Change
Felony	106	A	+71.0%	+44
Garnishment	155	▼	+1.3%	+2
General Civil	502	A	+92.3%	+241
Infraction/Civil Violation	4,881	A	+5.8%	+269
Landlord /Tenant	63	A	+21.2%	+11
Misdemeanor	1,583	A	+2.7%	+42

^{*} Compared to same time period as previous year

^{**} Case Type Categories are defined in the 2017 Virginia Judicial Workload Assessment

GoochlandDistrict: 16 FIPS: 075

January 2024 thru December 2024 Filings (Compared to January 2023 thru December 2023)

Other	197	A	+8.8%	+16
Protective Orders	22	A	-4.3%	-1
GRAND TOTAL	7,509	A	9.1%	+624

^{*} Compared to same time period as previous year

^{**} Case Type Categories are defined in the 2017 Virginia Judicial Workload Assessment

January 2024 thru December 2024 Filings (Compared to January 2023 thru December 2023)

Greene
District: 16 FIPS: 079

2024 Overall GRAND TOTAL Distribution of Caseload Change* Percentage (%) of Caseload 2023 10.4% 2024 +1,599 10% 9.8% 24.7% ▲ Criminal Criminal 642 +1276,559 75% 74.9% 4,914 34.0% ▲ +1,24773.9% Civil Civil 956 15% 29.7% ▲ +219 14.9% 14.6% 2024 **Civil Commitments** 1% 2023 14.6% **Civil Commitments** 0.8% 0.7% 47 +6 **GRAND TOTAL** 6,559 100% +1,599 32.2% ▲ **GRAND TOTAL** 100% 100%

Filings by Division & Code

Division	Case Type Description Code	e Summary	Change	% Change	Absolute Change
Criminal	Misdemeanor M	431	A	+45.1%	+134
Criminal	Felony F	83	▼	-10.8%	-10
	Civil Violation CV	57	A	+23.9%	+11
	Capias CA	40	▼	-2.4%	-1
	Show Cause SC	30	▼	-11.8%	-4
	Restricted Operators License RL	1	▼	-75.0%	-3
	Total	642	A	24.7%	+127
Traffic	Infraction I	4,304	A	+35.0%	+1,117
Trainic	Misdemeanor M	588	A	+28.1%	+129
	Capias CA	8	A	+100.0%	+4
	Felony F	8	A	+14.3%	+1
	Show Cause SC	4	▼	-20.0%	-1
	Civil Violation CV	1	▼	-75.0%	-3
	Restricted Operators License RL	1	\leftrightarrow		_
	Total	4,914	A	34.0%	+1,247
Civil	Warrant in Debt WD		A	+62.1%	+149
CIVII	Garnishment GA	230	A	+5.4%	+12
	Unlawful Detainer UD	79	▼	-13.2%	-12
	Admin License AL	50	▼	-9.1%	-5
	Other OT	49	A	+81.5%	+22
	Preliminary Protective Order PP	44	A	+100.0%	+22
	Protective Order PO	41	A	+127.8%	+23
	Impoundment IM	17	A	+70.0%	+7
	Interrogatory IN	15	<u> </u>	+114.3%	+8
	Show Cause SC	13	▼	-23.5%	-4
	Abstract AJ	11	↔		-
	Motion for Judgment MJ	5	▼	-28.6%	-2
	Tenants Assertion TA	5	A	+150.0%	+3
	Detinue DT	1	A	-	+1
	Zoning Violation ZO	1	↔		-
	Counter Claim CC	0	▼	-100.0%	-2
	Overweight	U	<u> </u>	-100.0%	-1
	Petition-Restore Arms PR	0	<u>▼</u>	-100.0%	-2
	Total	956	<u> </u>	29.7%	+219
Civil	Temporary Detention Order TD	32	V	-3.0%	-1
Commitments	Emergency Custody Order EC	15_		+87.5%	+7
	Total	47	A	14.6%	+6
	GRAND TOTAL	6,559	A	32.2%	+1,599

Category	Summary	Change	% Change	Absolute Change
Felony	91	A	-9.0%	-9
Garnishment	251	A	+8.7%	+20
General Civil	407	A	+61.5%	+155
Infraction/Civil Violation	4,362	▼	+34.7%	+1,124
Landlord /Tenant	84	A	-9.7%	-9

^{*} Compared to same time period as previous year

^{**} Case Type Categories are defined in the 2017 Virginia Judicial Workload Assessment

	CPSS - GCMS CASELOAD STATISTICS OF THE GENERAL DISTRICT COURTS				
January 2024 thru December 2024 Filings (Compared to January	y 2023 thru December 2023)		District: 16	5 FIPS: 079	
Misdemeanor	1,022	▼	+34.1%	+260	
Other	257	A	+5.3%	+13	
Protective Orders	85	A	+112.5%	+45	
GRAND TOTAL	6 559		32.2%	+1 599	

^{*} Compared to same time period as previous year

^{**} Case Type Categories are defined in the 2017 Virginia Judicial Workload Assessment

January 2024 thru December 2024 Filings (Compared to January 2023 thru December 2023)

Louisa

District: 16 FIPS: 109

2024 Overall GRAND TOTAL	Distribution of Caseload			Change	e*	Percentage (%) of Caselo	oad	
+531	Criminal	1,190	16%	-1.7% ▼	-20	Criminal	<u>2023</u> 17.5%	2024 16.0%
7,443	Traffic	4,036	54%	2.3% ▲	+91	Traffic	57.1%	54.2%
2024	Civil	2,125	29%	26.0% ▲	+439	Civil	24.4%	28.6%
2023	Civil Commitments	92	1%	29.6% ▲	+21	Civil Commitments	1.0%	1.2%
	GRAND TOTAL	7,443	100%	7.7% ▲	+531	GRAND TOTAL	100%	100%

Filings by Division & Code

Division	Case Type Description	Code	Summary	Change	% Change	Absolute Change
Criminal	Misdemeanor	M	723	A	+14.0%	+89
Criminal	Felony	F	255	▼	-29.4%	-106
	Capias	CA	87	▼	-1.1%	-1
	Show Cause	SC	66	▼	-12.0%	-9
	Civil Violation	CV	59	A	+13.5%	+7
	Total		1,190	▼	-1.7%	-20
Traffic	Infraction	I	3,254	A	+2.0%	+63
Hairic	Misdemeanor	M	753	A	+4.3%	+31
	Capias	CA	10	\Leftrightarrow		-
	Show Cause	SC	9	A	+50.0%	+3
	Felony	F	8	▼	-46.7%	-7
	Civil Violation	CV	2	A	+100.0%	+1
	Total		4,036	A	2.3%	+91
Civil	Warrant in Debt	WD	1,101	A	+59.1%	+409
CIVII	Garnishment	GA	422	A	+6.3%	+25
	Impoundment	IM	178	A	+5.3%	+9
	Unlawful Detainer	UD	136	▼	-20.9%	-36
	Other	OT	101	A	+23.2%	+19
	Admin License	AL	61	▼	-4.7%	-3
	Preliminary Protective Order	PP	38	A	+22.6%	+ 7
	Protective Order	PO	18	A	+12.5%	+2
	Show Cause	SC	17	A	+54.5%	+6
	Detinue	DT	14	A	+40.0%	+4
	Motion for Judgment	MJ	14	A	+55.6%	+5
	Abstract	AJ	9	▼	-47.1%	-8
	Interrogatory	IN	9	A	+12.5%	+1
	Counter Claim	CC	3	▼	-25.0%	-1
	Tenants Assertion	TA	2	▼	-33.3%	-1
	Capias	CA	1	A	-	+1
	Restricted Operators License	RL	1	A	-	+1
	Overweight	OC	0		-100.0%	-1
	Total		2,125	A	26.0%	+439
Civil	Temporary Detention Order	TD	77	A	+37.5%	+21
Commitments	Emergency Custody Order	EC	15	\leftrightarrow		-
	Total		92	A	29.6%	+21
	GRAND TOTAL		7,443	A	7.7%	+531

Category	Summary	Change	% Change	Absolute Change
Felony	263	▼	-30.1%	-113
Garnishment	431	A	+6.4%	+26
General Civil	1,148	A	+57.0%	+417
Infraction/Civil Violation	3,315	A	+2.2%	+70
Landlord /Tenant	138	▼	-21.1%	-37
Misdemeanor	1,477	A	+8.9%	+121
Other	615	A	+6.6%	+38

^{*} Compared to same time period as previous year

^{**} Case Type Categories are defined in the 2017 Virginia Judicial Workload Assessment

January 2024 thru December 2024 Filings (Compared to January 2023 thru D	ecember 2023)		District: 16	FIPS: 109
Protective Orders	56	A	+19.1%	+9

Protective Orders	56	A	+19.1%	+9
GRAND TOTAL	7,443	A	7.7%	+531

Louisa

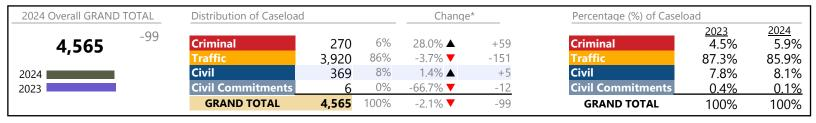
^{*} Compared to same time period as previous year

^{**} Case Type Categories are defined in the 2017 Virginia Judicial Workload Assessment

Madison

January 2024 thru December 2024 Filings (Compared to January 2023 thru December 2023)

District: 16 FIPS: 113



Filings by Division & Code

Tillings by Divisio	in a code					
Division	Case Type Description	Code	Summary	Change	% Change	Absolute Change
Criminal	Misdemeanor	M	146	A	+24.8%	+29
Criminai	Felony	F	65	A	+51.2%	+22
	Civil Violation	CV	25	A	+177.8%	+16
	Show Cause	SC	21	▼	-4.5%	-1
	Capias	CA	13	▼	-31.6%	-6
	Restricted Operators License	RL	0	▼	-100.0%	-1
	Total		270	A	28.0%	+59
Traffic	Infraction	I	3,288	▼	-7.5%	-268
Hanne	Misdemeanor	M	579	A	+27.0%	+123
	Capias	CA	24	A	+20.0%	+4
	Show Cause	SC	17	▼	-54.1%	-20
	Felony	F	7	A	+600.0%	+6
	Restricted Operators License	RL	4	A	+300.0%	+3
	Civil Violation	CV	1		_	+1
	Total		3,920	▼	-3.7%	-151
Civil	Warrant in Debt	WD	213	A	+25.3%	+43
CIVII	Garnishment	GA	69	▼	-14.8%	-12
	Admin License	AL	15	▼	-28.6%	-6
	Unlawful Detainer	UD	14	▼	-41.7%	-10
	Other	OT	12	▼	-42.9%	-9
	Preliminary Protective Order	PP	11	▼	-8.3%	-1
	Protective Order	PO	11	A	+57.1%	+4
	Show Cause	SC	6	A	+50.0%	+2
	Detinue	DT	5	A	+150.0%	+3
	Impoundment	IM	5	▼	-54.5%	-6
	Counter Claim	CC	3	A	-	+3
	Interrogatory	IN	3	▼	-40.0%	-2
	Overweight	OC	2	A	-	+2
	Abstract	AJ	0	▼	-100.0%	-2
	Capias	CA	0	▼	-100.0%	-3
	Tenants Assertion	TA	0		-100.0%	-1
	Total		369	A	1.4%	+5
Civil	Temporary Detention Order	TD	3	▼	-72.7%	-8
Commitments	Emergency Custody Order	EC	2	▼	-71.4%	-5
	Mental Commitment	MC	1		-	+1
	Total		6	▼	-66.7%	-12
	GRAND TOTAL		4,565	▼	-2.1%	-99

Category	Summary	Change	% Change	Absolute Change
Felony	72	A	+63.6%	+28
Garnishment	72	▼	-16.3%	-14
General Civil	224	A	+26.6%	+47
Infraction/Civil Violation	3,316	A	-7.0%	-249
Landlord /Tenant	14	▼	-44.0%	-11
Misdemeanor	729	A	+26.8%	+154

^{*} Compared to same time period as previous year

^{**} Case Type Categories are defined in the 2017 Virginia Judicial Workload Assessment

Madison

	• •	
January 2024 thru December 2024 Filings (Compared to January 2023 thru December 2023)	District: 16	FIPS: 113

Other	116	A	-32.9%	-57
Protective Orders			+15.8%	+3
GRAND TOTAL	4,565	▼	-2.1%	-99

^{*} Compared to same time period as previous year

^{**} Case Type Categories are defined in the 2017 Virginia Judicial Workload Assessment

January 2024 thru December 2024 Filings (Compared to January 2023 thru December 2023)

Orange
District: 16 FIPS: 137

2024 Overall GRAND TOTAL Distribution of Caseload Percentage (%) of Caseload Change* 2024 2023 13.8% +1,4049% -26.0% **T** Criminal 8.9% Criminal 960 -338 10,793 66% 7,161 20.6% +1,22263.3% 66.3% Civil Civil 2,594 24% 24.4% ▲ +509 22.2% 24.0% 2024 **Civil Commitments** 1% 2023 16.4% +11 **Civil Commitments** 0.7% 0.7% 78 **GRAND TOTAL** 10,793 100% +1,404 15.0% 🔺 **GRAND TOTAL** 100% 100%

Filings by Division & Code

Case Type Description	Code	Summary	Change	% Change	Absolute Change
Misdemeanor	M	504	▼	-37.4%	-301
	F		A	+5.0%	+13
Show Cause	SC		▼	-1.2%	-1
Capias	CA		▼	-15.4%	-12
Civil Violation	CV		▼	-50.7%	-37
Total			▼	-26.0%	-338
Infraction	I	5,601	A	+21.7%	+999
Misdemeanor	M	1,193	A	+10.6%	+114
Other	0	332	A	+57.3%	+121
	F		▼		-3
	SC	11	A		+2
	CA	6	▼	-64.7%	-11
Civil Violation	CV	2	\Leftrightarrow		-
Total		7,161	A	20.6%	+1,222
Warrant in Debt	WD	1,440	A	+50.0%	+480
	GA		A		+49
Unlawful Detainer			A		+9
Other			▼		-8
			A		+2
			A		+13
			•		-1
					-11
			_		+10
					-2
					-10
		9			-9
					-1
			V	-40.0%	-2
		1	A	-	+1
		1	A	-	+1
		1	\leftrightarrow		-
		1		100.00	-
					-1
	Z0		· · · · · · · · · · · · · · · · · · ·		-11
					+509
			-		+12
	EC				-1
Total		78		16.4%	+11
GRAND TOTAL		10,793	A	15.0%	+1,404
	Misdemeanor Felony Show Cause Capias Civil Violation Total Infraction Misdemeanor Other Felony Show Cause Capias Civil Violation Total Warrant in Debt Garnishment Unlawful Detainer Other Admin License Detinue Preliminary Protective Order Impoundment Protective Order Show Cause Interrogatory Abstract Motion for Judgment Counter Claim Capias Detinue Seizure Petition-Restore Arms Tenants Assertion Third Party Claim Zoning Violation Total Temporary Detention Order Emergency Custody Order Total	Misdemeanor Felony Felony Show Cause Capias Civil Violation Total Infraction Infraction Misdemeanor Other Other Other Show Cause Capias Capias Capias Capias Capias Capias Capias Capias Covil Violation Warrant in Debt Garnishment Unlawful Detainer Unlawful Detainer Other Admin License Detinue Preliminary Protective Order Impoundment Protective Order Show Cause Sc Interrogatory Abstract AJ Motion for Judgment Capias C	Misdemeanor M 504 Felony F 271 Show Cause SC 83 Capias CA 66 Civil Violation CV 36 Total 960 Infraction I 5,601 Misdemeanor M 1,193 Other O 332 Felony F 16 Show Cause SC 11 Capias CA 6 Civil Violation CV 2 Total 7,161 7,161 Warrant in Debt WD 1,440 Garnishment GA 525 Unlawful Detainer UD 208 Other OT 76 Admin License AL 73 Detinue DT 72 Preliminary Protective Order PP 54 Impoundment IM 47 Proctive Order PO 40 Show	Misdemeanor M 504 ▼ Felony F 271 ▲ Show Cause SC 83 ▼ Capias CA 66 ▼ Civil Violation CV 36 ▼ Infraction I 5,601 ▲ Misdemeanor M 1,193 ▲ Other O 332 ▲ Other O 332 ▲ Felony F 16 ▼ Show Cause SC 11 ▲ Capias CA 6 ▼ Capias CA 6 ▼ Civil Violation CV 2 2 Warrant in Debt WD 1,440 A Garnishment GA 525 A Unlawful Detainer UD 208 A Other OT 76 ▼ Admin Licerse AL 73 A Detinue <th> Misdemeanor</th>	Misdemeanor

Category	Summary	Change	% Change	Absolute Change
Felony	287	▼	+3.6%	+10
Garnishment	539	▼	+7.8%	+39
General Civil	1,526	A	+47.0%	+488
Infraction/Civil Violation	5,971	A	+22.2%	+1,083

^{*} Compared to same time period as previous year

^{**} Case Type Categories are defined in the 2017 Virginia Judicial Workload Assessment

CPSS - GCMS CASELOAD STATISTICS OF THE GENE January 2024 thru December 2024 Filings (Compared to January 2024 thru December 2024 Filings)		Orange		
			District: 16	FIPS: 137
Landlord /Tenant	209	A	+4.5%	+9
Misdemeanor	1,697	▼	-10.4%	-198
Other	470	A	-7.1%	-36
Protective Orders	94	A	+10.6%	+9

GRAND TOTAL

10,793

15.0%

^{*} Compared to same time period as previous year

^{**} Case Type Categories are defined in the 2017 Virginia Judicial Workload Assessment

January 2024 thru December 2024 Filings (Compared to January 2023 thru December 2023)

ArlingtonDistrict: 17 FIPS: 013

2024 Overall GRAND TOTAL	Distribution of Caseload		Change*		Percentage (%) of Caseload			
40,504 -2,662	Criminal Traffic	8,070 23,462	20% 58%	7.2% ▲ -12.5% ▼	+541 -3,362	Criminal Traffic	<u>2023</u> 17.4% 62.1%	2024 19.9% 57.9%
2024	Civil	8,305	21%	2.3% 🛦	+188	Civil	18.8%	20.5%
2023	Civil Commitments GRAND TOTAL	40,504	2% 100%	-4.2% ▼ -6.2% ▼	-29 -2,662	Civil Commitments GRAND TOTAL	<u>1.6%</u> 100%	<u>1.6%</u> 100%

Filings by Division & Code

Division	Cose Time Description	Codo	C	Cl	0/ 61	Alexal to Chance
	Case Type Description	Code	Summary	Change	% Change	Absolute Change
Criminal	Misdemeanor	M	4,345		+4.4%	+183
	Felony	F	1,967	V	-5.2%	-107
	Civil Violation	CV	814	A	+99.5%	+406
	Capias	CA	752		+4.7%	+34
	Show Cause	SC	192	A	+15.0% 7.2 %	+25
	Total		8,070			+541
Traffic	Infraction	I	18,529	<u> </u>	-14.5%	-3,132
	Misdemeanor	M	3,785	V	-8.4%	-349
	Other	0	689		+19.8%	+114
	Capias	CA	140	▼	-10.8%	-17
	Felony	F	121	A	+36.0%	+32
	Show Cause	SC	111		+13.3%	+13
	Civil Violation	CV	87	<u> </u>	-20.9%	-23
	Total		23,462		-12.5%	-3,362
Civil	Unlawful Detainer	UD	2,998	A	+3.7%	+107
CIVII	Warrant in Debt	WD	2,628	A	+30.9%	+620
	Garnishment	GA	1,079	A	+0.4%	+4
	Motion for Judgment	MJ	657	▼	-43.0%	-496
	Admin License	AL	314	A	+4.0%	+12
	Preliminary Protective Order	PP	176	▼	-12.4%	-25
	Protective Order	PO	129	▼	-12.2%	-18
	Other	OT	98	▼	-21.0%	-26
	Show Cause	SC	66	A	+1.5%	+1
	Interrogatory	IN	54	A	+28.6%	+12
	Impoundment	IM	33	▼	-10.8%	-4
	Tenants Assertion	TA	23	▼	-11.5%	-3
	Counter Claim	CC	20	A	+81.8%	+9
	Bond Forfeiture	BF	10	▼	-23.1%	-3
	Petition-Restore Arms	PR	6	A	+200.0%	+4
	Third Party Claim	TH	5	\leftrightarrow		-
	Detinue	DT	4	▼	-50.0%	-4
	Capias	CA	2	▼	-66.7%	-4
	Overweight	OC	1	\leftrightarrow		-
	Petition to Require Blood Test	ВТ	1	A	-	+1
	Restricted Operators License	RL	1	A	_	+1
	Total		8,305	A	2.3%	+188
Civil	Mental Commitment	МС	402	A	+11.0%	+40
	Tanananan, Datantian Ordan	TD	89	▼	-24.6%	-29
Commitments	Other	ОТ	79	▼	-26.2%	-28
	Emergency Custody Order	EC	60	▼	-25.0%	-20
	Petition	PT	28	A	+47.4%	+9
	Medical Emergency Temporary Detention Order	MT	8	▼	-11.1%	-1
	Medical Emergency Custody Order	ME	1	\leftrightarrow		_
	Total		667	▼	-4.2%	-29
	GRAND TOTAL		40,504	▼	-6.2%	-2,662

^{*} Compared to same time period as previous year

^{**} Case Type Categories are defined in the 2017 Virginia Judicial Workload Assessment

ArlingtonDistrict: 17 FIPS: 013

January 2024 thru December 2024 Filings (Compared to January 2023 thru December 2023)

Filings by Major Case Category**				
Category	Summary	Change	% Change	Absolute Change
Felony	2,088	A	-3.5%	-75
Garnishment	1,133	A	+1.4%	+16
General Civil	3,317	A	+3.8%	+120
Infraction/Civil Violation	20,120	A	-11.6%	-2,635
Involuntary Civil Commitments	107	A	-15.1%	-19
Landlord /Tenant	3,021	▼	+3.6%	+104
Misdemeanor	8,131	A	-2.0%	-165
Other	2,282	A	+1.6%	+35
Protective Orders	305	▼	-12.4%	-43
GRAND TOTAL	40,504	▼	-6.2%	-2,662

^{*} Compared to same time period as previous year

Falls Church

January 2024 thru December 2024 Filings (Compared to January 2023 thru December 2023)

District: 17 FIPS: 610

2024 Overall GRAND TOTAL	Distribution of Caseloa	ad		Change ³	k	Percentage (%) of Case	load	
2,858 +32	Criminal Traffic	302 2.271	11% 79%	13.5% ▲ 0.3% ▲	+36	Criminal Traffic	2023 9.4% 80.1%	2024 10.6% 79.5%
2024	Civil	285	10%	-3.7% ▼	-11	Civil	10.5%	10.0%
2023	GRAND TOTAL	2,858	100%	1.1% ▲	+32	GRAND TOTAL	100%	100%

Filings by Division & Code

Division	Case Type Description	Code	Summary	Change	% Change	Absolute Change
Criminal	Misdemeanor	M	205	A	+25.8%	+42
Criminai	Capias	CA	51	A	+24.4%	+10
	Felony	F	39	▼	-27.8%	-15
	Show Cause	SC	6	\Leftrightarrow		_
	Civil Violation	CV	1	▼	-50.0%	-1
	Total		302	A	13.5%	+36
Traffic	Infraction	I	1,898	▼	-3.5%	-69
Hailic	Misdemeanor	M	288	A	+37.1%	+78
	Other	0	62	▼	-8.8%	-6
	Show Cause	SC	7	A	+16.7%	+1
	Capias	CA	6	A	+20.0%	+1
	Civil Violation	CV	6	A	+20.0%	+1
	Felony	F	4	A	+33.3%	+1
	Total		2,271	A	0.3%	+7
Civil	Unlawful Detainer	UD	111	▼	-0.9%	-1
CIVII	Warrant in Debt	WD	88	A	+8.6%	+7
	Garnishment	GA	47	▼	-23.0%	-14
	Admin License	AL	23	\Leftrightarrow		-
	Preliminary Protective Order	PP	4	A	+33.3%	+1
	Show Cause	SC	3	A	-	+3
	Impoundment	IM	2	A	+100.0%	+1
	Other	OT	2	▼	-50.0%	-2
	Tenants Assertion	TA	2	A	+100.0%	+1
	Counter Claim	CC	1	A	-	+1
	Interrogatory-Not	IC	1	A	-	+1
	Protective Order	PO	1	▼	-80.0%	-4
	Bond Forfeiture	BF	0	▼	-100.0%	-2
	Interrogatory	IN	0	▼	-100.0%	-2
	Petition-Restore Arms	PR	0		-100.0%	-1
	Total		285	▼	-3.7%	-11
	GRAND TOTAL		2,858	A	1.1%	+32

Summary	Change	% Change	Absolute Change
43	A	-24.6%	-14
47	▼	-25.4%	-16
88	▼	+7.3%	+6
1,967	▼	-3.7%	-75
113	A		0
493	A	+32.2%	+120
102	A	+15.9%	+14
5	▼	-37.5%	-3
2,858	A	1.1%	+32
	43 47 88 1,967 113 493 102 5	43	43

^{*} Compared to same time period as previous year

^{**} Case Type Categories are defined in the 2017 Virginia Judicial Workload Assessment

Alexandria

January 2024 thru December 2024 Filings (Compared to January 2023 thru December 2023)

District: 18 FIPS: 510

2024 Overall GRAND	O TOTAL	Distribution of Caseload	b		Change	e*	Percentage (%) of Caselo	oad	
23,547	+807	Criminal Traffic	4,024 9,680	17% 41%	-5.1% ▼ 5.7% ▲	-217 +526	Criminal Traffic	2023 18.6% 40.3%	2024 17.1% 41.1%
2024 2023		Civil Commitments	9,044 799	38%	5.7% ▲ 5.2% ▲ 6.7% ▲	+448	Civil Commitments	40.5 % 37.8 % 3.3 %	38.4% 3.4%
		GRAND TOTAL	23,547	100%	3.5% ▲	+807	GRAND TOTAL	100%	100%

Filings by Division & Code

Division	Case Type Description	Code	Summary	Change	% Change	Absolute Change
Criminal	Misdemeanor	M	2,555	▼	-2.5%	-65
Criminai	Felony	F	990	▼	-6.0%	-63
	Capias	CA	272	A	+11.0%	+27
	Show Cause	SC	140	▼	-11.4%	-18
	Civil Violation	CV	67	▼	-59.4%	-98
	Total		4,024	▼	-5.1%	-217
Traffic	Infraction	I	7,185	A	+16.3%	+1,006
Haine	Misdemeanor	M	1,557	▼	-3.7%	-59
	Other	0	770	▼	-34.3%	-402
	Felony	F	59	▼	-11.9%	-8
	Show Cause	SC	50	▼	-28.6%	-20
	Civil Violation	CV	40	A	+11.1%	+4
	Capias	CA	19	A	+35.7%	+5
	Total		9,680	A	5.7%	+526
Civil	Unlawful Detainer	UD	4,162	▼	-2.9%	-124
CIVII	Warrant in Debt	WD	2,721	A	+24.9%	+542
	Garnishment	GA	1,209	\Leftrightarrow		-
	Other	ОТ	283	▼	+16.0%	+39
	Protective Order	PO	232	A	+12.1%	+25
	Preliminary Protective Order	PP	179	▼	-3.2%	-6
	Bond Forfeiture	BF	99	▼	-11.6%	-13
	Interrogatory	IN	40	▼	-20.0%	-10
	Admin License	AL	32	A	+33.3%	+8
	Tenants Assertion	TA	21	▼	-27.6%	-8
	Abstract	AJ	19	▼	-44.1%	-15
	Counter Claim	CC	17	A	+6.3%	+1
	Motion for Judgment	MJ	17	A	+13.3%	+2
	Detinue	DT	7	A	+40.0%	+2
	Overweight	OC	3	A	_	+3
	Petition-Restore Arms	PR	2	A	-	+2
	Cross Claim	CR	1	A	-	+1
	Restricted Operators License	RL	0	▼	-100.0%	-1
	Total		9,044	A	5.2%	+448
Civil	Temporary Detention Order	TD	341	▼	-2.6%	-9
Commitments	Mental Commitment	MC	278	A	+8.6%	+22
Committee	Emergency Custody Order	EC	122	A	+3.4%	+4
	Petition	PT	32	A	+68.4%	+13
	Other	ОТ	26	A	+333.3%	+20
	Total		799	A	6.7%	+50
	GRAND TOTAL		23,547	A	3.5%	+807

Category	Summary	Change	% Change	Absolute Change
Felony	1,049	▼	-6.3%	-71
Garnishment	1,249	▼	-0.8%	-10
General Civil	2,759	A	+24.6%	+545

^{*} Compared to same time period as previous year

^{**} Case Type Categories are defined in the 2017 Virginia Judicial Workload Assessment

CPSS - GCMS CASELOAD STATISTICS OF THE GENERAL DISTRICT COURTS January 2024 thru December 2024 Filings (Compared to January 2023 thru December 2023)

Ale	xandria
District: 18	FIPS: 510

GRAND TOTAL	23 547	A	3 5%	+807
Protective Orders	411	A	+4.8%	+19
Other	1,661	A	+2.2%	+35
Misdemeanor	4,112	▼	-3.0%	-125
Landlord /Tenant	4,183	▼	-3.1%	-132
Involuntary Civil Commitments	58	A	+132.0%	+33
Infraction/Civil Violation	8,065	A	+6.8%	+513

^{*} Compared to same time period as previous year

^{**} Case Type Categories are defined in the 2017 Virginia Judicial Workload Assessment

January 2024 thru December 2024 Filings (Compared to January 2023 thru December 2023)

GRAND TOTAL

237,035

100%

FairfaxDistrict: 19 FIPS: 059

100%

100%

2024 Overall GRAND TOTAL Distribution of Caseload Change* Percentage (%) of Caseload 2023 12.7% 2024 +27,034 237,035 12.8% 13% 13.9% ▲ Criminal 30,347 +3,709 Criminal 70% 70.1% 166,202 11.2% ▲ +16,777 71.2% Civil Civil 36,064 15% 19.7% ▲ +5,945 14.3% 15.2% 2024 **Civil Commitments** 2% 4,422 15.8% +603 **Civil Commitments** 1.8% 1.9% 2023

12.9% 🔺

+27,034

GRAND TOTAL

Filings by Division & Code

Division	Case Type Description	Code	Summary	Change	% Change	Absolute Change
Criminal	Misdemeanor	M	16,194	A	+15.9%	+2,219
Criminal	Felony	F	10,334	A	+4.1%	+407
	Capias	CA	2,708	A	+49.1%	+892
	Show Cause	SC	740	A	+14.9%	+96
	Civil Violation	CV	362	A	+38.2%	+100
	Motion	MO	9	▼	-35.7%	-5
	Total		30,347	A	13.9%	+3,709
Traffic	Infraction	I	145,392	A	+13.0%	+16,773
Harric	Misdemeanor	M	18,286	A	+0.5%	+99
	Capias	CA	840	▼	-10.4%	-98
	Show Cause	SC	577	A	+0.2%	+1
	Felony	F	518	A	+23.3%	+98
	Civil Violation	CV	354	▼	-5.9%	-22
	Motion	MO	210	▼	-27.3%	-79
	Restricted Operators License	RL	21	A	+40.0%	+6
	Other	0	4	▼	-20.0%	-1
	Total		166,202	A	11.2%	+16,777
Civil	Warrant in Debt	WD	16,555	A	+41.3%	+4,838
CIVII	Unlawful Detainer	UD	8,486	A	+7.2%	+570
	Garnishment	GA	6,143	A	+8.6%	+489
	Admin License	AL	1,441	A	+2.3%	+33
	Other	OT	532	A	+20.1%	+89
	Preliminary Protective Order	PP	523	▼	-1.5%	-8
	Protective Order	РО	442	A	+18.2%	+68
	Show Cause	SC	371	A	+10.7%	+36
	Interrogatory	IN	330	A	+17.0%	+48
	Zoning Violation	ZO	217	A	+21.2%	+38
	Bond Forfeiture	BF	207	▼	-24.5%	-67
	Motion for Judgment	MJ	157	A	+11.3%	+16
	Impoundment	IM	149		-22.4%	-43
	Counter Claim	CC	109	▼	-13.5%	-17
	Overweight	OC	106	<u>,</u>	-40.4%	-72
	Abstract	AJ	104	<u>.</u>	-40.9%	-72
	Detinue	DT	76	<u> </u>	+15.2%	+10
	Tenants Assertion	TA	73	-	-8.8%	-7
	Capias	CA	24	. v	-17.2%	-5
	Petition-Restore Arms	PR	12	Ă	+100.0%	+6
	Cross Claim	CR	4	~	-33.3%	-2
	Third Party Claim	TH	3	· ·	-50.0%	-3
	Total	- 111	36,064	<u> </u>	19.7%	+5,945
C: :I	Mental Commitment	MC	1,957		+23.0%	+3,343
Civil	T D : : 0			_	+9.4%	+167
Commitments	Temporary Detention Order Emergency Custody Order	TD	1,947	-		
	Emergency Custody Order	EC	300	▼	-9.1%	-30
	Other Madical Emergancy Tomporany Detection Order	OT	153	A	+109.6%	+80
	Medical Emergency Temporary Detention Order	MT	47	A	+9.3%	+4
	Petition Total	PT	18 4,422		+800.0% 15.8%	+16 + 603
			·			
	GRAND TOTAL		237,035	A	12.9%	+27,034

^{*} Compared to same time period as previous year

^{**} Case Type Categories are defined in the 2017 Virginia Judicial Workload Assessment

January 2024 thru December 2024 Filings (Compared to January 2023 thru December 2023)

FairfaxDistrict: 19 FIPS: 059

Filings by Major Case Category**				
Category	Summary	Change	% Change	Absolute Change
Felony	10,852	A	+4.9%	+505
Garnishment	6,473	A	+9.0%	+537
General Civil	16,839	A	+40.6%	+4,864
Infraction/Civil Violation	146,218	▼	+13.0%	+16,778
Involuntary Civil Commitments	171	A	+128.0%	+96
Landlord /Tenant	8,559	▼	+7.0%	+563
Misdemeanor	34,718	A	+7.3%	+2,362
Other	12,240	▼	+11.6%	+1,269
Protective Orders	965	A	+6.6%	+60
GRAND TOTAL	237,035	A	12.9%	+27,034

^{*} Compared to same time period as previous year

Fairfax CityDistrict: 19 FIPS: 600

January 2024 thru December 2024 Filings (Compared to January 2023 thru December 2023)

2024 Overall GRAND TOTAL Distribution of Caseloa		d Change*		Percentage (%) of Caseload				
5,279 +122	Criminal Traffic	798 4.421	15% 84%	43.5% ▲ -3.0% ▼	+242 -139	Criminal Traffic	2023 10.8% 88.4%	2024 15.1% 83.7%
2024	Civil	60	1%	46.3% ▲	+19	Civil	0.8%	1.1%
2023	GRAND TOTAL	5,279	100%	2.4% ▲	+122	GRAND TOTAL	100%	100%

Filings by Division & Code

Division	Case Type Description	Code	Summary	Change	% Change	Absolute Change
Criminal	Misdemeanor	M	691	A	+40.2%	+198
Criminai	Capias	CA	87	A	+77.6%	+38
	Show Cause	SC	18	A	+100.0%	+9
	Civil Violation	CV	2	▼	-50.0%	-2
	Felony	F	0	▼	-100.0%	-1
	Total		798	A	43.5%	+242
Traffic	Infraction	I	3,792	▼	-3.5%	-138
Haine	Misdemeanor	M	509	A	+8.5%	+40
	Civil Violation	CV	71	▼	-37.7%	-43
	Capias	CA	32	A	+45.5%	+10
	Show Cause	SC	17	▼	-32.0%	-8
	Total		4,421	▼	-3.0%	-139
Civil	Admin License	AL	46	A	+31.4%	+11
CIVII	Zoning Violation	ZO	6	A	+20.0%	+1
	Impoundment	IM	4	A	+300.0%	+3
	Bond Forfeiture	BF	2	A	-	+2
	Protective Order	PO	2	A	-	+2
	Total		60	A	46.3%	+19
	GRAND TOTAL		5,279	A	2.4%	+122


Category	Summary	Change	% Change	Absolute Change
Felony	0	▼	-100.0%	-1
Infraction/Civil Violation	3,865	▼	-4.5%	-183
Misdemeanor	1,206	A	+24.7%	+239
Other	206	A	+46.1%	+65
Protective Orders	2	A	-	+2
GRAND TOTAL	5,279	A	2.4%	+122

^{*} Compared to same time period as previous year

^{**} Case Type Categories are defined in the 2017 Virginia Judicial Workload Assessment

Fauquier
District: 20 FIPS: 061

January 2024 thru December 2024 Filings (Compared to January 2023 thru December 2023)



Filings by Division & Code

Division	Case Type Description	Code	Summary	Change	% Change	Absolute Change
Criminal	Misdemeanor	M	1,126	A	+0.5%	+6
Criminal	Felony	F	395	▼	-12.2%	-55
	Civil Violation	CV	202	A	+35.6%	+53
	Show Cause	SC	175	A	+41.1%	+51
	Capias	CA	145	A	+4.3%	+6
	Restricted Operators License	RL	8	A	_	+8
	Total		2,051	A	3.5%	+69
Traffic	Infraction	I	16,511	A	+0.8%	+124
Harric	Misdemeanor	M	2,453	▼	-3.2%	-80
	Civil Violation	CV	79	A	+1,028.6%	+72
	Felony	F	39	A	+8.3%	+3
	Capias	CA	30	\leftrightarrow		-
	Show Cause	SC	19	A	+26.7%	+4
	Other	0	1	\leftrightarrow		-
	Restricted Operators License	RL	0	<u> </u>	-100.0%	
	Total		19,132		0.6%	+122
Civil	Warrant in Debt	WD	1,363	A	+49.6%	+452
	Garnishment	GA	586	A	+7.9%	+43
	Unlawful Detainer	UD	236	A	+16.8%	+34
	Admin License	AL	191	A	+12.4%	+21
	Other	OT	66	▼	-34.0%	-34
	Preliminary Protective Order	PP	60	▼	-25.9%	-21
	Protective Order	PO	57	▼	-12.3%	-8
	Show Cause	SC	54	A	+68.8%	+22
	Interrogatory	IN	50	A	+72.4%	+21
	Abstract	AJ	29		+7.4%	+2
	Impoundment	IM	25		-37.5%	-15
	Detinue	DT	13	V	-7.1%	-1
	Zoning Violation	ZO	12	A	+9.1%	+1
	Overweight	OC	9	\leftrightarrow	75.00/	-
	Counter Claim	CC	7	A	+75.0% +50.0%	+3
	Motion for Judgment	MJ CA	6	A		+2
	Capias Tenants Assertion	TA	5	A	+400.0%	+4 -3
	Bond Forfeiture	BF	5	↔	-37.5%	-3
	Petition-Restore Arms	PR	1 0	▼	-100.0%	-3
	Restricted Operators License	RL	0	Ť	-100.0%	-2
	Total	NL	2,775		23.0%	+518
	Temporary Detention Order	TD			-6.0%	-4
Civil		EC	63 27	*	-6.0% -12.9%	-4 -4
Commitments	Total	<u> </u>	90	<u> </u>	-8.2%	-4
	GRAND TOTAL		24,048	A	3.0%	+701

^{*} Compared to same time period as previous year

^{**} Case Type Categories are defined in the 2017 Virginia Judicial Workload Assessment

January 2024 thru December 2024 Filings (Compared to January 2023 thru December 2023)

Fauquier District: 20 FIPS: 061

Filings by Major Case Category**				
Category	Summary	Change	% Change	Absolute Change
Felony	434	▼	-10.7%	-52
Garnishment	636	A	+11.2%	+64
General Civil	1,396	▼	+46.2%	+441
Infraction/Civil Violation	16,802	A	+1.5%	+249
Landlord /Tenant	241	▼	+14.8%	+31
Misdemeanor	3,599	A	-1.9%	-68
Other	823	A	+8.6%	+65
Protective Orders	117	▼	-19.9%	-29
GRAND TOTAL	24,048	A	3.0%	+701

^{*} Compared to same time period as previous year

^{**} Case Type Categories are defined in the 2017 Virginia Judicial Workload Assessment

Distribution of Caseload

Civil Commitments

GRAND TOTAL

Criminal

Civil

Loudoun

FIPS: 107

January 2024 thru December 2024 Filings (Compared to January 2023 thru December 2023)

6,974

37,063

16,299

61,193

857

11%

61%

27%

1%

100%

Change*

+748

+363

-64

-185

-1,232

12.0% 🔺

1.0% ▲

-7.0% **▼**

-6.9% **T**

-0.3% **T**

Percentage (%) of Caseload 2023 10.1% 2024 Criminal 11.4% 59.8% 60.6% Civil 28.6% 26.6% **Civil Commitments** 1.5% 1.4% **GRAND TOTAL** 100% 100%

District: 20

2024 Overall GRAND TOTAL

61,193

2024

2023

-185

Filings by Division & Code

Division	Case Type Description	Code	Summary	Change	% Change	Absolute Change
Criminal	Misdemeanor	M	3,852	A	+14.7%	+494
Criminal	Felony	F	1,863	A	+10.0%	+169
	Capias	CA	558	A	+9.4%	+48
	Show Cause	SC	369	A	+13.2%	+43
	Civil Violation	CV	332	▼	-1.8%	-6
	Total		6,974	A	12.0%	+748
Traffic	Infraction	I	32,136	A	+0.2%	+55
Hailic	Misdemeanor	M	4,672	A	+6.0%	+263
	Capias	CA	134	A	+41.1%	+39
	Felony	F	69	▼	-10.4%	-8
	Show Cause	SC	37	A	+15.6%	+5
	Civil Violation	CV	10	A	-	+10
	Restricted Operators License	RL	3	▼	-50.0%	-3
	Other	0	2	A	-	+2
	Total		37,063	A	1.0%	+363
Civil	Warrant in Debt	WD	10,050	A	+1.4%	+142
CIVII	Garnishment	GA	2,809	▼	-38.0%	-1,718
	Unlawful Detainer	UD	1,646	A	+11.0%	+163
	Admin License	AL	454	A	+26.8%	+96
	Interrogatory	IN	292	A	+10.2%	+27
	Show Cause	SC	282	A	+13.3%	+33
	Preliminary Protective Order	PP	215	A	+8.0%	+16
	Protective Order	PO	187	▼	-0.5%	-1
	Other	OT	133	A	-2.9%	-4
	Impoundment	IM	56	A	+40.0%	+16
	Abstract	AJ	38	▼	-30.9%	-17
	Capias	CA	27	A	+28.6%	+6
	Bond Forfeiture	BF	25	A	+4.2%	+1
	Counter Claim	CC	25	A	+8.7%	+2
	Tenants Assertion	TA	22	A	+69.2%	+9
	Detinue	DT	14	\leftrightarrow		-
	Motion for Judgment	MJ	10	A	+100.0%	+5
	Overweight	OC	7	▼	-22.2%	-2
	Mechanic's Lien	ML	3	\leftrightarrow		-
	Petition-Restore Arms	PR	3	A	+200.0%	+2
	Cross Claim	CR	1	\leftrightarrow		-
	Interrogatory-Not	IC	0	▼	-100.0%	-1
	Restricted Operators License	RL	Õ	▼	-100.0%	-1
	Third Party Claim	TH	Ö	▼	-100.0%	-6
	Total		16,299	▼	-7.0%	-1,232
Civil	Temporary Detention Order	TD	387	▼	-3.3%	-13
	Mandal Cananitanant	MC	351	\leftrightarrow		-
ommitments	Emergency Custody Order	EC	93	▼	-32.1%	-44
	Other	OT	18	▼	-28.0%	-7
	Medical Emergency Temporary Detention Order	MT	5	\leftrightarrow		-
	Petition	PT	3	A	+50.0%	+1
	Medical Emergency Custody Order	ME	Ő	▼	-100.0%	-1
	Total		857	▼	-6.9%	-64
			61,193		-0.3%	

 $[\]ensuremath{^{*}}$ Compared to same time period as previous year

^{**} Case Type Categories are defined in the 2017 Virginia Judicial Workload Assessment

Loudoun
District: 20 FIPS: 107

January 2024 thru December 2024 Filings (Compared to January 2023 thru December 2023)

Category	Summary	Change	% Change	Absolute Change
Felony	1,932	▼	+9.1%	+161
Garnishment	3,101	▼	-35.3%	-1,691
General Civil	10,116	A	+1.6%	+157
Infraction/Civil Violation	32,487	A	+0.2%	+59
Involuntary Civil Commitments	21	A	-22.2%	-6
Landlord /Tenant	1,668	A	+11.5%	+172
Misdemeanor	8,527	▼	+9.7%	+753
Other	2,939	▼	+7.1%	+195
Protective Orders	402	A	+3.9%	+15
GRAND TOTAL	61,193	▼	-0.3%	-185

^{*} Compared to same time period as previous year

^{**} Case Type Categories are defined in the 2017 Virginia Judicial Workload Assessment

January 2024 thru December 2024 Filings (Compared to January 2023 thru December 2023)

Rappahannock
District: 20 FIPS: 157

2024 Overall GRAND TOTAL Distribution of Caseload Change* Percentage (%) of Caseload 2023 6.0% 2024 +121 8% 7.6% Criminal 28.4% ▲ +79 Criminal 357 4,722 87% 87.5% 4,130 0.6% +26 89.2% Civil Civil 231 9.0% ▲ +19 4.6% 4.9% 2024 **Civil Commitments** 0% -42.9% **▼** 2023 **Civil Commitments** 0.2% 0.1% -3 4 **GRAND TOTAL** 100% +121 4,722 2.6% **GRAND TOTAL** 100% 100%

Filings by Division & Code

Division	Case Type Description	Code	Summary	Change	% Change	Absolute Change
Criminal	Misdemeanor	M	208	A	+69.1%	+85
	Felony	F	96	A	+20.0%	+16
	Capias	CA	26	A	+18.2%	+4
	Show Cause	SC	18	▼	-50.0%	-18
	Civil Violation	CV	9	▼	-47.1%	-8
	Total		357	A	28.4%	+79
Traffic	Infraction	I	3,490	▼	-0.5%	-16
Hailic	Misdemeanor	M	622	A	+8.6%	+49
	Felony	F	9	\Leftrightarrow		-
	Capias	CA	5	▼	-44.4%	-4
	Show Cause	SC	3	▼	-25.0%	-1
	Restricted Operators License	RL	1	▼	-50.0%	-1
	Other	0	0	▼	-100.0%	-1
	Total		4,130	A	0.6%	+26
Civil	Warrant in Debt	WD	105	A	+78.0%	+46
CIVII	Admin License	AL	45	A	+7.1%	+3
	Garnishment	GA	34	A	+6.3%	+2
	Impoundment	IM	20	▼	-42.9%	-15
	Unlawful Detainer	UD	10	▼	-16.7%	-2
	Preliminary Protective Order	PP	4	▼	-55.6%	-5
	Detinue	DT	3	A	-	+3
	Protective Order	PO	3	▼	-70.0%	-7
	Abstract	AJ	2	A	-	+2
	Interrogatory	IN	2	A	+100.0%	+1
	Other	OT	2	▼	-80.0%	-8
	Counter Claim	СС	1		-50.0%	-1
	Total		231	A	9.0%	+19
Civil	Temporary Detention Order	TD	4	\Leftrightarrow		-
Commitments	Emergency Custody Order	EC	0	▼	-100.0%	-2
	Mental Commitment	MC	0	▼	-100.0%	-1
	Total		4	~	-42.9%	-3
	rotai		4	•	-42.5%	-3

Category	Summary	Change	% Change	Absolute Change
Felony	105	A	+18.0%	+16
Garnishment	36	A	+9.1%	+3
General Civil	108	A	+77.0%	+47
Infraction/Civil Violation	3,499	▼	-0.7%	-25
Landlord /Tenant	10	▼	-16.7%	-2
Misdemeanor	831	A	+19.1%	+133
Other	126	A	-23.6%	-39
Protective Orders	7	▼	-63.2%	-12
GRAND TOTAL	4,722	A	2.6%	+121

^{*} Compared to same time period as previous year

^{**} Case Type Categories are defined in the 2017 Virginia Judicial Workload Assessment

Rappahannock
District: 20 FIPS: 157

January 2024 thru December 2024 Filings (Compared to January 2023 thru December 2023)

^{*} Compared to same time period as previous year

January 2024 thru December 2024 Filings (Compared to January 2023 thru December 2023)

Henry
District: 21 FIPS: 089

2024 Overall GRAND TOTAL Distribution of Caseload Change* Percentage (%) of Caseload 2024 2023 +1,79414% 3.9% ▲ Criminal 14.2% Criminal 1,748 +66 16.0% 12,331 56% 56.4% 6,954 22.7% 🛦 +1,28853.8% Civil Civil 3,385 27% 16.2% ▲ +472 27.6% 27.5% 2024 **Civil Commitments** 2% 2023 -11.6% **T** -32 **Civil Commitments** 2.6% 2.0% 244 **GRAND TOTAL** 12,331 100% +1,794 17.0% 🔺 **GRAND TOTAL** 100% 100%

Filings by Division & Code

Division	Case Type Description	Code	Summary	Change	% Change	Absolute Change
Criminal	Misdemeanor	M	960	▼	-0.4%	-4
Criminal	Felony	F	522	A	+8.3%	+40
	Civil Violation	CV	125	A	+38.9%	+35
	Capias	CA	93	A	+5.7%	+5
	Show Cause	SC	48	▼	-17.2%	-10
	Total		1,748	A	3.9%	+66
Traffic	Infraction	I	5,067	A	+26.1%	+1,048
Haine	Misdemeanor	M	1,776	A	+16.7%	+254
	Show Cause	SC	44	▼	-17.0%	-9
	Felony	F	34	A	+9.7%	+3
	Capias	CA	24	▼	-20.0%	-6
	Civil Violation	CV	9		-18.2%	-2
	Total		6,954	A	22.7%	+1,288
Civil	Warrant in Debt	WD	1,576	A	+58.4%	+581
CIVII	Garnishment	GA	767	▼	-7.1%	-59
	Unlawful Detainer	UD	486	A	+0.6%	+3
	Detinue	DT	150	A	+32.7%	+37
	Other	OT	119	▼	-18.5%	-27
	Protective Order	PO	82	▼	-17.2%	-17
	Preliminary Protective Order	PP	75	▼	-22.7%	-22
	Bond Forfeiture	BF	48	▼	-5.9%	-3
	Admin License	AL	42	▼	-26.3%	-15
	Tenants Assertion	TA	9	A	+125.0%	+5
	Overweight	OC	8	A	+166.7%	+5
	Abstract	AJ	7	▼	-22.2%	-2
	Impoundment	IM	7	▼	-36.4%	-4
	Interrogatory	IN	5	▼	-50.0%	-5
	Show Cause	SC	3	A	+200.0%	+2
	Restricted Operators License	RL	1	A	-	+1
	Counter Claim	CC	0	▼	-100.0%	-1
	Distress Seizure	DS	0	▼	-100.0%	-1
	Petition to Require Blood Test	ВТ	0	▼	-100.0%	-1
	Petition-Restore Arms	PR	0	▼	-100.0%	-4
	Third Party Claim	TH	0		-100.0%	-1
	Total		3,385		16.2%	+472
Civil	Temporary Detention Order	TD	127	▼	-9.9%	-14
Commitments	Emergency Custody Order	EC	79	▼	-11.2%	-10
	Mental Commitment	MC	38	▼	-17.4%	-8
	Total		244	▼	-11.6%	-32
	GRAND TOTAL		12,331	A	17.0%	+1,794

Category	Summary	Change	% Change	Absolute Change
Felony	556	A	+8.4%	+43
Garnishment	772	▼	-7.7%	-64
General Civil	1,732	▼	+54.8%	+613

^{*} Compared to same time period as previous year

^{**} Case Type Categories are defined in the 2017 Virginia Judicial Workload Assessment

January 2024 thru December 2024 Filings (Compared to January 2023 thru December 2023)			District: 21	FIPS: 089
Infraction/Civil Violation	5,209	A	+26.3%	+1,086
Landlord /Tenant	495	A	+1.6%	+8
Misdemeanor	2,737	A	+10.1%	+251
Other	673	▼	-13.4%	-104
Protective Orders	157	▼	-19.9%	-39
GRAND TOTAL	12,331	A	17.0%	+1,794

Henry

^{*} Compared to same time period as previous year

^{**} Case Type Categories are defined in the 2017 Virginia Judicial Workload Assessment

Martinsville

January 2024 thru December 2024 Filings (Compared to January 2023 thru December 2023)

District: 21 FIPS: 690



Filings by Division & Code

Division	Case Type Description Cod	e Summary	Change % Change	ge Absolute Change
Criminal	Misdemeanor M	427	-20.0	% -107
Criminai	Felony F	279	▼ -18.9	
	Show Cause SC	58	▲ +41.5	% +17
	Capias	44	▼ -13.7	% -7
	Civil Violation CV	11	+22.2	% +2
	Total	819	▼ -16.3	% -160
Traffic	Infraction I	1,793	-24.5	% -582
Hailic	Misdemeanor M	647	▼ -14.8	% -112
	Show Cause SC	31	▼ -36.7	% -18
	Capias CA	16	-33.3	
	Felony F	14	-6.7	
	Civil Violation CV	6	-50.0	% -6
	Total	2,507	▼ -22.5	% -727
Civil	Warrant in Debt WD	570	+129.8	% +322
CIVII	Unlawful Detainer UD	505	-8.0	
	Garnishment GA	314	-23.4	
	Other OT	53	+32.5	
	Admin License AL	49	+58.1	
	Bond Forfeiture BF	17	-34.6	% -9
	Preliminary Protective Order PP	16	\Leftrightarrow	-
	Protective Order PO	15	-6.3	
	Impoundment IM	12	+9.1	% +1
	Abstract AJ	4	\leftrightarrow	-
	Detinue DT	4	-20.0	% -1
	Interrogatory IN	3	-57.1	% -4
	Show Cause SC	2	-50.0	
	Tenants Assertion TA	1	-50.0	% -1
	Total	1,429	▲ 17.0	% +208
Civil	Emergency Custody Order EC	83	-34.1	
Commitments	Temporary Detention Order TD	69	▼ -10.4	
Committee its	Mental Commitment MC	64	+12.3	% +7
	Other OT	1	A	- +1
	Total	217	▼ -16.5	% -43
	GRAND TOTAL	4,972	▼ -12.7	% -722

Category	Summary	Change	% Change	Absolute Change
Felony	293	▼	-18.4%	-66
Garnishment	317	▼	-24.0%	-100
General Civil	577	A	+125.4%	+321
Infraction/Civil Violation	1,810	▼	-24.5%	-586
Involuntary Civil Commitments	1	A	-	+1
Landlord /Tenant	370	▼	-8.2%	-33
Misdemeanor	1,074	▼	-16.9%	-219
Other	499	▼	-7.2%	-39

^{*} Compared to same time period as previous year

^{**} Case Type Categories are defined in the 2017 Virginia Judicial Workload Assessment

Martinsville
District: 21 FIPS: 690

Protective Orders	31	▼	-3.1%	-1
GRAND TOTAL	4,972		-12.7%	-722

^{*} Compared to same time period as previous year

^{**} Case Type Categories are defined in the 2017 Virginia Judicial Workload Assessment

Patrick

January 2024 thru December 2024 Filings (Compared to January 2023 thru December 2023)

District: 21 FIPS: 141

2024 Overall GRAND TOTAL	Distribution of Caseload	Caseload Cl			Change* Percentage		entage (%) of Caseload	
3,422 +489	Criminal Traffic	559 2,300	16% 67%	23.9% ▲ 16.4% ▲	+108	Criminal Traffic	<u>2023</u> 15.4% 67.4%	2024 16.3% 67.2%
2024	Civil Commitments	542 21	16% 1%	18.3% ▲	+84	Civil Civil Commitments	15.6% 1.6%	15.8% 0.6%
	GRAND TOTAL	3,422	100%	16.7% ▲	+489	GRAND TOTAL	100%	100%

Filings by Division & Code

Division	Case Type Description	Code	Summary	Change	% Change	Absolute Change
	Misdemeanor	M	360	A	+41.7%	+106
Criminal	Felony	F	133	<u> </u>	+11.8%	+14
	Capias	CA	36	<u> </u>	+9.1%	+3
	Show Cause	SC	19	-	-36.7%	-11
	Civil Violation	CV	11	· ·	-26.7%	-4
	Total		559	A	23.9%	+108
Traffic	Infraction	I	1,781	A	+17.8%	+269
Traffic	Misdemeanor	M	507	A	+12.7%	+57
	Felony	F	7	\leftrightarrow		-
	Capias	CA	3	▼	-40.0%	-2
	Show Cause	SC	2	\leftrightarrow		-
	Total	-	2,300	A	16.4%	+324
Civil	Warrant in Debt	WD	284	A	+49.5%	+94
CIVII	Garnishment	GA	104	▼	-6.3%	-7
	Other	OT	37	A	+68.2%	+15
	Preliminary Protective Order	PP	29	A	+45.0%	+9
	Unlawful Detainer	UD	29	▼	-48.2%	-27
	Protective Order	PO	19	A	+26.7%	+4
	Admin License	AL	13	A	+85.7%	+6
	Bond Forfeiture	BF	8	▼	-50.0%	-8
	Detinue	DT	8	A	+300.0%	+6
	Abstract	AJ	4	A	-	+4
	Impoundment	IM	3	A	-	+3
	Counter Claim	CC	2	A	-	+2
	Overweight	ОС	1	▼	-93.8%	-15
	Petition-Restore Arms	PR	1	A	-	+1
	Capias	CA	0	▼	-100.0%	-1
	Interrogatory	IN	0	▼	-100.0%	-1
	Motion for Judgment	MJ	0	▼	-100.0%	-1
	Total		542	A	18.3%	+84
Civil	Temporary Detention Order	TD	19	▼	-45.7%	-16
Commitments	Emergency Custody Order	EC	2	▼	-84.6%	-11
	Total		21	▼	-56.3%	-27
	GRAND TOTAL		3,422	A	16.7%	+489

Category	Summary	Change	% Change	Absolute Change
Felony	140	A	+11.1%	+14
Garnishment	104	▼	-7.1%	-8
General Civil	295	A	+52.8%	+102
Infraction/Civil Violation	1,793	▼	+16.2%	+250
Landlord /Tenant	29	▼	-48.2%	-27
Misdemeanor	867	A	+23.2%	+163
Other	146	A	-11.0%	-18
Protective Orders	48	A	+37.1%	+13

^{*} Compared to same time period as previous year

^{**} Case Type Categories are defined in the 2017 Virginia Judicial Workload Assessment

CPSS - GCMS CASELOAD STATISTICS OF THE GENERAL DISTRICT COURTS
January 2024 thru December 2024 Filings (Compared to January 2023 thru December 2023)

Patrick
District: 21 FIPS: 141

District: E1 11


GRAND TOTAL 3,422 ▲ 16.7% +489

^{*} Compared to same time period as previous year

Danville

January 2024 thru December 2024 Filings (Compared to January 2023 thru December 2023)

District: 22 FIPS: 590



Division	Case Type Description	Code	Summary	Change	% Change	Absolute Change
Criminal	Misdemeanor	M	2,449	A	+1.4%	+34
Criminal	Felony	F	987	A	+14.2%	+123
	Capias	CA	369	▼	-6.1%	-24
	Show Cause	SC	109	A	+2.8%	+3
	Civil Violation	CV	71	▼	-5.3%	-4
	Restricted Operators License	RL	4	▼	-71.4%	-10
	Motion	MO	2	A	+100.0%	+1
	Total		3,991	<u> </u>	3.2%	+123
Traffic	Infraction	I	3,474	▼	-5.8%	-213
Haine	Misdemeanor	M	1,307	▼	-4.5%	-61
	Capias	CA	58	▼	-15.9%	-11
	Felony	F	28	▼	-3.4%	-1
	Civil Violation	CV	2	A	-	+2
	Other	0	2	<u> </u>	-	+2
	Restricted Operators License	RL	2	_ ▼	-77.8%	-7
	Show Cause	SC	2	· ▼	-60.0%	-3
	Total		4,875	▼	-5.7%	-2 92
Civil	Warrant in Debt	WD	2,009	A	+50.8%	+677
Civil	Unlawful Detainer	UD	1,082	<u> </u>	-18.0%	-238
	Garnishment	GA	987	· ▼	-7.1%	-75
	Detinue	DT	389	· •	-39.1%	-250
	Other	OT	309	*	33.170	
	Preliminary Protective Order	PP	109	*	+13.5%	+13
	Protective Order Protective Order	PO	93	A	+13.5%	+ 13 -13
	Admin License					
		AL	54	-	+3.8%	+2
	Bond Forfeiture	BF	31	· ·	-29.5%	-13
	Impoundment	IM	8	▼	-20.0%	-2
	Abstract	AJ	7	▼	-53.3%	-8
	Tenants Assertion	TA	6	<u></u>	-50.0%	-6
	Motion for Judgment	MJ	3	▼	-25.0%	-1
	Interrogatory	IN	2	▼	-71.4%	-5
	Counter Claim	CC	1	▼	-50.0%	-1
	Mechanic's Lien	ML	0	▼	-100.0%	-1
	Petition-Restore Arms	PR	0	▼	-100.0%	-6
	Show Cause	SC	0	▼	-100.0%	-4
	Total		5,108	A	1.4%	+69
Civil	Mental Commitment	MC	563	A	+10.2%	+52
Commitments	Temporary Detention Order	TD	280	A	+21.2%	+49
Commitments	Other	ОТ	239	A	+23.2%	+45
	Emergency Custody Order	EC	113	▼	-21.0%	-30
	Petition	PT	11	A	+22.2%	+2
	Medical Emergency Temporary Detention Order	MT	3	▼	-25.0%	-1
	Medical Emergency Custody Order	ME	0	· •	-100.0%	-1
	Total		1,209	<u> </u>	10.6%	+116
	GRAND TOTAL		15,183	A	0.1%	+16
	GKAND I UIAL		15,165	_	U. I /0	+10

^{*} Compared to same time period as previous year

^{**} Case Type Categories are defined in the 2017 Virginia Judicial Workload Assessment

Danville District: 22 FIPS: 590


Filings by Major Case Category**				
Category	Summary	Change	% Change	Absolute Change
Felony	1,015	A	+13.7%	+122
Garnishment	989	▼	-7.5%	-80
General Civil	2,407	▼	+20.0%	+402
Infraction/Civil Violation	3,549	A	-5.7%	-213
Involuntary Civil Commitments	250	A	+23.2%	+47
Landlord /Tenant	1,088	▼	-18.3%	-244
Misdemeanor	3,762	▼	-1.2%	-44
Other	1,921	▼	+1.4%	+26
Protective Orders	202	A		0
GRAND TOTAL	15,183	A	0.1%	+16

^{*} Compared to same time period as previous year

^{**} Case Type Categories are defined in the 2017 Virginia Judicial Workload Assessment

January 2024 thru December 2024 Filings (Compared to January 2023 thru December 2023)

Franklin County
District: 22 FIPS: 067



Division	Case Type Description	Code	Summary	Change	% Change	Absolute Change
Criminal	Misdemeanor	M	1,289	A	+6.5%	+79
Criminal	Felony	F	414	▼	-13.0%	-62
	Capias	CA	122	▼	-12.2%	-17
	Civil Violation	CV	79	A	+38.6%	+22
	Show Cause	SC	48	▼	-34.2%	-25
	Total		1,952	▼	-0.2%	-3
Traffic	Infraction	I	6,825	A	+23.6%	+1,304
Traffic	Misdemeanor	M	1,238	A	+30.3%	+288
	Capias	CA	39	A	+25.8%	+8
	Felony	F	13	▼	-58.1%	-18
	Civil Violation	CV	4	▼	-42.9%	-3
	Show Cause	SC	11_	A	_	+1
	Total		8,120	A	24.2%	+1,580
Civil	Warrant in Debt	WD	1,336	A	+47.8%	+432
CIVII	Garnishment	GA	664	▼	-3.1%	-21
	Unlawful Detainer	UD	206	▼	-29.0%	-84
	Other	OT	136	▼	+20.4%	+23
	Detinue	DT	69	A	+7.8%	+5
	Admin License	AL	62	▼	-4.6%	-3
	Interrogatory	IN	62	A	+34.8%	+16
	Preliminary Protective Order	PP	62	A	+47.6%	+20
	Bond Forfeiture	BF	25	A	+13.6%	+3
	Show Cause	SC	25	A	+92.3%	+12
	Impoundment	IM	22	A	+22.2%	+4
	Abstract	AJ	16	A	+220.0%	+11
	Protective Order	PO	13	\leftrightarrow		-
	Counter Claim	CC	6	A	+50.0%	+2
	Overweight	OC	6	A	+500.0%	+5
	Petition-Restore Arms	PR	5	A	+150.0%	+3
	Capias	CA	1	A	-	+1
	Motion for Judgment	MJ	1	A	-	+1
	Tenants Assertion	TA	1	▼	-87.5%	-7
	Third Party Claim	TH	0	▼	-100.0%	-1
	Total		2,718	A	18.4%	+422
Civil	Temporary Detention Order	TD	112	A	+2.8%	+3
Commitments	Emergency Custody Order	EC	77	▼	-16.3%	-15
Commitments	Mental Commitment	MC	5	▼	-64.3%	-9
	Medical Emergency Temporary Detention Order	MT	1	A	-	+1
	Other	OT	1	A	_	+1
	Petition	PT	0	▼	-100.0%	-1
	Total		196	▼	-9.3%	-20
	GRAND TOTAL		12,986	A	18.0%	+1,979

^{*} Compared to same time period as previous year

^{**} Case Type Categories are defined in the 2017 Virginia Judicial Workload Assessment

January 2024 thru December 2024 Filings (Compared to January 2023 thru December 2023)

Franklin County
District: 22 FIPS: 067

Filings by Major Case Category**				
Category	Summary	Change	% Change	Absolute Change
Felony	427	▼	-15.8%	-80
Garnishment	726	A	-0.7%	-5
General Civil	1,414	A	+44.9%	+438
Infraction/Civil Violation	6,914	A	+23.8%	+1,328
Involuntary Civil Commitments	1	A		0
Landlord /Tenant	207	▼	-30.5%	-91
Misdemeanor	2,527	A	+17.0%	+367
Other	695	A	+0.3%	+2
Protective Orders	75	A	+36.4%	+20
GRAND TOTAL	12,986	A	18.0%	+1,979

^{*} Compared to same time period as previous year

^{**} Case Type Categories are defined in the 2017 Virginia Judicial Workload Assessment

PittsylvaniaDistrict: 22 FIPS: 143

January 2024 thru December 2024 Filings (Compared to January 2023 thru December 2023)

2024 Overall GRAND TOTAL Distribution of Caseload Change* Percentage (%) of Caseload 2023 8.7% 2024 +1,4598% Criminal 8.5% 11,815 Criminal 1,000 10.5% +95 65% 65.0% 7,674 15.8% ▲ +1,04664.0% Civil Civil 2,958 25% 11.8% +312 25.6% 25.0% 2024 **Civil Commitments** 2% 2023 3.4% ▲ **Civil Commitments** 1.7% 1.5% 183 +6 **GRAND TOTAL** 11,815 100% 14.1% ▲ +1,459**GRAND TOTAL** 100% 100%

Division	Case Type Description	Code	Summary	Change	% Change	Absolute Change
Criminal	Misdemeanor	M	614	A	+2.5%	+15
Criminal	Felony	F	261	A	+46.6%	+83
	Capias	CA	69	A	+11.3%	+7
	Show Cause	SC	36	A	+38.5%	+10
	Civil Violation	CV	20	▼	-50.0%	-20
	Total		1,000	A	10.5%	+95
Traffic	Infraction	I	6,309	A	+11.5%	+650
Trainic	Misdemeanor	M	1,308	A	+40.3%	+376
	Capias	CA	32	A	+39.1%	+9
	Felony	F	15	A	+36.4%	+4
	Show Cause	SC	9	A	+200.0%	+6
	Civil Violation	CV	1		_	+1
	Total		7,674	A	15.8%	+1,046
Civil	Warrant in Debt	WD	1,637	A	+27.5%	+353
Civii	Garnishment	GA	764	A	+1.3%	+10
	Unlawful Detainer	UD	259	▼	-20.3%	-66
	Other	OT	122	A	+14.0%	+15
	Preliminary Protective Order	PP	45	A	+45.2%	+14
	Abstract	AJ	26	▼	-25.7%	-9
	Detinue	DT	17	A	+21.4%	+3
	Protective Order	PO	15	\leftrightarrow		-
	Admin License	AL	14	▼	-41.7%	-10
	Impoundment	IM	13	A	+225.0%	+9
	Bond Forfeiture	BF	11	A	+10.0%	+1
	Show Cause	SC	10	A	+100.0%	+5
	Interrogatory	IN	9	▼	-55.0%	-11
	Overweight	OC	4	A	+100.0%	+2
	Tenants Assertion	TA	4	\leftrightarrow		-
	Counter Claim	CC	3	\leftrightarrow		-
	Petition-Restore Arms	PR	3	▼	-50.0%	-3
	Petition to Require Blood Test	BT	1	A	-	+1
	Third Party Claim	TH	1	A	-	+1
	Motion for Judgment	MJ	0	▼	-100.0%	-3
	Total		2,958		11.8%	+312
Civil	Temporary Detention Order	TD	116	A	+20.8%	+20
Commitments	Emergency Custody Order	EC	63	▼	-18.2%	-14
	Mental Commitment	MC	2	\Leftrightarrow		-
	Other	OT	1	\leftrightarrow		-
	Petition	PT	1	A	-	+1
	Medical Emergency Temporary Detention Order	MT	0		-100.0%	-1
	Total		183	A	3.4%	+6
	GRAND TOTAL		11,815	A	14.1%	+1,459

^{*} Compared to same time period as previous year

^{**} Case Type Categories are defined in the 2017 Virginia Judicial Workload Assessment

PittsylvaniaDistrict: 22 FIPS: 143

Filings by Major Case Category**				
Category	Summary	Change	% Change	Absolute Change
Felony	276	A	+46.0%	+87
Garnishment	773	▼	-0.1%	-1
General Civil	1,666	▼	+27.0%	+354
Infraction/Civil Violation	6,334	A	+11.1%	+633
Involuntary Civil Commitments	2	A	+100.0%	+1
Landlord /Tenant	263	▼	-20.1%	-66
Misdemeanor	1,922	A	+25.5%	+391
Other	519	A	+9.7%	+46
Protective Orders	60	A	+30.4%	+14
GRAND TOTAL	11,815	A	14.1%	+1,459

^{*} Compared to same time period as previous year

^{**} Case Type Categories are defined in the 2017 Virginia Judicial Workload Assessment

Roanoke

January 2024 thru December 2024 Filings (Compared to January 2023 thru December 2023)

District: 23 FIPS: 770

2024 Overall GRAND TOTAL Distribution of Caseload Change* Percentage (%) of Caseload 2023 15.0% 2024 +1,02715% 2.7% 🔺 Criminal 14.9% Criminal 4,874 +130 32,654 48% 47.8% 15,596 2.6% +402 48.0% Civil Civil 10,856 33% 5.9% ▲ +609 32.4% 33.2% 2024 -7.9% **▼ Civil Commitments** 4% -114 2023 **Civil Commitments** 4.6% 4.1% 1,328 **GRAND TOTAL** 32,654 100% +1,027 3.2% ▲ **GRAND TOTAL** 100% 100%

Division	Case Type Description	Code	Summary	Change	% Change	Absolute Change
Criminal	Misdemeanor	M	3,440	A	+6.1%	+199
Criminai	Felony	F	1,179	▼	-5.1%	-64
	Capias	CA	121	A	+14.2%	+15
	Show Cause	SC	113	A	+6.6%	+7
	Civil Violation	CV	18	▼	-55.0%	-22
	Motion	MO	2	▼	-71.4%	-5
	Restricted Operators License	RL	1	\leftrightarrow		_
	Total		4,874	A	2.7%	+130
Traffic	Infraction	I	11,658	A	+2.2%	+246
Hanne	Misdemeanor	M	3,658	A	+5.0%	+173
	Felony	F	119	▼	-4.8%	-6
	Show Cause	SC	66	▼	-13.2%	-10
	Civil Violation	CV	46	A	+21.1%	+8
	Capias	CA	19	A	+18.8%	+3
	Motion	MO	16	A	+33.3%	+4
	Restricted Operators License	RL	12	▼	-57.1%	-16
	Other	0	2	\leftrightarrow		-
	Total		15,596		2.6%	+402
Civil	Warrant in Debt	WD	3,769	A	+26.4%	+788
Civii	Unlawful Detainer	UD	2,586	A	+3.9%	+96
	Garnishment	GA	2,358	▼	-6.7%	-170
	Other	OT	485	A	-15.9%	-92
	Detinue	DT	384	▼	-24.4%	-124
	Protective Order	PO	304	A	+26.7%	+64
	Preliminary Protective Order	PP	290	▼	-8.8%	-28
	Interrogatory	IN	226	A	+59.2%	+84
	Show Cause	SC	147	A	+12.2%	+16
	Bond Forfeiture	BF	79	▼	-18.6%	-18
	Admin License	AL	77	▼	-2.5%	-2
	Tenants Assertion	TA	51	A	+15.9%	+7
	Abstract	AJ	41	▼	-26.8%	-15
	Counter Claim	CC	23	A	+109.1%	+12
	Impoundment	IM	15	▼	-28.6%	-6
	Motion for Judgment	MJ	8	A	+100.0%	+4
	Petition-Restore Arms	PR	7	A	+250.0%	+5
	Capias	CA	6	▼	-66.7%	-12
	Total		10,856		5.9%	+609
Civil	Temporary Detention Order	TD	702	A	+9.3%	+60
Commitments	Mental Commitment	MC	272	▼	-25.7%	-94
	Emergency Custody Order	EC	167	▼	-25.8%	-58
	Medical Emergency Temporary Detention Order	MT	139	▼	-11.5%	-18
	Other	OT	48		-7.7%	-4
	Total		1,328	▼	-7.9%	-114
	GRAND TOTAL		32,654	A	3.2%	+1,027

^{*} Compared to same time period as previous year

^{**} Case Type Categories are defined in the 2017 Virginia Judicial Workload Assessment

Roanoke
District: 23 FIPS: 770

Filings by Major Case Category**				
Category	Summary	Change	% Change	Absolute Change
Felony	1,298	▼	-5.1%	-70
Garnishment	2,584	A	-3.2%	-86
General Civil	4,213	A	+19.4%	+684
Infraction/Civil Violation	11,724	▼	+2.0%	+232
Involuntary Civil Commitments	48	▼	-7.7%	-4
Landlord /Tenant	2,637	A	+4.1%	+103
Misdemeanor	7,111	▼	+5.3%	+356
Other	2,445	▼	-8.4%	-224
Protective Orders	594	A	+6.5%	+36
GRAND TOTAL	32,654	A	3.2%	+1,027

^{*} Compared to same time period as previous year

^{**} Case Type Categories are defined in the 2017 Virginia Judicial Workload Assessment

January 2024 thru December 2024 Filings (Compared to January 2023 thru December 2023)

Roanoke County
District: 23 FIPS: 161

2024 Overall GRAND TOTAL Distribution of Caseload Change* Percentage (%) of Caseload 2024 <u>2023</u> +3,789 10% 10.3% Criminal 2,672 4.1% ▲ +105 Criminal 11.6% 25,944 68% 68.0% 17,642 18.8% ▲ +2,79567.0% Civil Civil 4,509 17% 20.5% +768 16.9% 17.4% 2024 **Civil Commitments** 4% 2023 1,121 12.1% +121 **Civil Commitments** 4.5% 4.3% **GRAND TOTAL** 25,944 100% +3,789 17.1% ▲ **GRAND TOTAL** 100% 100%

			_			
Division	Case Type Description	Code	Summary	Change	% Change	Absolute Change
Criminal	Misdemeanor	M	1,796	A	+5.8%	+99
	Felony	F	618	<u> </u>	+0.8%	+5
	Capias	CA	146	▼	-4.6%	-7
	Show Cause	SC	86	A	+16.2%	+12
	Civil Violation	CV	26	<u>▼</u>	-13.3%	-4
	Total		2,672	A	4.1%	+105
Traffic	Infraction	I	13,420	A	+18.3%	+2,079
- Traffic	Misdemeanor	M	3,934	A	+23.3%	+743
	Show Cause	SC	98	▼	-17.6%	-21
	Capias	CA	95	▼	-2.1%	-2
	Felony	F	44	A	+4.8%	+2
	Civil Violation	CV	41	▼	-6.8%	-3
	Restricted Operators License	RL	9	▼	-30.8%	-4
	Other	0	1_			+1
	Total		17,642		18.8%	+2,795
Civil	Warrant in Debt	WD	2,056	A	+40.7%	+595
CIVII	Garnishment	GA	943	A	+12.4%	+104
	Unlawful Detainer	UD	695	▼	-2.7%	-19
	Other	ОТ	153	A	+14.2%	+19
	Preliminary Protective Order	PP	121	A	+70.4%	+50
	Admin License	AL	112	▼	-18.2%	-25
	Interrogatory	IN	103	A	+49.3%	+34
	Protective Order	РО	97	A	+51.6%	+33
	Bond Forfeiture	BF	65	▼	-17.7%	-14
	Show Cause	SC	62	A	+17.0%	+9
	Abstract	AJ	36		+24.1%	+7
	Impoundment	IM	25	▼	-46.8%	-22
	Detinue	DT	11	V	-26.7%	-4
	Counter Claim	CC	8	A	+166.7%	+5
	Third Party Claim	TH	6	A	-	+6
	Petition-Restore Arms	PR	5	<u> </u>	+150.0%	+3
	Tenants Assertion	TA	5	V	-70.6%	-12
	Capias	CA	2	\leftrightarrow	22.22	-
	Motion for Judgment	MJ	2	Y	-33.3%	-1
	Cross Claim	CR	1	<u> </u>	-	+1
	Distress Seizure	DS	1		100.007	+1
	Overweight	ОС	0	<u> </u>	-100.0%	-2
	Total		4,509		20.5%	+768
Civil	Mental Commitment	MC	641	A	+3.7%	+23
Commitments	Temporary Detention Order	TD	245	A	+38.4%	+68
	Other	ОТ	149	A	+17.3%	+22
	Emergency Custody Order	EC	85	A	+9.0%	+7
	Medical Emergency Temporary Detention Order	MT	1	<u> </u>		+1
	Total		1,121	A	12.1%	+121
	GRAND TOTAL		25,944	A	17.1%	+3,789

^{*} Compared to same time period as previous year

^{**} Case Type Categories are defined in the 2017 Virginia Judicial Workload Assessment

January 2024 thru December 2024 Filings (Compared to January 2023 thru December 2023)

Roanoke County
District: 23 FIPS: 161

Filings by Major Case Category**				
Category	Summary	Change	% Change	Absolute Change
Felony	662	A	+1.1%	+7
Garnishment	1,046	A	+15.2%	+138
General Civil	2,097	A	+39.7%	+596
Infraction/Civil Violation	13,488	A	+18.1%	+2,071
Involuntary Civil Commitments	149	A	+17.3%	+22
Landlord /Tenant	700	▼	-4.2%	-31
Misdemeanor	5,739	▼	+17.1%	+838
Other	1,845	A	+3.7%	+65
Protective Orders	218	A	+61.5%	+83
GRAND TOTAL	25,944	A	17.1%	+3,789

^{*} Compared to same time period as previous year

^{**} Case Type Categories are defined in the 2017 Virginia Judicial Workload Assessment

Salem

January 2024 thru December 2024 Filings (Compared to January 2023 thru December 2023)

District: 23 FIPS: 775

2024 Overall GRAND TOTAL	Distribution of Caseload	1		Change*		Percentage (%) of Caselo	Percentage (%) of Caseload	
8,593 +680	Criminal Traffic	1,530 4.377	18% 51%	14.5% ▲ 6.8% ▲	+194 +280	Criminal Traffic	<u>2023</u> 16.9% 51.8%	2024 17.8% 50.9%
2024	Civil	1,936	23%	15.5% ▲	+260	Civil	21.2%	22.5%
2023	Civil Commitments	750	9%	-6.7% ▼	-54	Civil Commitments	10.2%	8.7%
	GRAND TOTAL	8,593	100%	8.6% ▲	+680	GRAND TOTAL	100%	100%

Filings by Division & Code

Division	Case Type Description	Code	Summary	Change	% Change	Absolute Change
Criminal	Misdemeanor	M	1,048	A	+22.4%	+192
Crimina	Felony	F	311	A	+1.0%	+3
	Capias	CA	71	▼	-4.1%	-3
	Show Cause	SC	69	A	+3.0%	+2
	Civil Violation	CV	31	\Leftrightarrow		-
	Total		1,530	A	14.5%	+194
Traffic	Infraction	I	3,455	A	+4.4%	+147
Harric	Misdemeanor	M	854	A	+20.3%	+144
	Show Cause	SC	40	▼	-14.9%	-7
	Capias	CA	14	A	+16.7%	+2
	Felony	F	14	▼	-17.6%	-3
	Restricted Operators License	RL	0_		-100.0%	-3
	Total		4,377	A	6.8%	+280
Civil	Warrant in Debt	WD	806	A	+62.2%	+309
0.0	Unlawful Detainer	UD	347	▼	-26.5%	-125
	Garnishment	GA	343	A	+3.9%	+13
	Other	ОТ	93	A	+6.9%	+6
	Detinue	DT	81	▼	-8.0%	-7
	Admin License	AL	75	A	+10.3%	+7
	Interrogatory	IN	42	A	+90.9%	+20
	Preliminary Protective Order	PP	39	A	+44.4%	+12
	Protective Order	РО	31	A	+24.0%	+6
	Show Cause	SC	30	A	+130.8%	+17
	Impoundment	IM	17	A	+30.8%	+4
	Abstract	AJ	11	▼	-45.0%	-9
	Bond Forfeiture	BF	9	A	+50.0%	+3
	Tenants Assertion	TA	5	\leftrightarrow		-
	Motion for Judgment	MJ	2	A	-	+2
	Petition-Restore Arms	PR	2	\leftrightarrow		-
	Capias	CA	1	\leftrightarrow		=
	Petition to Require Blood Test	ВТ	1	A	-	+1
	Restricted Operators License	RL	1 000		15.5%	+1
	Total		1,936			+260
Civil	Mental Commitment	MC	470		-3.7%	-18
Commitments	Temporary Detention Order	TD	182	<u></u>	-15.0%	-32
	Emergency Custody Order	EC	45	V	-11.8%	-6 . 11
	Other	OT	38		+40.7%	+11
	Medical Emergency Temporary Detention Order	MT	14	V	-39.1%	-9
	Medical Emergency Custody Order	ME	750	→ ▼	-6.7%	-
	Total		750		-6.7%	-54
	GRAND TOTAL		8,593	A	8.6%	+680

Category	Summary	Change	% Change	Absolute Change
Felony	325	\blacksquare		0
Garnishment	385	A	+9.4%	+33
General Civil	899	A	+51.1%	+304

^{*} Compared to same time period as previous year

^{**} Case Type Categories are defined in the 2017 Virginia Judicial Workload Assessment

CPSS - GCMS CASELOAD STATISTICS OF T	THE GENERAL DISTRICT COURTS
---	-----------------------------

January 2024 thru December 2024 Filings (Compared to January 2023 thru December 2023)

Salem
District: 23 FIPS: 775

			•	
Infraction/Civil Violation	3,486	A	+4.4%	+147
Involuntary Civil Commitments	38	A	+40.7%	+11
Landlord /Tenant	352	▼	-26.2%	-125
Misdemeanor	1,903	A	+21.3%	+334
Other	1,135	A	-3.6%	-42
Protective Orders	70	A	+34.6%	+18
GRAND TOTAL	8,593	A	8.6%	+680

^{*} Compared to same time period as previous year

Amherst

January 2024 thru December 2024 Filings (Compared to January 2023 thru December 2023)

District: 24 FIPS: 009

2024 Overall GRAND TOTAL Distribution of Caseload Change* Percentage (%) of Caseload 2023 15.0% 2024 +3,669 10% 10.3% Criminal 1,162 1.4% ▲ +16 Criminal 11,284 73% 8,261 78.5% ▲ +3,633 60.8% 73.2% Civil Civil 1,755 16% 1.7% ▲ +29 22.7% 15.6% 2024 **Civil Commitments** 1% -7.8% **▼** 0.9% 106 **Civil Commitments** 1.5% 2023 **GRAND TOTAL** 11,284 100% 48.2% ▲ +3,669 **GRAND TOTAL** 100% 100%

Division	Case Type Description	Code	Summary	Change	% Change	Absolute Change
Criminal	Misdemeanor	M	626	A	+5.2%	+31
Criminai	Felony	F	310	A	+0.6%	+2
	Show Cause	SC	123	A	+4.2%	+5
	Capias	CA	90	▼	-12.6%	-13
	Motion	MO	6	▼	-53.8%	-7
	Civil Violation	CV	5	▼	-44.4%	-4
	Restricted Operators License	RL	2	A	-	+2
	Total		1,162	A	1.4%	+16
Traffic	Infraction	I	6,675	A	+71.9%	+2,793
Haine	Misdemeanor	M	1,481	A	+130.7%	+839
	Show Cause	SC	39	▼	-17.0%	-8
	Capias	CA	33	A	+32.0%	+8
	Felony	F	16	A	+77.8%	+7
	Civil Violation	CV	11	▼	-21.4%	-3
	Motion	MO	5	▼	-37.5%	-3
	Restricted Operators License	RL	1	\leftrightarrow		-
	Total		8,261		78.5%	+3,633
Civil	Warrant in Debt	WD	807	A	+49.7%	+268
Civii	Garnishment	GA	422	▼	-12.3%	-59
	Unlawful Detainer	UD	172	▼	-43.8%	-134
	Other	OT	82	A	-8.9%	-8
	Preliminary Protective Order	PP	55	▼	-6.8%	-4
	Protective Order	PO	44	↔		-
	Admin License	AL	42	▼	-14.3%	-7
	Detinue	DT	41	▼	-10.9%	-5
	Interrogatory	IN	34	<u> </u>	-19.0%	-8
	Show Cause	SC	20	▼	-9.1%	-2
	Bond Forfeiture	BF	14	▼	-33.3%	-7
	Abstract	AJ	7	▼	-56.3%	-9
	Motion for Judgment	MJ	5	A	+400.0%	+4
	Impoundment	IM	4	V	-33.3%	-2
	Capias	CA	3	A	+50.0%	+1
	Petition-Restore Arms	PR	2	A	+100.0%	+1
	Tenants Assertion	TA	1	\leftrightarrow	4 = 0.	
	Total		1,755		1.7%	+29
Civil	Temporary Detention Order	TD	83	▼	-14.4%	-14
Commitments	Emergency Custody Order	EC	22	A	+46.7%	+7
	Mental Commitment	MC	1	↔	400.05	-
	Medical Emergency Temporary Detention Order	MT	0	▼	-100.0%	-1
	Petition	PT	0		-100.0%	-1
	Total		106	V	-7.8%	-9
	GRAND TOTAL		11,284	A	48.2%	+3,669

^{*} Compared to same time period as previous year

^{**} Case Type Categories are defined in the 2017 Virginia Judicial Workload Assessment

Amherst
District: 24 FIPS: 009

Filings by Major Case Category**				
Category	Summary	Change	% Change	Absolute Change
Felony	326	A	+2.8%	+9
Garnishment	456	▼	-12.8%	-67
General Civil	871	A	+44.9%	+270
Infraction/Civil Violation	6,691	A	+71.3%	+2,786
Involuntary Civil Commitments	0	▼	-100.0%	-1
Landlord /Tenant	173	▼	-43.6%	-134
Misdemeanor	2,110	A	+70.4%	+872
Other	558	▼	-10.0%	-62
Protective Orders	99	▼	-3.9%	-4
GRAND TOTAL	11,284	A	48.2%	+3,669


^{*} Compared to same time period as previous year

^{**} Case Type Categories are defined in the 2017 Virginia Judicial Workload Assessment

Bedford

January 2024 thru December 2024 Filings (Compared to January 2023 thru December 2023)

District: 24 FIPS: 019



Filings by Division & Code

Division	Case Type Description	Code	Summary	Change	% Change	Absolute Change
Criminal	Misdemeanor	M	1,098	▼	-3.5%	-40
Criminal	Felony	F	540	A	+1.3%	+7
	Capias	CA	160	A	+0.6%	+1
	Show Cause	SC	136	▼	-36.4%	-78
	Civil Violation	CV	34	▼	-62.2%	-56
	Total		1,968	▼	-7.8%	-166
Traffic	Infraction	I	3,624	▼	-3.4%	-129
Hallic	Misdemeanor	M	952	A	+1.0%	+9
	Show Cause	SC	195	A	+8.3%	+15
	Capias	CA	111	▼	-25.5%	-38
	Felony	F	27	\Leftrightarrow		-
	Civil Violation	CV	5	A	+150.0%	+3
	Restricted Operators License	RL	1	\leftrightarrow		-
	Total		4,915	▼	-2.8%	-140
Civil	Warrant in Debt	WD	1,834	A	+39.6%	+520
Civii	Garnishment	GA	822	A	+22.7%	+152
	Unlawful Detainer	UD	240	▼	-12.1%	-33
	Other	OT	132	▼	-27.1%	-49
	Preliminary Protective Order	PP	124	A	+7.8%	+9
	Protective Order	PO	98	A	+18.1%	+15
	Interrogatory	IN	83	A	+33.9%	+21
	Impoundment	IM	69	A	+30.2%	+16
	Detinue	DT	49	▼	-23.4%	-15
	Show Cause	SC	35	▼	-14.6%	-6
	Admin License	AL	30	▼	-31.8%	-14
	Abstract	AJ	16	▼	-38.5%	-10
	Bond Forfeiture	BF	16	A	+1,500.0%	+15
	Capias	CA	3	▼	-62.5%	-5
	Tenants Assertion	TA	2	▼	-66.7%	-4
	Counter Claim	CC	1	▼	-90.0%	-9
	Overweight	OC	0	▼	-100.0%	-1
	Petition-Restore Arms	PR	0	▼	-100.0%	-4
	Restricted Operators License	RL	0	▼	-100.0%	-2
	Third Party Claim	TH	0	▼	-100.0%	-1
	Total		3,554	A	20.1%	+595
Civil	Temporary Detention Order	TD	107	A	+30.5%	+25
Commitments	Emergency Custody Order	EC	74	A	+10.4%	+7
Communicine its	Medical Emergency Temporary Detention Order	MT	0	▼	-100.0%	-1
	Total		181	A	20.7%	+31
	GRAND TOTAL		10,618	A	3.1%	+320

Category	Summary	Change	% Change	Absolute Change
Felony	567	A	+1.3%	+7
Garnishment	905	A	+23.6%	+173
General Civil	1,895	▼	+34.7%	+488

^{*} Compared to same time period as previous year

^{**} Case Type Categories are defined in the 2017 Virginia Judicial Workload Assessment

CPSS - GCMS CASELOAD STATISTICS OF THE GENERAL DISTRICT COURTS
January 2024 thru December 2024 Filings (Compared to January 2023 thru December 2023)

BedfordDistrict: 24 FIPS: 019

Infraction/Civil Violation	3,663	▼	-4.8%	-183
Landlord /Tenant	242	▼	-13.3%	-37
Misdemeanor	2,051	▼	-1.6%	-33
Other	1,073	A	-10.0%	-119
Protective Orders	222	A	+12.1%	+24
GRAND TOTAL	10,618	A	3.1%	+320

^{*} Compared to same time period as previous year

Campbell District: 24 FIPS: 031

January 2024 thru December 2024 Filings (Compared to January 2023 thru December 2023)

2024 Overall GRAND TOTAL Distribution of Caseload Change* Percentage (%) of Caseload 2023 14.0% <u>2024</u> +1,10213% 12.9% Criminal **Criminal** 1,438 2.5% 🛦 +35 11,123 54% 46.9% 53.7% 5,977 27.1% +1,276Civil Civil 3,587 32% -6.1% **▼** -234 38.1% 32.2% 2024 **Civil Commitments** 1% 26.0% ▲ 2023 +25 **Civil Commitments** 1.0% 121 <u>1.1%</u> **GRAND TOTAL** 11,123 100% +1,102 11.0% **GRAND TOTAL** 100% 100%

Division	Case Type Description	Code	Summary	Change	% Change	Absolute Change
Criminal	Misdemeanor	M	763	▼	-11.8%	-102
Criminal	Felony	F	396	A	+29.4%	+90
	Show Cause	SC	129	A	+11.2%	+13
	Capias	CA	98	A	+38.0%	+27
	Civil Violation	CV	33	A	+65.0%	+13
	Restricted Operators License	RL	19	▼	-20.8%	-5
	Motion	MO	0		-100.0%	-1
	Total		1,438	A	2.5%	+35
Traffic	Infraction	I	4,885	A	+27.3%	+1,049
Hanne	Misdemeanor	M	940	A	+26.2%	+195
	Show Cause	SC	66	A	+32.0%	+16
	Capias	CA	45	A	+25.0%	+9
	Felony	F	23	A	+9.5%	+2
	Civil Violation	CV	9	A	+50.0%	+3
	Restricted Operators License	RL	8	A	+33.3%	+2
	Motion	MO	1	\leftrightarrow		-
	Total		5,977		27.1%	+1,276
Civil	Warrant in Debt	WD	1,869	▼	-6.1%	-121
Civii	Garnishment	GA	611	A	+10.9%	+60
	Unlawful Detainer	UD	558	▼	-19.1%	-132
	Other	OT	136	A	-12.8%	-20
	Preliminary Protective Order	PP	92	▼	-19.3%	-22
	Interrogatory	IN	56	A	+16.7%	+8
	Admin License	AL	51	A	+21.4%	+9
	Impoundment	IM	44	<u> </u>	+46.7%	+14
	Protective Order	РО	41		-39.7%	-27
	Detinue	DT	40	V	-11.1%	-5
	Show Cause	SC	30	A	+42.9%	+9
	Bond Forfeiture	BF	23	↔	20.20/	-
	Abstract	AJ	17	V	-29.2%	-7
	Counter Claim	CC PR	5	★ ↔	+150.0%	+3
	Petition-Restore Arms	CA	5	→ A	LEO 00/	- 1
	Capias Tenants Assertion	TA	3	A	+50.0%	+1
	Cross Claim	CR	3	× A	-30.0%	-5 +1
	Motion for Judgment	MJ	1	—	-50.0%	-1
	Third Party Claim	TH	1	\leftrightarrow	-30.076	-1
	Overweight	OC	0	▼	-100.0%	-1
	Total	- 00	3,587	<u> </u>	-6.1%	-234
			<u> </u>	<u> </u>		
Civil	Temporary Detention Order	TD EC	75 45	A	+56.3% -6.3%	+27
Commitments	Emergency Custody Order		45		-6.3%	-3
	Medical Emergency Temporary Detention Order	MT	121	A	26.0%	+1
	Total		121		20.0%	+25
	GRAND TOTAL		11,123	A	11.0%	+1,102

^{*} Compared to same time period as previous year

^{**} Case Type Categories are defined in the 2017 Virginia Judicial Workload Assessment

January 2024 thru December 2024 Filings (Compared to January 2023 thru December 2023)

CampbellDistrict: 24 FIPS: 031

Filings by Major Case Category**				
Category	Summary	Change	% Change	Absolute Change
Felony	419	A	+28.1%	+92
Garnishment	667	A	+11.4%	+68
General Civil	1,932	▼	-5.9%	-122
Infraction/Civil Violation	4,927	A	+27.5%	+1,064
Landlord /Tenant	561	▼	-19.4%	-135
Misdemeanor	1,730	A	+5.5%	+90
Other	754	A	+14.2%	+94
Protective Orders	133	▼	-26.9%	-49
GRAND TOTAL	11,123	A	11.0%	+1,102

^{*} Compared to same time period as previous year

^{**} Case Type Categories are defined in the 2017 Virginia Judicial Workload Assessment

Lynchburg District: 24 FIPS: 680

January 2024 thru December 2024 Filings (Compared to January 2023 thru December 2023)

2024 Overall GRAND TOTAL Distribution of Caseload Percentage (%) of Caseload Change* 2024 23.0% 2023 23.3% -1,124 23% -6.4% **T** Criminal Criminal 4,879 -332 21,222 32% 31.7% 6,725 -20.4% **T** -1,72437.8% Civil Civil 8,594 40% 12.7% ▲ +968 34.1% 40.5% 2024 **Civil Commitments** 5% -36 2023 1,024 -3.4% **▼ Civil Commitments** 4.7% 4.8% **GRAND TOTAL** 100% -1,124 21,222 -5.0% **▼ GRAND TOTAL** 100% 100%

Division	Case Type Description	Code	Summary	Change	% Change	Absolute Change
Criminal	Misdemeanor	M	2,739	▼	-2.8%	-78
Cililina	Felony	F	1,302	▼	-6.0%	-83
	Capias	CA	396	▼	-16.5%	-78
	Show Cause	SC	358	▼	-20.1%	-90
	Civil Violation	CV	45	▼	-2.2%	-1
	Motion	MO	39		-4.9%	-2
	Total		4,879	▼	-6.4%	-332
Traffic	Infraction	I	4,636	▼	-24.6%	-1,514
	Misdemeanor	M	1,844	▼	-8.8%	-178
	Show Cause	SC	111	▼	-9.0%	-11
	Capias	CA	84	▼	-4.5%	-4
	Felony	F	39	▼	-4.9%	-2
	Civil Violation	CV	4	▼	-33.3%	-2
	Restricted Operators License	RL	4	▼	-71.4%	-10
	Motion	MO	2	▼	-33.3%	-1
	Other	0	1	▼	-66.7%	-2
	Total		6,725	▼	-20.4%	-1,724
Civil	Warrant in Debt	WD	3,432	A	+31.7%	+827
CIVII	Unlawful Detainer	UD	1,637	▼	-0.7%	-11
	Garnishment	GA	1,503	A	+15.3%	+199
	Detinue	DT	468	▼	-6.4%	-32
	Other	OT	425	▼	-5.6%	-25
	Preliminary Protective Order	PP	257	A	+4.5%	+11
	Protective Order	PO	172	▼	-2.8%	-5
	Interrogatory	IN	159	▼	-10.2%	-18
	Bond Forfeiture	BF	122	A	+15.1%	+16
	Impoundment	IM	113	▼	-18.7%	-26
	Show Cause	SC	90	A	+21.6%	+16
	Admin License	AL	77	▼	-20.6%	-20
	Abstract	AJ	76	A	+68.9%	+31
	Capias	CA	20	A	+33.3%	+5
	Tenants Assertion	TA	16	A	+6.7%	+1
	Counter Claim	CC	8	▼	-33.3%	-4
	Motion for Judgment	MJ	7	▼	-41.7%	-5
	Petition-Restore Arms	PR	7	A	+75.0%	+3
	Third Party Claim	TH	3	A	-	+3
	Cross Claim	CR	1	A	-	+1
	Distress Seizure	DS	1_		-	+1
	Total		8,594	A	12.7%	+968
Civil	Mental Commitment	MC	436	A	+16.0%	+60
Commitments	Temporary Detention Order	TD	337	▼	-12.7%	-49
	Emergency Custody Order	EC	240	▼	-16.4%	-47
	Medical Emergency Temporary Detention Order	MT	5	▼	-28.6%	-2
	Petition	PT	5	A	+400.0%	+4
	Medical Emergency Custody Order	ME	1_		-66.7%	-2
	Total		1,024	▼	-3.4%	-36
	GRAND TOTAL		21,222	▼	-5.0%	-1,124

^{*} Compared to same time period as previous year

^{**} Case Type Categories are defined in the 2017 Virginia Judicial Workload Assessment

January 2024 thru December 2024 Filings (Compared to January 2023 thru December 2023)

LynchburgDistrict: 24 FIPS: 680

Filings by Major Case Category**				
Category	Summary	Change	% Change	Absolute Change
Felony	1,341	▼	-6.0%	-85
Garnishment	1,662	A	+12.2%	+181
General Civil	3,948	A	+24.2%	+770
Infraction/Civil Violation	4,686	▼	-24.5%	-1,519
Involuntary Civil Commitments	5	A	+400.0%	+4
Landlord /Tenant	1,653	A	-0.6%	-10
Misdemeanor	4,587	▼	-5.5%	-266
Other	2,911	A	-6.6%	-205
Protective Orders	429	A	+1.4%	+6
GRAND TOTAL	21,222	▼	-5.0%	-1,124

^{*} Compared to same time period as previous year

January 2024 thru December 2024 Filings (Compared to January 2023 thru December 2023)

Nelson

District: 24 FIPS: 125

2024 Overall GRAND TOTAL	Distribution of Caseload			Change* Percentage (%) of Caseload		oad		
5,841 +1,072	Criminal	619	11%	3.9% ▲	+23	Criminal	<u>2023</u> 12.5%	2024 10.6%
	Traffic	4,584	78%	29.1% ▲	+1,033	Traffic	74.5%	78.5%
2024	Civil	564	10%	1.8% ▲	+10	Civil	11.6%	9.7%
2023	Civil Commitments	74	1%	8.8% ▲	+6	Civil Commitments	1.4%	1.3%
	GRAND TOTAL	5,841	100%	22.5% ▲	+1,072	GRAND TOTAL	100%	100%

Filings by Division & Code

Division	Case Type Description	Code	Summary	Change	% Change	Absolute Change
	Misdemeanor	M	420	△	+12.6%	+47
Criminal	Felony	F	118		-30.6%	-52
	Show Cause	SC	42	À	+40.0%	+12
	Capias	CA	29	_	+107.1%	+15
	Civil Violation	CV	10	_	+11.1%	+1
	Total		619	<u> </u>	3.9%	+23
Traffic	Infraction	I	3,915	A	+36.6%	+1,049
Trairie	Misdemeanor	M	638	▼	-2.3%	-15
	Capias	CA	12	\leftrightarrow		_
	Show Cause	SC	10	▼	-16.7%	-2
	Felony	F	5	\leftrightarrow		-
	Civil Violation	CV	3	A	+200.0%	+2
	Restricted Operators License	RL	1	▼	-50.0%	-1
	Total		4,584	A	29.1%	+1,033
Civil	Warrant in Debt	WD	293	A	+37.6%	+80
CIVII	Garnishment	GA	123	▼	-12.1%	-17
	Unlawful Detainer	UD	32	▼	-11.1%	-4
	Other	OT	30	▼	-28.6%	-12
	Preliminary Protective Order	PP	24	▼	-29.4%	-10
	Protective Order	PO	23	A	+4.5%	+1
	Admin License	AL	15	▼	-63.4%	-26
	Abstract	AJ	6	▼	-33.3%	-3
	Detinue	DT	6	A	+200.0%	+4
	Impoundment	IM	4	A	+300.0%	+3
	Bond Forfeiture	BF	3	A	+200.0%	+2
	Interrogatory	IN	2	\Leftrightarrow		-
	Overweight	OC	2	A	+100.0%	+1
	Motion for Judgment	MJ	1	▼	-80.0%	-4
	Counter Claim	CC	0	▼	-100.0%	-1
	Petition-Restore Arms	PR	0	▼	-100.0%	-1
	Restricted Operators License	RL	0	▼	-100.0%	-1
	Show Cause	SC	0	▼	-100.0%	-2
	Total		564	A	1.8%	+10
Civil	Temporary Detention Order	TD	48	A	+14.3%	+6
Commitments	Emergency Custody Order	EC	26	\leftrightarrow		-
Committee	Total		74	A	8.8%	+6
	GRAND TOTAL		5,841	A	22.5%	+1,072

Category	Summary	Change	% Change	Absolute Change
Felony	123	▼	-29.7%	-52
Garnishment	125	▼	-12.0%	-17
General Civil	301	A	+35.6%	+79
Infraction/Civil Violation	3,930	A	+36.6%	+1,053
Landlord /Tenant	32	▼	-11.1%	-4
Misdemeanor	1,059	▼	+2.9%	+30

^{*} Compared to same time period as previous year

^{**} Case Type Categories are defined in the 2017 Virginia Judicial Workload Assessment

CPSS - GCMS	CASELOAD	STATISTICS O	F THE GENERAL	DISTRICT COURTS
--------------------	-----------------	--------------	---------------	------------------------

Nelson
District: 24 FIPS: 125

Other	224	A	-3.4%	-8
Protective Orders	47	•	-16.1%	-9
GRAND TOTAL	5,841	A	22.5%	+1,072

^{*} Compared to same time period as previous year

AlleghanyDistrict: 25 FIPS: 005

January 2024 thru December 2024 Filings (Compared to January 2023 thru December 2023)

2024 Overall GRAND TOTAL	Distribution of Caseload			Change*		Percentage (%) of Caselo	Percentage (%) of Caseload	
9,884 +833	Criminal Traffic	1,136 6.995	11% 71%	-7.8% ▼ 10.8% ▲	-96 +683	Criminal Traffic	2023 13.6% 69.7%	2024 11.5% 70.8%
2024	Civil Commitments	1,362 391	14% 4%	17.2% ▲ 13.3% ▲	+200 +46	Civil Commitments	12.8% 3.8%	13.8% 4.0%
	GRAND TOTAL	9,884	100%	9.2% ▲	+833	GRAND TOTAL	100%	100%

Filings by Division & Code

Division	Case Type Description	Code	Summary	Change	% Change	Absolute Change
Criminal	Misdemeanor	M	609	▼	-12.9%	-90
Criminal	Felony	F	416	▼	-1.4%	-6
	Capias	CA	65	▼	-1.5%	-1
	Show Cause	SC	26	A	+4.0%	+1
	Civil Violation	CV	20	A	+5.3%	+1
	Restricted Operators License	RL	0	▼	-100.0%	-1
	Total		1,136	▼	-7.8%	-96
Traffic	Infraction	I	5,773	A	+12.6%	+645
Hailic	Misdemeanor	M	1,104	A	+1.6%	+17
	Capias	CA	90	A	+11.1%	+9
	Show Cause	SC	19	A	+171.4%	+12
	Civil Violation	CV	5	A	+66.7%	+2
	Felony	F	4	▼	-33.3%	-2
	Total		6,995	A	10.8%	+683
Civil	Warrant in Debt	WD	596	A	+49.4%	+197
Civii	Garnishment	GA	291	A	+3.9%	+11
	Unlawful Detainer	UD	157	▼	-16.9%	-32
	Other	OT	98	▼	+4.3%	+4
	Preliminary Protective Order	PP	50	A	+28.2%	+11
	Detinue	DT	48	▼	-30.4%	-21
	Protective Order	PO	41	A	+17.1%	+6
	Admin License	AL	36	A	+9.1%	+3
	Interrogatory	IN	10	A	+150.0%	+6
	Show Cause	SC	10	A	+233.3%	+7
	Overweight	OC	9	A	-	+9
	Impoundment	IM	5	▼	-16.7%	-1
	Abstract	AJ	3	▼	-25.0%	-1
	Counter Claim	CC	3	A	+200.0%	+2
	Bond Forfeiture	BF	2	A	-	+2
	Petition-Restore Arms	PR	2	\leftrightarrow		-
	Tenants Assertion	TA	1	V	-50.0%	-1
	Capias	CA	0		-100.0%	-2
	Total		1,362	A	17.2%	+200
Civil	Mental Commitment	MC	121	▼	-4.7%	-6
Commitments	Other	OT	108	A	+50.0%	+36
	Temporary Detention Order	TD	92	A .	+8.2%	+7
	Emergency Custody Order	EC	65	A	+10.2%	+6
	Medical Emergency Temporary Detention Order	MT	5	A	+150.0%	+3
	Total		391	A	13.3%	+46
	GRAND TOTAL		9,884	A	9.2%	+833

Category	Summary	Change	% Change	Absolute Change
Felony	420	▼	-1.9%	-8
Garnishment	301	A	+6.0%	+17
General Civil	649	▼	+36.9%	+175

^{*} Compared to same time period as previous year

^{**} Case Type Categories are defined in the 2017 Virginia Judicial Workload Assessment

	ΑI	leghan	y
District:	25	FIPS: 00	15

Infraction/Civil Violation	5,807	A	+12.8%	+657
Involuntary Civil Commitments	108	A	+50.0%	+36
Landlord /Tenant	158	▼	-17.3%	-33
Misdemeanor	1,713	▼	-4.1%	-74
Other	637	A	+7.8%	+46
Protective Orders	91	A	+23.0%	+17
GRAND TOTAL	9,884	A	9.2%	+833

^{*} Compared to same time period as previous year

^{**} Case Type Categories are defined in the 2017 Virginia Judicial Workload Assessment

Augusta

January 2024 thru December 2024 Filings (Compared to January 2023 thru December 2023)

District: 25 FIPS: 015

2024 Overall GRAND TOTAL Distribution of Caseload Change* Percentage (%) of Caseload 2023 13.3% 2024 +4,200 11% 7.4% ▲ Criminal 11.4% Criminal 2,405 +166 21,006 72.1% 72% 15,137 32.5% ▲ +3,711 68.0% Civil Civil 2,683 13% 14.6% ▲ +342 13.9% 12.8% 2024 **Civil Commitments** 4% 2023 -2.4% **T** -19 **Civil Commitments** 4.8% <u> 781</u> 3.7% **GRAND TOTAL** 21,006 100% +4,200 25.0% 🔺 **GRAND TOTAL** 100% 100%

Division	Case Type Description	Code	Summary	Change	% Change	Absolute Change
Criminal	Misdemeanor	M	1,242	A	+17.3%	+183
Criminal	Felony	F	639	▼	-2.7%	-18
	Capias	CA	272	A	+1.1%	+3
	Show Cause	SC	170	▼	-7.6%	-14
	Civil Violation	CV	81	A	+15.7%	+11
	Restricted Operators License	RL	1	A	-	+1
	Total		2,405	A	7.4%	+166
Traffic	Infraction	I	12,739	A	+36.5%	+3,406
Traffic	Misdemeanor	M	2,228	A	+16.2%	+310
	Capias	CA	81	▼	-8.0%	-7
	Show Cause	SC	41	▼	-12.8%	-6
	Felony	F	32	▼	-5.9%	-2
	Other	0	11	A	+1,000.0%	+10
	Civil Violation	CV	5	\leftrightarrow		-
	Total		15,137	A	32.5%	+3,711
Civil	Warrant in Debt	WD	1,218	A	+26.6%	+256
CIVII	Garnishment	GA	569	A	+4.8%	+26
	Unlawful Detainer	UD	386	A	+4.0%	+15
	Other	ОТ	157	▼	+9.8%	+14
	Admin License	AL	104	A	+82.5%	+47
	Preliminary Protective Order	PP	74	▼	-8.6%	-7
	Detinue	DT	41	A	+24.2%	+8
	Protective Order	PO	27	▼	-3.6%	-1
	Zoning Violation	ZO	19	A	-	+19
	Abstract	AJ	18	▼	-33.3%	-9
	Interrogatory	IN	18	▼	-47.1%	-16
	Show Cause	SC	17	A	+41.7%	+5
	Impoundment	IM	12	▼	-57.1%	-16
	Motion for Judgment	MJ	8	A	+14.3%	+1
	Petition-Restore Arms	PR	6	▼	-14.3%	-1
	Counter Claim	CC	4	A	+100.0%	+2
	Tenants Assertion	TA	2	\leftrightarrow		-
	Bond Forfeiture	BF	1	A	-	+1
	Detinue Seizure	DZ	1	A	-	+1
	Overweight	OC	1	\leftrightarrow		-
	Capias	CA	0	▼	-100.0%	-2
	Restricted Operators License	RL	0		-100.0%	-1
	Total		2,683		14.6%	+342
Civil	Mental Commitment	MC	322	▼	-9.3%	-33
Commitments	Temporary Detention Order	TD	212	A	+8.7%	+17
	Emergency Custody Order	EC	178	A	+6.6%	+11
	Other	OT	31	▼	-35.4%	-17
	Petition	PT	26	▼	-16.1%	-5
	Medical Emergency Temporary Detention Order	MT	10	A	+233.3%	+7
	Medical Emergency Custody Order	ME	2		+100.0%	+1
	Total		781	▼	-2.4%	-19
	GRAND TOTAL		21,006	A	25.0%	+4,200

^{*} Compared to same time period as previous year

^{**} Case Type Categories are defined in the 2017 Virginia Judicial Workload Assessment

Augusta
District: 25 FIPS: 015

Filings by Major Case Category**				
Category	Summary	Change	% Change	Absolute Change
Felony	671	▼	-2.9%	-20
Garnishment	587	▼	+1.7%	+10
General Civil	1,282	A	+24.8%	+255
Infraction/Civil Violation	12,837	A	+36.4%	+3,427
Involuntary Civil Commitments	57	▼	-27.8%	-22
Landlord /Tenant	388	A	+4.0%	+15
Misdemeanor	3,490	A	+17.2%	+512
Other	1,593	A	+2.0%	+31
Protective Orders	101	▼	-7.3%	-8
GRAND TOTAL	21,006	A	25.0%	+4,200

^{*} Compared to same time period as previous year

^{**} Case Type Categories are defined in the 2017 Virginia Judicial Workload Assessment

January 2024 thru December 2024 Filings (Compared to January 2023 thru December 2023)

District: 25 FIPS: 017

2024 Overall GRAND TOT	ΓAL	Distribution of Caseload			Change	*	Percentage (%) of Caseload		
3,020	+66	Criminal	245	8%	9.9% ▲	+22	Criminal	2023 7.5%	2024 8.1%
		Traffic	2,609	86%	0.0% ▼	-1	Traffic	88.4%	86.4%
2024		Civil	158	5%	62.9% ▲	+61	Civil	3.3%	5.2%
2023		Civil Commitments	8	0%	-66.7% ▼	-16	Civil Commitments	0.8%	0.3%
		GRAND TOTAL	3,020	100%	2.2% ▲	+66	GRAND TOTAL	100%	100%

Filings by Division & Code

Division	Case Type Description	Code	Summary	Change	% Change	Absolute Change
Criminal	Misdemeanor	M	215	A	+21.5%	+38
Criminai	Felony	F	14	▼	-22.2%	-4
	Civil Violation	CV	8	▼	-20.0%	-2
	Capias	CA	5	▼	-44.4%	-4
	Show Cause	SC	3	▼	-66.7%	-6
	Total		245	A	9.9%	+22
Traffic	Infraction	I	2,388	▼	-0.3%	-8
Hailic	Misdemeanor	M	211	\Leftrightarrow		-
	Show Cause	SC	5	A	+400.0%	+4
	Capias	CA	3	A	+200.0%	+2
	Civil Violation	CV	1	A	-	+1
	Other	0	1	A	-	+1
	Felony	F	0	▼	-100.0%	-1
	Total		2,609	▼	0.0%	-1
Civil	Warrant in Debt	WD	80	A	+135.3%	+46
CIVII	Garnishment	GA	25	A	+13.6%	+3
	Other	ОТ	12	▼	-7.7%	-1
	Impoundment	IM	8	A	+166.7%	+5
	Unlawful Detainer	UD	6	▼	-14.3%	-1
	Admin License	AL	5	▼	-16.7%	-1
	Protective Order	PO	5	A	+400.0%	+4
	Preliminary Protective Order	PP	4	▼	-20.0%	-1
	Detinue	DT	3	A	+200.0%	+2
	Overweight	OC	3	A	+200.0%	+2
	Interrogatory	IN	2	\leftrightarrow		-
	Show Cause	SC	2	A	+100.0%	+1
	Capias	CA	1	A	-	+1
	Counter Claim	CC	1	A	-	+1
	Petition-Restore Arms	PR	1_	\leftrightarrow		_
	Total		158	A	62.9%	+61
Civil	Emergency Custody Order	EC	5	▼	-54.5%	-6
Commitments	Temporary Detention Order	TD	3	▼	-76.9%	-10
	Total		8	▼	-66.7%	-16
	GRAND TOTAL		3,020	A	2.2%	+66

Category	Summary	Change	% Change	Absolute Change
Felony	14	▼	-26.3%	-5
Garnishment	27	A	+12.5%	+3
General Civil	89	A	+117.1%	+48
Infraction/Civil Violation	2,401	A	-0.2%	-6
Landlord /Tenant	6	▼	-14.3%	-1
Misdemeanor	426	A	+9.8%	+38
Other	48	A	-22.6%	-14
Protective Orders	9	A	+50.0%	+3

^{*} Compared to same time period as previous year

^{**} Case Type Categories are defined in the 2017 Virginia Judicial Workload Assessment

CPSS - GCMS CASELOAD STATISTICS OF THE GENERAL DISTRICT COURTS
January 2024 thru December 2024 Filings (Compared to January 2023 thru December 2023)

Bath

+66

District: 25 FIPS: 017

2.2%


GRAND TOTAL 3,020 ▲

^{*} Compared to same time period as previous year

Botetourt

January 2024 thru December 2024 Filings (Compared to January 2023 thru December 2023)

District: 25 FIPS: 023



Filings by Division & Code

Division	Case Type Description	Code	Summary	Change	% Change	Absolute Change
	Misdemeanor	M	757	▲	+8.3%	+58
Criminal	Felony	F	179	-	-18.6%	-41
	Show Cause	SC	59	*	+34.1%	+15
	Capias	CA	52	-	-13.3%	-8
	Civil Violation	CV	47	<u> </u>	+6.8%	+3
	Motion	MO	1	_	- 0.070	+1
	Restricted Operators License	RL	1	<u>−</u>		-
,	Total		1,096	A	2.6%	+28
Traffic	Infraction	I	9,480	▼	-9.7%	-1,017
Traffic	Misdemeanor	M	1,759	▼	-4.9%	-91
	Show Cause	SC	49	A	+6.5%	+3
	Capias	CA	47	A	+261.5%	+34
	Felony	F	9	▼	-25.0%	-3
	Civil Violation	CV	1	▼	-50.0%	-1
	Restricted Operators License	RL	0	▼	-100.0%	-2
	Total		11,345	▼	-8.7%	-1,077
Civil	Warrant in Debt	WD	689	A	+37.8%	+189
C.V.	Garnishment	GA	237	A	+0.4%	+1
	Unlawful Detainer	UD	97	▼	-2.0%	-2
	Admin License	AL	65	A	+18.2%	+10
	Other	ОТ	55	A	+22.2%	+10
	Overweight	OC	36	▼	-34.5%	-19
	Protective Order	PO	28	A	+12.0%	+3
	Preliminary Protective Order	PP	27	A	+12.5%	+3
	Interrogatory	IN	20	A	+11.1%	+2
	Impoundment	IM	18	<u> </u>	+20.0%	+3
	Show Cause	SC	16	<u> </u>	-	+16
	Bond Forfeiture	BF	8	<u> </u>	+300.0%	+6
	Detinue	DT	5	<u> </u>	-50.0%	-5
	Motor Carrier	MC	5	▼	-54.5%	-6
	Abstract	AJ	2	V	-81.8%	-9
	Counter Claim	CC	2	A	-33.3%	+2
	Tenants Assertion	TA BT	2	·	-33.3%	-1
	Petition to Require Blood Test Petition-Restore Arms	PR B1	1	^	-100.0%	+1 -2
	Total	PK			18.2%	+202
			1,313			
Civil	Temporary Detention Order	TD EC	39	▲	+69.6%	+16
Commitments	Emergency Custody Order		21		02.20/	-
	Mental Commitment Total	MC	 61	<u> </u>	-83.3% 22.0%	-5 +11
	GRAND TOTAL		13,815	▼	-5.7%	-836

Category	Summary	Change	% Change	Absolute Change
Felony	188	▼	-19.0%	-44
Garnishment	257	A	+1.2%	+3
General Civil	703	▼	+35.2%	+183

^{*} Compared to same time period as previous year

^{**} Case Type Categories are defined in the 2017 Virginia Judicial Workload Assessment

CPSS - GCMS CASELOAD STATISTICS OF THE GENERAL DISTRICT COURTS January 2024 thru December 2024 Filings (Compared to January 2023 thru December 2023)

BotetourtDistrict: 25 FIPS: 023

Infraction/Civil Violation	9,569	▼	-9.8%	-1,040
Landlord /Tenant	99	▼	-2.9%	-3
Misdemeanor	2,517	▼	-1.4%	-35
Other	427	A	+28.2%	+94
Protective Orders	55	A	+12.2%	+6
GRAND TOTAL	13,815	▼	-5.7%	-836

^{*} Compared to same time period as previous year

^{**} Case Type Categories are defined in the 2017 Virginia Judicial Workload Assessment

Buena Vista

January 2024 thru December 2024 Filings (Compared to January 2023 thru December 2023)

District: 25 FIPS: 530

2024 Overall GRAND TOTAL	Distribution of Caseload			Change	*	Percentage (%) of Caselo	oad	
1,276 -862	Criminal Traffic	235 690	18% 54%	-29.2% ▼ -53.4% ▼	-97 -790	Criminal Traffic	<u>2023</u> 15.5% 69.2%	2024 18.4% 54.1%
2024	Civil	335	26%	11.3% ▲	+34	Civil	14.1%	26.3%
2023	Civil Commitments	16	1%	-36.0% ▼	-9	Civil Commitments	1.2%	1.3%
	GRAND TOTAL	1,276	100%	-40.3% ▼	-862	GRAND TOTAL	100%	100%

Filings by Division & Code

Division	Case Type Description	Code	Summary	Change	% Change	Absolute Change
Criminal	Misdemeanor	M	162	▼	-11.0%	-20
Criminai	Felony	F	37	▼	-64.8%	-68
	Show Cause	SC	18	A	+63.6%	+7
	Capias	CA	12	▼	-52.0%	-13
	Civil Violation	CV	6	▼	-33.3%	-3
	Total		235	▼	-29.2%	-97
Traffic	Infraction	I	501	▼	-56.7%	-657
	Misdemeanor	M	142	▼	-45.4%	-118
	Capias	CA	33	▼	-38.9%	-21
	Show Cause	SC	9	A	+350.0%	+7
	Felony	F	5	\Leftrightarrow		-
	Civil Violation	CV	0	▼	-100.0%	-1
	Total		690	▼	-53.4%	-790
Civil	Warrant in Debt	WD	134	A	+86.1%	+62
	Garnishment	GA	78	▼	-17.9%	-17
	Unlawful Detainer	UD	62	▼	-24.4%	-20
	Other	OT	22	▼	-12.0%	-3
	Admin License	AL	14	A	+7.7%	+1
	Preliminary Protective Order	PP	8	A	+14.3%	+1
	Protective Order	PO	6	A	+100.0%	+3
	Abstract	AJ	2	A	-	+2
	Impoundment	IM	2	A	-	+2
	Show Cause	SC	2	\Leftrightarrow		-
	Bond Forfeiture	BF	1	\Leftrightarrow		-
	Capias	CA	1	A	-	+1
	Detinue	DT	1	A	-	+1
	Interrogatory	IN	1	A	-	+1
	Tenants Assertion	TA	1	\Leftrightarrow		
	Total		335	A	11.3%	+34
Civil	Temporary Detention Order	TD	13	▼	-31.6%	-6
ommitments	Emergency Custody Order	EC	3		-50.0%	-3
	Total		16	▼	-36.0%	-9
	GRAND TOTAL		1,276	▼	-40.3%	-862

Category	Summary	Change	% Change	Absolute Change
Felony	42	▼	-61.8%	-68
Garnishment	79	A	-16.8%	-16
General Civil	135	A	+87.5%	+63
Infraction/Civil Violation	507	▼	-56.6%	-661
Landlord /Tenant	63	▼	-24.1%	-20
Misdemeanor	304	▼	-31.2%	-138
Other	132	_	-16.5%	-26
Protective Orders	14	A	+40.0%	+4
GRAND TOTAL	1,276	▼	-40.3%	-862

^{*} Compared to same time period as previous year

^{**} Case Type Categories are defined in the 2017 Virginia Judicial Workload Assessment

Buena VistaDistrict: 25 FIPS: 530

^{*} Compared to same time period as previous year

^{**} Case Type Categories are defined in the 2017 Virginia Judicial Workload Assessment

January 2024 thru December 2024 Filings (Compared to January 2023 thru December 2023)

Craig
District: 25 FIPS: 045

2024 Overall GRAND TOTAL Distribution of Caseload Percentage (%) of Caseload Change* 2023 16.4% 2024 +14412% 12.5% Criminal Criminal 131 -12.1% **▼** -18 1,050 70% +124 69.8% 733 20.4% 67.2% Civil Civil 182 17% 27.3% ▲ +39 15.8% 17.3% 2024 **Civil Commitments** 0% -20.0% **▼** 2023 **Civil Commitments** 0.6% 0.4% -1 4 **GRAND TOTAL** 1,050 100% 15.9% ▲ +144 **GRAND TOTAL** 100% 100%

Filings by Division & Code

Division	Case Type Description	Code	Summary	Change	% Change	Absolute Change
Criminal	Misdemeanor	M	85	▼	-20.6%	-22
Criminai	Felony	F	34	A	+54.5%	+12
	Show Cause	SC	9	▼	-10.0%	-1
	Civil Violation	CV	2	\leftrightarrow		-
	Capias	CA	1	▼	-87.5%	-7
	Total		131	▼	-12.1%	-18
Traffic	Infraction	I	644	A	+25.5%	+131
Haine	Misdemeanor	M	80	▼	-8.0%	-7
	Show Cause	SC	6	A	+500.0%	+5
	Capias	CA	3	▼	-40.0%	-2
	Restricted Operators License	RL	0	▼	-100.0%	-3
	Total		733	A	20.4%	+124
Civil	Warrant in Debt	WD	101		+50.7%	+34
CIVII	Garnishment	GA	30	A	+30.4%	+7
	Unlawful Detainer	UD	20	A	+5.3%	+1
	Admin License	AL	8	▼	-11.1%	-1
	Other	ОТ	6	▼	-40.0%	-4
	Interrogatory	IN	5	A	-	+5
	Detinue	DT	3	A	-	+3
	Preliminary Protective Order	PP	3	A	+50.0%	+1
	Protective Order	PO	3	A	+50.0%	+1
	Impoundment	IM	2	▼	-50.0%	-2
	Tenants Assertion	TA	1_	▼	-85.7%	-6
	Total		182	A	27.3%	+39
Civil	Emergency Custody Order	EC	2	\leftrightarrow		-
Commitments	Temporary Detention Order	TD	2	▼	-33.3%	-1
	Total		4	▼	-20.0%	-1
	GRAND TOTAL		1,050	A	15.9%	+144

Category	Summary	Change	% Change	Absolute Change
Felony	34	A	+54.5%	+12
Garnishment	35	A	+52.2%	+12
General Civil	105	A	+54.4%	+37
Infraction/Civil Violation	646	A	+25.4%	+131
Landlord /Tenant	21	▼	-19.2%	-5
Misdemeanor	165	▼	-16.2%	-32
Other	38	_	-25.5%	-13
Protective Orders	6	A	+50.0%	+2
GRAND TOTAL	1,050	A	15.9%	+144

^{*} Compared to same time period as previous year

^{**} Case Type Categories are defined in the 2017 Virginia Judicial Workload Assessment

Highland District: 25 FIPS: 091

January 2024 thru December 2024 Filings (Compared to January 2023 thru December 2023)

2024 Overall GRAND TOTAL Distribution of Caseload Change* Percentage (%) of Caseload 2023 7.2% 2024 -11 7% Criminal Criminal 6.8% 56 -6.7% **▼** -4 826 85% 84.6% 699 -3.1% **▼** -22 86.1% Civil Civil 70 8% 34.6% ▲ +18 6.2% 8.5% 2024 ■ **Civil Commitments** 0% -75.0% **▼** 2023 -3 **Civil Commitments** 0.5% 0.1% **GRAND TOTAL** 100% -11 826 -1.3% **▼ GRAND TOTAL** 100% 100%

Filings by Division & Code

Division	Case Type Description	Code	Summary	Change	% Change	Absolute Change
Criminal	Misdemeanor	M	44	A	+41.9%	+13
Criminal	Felony	F	5	▼	-78.3%	-18
	Capias	CA	3	A	-	+3
	Show Cause	SC	3	▼	-25.0%	-1
	Civil Violation	CV	1	▼	-50.0%	-1
	Total		56	▼	-6.7%	-4
Traffic	Infraction	I	626	▼	-5.2%	-34
Haine	Misdemeanor	M	70	A	+20.7%	+12
	Capias	CA	3	A	+200.0%	+2
	Felony	F	0	▼	-100.0%	-1
	Restricted Operators License	RL	0	▼	-100.0%	-1
	Total		699	▼	-3.1%	-22
Civil	Warrant in Debt	WD	42	A	+35.5%	+11
CIVII	Garnishment	GA	9	▼	-35.7%	-5
	Unlawful Detainer	UD	8	A	+300.0%	+6
	Other	OT	3	A	+200.0%	+2
	Admin License	AL	2	A	-	+2
	Preliminary Protective Order	PP	2	A	+100.0%	+1
	Protective Order	PO	2	A	+100.0%	+1
	Abstract	AJ	1	A	-	+1
	Show Cause	SC	1	A	-	+1
	Counter Claim	CC	0	▼	-100.0%	-1
	Detinue	DT	0	▼	-100.0%	-1
	Total		70	A	34.6%	+18
Civil	Temporary Detention Order	TD	1	▼	-66.7%	-2
ommitments	Emergency Custody Order	EC	0	▼	-100.0%	-1
omminuments	Total		1	▼	-75.0%	-3
	GRAND TOTAL		826	▼	-1.3%	-11

Category	Summary	Change	% Change	Absolute Change
Felony	5	▼	-79.2%	-19
Garnishment	9	▼	-35.7%	-5
General Civil	42	▼	+31.3%	+10
Infraction/Civil Violation	627	▼	-5.3%	-35
Landlord /Tenant	8	A	+300.0%	+6
Misdemeanor	114	▼	+26.7%	+24
Other	17	A	+54.5%	+6
Protective Orders	4	A	+100.0%	+2
GRAND TOTAL	826	▼	-13%	-11

^{*} Compared to same time period as previous year

^{**} Case Type Categories are defined in the 2017 Virginia Judicial Workload Assessment

Rockbridge
District: 25 FIPS: 163

January 2024 thru December 2024 Filings (Compared to January 2023 thru December 2023)

2024 Overall GRAND TOTAL Distribution of Caseload Change* Percentage (%) of Caseload 2023 13.0% 2024 -102 14% 13.9% 6.0% ▲ Criminal Criminal 1,370 +78 9,823 72% 71.9% 7,067 -4.1% **T** -301 74.2% Civil Civil 13.1% 1,282 13% 11.1% 🛦 +128 11.6% 2024 **Civil Commitments** 1% 2023 -6.3% **▼ Civil Commitments** 1.1% 1.1% 104 -7 **GRAND TOTAL** 9,823 100% -102 -1.0% **▼ GRAND TOTAL** 100% 100%

Filings by Division & Code

Division	Case Type Description	Code	Summary	Change	% Change	Absolute Change
Criminal	Misdemeanor	M	853		+16.2%	+119
	Felony	F	322	V	-12.7%	-47
	Capias	CA	135	A	+16.4%	+19
	Show Cause	SC	39		2 1 40/	-
	Civil Violation	CV	21		-34.4%	-11
	Motion	МО	0	<u>▼</u>	-100.0%	-2
	Total		1,370		6.0%	+78
Traffic	Infraction	I	5,424	<u> </u>	+3.8%	+200
	Misdemeanor	M	1,569	▼	-22.5%	-456
	Capias	CA	43	▼	-29.5%	-18
	Felony	F	18	▼	-21.7%	-5
	Show Cause	SC	10	▼	-70.6%	-24
	Civil Violation	CV	3	A	-	+3
	Other	0	00	▼	-100.0%	-1
	Total		7,067	▼	-4.1%	-301
Civil	Warrant in Debt	WD	568	A	+33.3%	+142
CIVII	Garnishment	GA	292	▼	-6.1%	-19
	Unlawful Detainer	UD	114	▼	-14.9%	-20
	Other	OT	88	▼	+31.3%	+21
	Detinue	DT	63	▼	-32.3%	-30
	Preliminary Protective Order	PP	43	A	+48.3%	+14
	Admin License	AL	35	A	+45.8%	+11
	Protective Order	PO	24	A	+26.3%	+5
	Show Cause	SC	16	A	+23.1%	+3
	Abstract	AJ	9	A	+50.0%	+3
	Impoundment	IM	7	A	+75.0%	+3
	Interrogatory	IN	4	▼	-60.0%	-6
	Bond Forfeiture	BF	3	▼	-57.1%	-4
	Counter Claim	CC	3	A	_	+3
	Overweight	OC	3	▼	-25.0%	-1
	Petition-Restore Arms	PR	3	A	-	+3
	Tenants Assertion	TA	3	A	+50.0%	+1
	Zoning Violation	ZO	3	\leftrightarrow		-
	Capias	CA	1	A	-	+1
	Motion for Judgment	MJ	0	▼	-100.0%	-2
	Total		1,282	A	11.1%	+128
Civil	Temporary Detention Order	TD	63	▼	-10.0%	-7
Commitments	Emergency Custody Order	EC	40	▼	-2.4%	-1
	Medical Emergency Temporary Detention Order	MT	1	A		+1
	Total		104	▼	-6.3%	-7
		_				

Filings by Major Case Category**

Category	Summary	Change	% Change	Absolute Change
Felony	340	▼	-13.3%	-52
Garnishment	296	▼	-7.8%	-25
General Civil	635	A	+21.2%	+111

9,823

GRAND TOTAL

-102

-1.0%

^{*} Compared to same time period as previous year

^{**} Case Type Categories are defined in the 2017 Virginia Judicial Workload Assessment

CPSS - GCMS CASELOAD STATISTICS OF THE GENERAL DISTRICT COURTS January 2024 thru December 2024 Filings (Compared to January 2023 thru December 2023)

RockbridgeDistrict: 25 FIPS: 163

67	A	+39.6%	+19
492	A	+2.3%	+11
2,425	▼	-12.2%	-337
117	A	-14.0%	-19
5,451	A	+3.6%	+190
	117 2,425 492	117 ▲ 2,425 ▼ 492 ▲	117

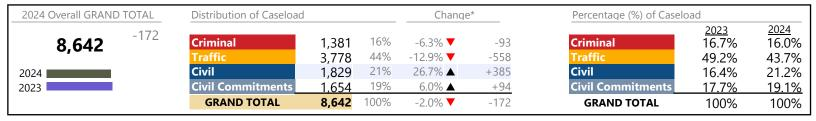
^{*} Compared to same time period as previous year

^{**} Case Type Categories are defined in the 2017 Virginia Judicial Workload Assessment

Staunton

January 2024 thru December 2024 Filings (Compared to January 2023 thru December 2023)

District: 25 FIPS: 790



Filings by Division & Code

Division	Case Type Description	Code	Summary	Change	% Change	Absolute Change
Criminal	Misdemeanor	M	751	A	+4.5%	+32
Criminai	Felony	F	335	▼	-29.9%	-143
	Capias	CA	166	A	+2.5%	+4
	Show Cause	SC	69	A	+9.5%	+6
	Civil Violation	CV	56	A	+43.6%	+17
	Motion	MO	2	▼	-83.3%	-1(
	Restricted Operators License	RL	2	A	+100.0%	+1
	Total		1,381	▼	-6.3%	-93
Traffic	Infraction	I	3,067	▼	-10.7%	-368
Hairic	Misdemeanor	M	523	▼	-18.7%	-120
	Capias	CA	119	▼	-27.4%	-45
	Other	0	30	▼	-46.4%	-26
	Show Cause	SC	24	A	+14.3%	+3
	Felony	F	12	A	+9.1%	+1
	Restricted Operators License	RL	2	A	+100.0%	+1
	Motion	MO	1	▼	-50.0%	-1
	Civil Violation	CV	0	▼	-100.0%	-3
	Total		3,778	▼	-12.9%	-558
Civil	Warrant in Debt	WD	750	A	+73.2%	+317
CIVII	Garnishment	GA	475	A	+8.7%	+38
	Unlawful Detainer	UD	244	▼	-1.2%	-3
	Other	OT	74	A	+34.5%	+19
	Preliminary Protective Order	PP	57	A	+67.6%	+23
	Protective Order	PO	45	A	+60.7%	+17
	Detinue	DT	41	A	+7.9%	+3
	Interrogatory	IN	38	▼	-30.9%	-17
	Abstract	AJ	29	A	+26.1%	+6
	Show Cause	SC	27	▼	-38.6%	-17
	Admin License	AL	26	\leftrightarrow		-
	Impoundment	IM	7	\leftrightarrow		-
	Motion for Judgment	MJ	5	▼	-16.7%	-1
	Counter Claim	CC	4	A	+300.0%	+3
	Petition-Restore Arms	PR	3	A	+200.0%	+2
	Tenants Assertion	TA	3	A	-	+3
	Capias	CA	1	▼	-85.7%	-6
	Bond Forfeiture	BF	Ö	V	-100.0%	-1
	Cross Claim	CR	0	▼	-100.0%	-1
	Total		1,829	A .	26.7%	+385
Civil	Mental Commitment	MC	1,080	A	+14.9%	+140
	Other	ОТ	342	▼	-4.5%	-16
ommitments	Temporary Detention Order	TD	131	▼	-16.0%	-25
	Emergency Custody Order	EC	62	▼	-16.2%	-12
	Petition	PT	39	A	+21.9%	+7
	Total		1,654		6.0%	+94

^{*} Compared to same time period as previous year

^{**} Case Type Categories are defined in the 2017 Virginia Judicial Workload Assessment

StauntonDistrict: 25 FIPS: 790

January 2024 thru December 2024 Filings (Compared to January 2023 thru December 2023)


Filings by Major Case Category**				
Category	Summary	Change	% Change	Absolute Change
Felony	347	▼	-29.0%	-142
Garnishment	513	▼	+4.3%	+21
General Civil	803	A	+67.3%	+323
Infraction/Civil Violation	3,153	▼	-10.8%	-380
Involuntary Civil Commitments	381	A	-2.3%	-9
Landlord /Tenant	247	A		0
Misdemeanor	1,278	A	-6.3%	-86
Other	1,818	▼	+3.5%	+61
Protective Orders	102	A	+64.5%	+40
GRAND TOTAL	8,642	▼	-2.0%	-172

^{*} Compared to same time period as previous year

^{**} Case Type Categories are defined in the 2017 Virginia Judicial Workload Assessment

WaynesboroDistrict: 25 FIPS: 820

January 2024 thru December 2024 Filings (Compared to January 2023 thru December 2023)



Filings by Division & Code

Division	Case Type Description	Code	Summary	Change	% Change	Absolute Change
Criminal	Misdemeanor	M	640	A	+29.0%	+144
Criminai	Felony	F	284	▼	-12.1%	-39
	Capias	CA	121	▼	-25.3%	-41
	Show Cause	SC	48	A	+17.1%	+7
	Civil Violation	CV	11	A	+37.5%	+3
	Total		1,104	A	7.2%	+74
Traffic	Infraction	I	925	A	+20.8%	+159
Hanne	Misdemeanor	M	407	A	+15.0%	+53
	Capias	CA	98	A	+53.1%	+34
	Show Cause	SC	27	▼	-32.5%	-13
	Felony	F	11	▼	-8.3%	-1
	Civil Violation	CV	9	▼	-10.0%	-1
	Restricted Operators License	RL	3	▼	-75.0%	-9
	Total		1,480	A	17.6%	+222
Civil	Warrant in Debt	WD	1,982	A	+7.0%	+130
CIVII	Garnishment	GA	644	A	+29.1%	+145
	Unlawful Detainer	UD	333	▼	-18.8%	-77
	Detinue	DT	169	▼	-3.4%	-6
	Other	OT	95	A	+1.1%	+1
	Preliminary Protective Order	PP	64	A	+1.6%	+1
	Interrogatory	IN	33	▼	-2.9%	-1
	Admin License	AL	32	A	+18.5%	+5
	Show Cause	SC	30	\Leftrightarrow		-
	Protective Order	PO	22	A	+22.2%	+4
	Abstract	AJ	20	A	+42.9%	+6
	Motion for Judgment	MJ	6	▼	-14.3%	-1
	Impoundment	IM	5	▼	-50.0%	-5
	Capias	CA	4	A	+100.0%	+2
	Detinue Seizure	DZ	4	A	-	+4
	Counter Claim	CC	2	\leftrightarrow		-
	Tenants Assertion	TA	1	▼	-50.0%	-1
	Bond Forfeiture	BF	0	▼	-100.0%	-1
	Petition-Restore Arms	PR	0	▼	-100.0%	-1
	Total		3,446	A	6.3%	+205
Civil	Temporary Detention Order	TD	99	▼	-8.3%	-9
Commitments	Emergency Custody Order	EC	43	A	+16.2%	+6
-ommitments	Total		142	▼	-2.1%	-3
	GRAND TOTAL		6,172	A	8.8%	+498

Category	Summary	Change	% Change	Absolute Change
Felony	295	▼	-11.9%	-40
Garnishment	677	A	+27.0%	+144
General Civil	2,164	A	+6.2%	+126
Infraction/Civil Violation	945	A	+20.5%	+161
Landlord /Tenant	334	▼	-18.9%	-78

^{*} Compared to same time period as previous year

^{**} Case Type Categories are defined in the 2017 Virginia Judicial Workload Assessment

CPSS - GCMS CASELOAD STATISTICS OF THE GENERAL DISTRICT COURTS January 2024 thru December 2024 Filings (Compared to January 2023 thru December 2023)

WaynesboroDistrict: 25 FIPS: 820

00		+0.2%	+5
96	A	. 6 20/	
621	_	-1.3%	-8
1,050	▼	+21.8%	+188
	•	621	621 -1.3%

^{*} Compared to same time period as previous year

^{**} Case Type Categories are defined in the 2017 Virginia Judicial Workload Assessment

January 2024 thru December 2024 Filings (Compared to January 2023 thru December 2023)

Civil Commitments

GRAND TOTAL

Clarke
District: 26 FIPS: 043

0.3%

100%

0.3%

100%

Civil Commitments

GRAND TOTAL

2024 Overall GRAND TOTAL Distribution of Caseload Change* Percentage (%) of Caseload 2024 +875 8% 7.8% Criminal Criminal 369 -10.2% **▼** -42 10.6% 4,750 82% 25.5% 🛦 3,913 +794 80.5% 82.4% Civil Civil 455 10% 36.2% ▲ +121 8.6% 9.6% 2024 ■

18.2% ▲

22.6% ▲

+2

+875

0%

100%

13

4,750

Filings by Division & Code

2023

Division	Case Type Description	Code	Summary	Change	% Change	Absolute Change
Criminal	Misdemeanor	M	238	▼	-16.8%	-48
Crimmai—	Felony	F	55	A	+22.2%	+10
	Show Cause	SC	33	▼	-10.8%	-4
	Civil Violation	CV	16	▼	-20.0%	-4
	Capias	CA	15	A	+7.1%	+1
	Motion	MO	6	A	+50.0%	+2
	Restricted Operators License	RL	6		+20.0%	+1
	Total		369	▼	-10.2%	-42
Traffic	Infraction	I	3,292	A	+28.0%	+720
riarric	Misdemeanor	M	595	A	+11.0%	+59
	Show Cause	SC	10	A	+233.3%	+7
	Capias	CA	7		+133.3%	+4
	Felony	F	7	A	+40.0%	+2
	Civil Violation	CV	1	A	-	+1
	Motion	MO	1_			+1
	Total		3,913	A	25.5%	+794
Civil	Warrant in Debt	WD	242	A	+57.1%	+88
CIVII	Garnishment	GA	78	▼	-6.0%	-5
	Admin License	AL	70	A	+79.5%	+31
	Unlawful Detainer	UD	27	▼	-18.2%	-6
	Other	ОТ	10	▼	-9.1%	-1
	Impoundment	IM	7	A	+75.0%	+3
	Preliminary Protective Order	PP	5	A	+150.0%	+3
	Bond Forfeiture	BF	4	A	+100.0%	+2
	Protective Order	PO	4	A	+100.0%	+2
	Detinue	DT	3		+200.0%	+2
	Restricted Operators License	RL	2	A	-	+2
	Abstract	AJ	1	A	-	+1
	Motion for Judgment	MJ	1	A	-	+1
	Tenants Assertion	TA	1	A	-	+1
	Interrogatory	IN	0	▼	-100.0%	-2
	Show Cause	SC	0		-100.0%	-1
	Total		455	A	36.2%	+121
Civil	Temporary Detention Order	TD	9	▼	-10.0%	-1
Commitments	Emergency Custody Order	EC	4	A	+300.0%	+3
	Total		13	A	18.2%	+2
	GRAND TOTAL		4,750	A	22.6%	+875

Category	Summary	Change	% Change	Absolute Change
Felony	62	A	+24.0%	+12
Garnishment	78	▼	-8.2%	-7
General Civil	249	A	+56.6%	+90
Infraction/Civil Violation	3,309	A	+27.7%	+717
Landlord /Tenant	28	A	-15.2%	-5
Misdemeanor	841	A	+1.7%	+14

^{*} Compared to same time period as previous year

^{**} Case Type Categories are defined in the 2017 Virginia Judicial Workload Assessment

CPSS - GCMS CASELOAD STATISTICS OF THE GENERAL DISTRICT COURTS
January 2024 thru December 2024 Filings (Compared to January 2023 thru December 2023)

Clarke
District: 26 FIPS: 043

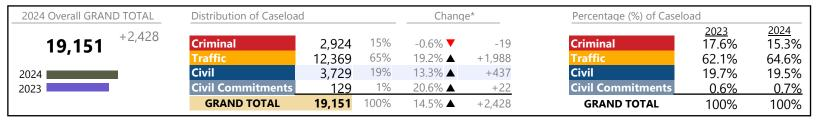
GRAND TOTAL	4,750	A	22.6%	+875
Protective Orders	9	A	+125.0%	+5
Other	174	A	+39.2%	+49

^{*} Compared to same time period as previous year

Frederick

January 2024 thru December 2024 Filings (Compared to January 2023 thru December 2023)

District: 26 FIPS: 069



Filings by Division & Code

Division	Case Type Description	Code	Summary	Change	% Change	Absolute Change
Cuincinal	Misdemeanor	M	1,646	A	+12.9%	+188
Criminal	Felony	F	616	▼	-28.7%	-248
	Capias	CA	292	A	+1.7%	+5
	Show Cause	SC	290	A	+17.4%	+43
	Civil Violation	CV	80	▼	-8.0%	-7
	Total		2,924	▼	-0.6%	-19
Traffic	Infraction	I	9,676	A	+21.2%	+1,690
Harric	Misdemeanor	M	2,458	A	+12.0%	+264
	Capias	CA	110	\leftrightarrow		-
	Show Cause	SC	67	A	+59.5%	+25
	Felony	F	53	A	+20.5%	+9
	Civil Violation	CV	4	A	+33.3%	+1
	Other	0	1_	▼	-50.0%	-1
	Total		12,369	A	19.2%	+1,988
Civil	Warrant in Debt	WD	1,760	A	+33.6%	+443
Civii	Garnishment	GA	1,030	A	+9.8%	+92
	Unlawful Detainer	UD	250	▼	-4.9%	-13
	Admin License	AL	170	▼	-20.6%	-44
	Other	OT	96	A	+41.2%	+28
	Overweight	OC	75	▼	-30.6%	-33
	Motor Carrier	MC	71	▼	-25.3%	-24
	Protective Order	PO	64	A	+20.8%	+11
	Preliminary Protective Order	PP	60	A	+25.0%	+12
	Show Cause	SC	44	A	+10.0%	+4
	Abstract	AJ	26	▼	-38.1%	-16
	Interrogatory	IN	24	A	+71.4%	+10
	Bond Forfeiture	BF	22	\leftrightarrow		-
	Impoundment	IM	21	▼	-58.0%	-29
	Detinue	DT	8	▼	-20.0%	-2
	Petition-Restore Arms	PR	6	A	+500.0%	+5
	Capias	CA	1	\leftrightarrow		-
	Tenants Assertion	TA	1	▼	-50.0%	-1
	Counter Claim	CC	0	▼	-100.0%	-1
	Motion for Judgment	MJ	0	▼	-100.0%	-1
	Restricted Operators License	RL	0		-100.0%	-4
	Total		3,729	A	13.3%	+437
Civil	Temporary Detention Order	TD	85	A	+18.1%	+13
Commitments	Emergency Custody Order	EC	43	A	+22.9%	+8
	Medical Emergency Custody Order	ME	1_		-	+1
	Total		129	A	20.6%	+22
	GRAND TOTAL		19,151	A	14.5%	+2,428

Category	Summary	Change	% Change	Absolute Change
Felony	669	▼	-26.3%	-239
Garnishment	1,054	A	+10.7%	+102
General Civil	1,782	A	+32.7%	+439

^{*} Compared to same time period as previous year

^{**} Case Type Categories are defined in the 2017 Virginia Judicial Workload Assessment

CPSS - GCMS CASELOAD STATISTICS OF THE GENERAL DISTRICT COURTS January 2024 thru December 2024 Filings (Compared to January 2023 thru December 2023)

District: 26 FIPS: 069

Frederick

Infraction/Civil Violation 9,907 +19.6% +1,626 Landlord /Tenant 251 -5.3% -14 Misdemeanor 4,104 +12.3% +448 Other 1,260 +3.5% +43 **Protective Orders** 124 ▲ +22.8% +23 19,151 **GRAND TOTAL** 14.5% +2,428

^{*} Compared to same time period as previous year

January 2024 thru December 2024 Filings (Compared to January 2023 thru December 2023)

Page

FIPS: 139 District: 26

2024 Overall GRAND TOTAL	Distribution of Caseload			Chang	je*	Percentage (%) of Caseload		
6,650 +692	Criminal Traffic	807 4,506	12% 68%	-27.4% ▼ 28.5% ▲	-304 +1,000	Criminal Traffic	<u>2023</u> 18.6% 58.8%	2024 12.1% 67.8%
2024	Civil	1,259	19%	-2.1% ▼	-27	Civil	21.6%	18.9%
2023	Civil Commitments	78	1%	41.8% ▲	+23	Civil Commitments	0.9%	1.2%
	GRAND TOTAL	6,650	100%	11.6% ▲	+692	GRAND TOTAL	100%	100%

Filings by Division & Code

Division	Case Type Description	Code	Summary	Change	% Change	Absolute Change
Criminal	Misdemeanor	M	378	▼	-30.6%	-167
Criminai	Felony	F	287	▼	-27.9%	-111
	Show Cause	SC	74	A	+2.8%	+2
	Capias	CA	45	▼	-26.2%	-16
	Civil Violation	CV	22	▼	-31.3%	-10
	Motion	MO	1	\Leftrightarrow		-
	Restricted Operators License	RL	0		-100.0%	-2
	Total		807	▼	-27.4%	-304
Traffic	Infraction	I	3,651	A	+36.7%	+981
Haine	Misdemeanor	M	815	A	+5.4%	+42
	Show Cause	SC	23	▼	-14.8%	-4
	Capias	CA	9	▼	-52.6%	-10
	Felony	F	8	▼	-46.7%	-7
	Restricted Operators License	RL	0		-100.0%	-2
	Total		4,506	A	28.5%	+1,000
Civil	Warrant in Debt	WD	570	A	+21.5%	+101
Civii	Garnishment	GA	376	▼	-2.3%	-9
	Unlawful Detainer	UD	96	▼	-10.3%	-11
	Other	OT	57		-18.6%	-13
	Preliminary Protective Order	PP	35	A	+59.1%	+13
	Detinue	DT	27	A	+3.8%	+1
	Protective Order	PO	26	A	+18.2%	+4
	Admin License	AL	24	▼	-20.0%	-6
	Abstract	AJ	14	A	+27.3%	+3
	Impoundment	IM	9	A	+350.0%	+7
	Interrogatory	IN	8	▼	-90.7%	-78
	Show Cause	SC	7	▼	-84.8%	-39
	Overweight	OC	4	A	-	+4
	Counter Claim	CC	3	A	+50.0%	+1
	Motion for Judgment	MJ	2	A	+100.0%	+1
	Petition-Restore Arms	PR	1	▼	-66.7%	-2
	Capias	CA	0	▼	-100.0%	-1
	Restricted Operators License	RL	0	▼	-100.0%	-1
	Tenants Assertion	TA	0	▼	-100.0%	-1
	Third Party Claim	TH	0		-100.0%	-1
	Total		1,259	▼	-2.1%	-27
Civil	Temporary Detention Order	TD	49	A	+69.0%	+20
Commitments	Emergency Custody Order	EC	29	A	+20.8%	+5
	Medical Emergency Temporary Detention Order	MT	0	▼	-100.0%	-1
	Mental Commitment	MC	0	▼	-100.0%	-1
	Total		78	A	41.8%	+23
	GRAND TOTAL		6,650	A	11.6%	+692

^{*} Compared to same time period as previous year

^{**} Case Type Categories are defined in the 2017 Virginia Judicial Workload Assessment

January 2024 thru December 2024 Filings (Compared to January 2023 thru December 2023)

Page
District: 26 FIPS: 139

Filings by Major Case Category**				
Category	Summary	Change	% Change	Absolute Change
Felony	295	▼	-28.6%	-118
Garnishment	384	▼	-18.5%	-87
General Civil	604	A	+20.8%	+104
Infraction/Civil Violation	3,677	A	+36.1%	+975
Landlord /Tenant	96	▼	-11.1%	-12
Misdemeanor	1,193	▼	-9.8%	-130
Other	340	▼	-14.4%	-57
Protective Orders	61	A	+38.6%	+17
GRAND TOTAL	6,650	A	11.6%	+692

^{*} Compared to same time period as previous year

RockinghamDistrict: 26 FIPS: 165

January 2024 thru December 2024 Filings (Compared to January 2023 thru December 2023)

2024 Overall GRAND TOTAL Distribution of Caseload Change* Percentage (%) of Caseload 2023 16.6% 2024 -806 16% Criminal 16.1% Criminal 5,892 -5.3% **▼** -331 36,609 55% 54.9% 20,093 -3.3% **▼** -690 55.5% Civil Civil 9,993 27% 2.9% ▲ +278 26.0% 27.3% 2024 **Civil Commitments** 2% -9.1% **▼** 2023 631 -63 **Civil Commitments** 1.9% 1.7% **GRAND TOTAL** 36,609 100% -806 -2.2% **T GRAND TOTAL** 100% 100%

Filings by Division & Code

Division	Case Type Description	Code	Summary	Change	% Change	Absolute Change
Criminal	Misdemeanor	M	3,408	A	+4.7%	+153
Criminal	Felony	F	1,456	▼	-23.9%	-458
	Capias	CA	489	▼	-6.5%	-34
	Show Cause	SC	376	▼	-5.3%	-21
	Civil Violation	CV	163	A	+22.6%	+30
	Restricted Operators License	RL	0	▼	-100.0%	-1
	Total		5,892	▼	-5.3%	-331
Traffic	Infraction	I	14,925	▼	-5.7%	-898
Harric	Misdemeanor	M	4,625	▼	-2.1%	-98
	Civil Violation	CV	311	A	+547.9%	+263
	Capias	CA	81	A	+58.8%	+30
	Felony	F	75	A	+11.9%	+8
	Show Cause	SC	68	A	+13.3%	+8
	Restricted Operators License	RL	8	▼	-20.0%	-2
	Other	0	0		-100.0%	-1
	Total		20,093	▼	-3.3%	-690
Civil	Warrant in Debt	WD	5,771	A	+13.4%	+682
Civii	Garnishment	GA	1,354	▼	-6.0%	-86
	Unlawful Detainer	UD	964	▼	-25.6%	-331
	Admin License	AL	320	A	+22.6%	+59
	Other	ОТ	252	A	+10.5%	+24
	Impoundment	IM	240	A	+41.2%	+70
	Detinue	DT	217	A	+11.9%	+23
	Interrogatory	IN	176	\leftrightarrow		-
	Preliminary Protective Order	PP	176	▼	-9.3%	-18
	Bond Forfeiture	BF	154	▼	-2.5%	-4
	Protective Order	PO	148	▼	-18.2%	-33
	Show Cause	SC	119	▼	-33.1%	-59
	Abstract	AJ	60	▼	-37.5%	-36
	Motion for Judgment	MJ	17	▼	-34.6%	-9
	Capias	CA	8	▼	-11.1%	-1
	Overweight	oc	6	A	+500.0%	+5
	Counter Claim	CC	4	▼	-42.9%	-3
	Petition-Restore Arms	PR	4	A	+33.3%	+1
	Tenants Assertion	TA	3	▼	-57.1%	-4
	Cross Claim	CR	0	▼	-100.0%	-1
	Restricted Operators License	RL	0		-100.0%	
	Total		9,993		2.9%	+278
Civil	Temporary Detention Order	TD	255	▼	-7.3%	-20
Commitments	Mental Commitment	MC	165	▼	-10.3%	-19
	Emergency Custody Order	EC	131	▼	-10.9%	-16
	Petition	PT	51	▼	-26.1%	-18
	Other	ОТ	23	A	+27.8%	+5
	Medical Emergency Temporary Detention Order	MT	5	A	+400.0%	+4
	Medical Emergency Custody Order	ME	1_		-	+1
	Total		631	▼	-9.1%	-63
	GRAND TOTAL		36,609	▼	-2.2%	-806

^{*} Compared to same time period as previous year

^{**} Case Type Categories are defined in the 2017 Virginia Judicial Workload Assessment

January 2024 thru December 2024 Filings (Compared to January 2023 thru December 2023)

RockinghamDistrict: 26 FIPS: 165

Filings by Major Case Category**				
Category	Summary	Change	% Change	Absolute Change
Felony	1,531	▼	-22.7%	-450
Garnishment	1,530	▼	-5.3%	-86
General Civil	6,053	A	+13.0%	+698
Infraction/Civil Violation	15,405	A	-3.8%	-601
Involuntary Civil Commitments	74	A	-14.9%	-13
Landlord /Tenant	967	▼	-25.7%	-335
Misdemeanor	8,041	▼	+0.6%	+51
Other	2,684	A	-0.7%	-19
Protective Orders	324		-13.6%	-51
GRAND TOTAL	36,609		-2.2%	-806

^{*} Compared to same time period as previous year

^{**} Case Type Categories are defined in the 2017 Virginia Judicial Workload Assessment

Shenandoah

FIPS: 171

District: 26

January 2024 thru December 2024 Filings (Compared to January 2023 thru December 2023)

2024 Overall GRAND TOTAL Distribution of Caseload Change* Percentage (%) of Caseload 2023 12.0% 2024 +1,47511% 11.3% 1,548 5.4% ▲ Criminal Criminal +79 13,695 73% 73.5% 10,062 15.5% ▲ +1,34771.3% Civil Civil 2,021 15% 2.8% +56 16.1% 14.8% 2024 **Civil Commitments** 0% -9.9% **T** 0.5% 2023 **Civil Commitments** 0.6% 64 **GRAND TOTAL** 13,695 100% 12.1% 🔺 +1,475**GRAND TOTAL** 100% 100%

Filings by Division & Code

Division	Case Type Description	Code	Summary	Change	% Change	Absolute Change
Criminal	Misdemeanor	M	853	A	+10.2%	+79
Criminal	Felony	F	383	A	+1.6%	+6
	Capias	CA	121	▼	-9.0%	-12
	Show Cause	SC	118	A	+9.3%	+10
	Civil Violation	CV	60	▼	-10.4%	-7
	Motion	MO	13	A	+30.0%	+3
	Total		1,548	A	5.4%	+79
Traffic	Infraction	I	7,963	A	+22.0%	+1,436
Hallic	Misdemeanor	M	1,976	▼	-4.2%	-86
	Capias	CA	51	▼	-22.7%	-15
	Show Cause	SC	34	▼	-15.0%	-6
	Felony	F	32	A	+68.4%	+13
	Civil Violation	CV	4	A	+300.0%	+3
	Motion	MO	1	A	-	+1
	Other	0	1	A	-	+1
	Total		10,062	A	15.5%	+1,347
Civil	Warrant in Debt	WD	989	A	+21.3%	+174
Civii	Garnishment	GA	555	▼	-5.8%	-34
	Unlawful Detainer	UD	183	▼	-3.7%	-7
	Admin License	AL	67	▼	-2.9%	-2
	Other	ОТ	63	A	-17.1%	-13
	Show Cause	SC	29	▼	-6.5%	-2
	Bond Forfeiture	BF	26	▼	-3.7%	-1
	Preliminary Protective Order	PP	26	▼	-33.3%	-13
	Abstract	AJ	20	▼	-60.0%	-30
	Protective Order	PO	17	▼	-15.0%	-3
	Impoundment	IM	13	A	+44.4%	+4
	Interrogatory	IN	12	▼	-53.8%	-14
	Detinue	DT	9	▼	-35.7%	-5
	Overweight	OC	6	A	+200.0%	+4
	Tenants Assertion	TA	2	A	+100.0%	+1
	Capias	CA	1	\leftrightarrow		-
	Motion for Judgment	MJ	1	▼	-50.0%	-1
	Petition-Restore Arms	PR	1	A	-	+1
	Zoning Violation	ZO	1	A	-	+1
	Counter Claim	CC	0	▼	-100.0%	-3
	Restricted Operators License	RL	0		-100.0%	-1
	Total		2,021	A	2.8%	+56
Civil	Temporary Detention Order	TD	36	▼	-21.7%	-10
Commitments	Emergency Custody Order	EC	28		+12.0%	+3
	Total		64	▼	-9.9%	-7
	GRAND TOTAL		13,695	A	12.1%	+1,475

^{*} Compared to same time period as previous year

^{**} Case Type Categories are defined in the 2017 Virginia Judicial Workload Assessment

Shenandoah
District: 26 FIPS: 171

January 2024 thru December 2024 Filings (Compared to January 2023 thru December 2023)


Filings by Major Case Category**				
Category	Summary	Change	% Change	Absolute Change
Felony	415	A	+4.8%	+19
Garnishment	567	▼	-7.8%	-48
General Civil	1,010	A	+21.0%	+175
Infraction/Civil Violation	8,034	A	+21.8%	+1,437
Landlord /Tenant	185	A	-3.1%	-6
Misdemeanor	2,830	A	-0.2%	-7
Other	611	_	-11.4%	-79
Protective Orders	43	▼	-27.1%	-16
GRAND TOTAL	13,695	A	12.1%	+1,475

^{*} Compared to same time period as previous year

Warren

January 2024 thru December 2024 Filings (Compared to January 2023 thru December 2023)

District: 26 FIPS: 187



Filings by Division & Code

Change A V V A V	% Change +15.9% +2.7% -9.5% -8.2% -19.5% -100.0% 7.1%	+174 +14 -16 -13 -15 -1 +143
* * * * * * * * * * * * * * * * * * *	+2.7% -9.5% -8.2% -19.5% -100.0% 7.1%	+14 -16 -13 -15 -1
* * * * * * * * * * * * * * * * * * *	-9.5% -8.2% -19.5% -100.0% 7.1%	-16 -13 -15 -1
¥	-8.2% -19.5% -100.0% 7.1%	-13 -15 -1
* * *	-19.5% -100.0% 7.1%	-15 -1
*	-100.0% 7.1%	-1
A	7.1%	
▼		+143
	-4.7%	
A		-201
	+4.9%	+60
A	+4,200.0%	+84
▼	-16.7%	-7
	-34.6%	-18
		-
		+1
▼		-81
A		+333
		+66
▼		-31
A		+17
A		+17
A		+5
A		+2
		+16
_		+3
_		+10
		-4
		-34
		+4
		+3
		+2
		-3
<u> </u>	-50.0%	-1
	-100.0%	-3
<u> </u>		_
▼	-100.0%	-2
*	-100.0% -100.0%	-1
▼ ▼	-100.0% -100.0% -100.0%	-1 -2
Y Y A	-100.0% -100.0% -100.0% 17.9%	-1 -2 +397
¥ ¥	-100.0% -100.0% -100.0% 17.9% -17.5%	-1 -2 +397 -17
Y Y A Y	-100.0% -100.0% -100.0% 17.9% -17.5% +27.0%	-1 -2 +397 -17 +10
¥ ¥	-100.0% -100.0% -100.0% 17.9% -17.5%	-1 -2 +397 -17
		▼ -34.6%

Category	Summary	Change	% Change	Absolute Change
Felony	559	A	+2.6%	+14
Garnishment	731	A	+11.6%	+76
General Civil	1,231	▼	+37.1%	+333

^{*} Compared to same time period as previous year

^{**} Case Type Categories are defined in the 2017 Virginia Judicial Workload Assessment

CPSS - GCMS CASELOAD STATISTICS OF THE GENERAL DISTRICT COURTS
January 2024 thru December 2024 Filings (Compared to January 2023 thru December 2023)

	Warren
District: 26	FIPS: 187

Infraction/Civil Violation	4,219	A	-2.9%	-128
Landlord /Tenant	209	A	-12.2%	-29
Misdemeanor	2,549	▼	+10.0%	+232
Other	866	▼	-4.9%	-45
Protective Orders	63	▼	-1.6%	-1
GRAND TOTAL	10,427	A	4.5%	+452

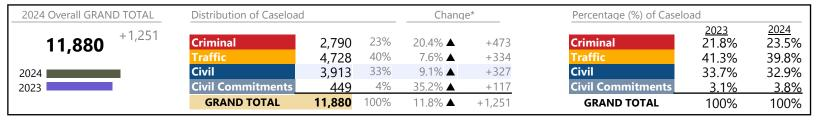
^{*} Compared to same time period as previous year

^{**} Case Type Categories are defined in the 2017 Virginia Judicial Workload Assessment

Winchester

January 2024 thru December 2024 Filings (Compared to January 2023 thru December 2023)

District: 26 FIPS: 840



Filings by Division & Code

Division	Case Type Description	Code	Summary	Change	% Change	Absolute Change
Criminal	Misdemeanor	M	1,742	A	+26.0%	+359
Criminai	Felony	F	516	A	+14.4%	+65
	Capias	CA	267	A	+3.5%	+9
	Show Cause	SC	228	A	+28.8%	+51
	Civil Violation	CV	37	▼	-22.9%	-11
	Total		2,790	A	20.4%	+473
Traffic	Infraction	I	3,453	A	+11.6%	+359
Haine	Misdemeanor	M	975	▼	-3.2%	-32
	Other	0	216	A	+10.8%	+21
	Capias	CA	33	▼	-38.9%	-21
	Show Cause	SC	28	A	+12.0%	+3
	Felony	F	23	A	+27.8%	+5
	Civil Violation	CV	0	▼	-100.0%	-1
	Total		4,728	A	7.6%	+334
Civil	Warrant in Debt	WD	1,649	A	+24.4%	+323
CIVII	Garnishment	GA	1,327	A	+3.1%	+40
	Unlawful Detainer	UD	325	▼	-12.4%	-46
	Admin License	AL	169	A	+43.2%	+51
	Abstract	AJ	110	A	+50.7%	+37
	Other	OT	72	▼	-14.3%	-12
	Detinue	DT	63	▼	-44.7%	-51
	Protective Order	PO	54	▼	-1.8%	-1
	Preliminary Protective Order	PP	41	A	+32.3%	+10
	Impoundment	IM	24	A	+50.0%	+8
	Interrogatory	IN	24	A	+60.0%	+9
	Bond Forfeiture	BF	21	▼	-22.2%	-6
	Show Cause	SC	20	▼	-47.4%	-18
	Zoning Violation	ZO	9	▼	-57.1%	-12
	Motion for Judgment	MJ	2	A	+100.0%	+1
	Counter Claim	CC	1	A	-	+1
	Petition-Restore Arms	PR	1	\Leftrightarrow		-
	Tenants Assertion	TA	1	▼	-83.3%	-5
	Capias	CA	0	▼	-100.0%	-1
	Third Party Claim	TH	0		-100.0%	-1
	Total		3,913	A	9.1%	+327
Civil	Mental Commitment	MC	255	A	+25.0%	+51
Commitments	Temporary Detention Order	TD	95	A	+55.7%	+34
	Emergency Custody Order	EC	71	A	+44.9%	+22
	Other	OT	25	A	+66.7%	+10
	Medical Emergency Temporary Detention Order	MT	3	\leftrightarrow		_
	Total		449	A	35.2%	+117
	GRAND TOTAL		11,880	A	11.8%	+1,251

^{*} Compared to same time period as previous year

^{**} Case Type Categories are defined in the 2017 Virginia Judicial Workload Assessment

Winchester
District: 26 FIPS: 840

January 2024 thru December 2024 Filings (Compared to January 2023 thru December 2023)

Filings by Major Case Category**				
Category	Summary	Change	% Change	Absolute Change
Felony	539	A	+14.9%	+70
Garnishment	1,351	A	+3.8%	+49
General Civil	1,721	A	+18.6%	+270
Infraction/Civil Violation	3,706	▼	+11.0%	+368
Involuntary Civil Commitments	25	A	+66.7%	+10
Landlord /Tenant	326	▼	-13.5%	-51
Misdemeanor	2,726	▼	+13.1%	+315
Other	1,391	A	+17.9%	+211
Protective Orders	95	A	+10.5%	+9
GRAND TOTAL	11,880	A	11.8%	+1,251

^{*} Compared to same time period as previous year

January 2024 thru December 2024 Filings (Compared to January 2023 thru December 2023)

District: 27 FIPS: 021

Bland

2024 Overall GRAND TOTAL Distribution of Caseload Percentage (%) of Caseload Change* 2024 2023 -1,933 6% 4.5% ▲ Criminal 6.4% Criminal 441 +19 4.8% 6,940 89% 6,163 -24.9% **T** -2,03892.4% 88.8% Civil Civil 5% 38.1% ▲ +90 2.7% 4.7% 2024 326 **Civil Commitments** 0% -28.6% **T** 2023 **Civil Commitments** 0.2% 0.1% 10 -4 **GRAND TOTAL** 6,940 100% -21.8% **T** -1,933 **GRAND TOTAL** 100% 100%

Filings by Division & Code

Division	Case Type Description	Code	Summary	Change	% Change	Absolute Change
Criminal	Misdemeanor	M	251	A .	+23.6%	+48
Criminal	Felony	F	148	▼	-16.9%	-30
	Show Cause	SC	25	A	+4.2%	+1
	Capias	CA	11	A	+10.0%	+1
	Civil Violation	CV	6	▼	-14.3%	-1
	Total		441	A	4.5%	+19
Traffic	Infraction	I	5,088	▼	-23.3%	-1,545
	Misdemeanor	M	1,062	▼	-31.3%	-484
	Civil Violation	CV	9	▼	-35.7%	-5
	Felony	F	2	A	+100.0%	+1
	Capias	CA	1	\leftrightarrow		-
	Show Cause	SC	1_		-83.3%	-5
	Total		6,163	▼	-24.9%	-2,038
Civil	Warrant in Debt	WD	161	A	+126.8%	+90
CIVII	Garnishment	GA	39	A	+14.7%	+5
	Overweight	OC	30	A	+76.5%	+13
	Motor Carrier	MC	28	A	+3.7%	+1
	Bond Forfeiture	BF	17	▼	-10.5%	-2
	Admin License	AL	14	▼	-63.2%	-24
	Other	OT	13	A	+18.2%	+2
	Unlawful Detainer	UD	10	A	+66.7%	+4
	Preliminary Protective Order	PP	7	A	+75.0%	+3
	Detinue	DT	3	A	+50.0%	+1
	Protective Order	PO	2	A	-	+2
	Abstract	AJ	1	▼	-66.7%	-2
	Petition-Restore Arms	PR	1	A	-	+1
	Counter Claim	CC	0	▼	-100.0%	-1
	Impoundment	IM	0	▼	-100.0%	-1
	Show Cause	SC	0	▼	-100.0%	-1
	Tenants Assertion	TA	0		-100.0%	-1
	Total		326	A	38.1%	+90
Civil	Temporary Detention Order	TD	7	A	+16.7%	+1
Commitments	Emergency Custody Order	EC	2	▼	-66.7%	-4
	Petition	PT	1	A	-	+1
	Other	ОТ	0	▼	-100.0%	-2
	Total		10	▼	-28.6%	-4
	GRAND TOTAL		6,940	▼	-21.8%	-1,933

Category	Summary	Change	% Change	Absolute Change
Felony	150	A	-16.2%	-29
Garnishment	39	A	+14.7%	+5
General Civil	165	A	+126.0%	+92
Infraction/Civil Violation	5,161	A	-22.9%	-1,537
Involuntary Civil Commitments	1	A	-50.0%	-1
Landlord /Tenant	10	▼	+42.9%	+3

^{*} Compared to same time period as previous year

^{**} Case Type Categories are defined in the 2017 Virginia Judicial Workload Assessment

				Dialia
January 2024 thru December 2024 Filings (Compared to January 2	2023 thru December 2023)		District: 27	FIPS: 021
Misdemeanor	1,313	▼	-24.9%	-436
Other	92	▼	-27.6%	-35
Protective Orders	9	A	+125.0%	+5
GRAND TOTAL	6,940	▼	-21.8%	-1,933

Bland

^{*} Compared to same time period as previous year

^{**} Case Type Categories are defined in the 2017 Virginia Judicial Workload Assessment

January 2024 thru December 2024 Filings (Compared to January 2023 thru December 2023)

Carroll
District: 27 FIPS: 035

2024 Overall GRAND TOTAL Distribution of Caseload Change* Percentage (%) of Caseload 2024 2023 -542 4% Criminal -20.0% **T** Criminal 3.8% 777 -194 4.6% 20,378 18,199 89% -593 89.3% -3.2% **▼** 89.8% Civil Civil 1,325 7% 22.9% 🛦 +247 5.2% 6.5% 2024 **Civil Commitments** 0% -2.5% **T** 2023 **Civil Commitments** 0.4% 0.4% <u>77</u> **GRAND TOTAL** 20,378 100% -2.6% **T** -542 **GRAND TOTAL** 100% 100%

Filings by Division & Code

Division	Case Type Description	Code	Summary	Change	% Change	Absolute Change
Criminal	Misdemeanor	M	465	▼	-21.1%	-124
Criminai	Felony	F	228	▼	-20.8%	-60
	Capias	CA	42	A	+2.4%	+1
	Show Cause	SC	28	A	+21.7%	+5
	Civil Violation	CV	14	▼	-53.3%	-16
	Total		777	▼	-20.0%	-194
Traffic	Infraction	I	15,841	▼	-4.4%	-721
Harric	Misdemeanor	M	2,318	A	+6.1%	+134
	Felony	F	16	▼	-38.5%	-10
	Show Cause	SC	16	A	+23.1%	+3
	Capias	CA	8		+14.3%	+1
	Total	_	18,199	▼	-3.2%	-593
Civil	Warrant in Debt	WD	689	A	+72.3%	+289
CIVII	Garnishment	GA	308	A	+7.3%	+21
	Unlawful Detainer	UD	72	▼	-41.5%	-51
	Other	OT	60	A	+15.4%	+8
	Impoundment	IM	52	▼	-18.8%	-12
	Preliminary Protective Order	PP	33	A	+10.0%	+3
	Protective Order	PO	30	A	+36.4%	+8
	Bond Forfeiture	BF	26	▼	-7.1%	-2
	Admin License	AL	25	A	+19.0%	+4
	Detinue	DT	10	▼	-16.7%	-2
	Overweight	OC	10	▼	-47.4%	-9
	Abstract	AJ	5	▼	-44.4%	-4
	Show Cause	SC	2	▼	-60.0%	-3
	Counter Claim	CC	1	A	-	+1
	Motion for Judgment	MJ	1	A	-	+1
	Petition-Restore Arms	PR	1	▼	-66.7%	-2
	Interrogatory	IN	0	▼	-100.0%	-2
	Tenants Assertion	TA	0	▼	-100.0%	-1
	Total	£	1,325		22.9%	+247
Civil	Temporary Detention Order	TD	45	\leftrightarrow		-
Commitments	Emergency Custody Order	EC	32		-5.9%	-2
	Total		77	▼	-2.5%	-2
	GRAND TOTAL		20,378	▼	-2.6%	-542

Category	Summary	Change	% Change	Absolute Change
Felony	244	▼	-22.3%	-70
Garnishment	308	▼	+6.6%	+19
General Civil	702	A	+68.8%	+286
Infraction/Civil Violation	15,865	▼	-4.5%	-746
Landlord /Tenant	72	▼	-41.9%	-52
Misdemeanor	2,783	▼	+0.4%	+10
Other	341	A		0
Protective Orders	63	A	+21.2%	+11

^{*} Compared to same time period as previous year

^{**} Case Type Categories are defined in the 2017 Virginia Judicial Workload Assessment

January 2024 thru December 2024 Filings (Compared to January 2023 thru December 2023)

Carroll
District: 27 FIPS: 035

GRAND TOTAL 20,378 ▼ -2.6% -542

^{*} Compared to same time period as previous year

January 2024 thru December 2024 Filings (Compared to January 2023 thru December 2023)

Floyd
District: 27 FIPS: 063

2024 Overall GRAND TOTAL Distribution of Caseload Change* Percentage (%) of Caseload 2023 11.5% 2024 -197 13% Criminal 5.1% ▲ Criminal 13.0% 331 +16 2,542 67% -10.8% **T** -205 66.7% 1,695 69.4% Civil Civil 489 19% 3.2% ▲ +15 17.3% 19.2% 2024 **Civil Commitments** 1% -46.0% **T** 2023 -23 **Civil Commitments** 1.8% 1.1% 27 **GRAND TOTAL** 2,542 100% -197 -7.2% **▼ GRAND TOTAL** 100% 100%

Filings by Division & Code

Division	Case Type Description	Code	Summary	Change	% Change	Absolute Change
Criminal	Misdemeanor	M	218	A	+9.5%	+19
Criminal	Felony	F	62	A	+3.3%	+2
	Civil Violation	CV	19	▼	-50.0%	-19
	Show Cause	SC	19	A	+90.0%	+9
	Capias	CA	13	A	+62.5%	+5
	Total		331	A .	5.1%	+16
Traffic	Infraction	I	1,475	▼	-9.3%	-151
Hairic	Misdemeanor	M	205	▼	-12.4%	-29
	Capias	CA	7	\Leftrightarrow		
	Show Cause	SC	6	▼	-68.4%	-13
	Felony	F	2	▼	-85.7%	-12
	Total		1,695	▼	-10.8%	-205
Civil	Warrant in Debt	WD	266	A	+13.7%	+32
CIVII	Garnishment	GA	83	▼	-6.7%	-6
	Unlawful Detainer	UD	28	▼	-33.3%	-14
	Admin License	AL	24	▼	-25.0%	-8
	Other	OT	21	▼	-4.5%	-1
	Preliminary Protective Order	PP	19	A	+35.7%	+ 5
	Protective Order	PO	14	A	+40.0%	+4
	Show Cause	SC	9	▼	-18.2%	-2
	Interrogatory	IN	8	A	+33.3%	+2
	Impoundment	IM	7	A	+40.0%	+2
	Detinue	DT	6	A	+20.0%	+1
	Abstract	AJ	1	▼	-50.0%	-1
	Capias	CA	1	A	-	+1
	Petition-Restore Arms	PR	1	A	-	+1
	Restricted Operators License	RL	1	A	-	+1
	Counter Claim	СС	0	▼	-100.0%	-2
	Total		489	A	3.2%	+15
Civil	Temporary Detention Order	TD	17	▼	-43.3%	-13
Commitments	Emergency Custody Order	EC	10		-50.0%	-10
	Total		27	▼	-46.0%	-23
	GRAND TOTAL		2,542	▼	-7.2%	-197

Category	Summary	Change	% Change	Absolute Change
Felony	64	▼	-13.5%	-10
Garnishment	91	A	-4.2%	-4
General Civil	275	A	+12.7%	+31
Infraction/Civil Violation	1,494	▼	-10.2%	-170
Landlord /Tenant	28	▼	-33.3%	-14
Misdemeanor	424	A	-2.1%	-9
Other	133	_	-18.4%	-30
Protective Orders	33	A	+37.5%	+9
GRAND TOTAL	2,542	▼	-7.2%	-197

^{*} Compared to same time period as previous year

^{**} Case Type Categories are defined in the 2017 Virginia Judicial Workload Assessment

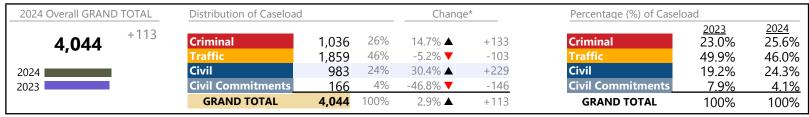
January 2024 thru December 2024 Filings (Compared to January 2023 thru December 2023)

Floyd
District: 27 FIPS: 063

January 2024 thru December 2024 Filings (Compared to January 2023 thru December 2023)

Galax

District: 27 FIPS: 640



Filings by Division & Code

Division	Case Type Description	Code	Summary	Change	% Change	Absolute Change
Criminal	Misdemeanor	M	638	A	+19.9%	+106
Criminai	Felony	F	219	A	+5.3%	+11
	Capias	CA	86	▼	-7.5%	-7
	Show Cause	SC	78	A	+39.3%	+22
	Civil Violation	CV	15	A	+7.1%	+1
	Total		1,036	A	14.7%	+133
Traffic	Infraction	I	1,545	A	+2.2%	+33
Harrie	Misdemeanor	M	308	▼	-27.4%	-116
	Felony	F	3	▼	-66.7%	-6
	Show Cause	SC	2	▼	-75.0%	-6
	Capias	CA	1	▼	-85.7%	-6
	Civil Violation	CV	0	▼	-100.0%	-2
	Total		1,859	▼	-5.2%	-103
Civil	Warrant in Debt	WD	395	A	+36.7%	+106
Civii	Garnishment	GA	248	A	+30.5%	+58
	Impoundment	IM	87	A	+52.6%	+30
	Detinue	DT	72	A	+38.5%	+20
	Other	OT	60	A	+30.4%	+14
	Unlawful Detainer	UD	43	▼	-6.5%	-3
	Admin License	AL	25	A	+38.9%	+7
	Preliminary Protective Order	PP	17	▼	-15.0%	-3
	Protective Order	PO	16	\leftrightarrow		-
	Show Cause	SC	7	A	+250.0%	+5
	Bond Forfeiture	BF	6	▼	-53.8%	-7
	Interrogatory	IN	3	A	+50.0%	+1
	Abstract	AJ	2	A	-	+2
	Capias	CA	1	A	-	+1
	Petition-Restore Arms	PR	1	▼	-50.0%	-1
	Tenants Assertion	TA	0	▼	-100.0%	-1
	Total		983	A	30.4%	+229
Civil	Mental Commitment	MC	98	▼	-57.4%	-132
Commitments	Temporary Detention Order	TD	31	▼	-40.4%	-21
	Emergency Custody Order	EC	29	A	+20.8%	+5
	Medical Emergency Temporary Detention Order	MT	4	▼	-33.3%	-2
	Other	ОТ	4		-	+4
	Total		166	▼	-46.8%	-146
	GRAND TOTAL		4,044	A	2.9%	+113

Category	Summary	Change	% Change	Absolute Change
Felony	222	▼	+2.3%	+5
Garnishment	251	A	+30.7%	+59
General Civil	481	A	+37.0%	+130
Infraction/Civil Violation	1,560	▼	+2.1%	+32
Involuntary Civil Commitments	4	A	-	+4
Landlord /Tenant	43	▼	-8.5%	-4

^{*} Compared to same time period as previous year

^{**} Case Type Categories are defined in the 2017 Virginia Judicial Workload Assessment

January 2024 thru December 2024 Filings (Compared to January 2	2023 thru December 2023)		District: 27	FIPS: 640
Misdemeanor	946	▼	-1.0%	-10
Other	504	A	-16.6%	-100
Protective Orders	33	▼	-8.3%	-3
GRAND TOTAL	4,044	A	2.9%	+113

Galax

^{*} Compared to same time period as previous year

^{**} Case Type Categories are defined in the 2017 Virginia Judicial Workload Assessment

January 2024 thru December 2024 Filings (Compared to January 2023 thru December 2023)

District: 27 FIPS: 071

Giles

2024 Overall GRAND TOTAL Distribution of Caseload Change* Percentage (%) of Caseload 2023 7.3% 2024 -331 9% Criminal 8.6% Criminal 12.1% 🔺 +58 6,224 536 77% 76.9% 4,785 -10.2% **T** -541 81.3% Civil Civil 846 14% 18.3% ▲ +131 10.9% 13.6% 2024 **Civil Commitments** 1% 2023 58.3% ▲ +21 **Civil Commitments** 0.5% 0.9% 57 **GRAND TOTAL** 100% 6,224 -5.0% **▼** -331 **GRAND TOTAL** 100% 100%

Filings by Division & Code

Division	Case Type Description	Code	Summary	Change	% Change	Absolute Change
Criminal	Misdemeanor	M	317	A	+9.3%	+27
Criminal	Felony	F	127	A	+33.7%	+32
	Show Cause	SC	35	▼	-25.5%	-12
	Civil Violation	CV	31	A	+29.2%	+ 7
	Capias	CA	26	A	+18.2%	+4
	Total		536	A	12.1%	+58
Traffic	Infraction	I	4,286	▼	-11.0%	-529
Hailic	Misdemeanor	M	483	▼	-3.2%	-16
	Show Cause	SC	9	A	+125.0%	+5
	Capias	CA	3	A	+50.0%	+1
	Felony	F	3	▼	-40.0%	-2
	Restricted Operators License	RL	1	\leftrightarrow		-
	Total		4,785	▼	-10.2%	-541
Civil	Warrant in Debt	WD	447	A	+52.0%	+153
CIVII	Garnishment	GA	192	A	+8.5%	+15
	Unlawful Detainer	UD	94	▼	-22.3%	-27
	Preliminary Protective Order	PP	26	▼	-29.7%	-11
	Other	OT	24	A	-4.0%	-1
	Admin License	AL	17	▼	-5.6%	-1
	Protective Order	PO	17	▼	-19.0%	-4
	Bond Forfeiture	BF	11	A	+83.3%	+5
	Abstract	AJ	7	\leftrightarrow		-
	Overweight	OC	5	A	+400.0%	+4
	Detinue	DT	3	▼	-25.0%	-1
	Impoundment	IM	3	A	+50.0%	+1
	Interrogatory	IN	0	▼	-100.0%	-1
	Petition-Restore Arms	PR	0	▼	-100.0%	-1
	Total		846	A	18.3%	+131
Civil	Temporary Detention Order	TD	42	A	+50.0%	+14
Commitments	Emergency Custody Order	EC	12	A	+50.0%	+4
	Other	OT	3			+3
	Total		57	A	58.3%	+21
						-331

Filings by Major Case Category**

Category	Summary	Change	% Change	Absolute Change
Felony	130	▼	+30.0%	+30
Garnishment	192	▼	+7.9%	+14
General Civil	452	A	+51.2%	+153
Infraction/Civil Violation	4,322	A	-10.7%	-518
Involuntary Civil Commitments	3	A	-	+3
Landlord /Tenant	94	▼	-22.3%	-27
Misdemeanor	801	A	+1.4%	+11
Other	187	A	+10.7%	+18
Protective Orders	43	▼	-25.9%	-15

^{*} Compared to same time period as previous year

^{**} Case Type Categories are defined in the 2017 Virginia Judicial Workload Assessment

CPSS - GCMS CASELOAD STATISTICS OF THE GENERAL DISTRICT COURTS
January 2024 thru December 2024 Filings (Compared to January 2023 thru December 2023)

GilesDistrict: 27 FIPS: 071

GRAND TOTAL **6,224** ▼ -5.0% -331

* Compared to same time period as previous year

** Case Type Categories are defined in the 2017 Virginia Judicial Workload Assessment

Grayson

January 2024 thru December 2024 Filings (Compared to January 2023 thru December 2023) District: 27 FIPS: 077

2024 Overall GRAND TOTAL Distribution of Caseload Change* Percentage (%) of Caseload 2023 28.5% 2024 -80 25.3% 25% Criminal -15.4% **▼** -79 Criminal 434 1,717 37% 6.0% ▲ 37.3% 640 +36 33.6% Civil Civil 615 36% -2.8% **▼** -18 35.2% 35.8% 2024 ■ **Civil Commitments** 2% -40.4% **T** -19 2023 **Civil Commitments** 2.6% 1.6% 28 **GRAND TOTAL** 1,717 100% -80 -4.5% **T GRAND TOTAL** 100% 100%

Filings by Division & Code

Division	Case Type Description	Code	Summary	Change	% Change	Absolute Change
Criminal	Misdemeanor	M	254	▼	-10.6%	-30
Criminai	Felony	F	143	▼	-16.9%	-29
	Capias	CA	18	▼	-45.5%	-15
	Show Cause	SC	16	▼	-23.8%	-5
	Civil Violation	CV	3	\leftrightarrow		-
	Total		434	▼	-15.4%	-79
Traffic	Infraction	I	452	A	+5.4%	+23
Hallic	Misdemeanor	M	180	A	+7.8%	+13
	Felony	F	8	A	+100.0%	+4
	Capias	CA	0	▼	-100.0%	-2
	Show Cause	SC	0	▼	-100.0%	-2
	Total		640	A	6.0%	+36
Civil	Warrant in Debt	WD	366	▼	-12.6%	-53
CIVII	Garnishment	GA	95	▼	-2.1%	-2
	Unlawful Detainer	UD	35	▼	-2.8%	-1
	Preliminary Protective Order	PP	30	A	+275.0%	+22
	Protective Order	PO	27	A	+575.0%	+23
	Other	ОТ	22	A	+100.0%	+11
	Impoundment	IM	17	A	+21.4%	+3
	Bond Forfeiture	BF	8	▼	-27.3%	-3
	Detinue	DT	7	▼	-22.2%	-2
	Abstract	AJ	3	▼	-66.7%	-6
	Admin License	AL	3	▼	-66.7%	-6
	Restricted Operators License	RL	1	A	-	+1
	Show Cause	SC	1	\Leftrightarrow		-
	Petition-Restore Arms	PR	0	▼	-100.0%	-4
	Tenants Assertion	TA	0	▼	-100.0%	-1
	Total		615	▼	-2.8%	-18
Civil	Temporary Detention Order	TD	15	▼	-42.3%	-11
Commitments	Emergency Custody Order	EC	8	▼	-46.7%	-7
Commitments	Mental Commitment	MC	5	▼	-16.7%	-1
	Total		28	▼	-40.4%	-19
	GRAND TOTAL		1,717	▼	-4.5%	-80

Category	Summary	Change	% Change	Absolute Change
Felony	151	A	-14.2%	-25
Garnishment	95	▼	-2.1%	-2
General Civil	377	A	-12.7%	-55
Infraction/Civil Violation	455	A	+5.3%	+23
Landlord /Tenant	35	▼	-5.4%	-2
Misdemeanor	435	A	-3.5%	-16
Other	112	▼	-30.0%	-48
Protective Orders	57	A	+375.0%	+45
GRAND TOTAL	1,717	▼	-4.5%	-80

^{*} Compared to same time period as previous year

^{**} Case Type Categories are defined in the 2017 Virginia Judicial Workload Assessment

GraysonDistrict: 27 FIPS: 077

January 2024 thru December 2024 Filings (Compared to January 2023 thru December 2023)

^{*} Compared to same time period as previous year

MontgomeryDistrict: 27 FIPS: 121

January 2024 thru December 2024 Filings (Compared to January 2023 thru December 2023)

2024 Overall GRAND To	OTAL	Distribution of Caseload	d		Change	e*	Percentage (%) of Caselo	Percentage (%) of Caseload	
22,003	+864	Criminal Traffic	4,283 12,089	19% 55%	10.7% ▲ 0.0% ▲	+415 +1	Criminal Traffic	<u>2023</u> 18.3% 57.2%	2024 19.5% 54.9%
2024		Civil Civil Commitments	4,879 752	22% 3%	11.7% ▲ -8.0% ▼	+513 -65	Civil Commitments	20.7% 3.9%	22.2% 3.4%
2023		GRAND TOTAL	22,003	100%	4.1% ▲	+864	GRAND TOTAL	100%	100%

Filings by Division & Code

Division	Case Type Description	Code	Summary	Change	% Change	Absolute Change
Criminal	Misdemeanor	M	2,756	A	+13.9%	+336
Criminal	Felony	F	1,029	A	+13.1%	+119
	Capias	CA	255	A	+14.3%	+32
	Show Cause	SC	145	▼	-22.9%	-43
	Civil Violation	CV	98	▼	-22.8%	-29
	Total		4,283	A	10.7%	+415
Traffic	Infraction	I	10,119	▼	-0.4%	-37
Haine	Misdemeanor	M	1,859	A	+2.7%	+49
	Felony	F	37	▼	-14.0%	-6
	Capias	CA	29	A	+61.1%	+11
	Show Cause	SC	17	▼	-10.5%	-2
	Other	0	15	A	+15.4%	+2
	Civil Violation	CV	7	▼	-12.5%	-1
	Restricted Operators License	RL	6	▼	-71.4%	-15
	Total		12,089	A	0.0%	+1
Civil	Warrant in Debt	WD	1,747	A	+23.6%	+334
CIVII	Garnishment	GA	1,416	A	+14.8%	+183
	Unlawful Detainer	UD	715	▼	-18.3%	-160
	Admin License	AL	291	A	+32.3%	+71
	Other	ОТ	179	A	+1.7%	+3
	Preliminary Protective Order	PP	92	A	+3.4%	+3
	Bond Forfeiture	BF	91	A	+49.2%	+30
	Abstract	AJ	90	A	+69.8%	+37
	Protective Order	PO	72	▼	-8.9%	-7
	Interrogatory	IN	53	A	+51.4%	+18
	Impoundment	IM	47	A	+104.3%	+24
	Detinue	DT	40	▼	-42.0%	-29
	Show Cause	SC	34	A	+61.9%	+13
	Tenants Assertion	TA	5	\Leftrightarrow		_
	Counter Claim	CC	4	A	+100.0%	+2
	Capias	CA	2	A	+100.0%	+1
	Motion for Judgment	MJ		▼	-75.0%	-3
	Overweight	OC	0	V	-100.0%	-1
	Petition-Restore Arms	PR	0	▼	-100.0%	-4
	Restricted Operators License	RL	0	▼	-100.0%	-1
	Third Party Claim	TH	0	V	-100.0%	-1
	Total	-	4,879	A	11.7%	+513
Civil	Mental Commitment	MC	359	A	+4.7%	+16
	Tamananan Datantian Oudan	TD	214	▼	-18.6%	-49
Commitments	Emergency Custody Order	EC	90	▼	-21.1%	-24
	Other	ОТ	67	▼	-17.3%	-14
	Medical Emergency Temporary Detention Order	MT	22	A	+46.7%	+7
	Medical Emergency Custody Order	ME	0	▼	-100.0%	-1
	Total		752	▼	-8.0%	-65
	GRAND TOTAL		22,003	A	4.1%	+864

^{*} Compared to same time period as previous year

^{**} Case Type Categories are defined in the 2017 Virginia Judicial Workload Assessment

MontgomeryDistrict: 27 FIPS: 121

January 2024 thru December 2024 Filings (Compared to January 2023 thru December 2023)

Filings by Major Case Category**				
Category	Summary	Change	% Change	Absolute Change
Felony	1,066	▼	+11.9%	+113
Garnishment	1,469	A	+15.9%	+201
General Civil	1,806	▼	+20.1%	+302
Infraction/Civil Violation	10,239	▼	-0.6%	-66
Involuntary Civil Commitments	67	▼	-17.3%	-14
Landlord /Tenant	720	▼	-18.2%	-160
Misdemeanor	4,621	▼	+8.7%	+369
Other	1,851	A	+7.1%	+123
Protective Orders	164	▼	-2.4%	-4
GRAND TOTAL	22,003	A	4.1%	+864

^{*} Compared to same time period as previous year

^{**} Case Type Categories are defined in the 2017 Virginia Judicial Workload Assessment

Pulaski

January 2024 thru December 2024 Filings (Compared to January 2023 thru December 2023)

District: 27 FIPS: 155

2024 Overall GRAND TOTAL		Distribution of Caseload			Change*		Percentage (%) of Caselo	Percentage (%) of Caseload	
15,992	+631	Criminal Traffic	2,411 10,801	15% 68%	-5.0% ▼ 4.8% ▲	-127 +499	Criminal Traffic	2023 16.5% 67.1%	2024 15.1% 67.5%
2024		Civil	2,421	15%	13.0% ▲	+278	Civil	14.0%	15.1%
2023	l	GRAND TOTAL	359 15,992	100%	-5.0% ▼ 4.1% ▲	-19 +631	Civil Commitments GRAND TOTAL	2.5% 100%	2.2% 100%

Filings by Division & Code

Division	Case Type Description	Code	Summary	Change	% Change	Absolute Change
Criminal	Misdemeanor	M	1,563	\Leftrightarrow		-
Criminal	Felony	F	479	▼	-0.4%	-2
	Show Cause	SC	180	▼	-25.0%	-60
	Capias	CA	163	▼	-23.8%	-51
	Civil Violation	CV	26	▼	-33.3%	-13
	Motion	MO	0	▼	-100.0%	-1
	Total		2,411	▼	-5.0%	-127
Traffic	Infraction	I	9,295	A	+5.1%	+455
Traine	Misdemeanor	M	1,473	A	+3.1%	+44
	Felony	F	17	A	+21.4%	+3
	Show Cause	SC	7	A	+40.0%	+2
	Capias	CA	4	▼	-42.9%	-3
	Other	0	2	A	-	+2
	Civil Violation	CV	1	A	_	+1
	Motion	МО	1	A	_	+1
	Restricted Operators License	RL	1	<u> </u>	-85.7%	-6
	Total	110	10,801	A	4.8%	+499
Civil	Warrant in Debt	WD	1,104	A	+36.6%	+296
Civil	Garnishment	GA	442	A	+12.8%	+50
	Unlawful Detainer	UD	402	A	+1.5%	+6
	Other	ОТ	141	A	-18.0%	-31
	Preliminary Protective Order	PP	83	<u></u>	-10.8%	-10
	Detinue	DT	81	A	+39.7%	+23
	Protective Order	PO	63	<u>−</u>	-19.2%	-15
	Bond Forfeiture	BF	34	· ·	-35.8%	-19
	Admin License	AL	29	A	+7.4%	+2
	Interrogatory	IN	15	—	-6.3%	-1
	Impoundment	IM	9	À	+200.0%	+6
	Abstract	AJ	5	_	+66.7%	+2
	Motion for Judgment	MJ	5	A	+00.770	+2
	Show Cause	SC		•	-86.2%	+5 -25
		PR	4	•	-86.2% -50.0%	-25 -3
	Petition-Restore Arms		3	V	-50.070	-5
	Overweight	OC	1	↔	100.00/	-
	Capias	CA	0	_	-100.0%	-3
	Restricted Operators License	RL	0		-100.0%	-1
	Tenants Assertion	TA	0	<u>▼</u>	-100.0%	-4
	Total	-	2,421		13.0%	+278
Civil	Temporary Detention Order	TD	154	A	+21.3%	+27
Commitments	Emergency Custody Order	EC	99	▼	-10.0%	-11
	Mental Commitment	MC	91	▼	-26.6%	-33
	Other	OT	10	▼	-28.6%	-4
	Medical Emergency Temporary Detention Order	MT	5	A	+150.0%	+3
	Medical Emergency Custody Order	ME	0	▼	-100.0%	-1
	Total		359	▼	-5.0%	-19
	GRAND TOTAL		15,992	A	4.1%	+631

^{*} Compared to same time period as previous year

^{**} Case Type Categories are defined in the 2017 Virginia Judicial Workload Assessment

January 2024 thru December 2024 Filings (Compared to January 2023 thru December 2023)

Pulaski
District: 27 FIPS: 155


Filings by Major Case Category**				
Category	Summary	Change	% Change	Absolute Change
Felony	496	A	+0.2%	+1
Garnishment	457	A	+12.0%	+49
General Civil	1,204	A	+36.8%	+324
Infraction/Civil Violation	9,325	A	+5.0%	+445
Involuntary Civil Commitments	10	▼	-28.6%	-4
Landlord /Tenant	402	▼	+0.5%	+2
Misdemeanor	3,037	▼	+1.2%	+37
Other	915	A	-17.8%	-198
Protective Orders	146	▼	-14.6%	-25
GRAND TOTAL	15,992	A	4.1%	+631

^{*} Compared to same time period as previous year

Radford

January 2024 thru December 2024 Filings (Compared to January 2023 thru December 2023)

District: 27 FIPS: 750



Filings by Division & Code

Criminal Criminal	Case Type Description	Code	Summary	Change	% Change	Absolute Change
Criminal	1 dt - 1			3	70 01101190	Absolute change
Criminal	Misdemeanor	M	708	A	+40.2%	+203
· ·	Felony	F	80	▼	-7.0%	-6
	Show Cause	SC	52	▼	-27.8%	-20
	Civil Violation	CV	36	A	+33.3%	+9
	Capias	CA	26	A	+116.7%	+14
	Restricted Operators License	RL	0	▼	-100.0%	-1
	Total		902	A	28.3%	+199
Traffic	Infraction	I	1,591	A	+20.8%	+274
Паппс	Misdemeanor	M	327	▼	-3.5%	-12
	Show Cause	SC	14	A	+600.0%	+12
	Other	0	9	A	-	+9
	Capias	CA	2	▼	-33.3%	-1
	Civil Violation	CV	0	▼	-100.0%	-4
	Felony	F	0	▼	-100.0%	-4
	Restricted Operators License	RL	Ö	▼	-100.0%	-9
	Total		1,943	A	15.8%	+265
Civil	Warrant in Debt	WD	398	A	+31.8%	+96
CIVII	Unlawful Detainer	UD	245	▼	-15.5%	-45
	Garnishment	GA	146	▼	-8.2%	-13
	Admin License	AL	66	A	+8.2%	+5
	Other	ОТ	58	A	-4.9%	-3
	Preliminary Protective Order	PP	50	A	+8.7%	+4
	Protective Order	PO	47	A	+23.7%	+9
	Bond Forfeiture	BF	6	A	+200.0%	+4
	Capias	CA	3	A	-	+3
	Detinue	DT	2	A	_	+2
	Abstract	AJ	0	▼	-100.0%	-1
	Interrogatory	IN	0	▼	-100.0%	-7
	Show Cause	SC	Ö	▼	-100.0%	-11
	Tenants Assertion	TA	0	▼	-100.0%	-2
	Total		1,021	A	4.2%	+41
Civil	Temporary Detention Order	TD	106	A	+60.6%	+40
Commitments	Mental Commitment	MC	63	A	+2,000.0%	+60
Communents	Emergency Custody Order	EC	60	A	+130.8%	+34
	Other	ОТ	0	▼	-100.0%	-1
	Total		229	A	138.5%	+133
	GRAND TOTAL		4,095	A	18.5%	+638

Category	Summary	Change	% Change	Absolute Change
Felony	80	▼	-11.1%	-10
Garnishment	146	▼	-12.0%	-20
General Civil	402	A	+32.7%	+99
Infraction/Civil Violation	1,636	A	+21.4%	+288
Involuntary Civil Commitments	0	▼	-100.0%	-1
Landlord /Tenant	245	▼	-16.1%	-47

^{*} Compared to same time period as previous year

^{**} Case Type Categories are defined in the 2017 Virginia Judicial Workload Assessment

CPSS - GCMS CASELOAD STATISTICS OF THE GENERAL DISTRICT COURTS
January 2024 thru December 2024 Filings (Compared to January 2023 thru December 2023)

Radford
District: 27 FIPS: 750

Misdemeanor 1,035 +21.2% +181 Other 454 +42.3% +135 **Protective Orders** 97 +15.5% +13 **GRAND TOTAL** 4,095 +638 ▲ 18.5%

^{*} Compared to same time period as previous year

^{**} Case Type Categories are defined in the 2017 Virginia Judicial Workload Assessment

January 2024 thru December 2024 Filings (Compared to January 2023 thru December 2023)

Wythe District: 27 FIPS: 197

2024 Overall GRAND TOTAL Distribution of Caseload Percentage (%) of Caseload Change* 2024 2023 10.2% -300 13% 12.9% 24.0% 🔺 Criminal 16,796 Criminal 2,164 +419 73% 73.1% 12,274 -8.1% **▼** -1,08278.1% Civil Civil 2,103 13% 17.8% +318 10.4% 12.5% 2024 **Civil Commitments** 2% 2023 255 21.4% +45 **Civil Commitments** 1.2% 1.5% **GRAND TOTAL** 16,796 100% -1.8% **▼** -300 **GRAND TOTAL** 100% 100%

Filings by Division & Code

Division	Case Type Description	Code	Summary	Change	% Change	Absolute Change
Criminal	Misdemeanor	M	1,430	A	+27.2%	+306
Criminal	Felony	F	463	A	+27.9%	+101
	Capias	CA	155	A	+5.4%	+8
	Show Cause	SC	71	A	+1.4%	+1
	Civil Violation	CV	44	A	+10.0%	+4
	Restricted Operators License	RL	1	▼	-50.0%	-1
	Total		2,164	A	24.0%	+419
Traffic	Infraction	I	9,954	▼	-12.8%	-1,456
Hailic	Misdemeanor	M	2,201	A	+17.9%	+334
	Capias	CA	43	A	+72.0%	+18
	Felony	F	32	A	+146.2%	+19
	Civil Violation	CV	24	A	+50.0%	+8
	Show Cause	SC	18	▼	-25.0%	-6
	Restricted Operators License	RL	2	A	+100.0%	+1
	Total		12,274	▼	-8.1%	-1,082
Civil	Warrant in Debt	WD	1,099	A	+56.1%	+395
CIVII	Garnishment	GA	505	A	+4.8%	+23
	Unlawful Detainer	UD	128	▼	-30.4%	-56
	Other	OT	116	▼	-12.8%	-17
	Preliminary Protective Order	PP	57	▼	-12.3%	-8
	Protective Order	PO	54	▼	-16.9%	-11
	Admin License	AL	39	A	+2.6%	+1
	Detinue	DT	36	▼	-21.7%	-10
	Bond Forfeiture	BF	27	▼	-18.2%	-6
	Abstract	AJ	15	A	+200.0%	+10
	Show Cause	SC	8	\leftrightarrow		-
	Motion for Judgment	MJ	5	A	+25.0%	+1
	Petition-Restore Arms	PR	5	A	+25.0%	+1
	Tenants Assertion	TA	5	A	+66.7%	+2
	Interrogatory	IN	2	▼	-60.0%	-3
	Cross Claim	CR	1	A	-	+1
	Impoundment	IM	1	▼	-80.0%	-4
	Counter Claim	CC	0	▼	-100.0%	-1
	Total	-	2,103	A	17.8%	+318
Civil	Temporary Detention Order	TD	128	A	+7.6%	+9
Commitments	Emergency Custody Order	EC	127		+39.6%	+36
Commitments	Total		255	A	21.4%	+45
	GRAND TOTAL		16,796	▼	-1.8%	-300

Category	Summary	Change	% Change	Absolute Change
Felony	495	A	+32.0%	+120
Garnishment	507	▼	+4.1%	+20
General Civil	1,147	A	+50.3%	+384
Infraction/Civil Violation	10,022	A	-12.6%	-1,444
Landlord /Tenant	133	A	-28.9%	-54

^{*} Compared to same time period as previous year

^{**} Case Type Categories are defined in the 2017 Virginia Judicial Workload Assessment

CPSS - GCMS CASELOAD STATISTICS OF THE GENERAL		Wythe		
January 2024 thru December 2024 Filings (Compared to January	District: 27	FIPS: 197		
Misdemeanor	3,634	A	+21.4%	+640
Other	747	A	+7.6%	+53
Protective Orders	111	▼	-14.6%	-19
GRAND TOTAL	16,796	▼	-1.8%	-300

^{*} Compared to same time period as previous year

^{**} Case Type Categories are defined in the 2017 Virginia Judicial Workload Assessment

January 2024 thru December 2024 Filings (Compared to January 2023 thru December 2023)

Bristol
District: 28 FIPS: 520

2024 Overall GRAND TOTAL Distribution of Caseload Change* Percentage (%) of Caseload 2023 20.4% 2024 +371 20.2% 20% 2.5% 🔺 Criminal Criminal 2,280 +56 11,269 62% +341 61.9% 6,973 5.1% ▲ 60.9% Civil Civil 14.0% 1,575 14% 4.1% 🛦 +62 13.9% 2024 **Civil Commitments** 4% -16.6% **T** 2023 441 -88 **Civil Commitments** 4.9% 3.9% **GRAND TOTAL** 11,269 100% +371 3.4% ▲ **GRAND TOTAL** 100% 100%

Filings by Division & Code

Division	Case Type Description	Code	Summary	Change	% Change	Absolute Change
Criminal	Misdemeanor	M	1,308	A	+10.8%	+128
Criminal	Felony	F	622	▼	-8.3%	-56
	Capias	CA	291	A	+2.8%	+8
	Civil Violation	CV	34	▼	-22.7%	-10
	Show Cause	SC	25	▼	-35.9%	-14
	Total		2,280	A	2.5%	+56
Traffic	Infraction	I	5,428	▼	-1.6%	-86
- Harric	Misdemeanor	M	1,436	A	+35.3%	+375
	Capias	CA	38	A	+15.2%	+5
	Civil Violation	CV	36	A	+620.0%	+31
	Felony	F	27	A	+92.9%	+13
	Show Cause	SC	8		+60.0%	+3
	Total		6,973	A	5.1%	+341
Civil	Warrant in Debt	WD	599	A	+37.4%	+163
Civii	Unlawful Detainer	UD	300	▼	-23.7%	-93
	Garnishment	GA	285	A	+16.8%	+41
	Other	ОТ	95	▼	-20.8%	-25
	Preliminary Protective Order	PP	83	A	+9.2%	+7
	Protective Order	PO	72	A	+4.3%	+3
	Admin License	AL	43		+10.3%	+4
	Bond Forfeiture	BF	41	▼	-45.3%	-34
	Show Cause	SC	21	A	+162.5%	+13
	Detinue	DT	19	▼	-9.5%	-2
	Abstract	AJ	6	A	+20.0%	+1
	Impoundment	IM	5	▼	-73.7%	-14
	Tenants Assertion	TA	3		-	+3
	Interrogatory	IN	1	\leftrightarrow		-
	Overweight	OC	1	▼	-75.0%	-3
	Petition-Restore Arms	PR	1		-	+1
	Counter Claim	CC	0	▼	-100.0%	-1
	Restricted Operators License	RL	0	▼	-100.0%	-2
	Total		1,575	A	4.1%	+62
Civil	Mental Commitment	MC	390	▼	-8.2%	-35
Commitments	Temporary Detention Order	TD	27	▼	-62.5%	-45
Communents	Emergency Custody Order	EC	23	▼	-14.8%	-4
	Other	OT	1	▼	-80.0%	-4
	Total		441	▼	-16.6%	-88
	GRAND TOTAL		11,269	A	3.4%	+371
	•					

Category	Summary	Change	% Change	Absolute Change
Felony	649	A	-6.2%	-43
Garnishment	286	A	+16.7%	+41
General Civil	622	A	+35.2%	+162
Infraction/Civil Violation	5,499	A	-1.2%	-68
Involuntary Civil Commitments	1	▼	-80.0%	-4

^{*} Compared to same time period as previous year

^{**} Case Type Categories are defined in the 2017 Virginia Judicial Workload Assessment

January 2024 thru December 2024 Filings (Compared to January 2023 thru December 2023)			District: 28	FIPS: 520	
Landlord /Tenant	303	A	-22.9%	-90	
Misdemeanor	2,744	▼	+22.3%	+501	
Other	1,010	▼	-12.0%	-138	
Protective Orders	155	A	+6.9%	+10	
GRAND TOTAL	11 269	A	3.4%	+371	

Bristol

^{*} Compared to same time period as previous year

^{**} Case Type Categories are defined in the 2017 Virginia Judicial Workload Assessment

January 2024 thru December 2024 Filings (Compared to January 2023 thru December 2023)

Smyth
District: 28 FIPS: 173

2024 Overall GRAND TOTAL Distribution of Caseload Change* Percentage (%) of Caseload 2024 2023 8.3% +2,795 7.9% 8% 7.6% ▲ Criminal Criminal 1,813 +128 23,063 78% 18,066 14.8% ▲ +2,331 77.6% 78.3% Civil Civil 1,995 9% 22.7% +369 8.0% 8.7% 2024 Civil Commitments 5% -33 2023 1,189 -2.7% **T Civil Commitments** 6.0% 5.2% **GRAND TOTAL** 23,063 100% +2,795 13.8% ▲ **GRAND TOTAL** 100% 100%

Filings by Division & Code

Division	Case Type Description	Code	Summary	Change	% Change	Absolute Change
Criminal	Misdemeanor	M	1,107	A	+2.3%	+25
Criminal	Felony	F	414	A	+18.3%	+64
	Capias	CA	188	▼	-2.1%	-4
	Show Cause	SC	66	A	+94.1%	+32
	Civil Violation	CV	38	A	+40.7%	+11
	Total		1,813	A	7.6%	+128
Traffic	Infraction	I	12,705	A	+3.7%	+449
Traine	Misdemeanor	M	5,126	A	+55.7%	+1,833
	Capias	CA	136	A	+6.3%	+8
	Show Cause	SC	70	A	+55.6%	+25
	Felony	F	19	A	+90.0%	+9
	Civil Violation	CV	10_		+233.3%	+7
	Total		18,066	A	14.8%	+2,331
Civil	Warrant in Debt	WD	856	A	+58.8%	+317
CIVII	Garnishment	GA	556	A	+3.2%	+17
	Other	ОТ	185	A	+34.1%	+47
	Unlawful Detainer	UD	149	▼	-28.7%	-60
	Preliminary Protective Order	PP	78	A	+36.8%	+21
	Protective Order	PO	73	A	+49.0%	+24
	Admin License	AL	45	A	+40.6%	+13
	Detinue	DT	20	▼	-9.1%	-2
	Bond Forfeiture	BF	7	A	-	+7
	Abstract	AJ	6	▼	-40.0%	-4
	Show Cause	SC	6	A	+20.0%	+1
	Impoundment	IM	5	▼	-61.5%	-8
	Overweight	OC	3	\leftrightarrow		-
	Restricted Operators License	RL	2	A	+100.0%	+1
	Tenants Assertion	TA	2	A	+100.0%	+1
	Interrogatory	IN	1	▼	-50.0%	-1
	Petition-Restore Arms	PR	1	▼	-83.3%	-5
	Total		1,995	A	22.7%	+369
Civil	Mental Commitment	MC	953	A	+1.1%	+10
Commitments	Emergency Custody Order	EC	81	A	+22.7%	+15
	Temporary Detention Order	TD	81	▼	-31.4%	-37
	Other	ОТ	72	▼	-22.6%	-21
	Medical Emergency Temporary Detention Order	MT	2	A	+100.0%	+1
	Petition	PT	0	▼	-100.0%	-1
	Total		1,189	▼	-2.7%	-33
	GRAND TOTAL		23,063	A	13.8%	+2,795

Category	Summary	Change	% Change	Absolute Change
Felony	433	A	+20.3%	+73
Garnishment	557	▼	+3.0%	+16
General Civil	883	A	+54.6%	+312
Infraction/Civil Violation	12,756	A	+3.8%	+467

^{*} Compared to same time period as previous year

^{**} Case Type Categories are defined in the 2017 Virginia Judicial Workload Assessment

January 2024 thru December 2024 Filings (Compared to January			District: 28	Smyth FIPS: 173
Involuntary Civil Commitments	72	▼	-23.4%	-22
Landlord /Tenant	151	A	-28.1%	-59
Misdemeanor	6,235	A	+42.5%	+1,859
Other	1,825	A	+6.0%	+104
Protective Orders	151	A	+42.5%	+45
GRAND TOTAL	23 063		13.8%	+2 795

^{*} Compared to same time period as previous year

^{**} Case Type Categories are defined in the 2017 Virginia Judicial Workload Assessment

WashingtonDistrict: 28 FIPS: 191

January 2024 thru December 2024 Filings (Compared to January 2023 thru December 2023)

2024 Overall GRAND TOTAL Distribution of Cas		oad Change*			e*	Percentage (%) of Caseload		
19,699 -2,564	Criminal Traffic	2,592 14,233	13% 72%	3.4% ▲	+86 -2,887	Criminal Traffic	<u>2023</u> 11.3% 76.9%	2024 13.2% 72.3%
2024	Civil	2,567	13%	14.4% ▲	+323	Civil	10.1%	13.0%
2023	Civil Commitments	307	2%	-21.9% T	-86	Civil Commitments	1.8%	1.6%
	GRAND TOTAL	19,699	100%	-11.5% ▼	-2,564	GRAND TOTAL	100%	100%

Filings by Division & Code

Filings by Divisio	n & Code					
Division	Case Type Description	Code	Summary	Change	% Change	Absolute Change
Criminal	Misdemeanor	M	1,406	A	+11.3%	+143
Criminal	Felony	F	802	▼	-1.0%	-8
	Capias	CA	239	▼	-10.2%	-27
	Show Cause	SC	118	▼	-13.9%	-19
	Civil Violation	CV	27	▼	-10.0%	-3
	Total		2,592	A	3.4%	+86
Traffic	Infraction	I	12,459	▼	-17.1%	-2,562
Harrie	Misdemeanor	M	1,683	▼	-17.4%	-354
	Capias	CA	37	A	+131.3%	+21
	Show Cause	SC	27	A	+145.5%	+16
	Felony	F	26	▼	-13.3%	-4
	Civil Violation	CV	1	▼	-75.0%	-3
	Restricted Operators License	RL	0	▼	-100.0%	-1
	Total		14,233	▼	-16.9%	-2,887
Civil	Warrant in Debt	WD	1,209	A	+55.4%	+431
Civii	Garnishment	GA	683	▼	-2.6%	-18
	Other	OT	184	A	-6.1%	-12
	Unlawful Detainer	UD	173	▼	-31.3%	-79
	Protective Order	PO	92	A	+4.5%	+4
	Preliminary Protective Order	PP	91	▼	-5.2%	-5
	Detinue	DT	39	A	+129.4%	+22
	Admin License	AL	38	A	+15.2%	+5
	Impoundment	IM	29	A	+52.6%	+10
	Abstract	AJ	12	▼	-67.6%	-25
	Bond Forfeiture	BF	5	\leftrightarrow		-
	Petition-Restore Arms	PR	3	A	+50.0%	+1
	Show Cause	SC	3	▼	-40.0%	-2
	Overweight	OC	2	▼	-33.3%	-1
	Capias	CA	1	\leftrightarrow		-
	Interrogatory	IN	1	▼	-75.0%	-3
	Restricted Operators License	RL	1	▼	-50.0%	-1
	Tenants Assertion	TA	1	▼	-75.0%	-3
	Motion for Judgment	MJ	0	▼	-100.0%	-1
	Total		2,567	A	14.4%	+323
Civil	Temporary Detention Order	TD	165	▼	-17.9%	-36
Commitments	Emergency Custody Order	EC	142	▼	-24.9%	-47
	Medical Emergency Temporary Detention Order	MT	0	▼	-100.0%	-3
	Total		307	▼	-21.9%	-86
	GRAND TOTAL		19,699	▼	-11.5%	-2,564

Category	Summary	Change	% Change	Absolute Change
Felony	828	▼	-1.4%	-12
Garnishment	684	▼	-3.0%	-21
General Civil	1,261	A	+56.6%	+456
Infraction/Civil Violation	12,489	▼	-17.1%	-2,569

^{*} Compared to same time period as previous year

^{**} Case Type Categories are defined in the 2017 Virginia Judicial Workload Assessment

CPSS - GCMS CASELOAD STATISTICS OF THE January 2024 thru December 2024 Filings (Comp			Was District: 28	shington FIPS: 191
Landlord /Tenant	174	~	-32.0%	-82
Misdemeanor	3,090	▼	-6.4%	-213
Other	990	A	-11.0%	-122
Protective Orders	183	▼	-0.5%	-1

19,699

-11.5%

GRAND TOTAL

^{*} Compared to same time period as previous year

^{**} Case Type Categories are defined in the 2017 Virginia Judicial Workload Assessment

Buchanan

January 2024 thru December 2024 Filings (Compared to January 2023 thru December 2023)

District: 29 FIPS: 027

20	2024 Overall GRAND TOTAL Distribution of Case		Distribution of Caseload	d		Chang	e*	Percentage (%) of Caselo	Percentage (%) of Caseload	
		+524							2023	2024
	5,485	T 324	Criminal	963	18%	-2.6% T	-26	Criminal	19.9%	17.6%
	5, 105		Traffic	3,176	58%	21.0% ▲	+552	Traffic	52.9%	57.9%
20	24		Civil	1,316	24%	1.9% ▲	+25	Civil	26.0%	24.0%
20	23		Civil Commitments	30	1%	-47.4% ▼	-27	Civil Commitments	1.1%	0.5%
			GRAND TOTAL	5,485	100%	10.6% ▲	+524	GRAND TOTAL	100%	100%

Filings by Division & Code

Division	Case Type Description	Code	Summary	Change	% Change	Absolute Chang
Criminal	Misdemeanor	M	534	A	+0.6%	+
Criminai	Show Cause	SC	187	A	+152.7%	+11
	Felony	F	130	▼	-45.8%	-11
	Capias	CA	99	▼	-10.0%	-1
	Civil Violation	CV	13	▼	-61.8%	-2
	Total		963	▼	-2.6%	-2
Traffic	Infraction	I	2,057	A	+2.0%	+4
Hailic	Show Cause	SC	575	A	+299.3%	+43
	Misdemeanor	M	436	A	+8.5%	+3
	Capias	CA	103	A	+94.3%	+ 5
	Felony	F	4	▼	-42.9%	-
	Civil Violation	CV	1	A	-	+
	Restricted Operators License	RL	0	▼	-100.0%	
	Total		3,176	A	21.0%	+55
Civil	Warrant in Debt	WD	834	A	+19.3%	+1
	Garnishment	GA	231	▼	-24.0%	- 7
	Other	OT	85	A	-1.2%	
	Preliminary Protective Order	PP	43	A	+2.4%	-
	Protective Order	PO	29	▼	-31.0%	-
	Unlawful Detainer	UD	18	▼	-41.9%	-
	Bond Forfeiture	BF	17	▼	-50.0%	-
	Impoundment	IM	15	A	+50.0%	-
	Detinue	DT	13	A	+85.7%	-
	Abstract	AJ	8	▼	-11.1%	
	Admin License	AL	7	▼	-46.2%	
	Overweight	OC	7	A	+75.0%	-
	Motion for Judgment	MJ	4	A	-	-
	Show Cause	SC	3	▼	-70.0%	
	Tenants Assertion	TA	2			-
	Total		1,316	A	1.9%	+2
Civil	Temporary Detention Order	TD	19	▼	-45.7%	-1
ommitments	Emergency Custody Order	EC	11	▼	-50.0%	
	Total		30	▼	-47.4%	-2

Category	Summary	Change	% Change	Absolute Change
Felony	134	▼	-45.7%	-113
Garnishment	231	▼	-24.0%	-73
General Civil	859	A	+21.0%	+149
Infraction/Civil Violation	2,078	A	+1.1%	+23
Landlord /Tenant	20	A	-35.5%	-11
Misdemeanor	970	▼	+3.9%	+36
Other	1,121	A	+88.1%	+525
Protective Orders	72	▼	-14.3%	-12

^{*} Compared to same time period as previous year

^{**} Case Type Categories are defined in the 2017 Virginia Judicial Workload Assessment

Buchanan

January 2024 thru December 2024 Filings (Compared to January 2023 thru December 2023)

District: 29 FIPS: 027

GRAND TOTAL 5,485 ▲ 10.6% +524

^{*} Compared to same time period as previous year

Dickenson District: 29 FIPS: 051

January 2024 thru December 2024 Filings (Compared to January 2023 thru December 2023)

2024 Overall GRAND TOTAL	Distribution of Caseload			Change	e*	Percentage (%) of Caselo	centage (%) of Caseload			
-376						<u></u>	2023	2024		
2,294	Criminal	721	31%	9.9% ▲	+65	Criminal	24.6 %	31.4%		
	Traffic	717	31%	-42.3% ▼	-526	Traffic	46.6%	31.3%		
2024	Civil	689	30%	15.6% ▲	+93	Civil	22.3%	30.0%		
2023	Civil Commitments	167	7%	-4.6% ▼	-8	Civil Commitments	6.6%	7.3%		
	GRAND TOTAL	2,294	100%	-14.1% ▼	-376	GRAND TOTAL	100%	100%		

Filings by Division & Code

Division	Case Type Description	Code	Summary	Change	% Change	Absolute Change
Criminal	Misdemeanor	M	402	A	+10.4%	+38
Criminai	Felony	F	229	A	+16.8%	+33
	Capias	CA	73	A	+10.6%	+7
	Show Cause	SC	10	▼	-41.2%	-7
	Civil Violation	CV	5	▼	-58.3%	-7
	Restricted Operators License	RL	2	A .	+100.0%	+1
	Total		721	A	9.9%	+65
Traffic	Infraction	I	552	▼	-45.1%	-453
Haine	Misdemeanor	M	149	▼	-29.7%	-63
	Capias	CA	14	▼	-36.4%	-8
	Felony	F	1	▼	-50.0%	-1
	Show Cause	SC	1_		-50.0%	-1
	Total		717	▼	-42.3%	-526
Civil	Warrant in Debt	WD	317	A	+31.0%	+75
CIVII	Garnishment	GA	148	A	+16.5%	+21
	Show Cause	SC	83	A	+937.5%	+75
	Other	OT	46	▼	-30.3%	-20
	Unlawful Detainer	UD	28	▼	-28.2%	-11
	Protective Order	PO	24	▼	-22.6%	-7
	Preliminary Protective Order	PP	17	▼	-15.0%	-3
	Impoundment	IM	14	▼	-62.2%	-23
	Detinue	DT	5	▼	-64.3%	-9
	Admin License	AL	3	▼	-72.7%	-8
	Interrogatory	IN	1	\leftrightarrow		-
	Overweight	OC	1	A	-	+1
	Petition-Restore Arms	PR	1	A	-	+1
	Restricted Operators License	RL	1	A	-	+1
	Total		689	A	15.6%	+93
Civil	Mental Commitment	MC	105	A	+29.6%	+24
Commitments	Temporary Detention Order	TD	41	▼	-29.3%	-17
Committee its	Emergency Custody Order	EC	17	▼	-45.2%	-14
	Other	ОТ	4	▼	-20.0%	-1
	Total		167	▼	-4.6%	-8
					-14.1%	-376

Category	Summary	Change	% Change	Absolute Change
Felony	230	▼	+16.2%	+32
Garnishment	149	A	+16.4%	+21
General Civil	329	A	+21.4%	+58
Infraction/Civil Violation	558	_	-45.1%	-459
Involuntary Civil Commitments	4	▼	-20.0%	-1
Landlord /Tenant	28	▼	-28.2%	-11
Misdemeanor	554	_	-4.0%	-23
Other	401	A	+4.4%	+17

^{*} Compared to same time period as previous year

^{**} Case Type Categories are defined in the 2017 Virginia Judicial Workload Assessment

DickensonDistrict: 29 FIPS: 051

January 2024 thru December 2024 Filings (Compared to January 2023 thru December 2023)

 Protective Orders
 41
 ▼ -19.6%
 -10.6%

 GRAND TOTAL
 2,294
 ▼ -14.1%
 -376

^{*} Compared to same time period as previous year

^{**} Case Type Categories are defined in the 2017 Virginia Judicial Workload Assessment

January 2024 thru December 2024 Filings (Compared to January 2023 thru December 2023)

Russell
29 FIPS: 167

District: 29 FIPS: 167

ge (%) of Caseload

2023 2024



Filings by Division & Code

Division	Case Type Description	Code	Summary	Change	% Change	Absolute Change
Criminal	Misdemeanor	M	620	A	+11.5%	+64
Criminal	Felony	F	282	▼	-25.4%	-96
	Show Cause	SC	269	▼	-1.8%	-5
	Capias	CA	109	▼	-8.4%	-10
	Civil Violation	CV	25	A	+92.3%	+12
	Total		1,305	▼	-2.6%	-35
Traffic	Infraction	I	1,478	▼	-25.4%	-502
Hairic	Show Cause	SC	799	▼	-13.3%	-123
	Misdemeanor	M	466	▼	-0.2%	-1
	Capias	CA	91	A	+12.3%	+10
	Felony	F	27	A	+80.0%	+12
	Civil Violation	CV	9	A	+50.0%	+3
	Restricted Operators License	RL	4	A	+33.3%	+1
	Motion	MO	1	A	-	+1
	Total		2,875	▼	-17.2%	-599
Civil	Warrant in Debt	WD	949	A	+43.4%	+287
CIVII	Garnishment	GA	326	A	+1.2%	+4
	Other	ОТ	122	A	+15.1%	+16
	Preliminary Protective Order	PP	71	A	+34.0%	+18
	Unlawful Detainer	UD	64	▼	-15.8%	-12
	Bond Forfeiture	BF	52	▼	-11.9%	-7
	Protective Order	PO	31	A	+72.2%	+13
	Detinue	DT	15	A	+25.0%	+3
	Admin License	AL	14	A	+40.0%	+4
	Overweight	OC	13	▼	-13.3%	-2
	Impoundment	IM	10	A	+42.9%	+3
	Abstract	AJ	5	▼	-54.5%	-6
	Interrogatory	IN	4	A	+100.0%	+2
	Petition-Restore Arms	PR	3	A	+200.0%	+2
	Show Cause	SC	1	▼	-66.7%	-2
	Tenants Assertion	TA	1	_	-	+1
	Counter Claim	CC	0	▼	-100.0%	-1
	Motion for Judgment	MJ	0		-100.0%	-1
	Total		1,681		23.7%	+322
Civil	Mental Commitment	MC	252	▼	-28.4%	-100
Commitments	Temporary Detention Order	TD	46	▼	-17.9%	-10
Commitments	Emergency Custody Order	EC	34	A	+6.3%	+2
	Other	OT	11	A	+57.1%	+4
	Total		343	▼	-23.3%	-104
	GRAND TOTAL		6,204	▼	-6.3%	-416

Category	Summary	Change	% Change	Absolute Change
Felony	309	A	-21.4%	-84
Garnishment	330	A	+1.9%	+6
General Civil	980	A	+44.3%	+301

^{*} Compared to same time period as previous year

^{**} Case Type Categories are defined in the 2017 Virginia Judicial Workload Assessment

January 2024 thru December 2024 Filings (Compared to January 2023 thru December 2023)		District: 29	FIPS: 167	
Infraction/Civil Violation	1,525	A	-24.3%	-489
Involuntary Civil Commitments	11	A	+57.1%	+4
Landlord /Tenant	65	A	-14.5%	-11
Misdemeanor	1,090	A	+6.2%	+64
Other	1,792	A	-11.7%	-238
Protective Orders	102	A	+43.7%	+31

6,204

CPSS - GCMS CASELOAD STATISTICS OF THE GENERAL DISTRICT COURTS

GRAND TOTAL

Russell

-416

-6.3%


^{*} Compared to same time period as previous year

^{**} Case Type Categories are defined in the 2017 Virginia Judicial Workload Assessment

Tazewell

January 2024 thru December 2024 Filings (Compared to January 2023 thru December 2023)

District: 29 FIPS: 185



Filings by Division & Code

Division	Case Type Description	Code	Summary	Change	% Change	Absolute Change
Criminal	Misdemeanor	M	1,599	▼	-4.7%	-78
Criminal	Felony	F	517	▼	-11.6%	-68
	Capias	CA	247	▼	-3.1%	-8
	Civil Violation	CV	95	▼	-18.8%	-22
	Show Cause	SC	53	A	+3.9%	+2
	Restricted Operators License	RL	2		_	+2
	Total		2,513	▼	-6.4%	-172
Traffic	Infraction	I	3,958	A	+3.0%	+116
Haine	Misdemeanor	M	905	A	+2.3%	+20
	Capias	CA	65	A	+22.6%	+12
	Felony	F	14	▼	-48.1%	-13
	Show Cause	SC	10	A	+100.0%	+5
	Civil Violation	CV	4	A	+300.0%	+3
	Restricted Operators License	RL	2	\leftrightarrow		-
	Total		4,958	A	3.0%	+143
Civil	Warrant in Debt	WD	985	A	+30.3%	+229
CIVII	Garnishment	GA	537	▼	-3.8%	-21
	Unlawful Detainer	UD	223	▼	-9.0%	-22
	Other	OT	211	▼	-0.9%	-2
	Bond Forfeiture	BF	84	▼	-20.0%	-21
	Preliminary Protective Order	PP	81	A	+20.9%	+14
	Detinue	DT	78	▼	-31.6%	-36
	Protective Order	PO	42	A	+75.0%	+18
	Impoundment	IM	34	▼	-35.8%	-19
	Admin License	AL	26	▼	-35.0%	-14
	Abstract	AJ	12	\leftrightarrow		-
	Interrogatory	IN	8	▼	-42.9%	-6
	Show Cause	SC	6	▼	-25.0%	-2
	Petition-Restore Arms	PR	3	\leftrightarrow		-
	Motion for Judgment	MJ	2	▼	-77.8%	-7
	Counter Claim	CC	1	▼	-50.0%	-1
	Petition to Require Blood Test	BT	1	A	-	+1
	Tenants Assertion	TA	1	▼	-75.0%	-3
	Overweight	ОС	0		-100.0%	-1
	Total		2,335		4.8%	+107
Civil	Temporary Detention Order	TD	83	▼	-7.8%	-7
Commitments	Emergency Custody Order	EC	53	A	+23.3%	+10
	Medical Emergency Temporary Detention Order	MT	1	\leftrightarrow		-
	Mental Commitment	MC	1		-66.7%	-2
	Total		138	A	0.7%	+1
	GRAND TOTAL		9,944	A	0.8%	+79

Category	Summary	Change	% Change	Absolute Change
Felony	531	▼	-13.2%	-81
Garnishment	545	▼	-4.7%	-27
General Civil	1,077	▼	+20.1%	+180

^{*} Compared to same time period as previous year

^{**} Case Type Categories are defined in the 2017 Virginia Judicial Workload Assessment

Tazewell District: 29 FIPS: 185

January 2024 thru December	2024 Fillings (Compared to January	2023 thru December 2023)	

GRAND TOTAL	9,944	A	0.8%	+79
Protective Orders	123	A	+35.2%	+32
Other	879	_	-4.4%	-40
Misdemeanor	2,508	A	-2.2%	-56
Landlord /Tenant	224	▼	-10.0%	-25
Infraction/Civil Violation	4,057	A	+2.4%	+96
T ((C'.')) (')	4.057		2.404	

^{*} Compared to same time period as previous year

January 2024 thru December 2024 Filings (Compared to January 2023 thru December 2023)

District: 30 FIPS: 105

Lee

2024 Overall GRAND TOTAL Distribution of Caseload Change* Percentage (%) of Caseload 2023 21.8% <u>2024</u> -158 19% Criminal Criminal 19.0% 984 -15.3% **▼** -178 5,181 60% 60.4% 3,131 -4.2% **T** -136 61.2% Civil Civil 1,009 19% 19.7% ▲ +166 15.8% 19.5% 2024 **Civil Commitments** 1% -14.9% **▼** 2023 -10 **Civil Commitments** 1.3% 1.1% 57 **GRAND TOTAL** 5,181 100% -158 -3.0% **▼ GRAND TOTAL** 100% 100%

Filings by Division & Code

Division	Case Type Description	Code	Summary	Change	% Change	Absolute Change
Criminal	Misdemeanor	M	607	▼	-11.8%	-81
Criminai	Felony	F	248		-13.6%	-39
	Capias	CA	70		-26.3%	-25
	Show Cause	SC	42		-33.3%	-21
	Civil Violation	CV	16		-42.9%	-12
	Restricted Operators License	RL	1	\leftrightarrow		-
	Total		984	▼	-15.3%	-178
Traffic	Infraction	I	2,532		-5.7%	-154
Haine	Misdemeanor	M	533		+4.7%	+24
	Capias	CA	30		-11.8%	-4
	Show Cause	SC	25		+4.2%	+1
	Felony	F	8		-27.3%	-3
	Restricted Operators License	RL	2	\leftrightarrow		-
	Civil Violation	CV	1	\leftrightarrow		_
	Total		3,131	▼	-4.2%	-136
Civil	Warrant in Debt	WD	447	A	+63.1%	+173
CIVII	Garnishment	GA	197	▼	-5.3%	-11
	Other	OT	122	A	+22.0%	+22
	Unlawful Detainer	UD	78	▼	-10.3%	-9
	Preliminary Protective Order	PP	71	A	+31.5%	+17
	Protective Order	PO	54		+8.0%	+4
	Detinue	DT	10	▼	-23.1%	-3
	Admin License	AL	5	A	+66.7%	+2
	Impoundment	IM	5	▼	-16.7%	-1
	Show Cause	SC	5	▼	-61.5%	-8
	Capias	CA	4		+300.0%	+3
	Interrogatory	IN	4		+300.0%	+3
	Overweight	OC	3		-85.0%	-17
	Restricted Operators License	RL	2	A	-	+2
	Motion for Judgment	MJ	1	▼	-66.7%	-2
	Tenants Assertion	TA	1	\leftrightarrow		-
	Abstract	AJ	0	▼	-100.0%	-5
	Petition-Restore Arms	PR	0		-100.0%	-4
	Total		1,009		19.7%	+166
Civil	Emergency Custody Order	EC	36		-7.7%	-3
Commitments	Temporary Detention Order	TD	21		-22.2%	-6
	Medical Emergency Custody Order	ME	0	· · · · · · · · · · · · · · · · · · ·	-100.0%	-1
	Total		57	▼	-14.9%	-10
	GRAND TOTAL		5,181	▼	-3.0%	-158

Category	Summary	Change	% Change	Absolute Change
Felony	256	V	-14.1%	-42
Garnishment	201	^	-3.8%	-8
General Civil	464	▼	+54.7%	+164
Infraction/Civil Violation	2,552	▼	-6.7%	-183

^{*} Compared to same time period as previous year

^{**} Case Type Categories are defined in the 2017 Virginia Judicial Workload Assessment

January 2024 thru December 2024 Filings (Compared to January	ru December 2024 Filings (Compared to January 2023 thru December 2023) District:			
Landlord /Tenant	79	~	-10.2%	-9
Misdemeanor	1,145	A	-4.6%	-55
Other	359	A	-11.4%	-46
Protective Orders	125	A	+20.2%	+21
GRAND TOTAL	5,181	▼	-3.0%	-158

^{*} Compared to same time period as previous year

^{**} Case Type Categories are defined in the 2017 Virginia Judicial Workload Assessment

Scott District: 30 FIPS: 169

January 2024 thru December 2024 Filings (Compared to January 2023 thru December 2023)

2024 Overall GRAND TOTAL	Distribution of Caseload			Change*		Percentage (%) of Caseload		
7,693 +788	Criminal Traffic	1,267 5,591	16% 73%	0.5% ▲ 13.6% ▲	+6 +670	Criminal Traffic	<u>2023</u> 18.3% 71.3%	2024 16.5% 72.7%
2024	Civil Civil Commitments	795 40	10%	13.6% ▲ 73.9% ▲	+95 +17	Civil Civil Commitments	10.1% 0.3%	10.3% 0.5%
2023	GRAND TOTAL	7,693	100%	11.4% ▲	+788	GRAND TOTAL	100%	100%

Filings by Division & Code

Division	Case Type Description	Code	Summary	Change	% Change	Absolute Change
Criminal	Misdemeanor	M	740	A	+2.4%	+17
Criminai	Felony	F	390	A	+4.6%	+17
	Capias	CA	71	▼	-18.4%	-16
	Civil Violation	CV	33	A	+13.8%	+4
	Show Cause	SC	33	▼	-28.3%	-13
	Restricted Operators License	RL	0	▼	-100.0%	-3
	Total		1,267	A	0.5%	+6
Traffic	Infraction	I	4,624	A	+18.2%	+711
Harric	Misdemeanor	M	918	▼	-0.5%	-5
	Capias	CA	18	▼	-40.0%	-12
	Show Cause	SC	17	▼	-34.6%	-9
	Felony	F	9	▼	-59.1%	-13
	Civil Violation	CV	5	▼	-28.6%	-2
	Total		5,591	A	13.6%	+670
Civil	Warrant in Debt	WD	376	A	+44.6%	+116
Civii	Garnishment	GA	241	A	+24.2%	+47
	Other	OT	53	▼	-35.4%	-29
	Unlawful Detainer	UD	42	▼	-30.0%	-18
	Preliminary Protective Order	PP	31	▼	-26.2%	-11
	Admin License	AL	13	A	+44.4%	+4
	Detinue	DT	12	A	+140.0%	+7
	Protective Order	PO	11	▼	-31.3%	-5
	Impoundment	IM	5	▼	-54.5%	-6
	Restricted Operators License	RL	5	▼	-37.5%	-3
	Abstract	AJ	3	A	+200.0%	+2
	Overweight	OC	2	▼	-33.3%	-1
	Petition-Restore Arms	PR	1	A	-	+1
	Emergency Substantial Risk Order	SR	0	▼	-100.0%	-1
	Interrogatory	IN	0	▼	-100.0%	-5
	Show Cause	SC	0		-100.0%	-3
	Total		795	A	13.6%	+95
Civil	Emergency Custody Order	EC	21	A	+50.0%	+7
Commitments	Temporary Detention Order	TD	18	A	+100.0%	+9
	Mental Commitment	MC	1		-	+1
	Total		40	A	73.9%	+17
	GRAND TOTAL		7,693	A	11.4%	+788

Category	Summary	Change	% Change	Absolute Change
Felony	399	▼	+1.0%	+4
Garnishment	241	▼	+21.1%	+42
General Civil	393	A	+42.9%	+118
Infraction/Civil Violation	4,664	▼	+18.0%	+712
Landlord /Tenant	42	▼	-30.0%	-18
Misdemeanor	1,663	▼	+0.4%	+6
New to Workload Study	0	▼	-100.0%	-1

^{*} Compared to same time period as previous year

^{**} Case Type Categories are defined in the 2017 Virginia Judicial Workload Assessment

January 2024 thru December 2024 Filings (Compared to January 2	2023 thru December 2023)		District: 30	FIPS: 169
Other Protective Orders	249 42	A	-19.2% -27.6%	-59 -16
GRAND TOTAL	7 693	<u> </u>	11.4%	+788

Scott

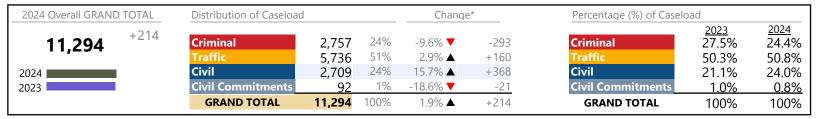
^{*} Compared to same time period as previous year

^{**} Case Type Categories are defined in the 2017 Virginia Judicial Workload Assessment

January 2024 thru December 2024 Filings (Compared to January 2023 thru December 2023)

Wise

District: 30 FIPS: 195



Filings by Division & Code

Division	Case Type Description	Code	Summary	Change	% Change	Absolute Change
Criminal	Misdemeanor	M	1,789	▼	-2.9%	-54
Criminal	Felony	F	410	▼	-27.4%	-155
	Capias	CA	336	▼	-12.7%	-49
	Show Cause	SC	196	▼	-13.3%	-30
	Civil Violation	CV	26	▼	-16.1%	-5
	Total		2,757	▼	-9.6%	-293
Traffic	Infraction	I	4,219	A	+5.1%	+205
Hairic	Misdemeanor	M	1,378	▼	-1.2%	-17
	Show Cause	SC	67	▼	-17.3%	-14
	Capias	CA	56	▼	-17.6%	-12
	Felony	F	15	▼	-11.8%	-2
	Civil Violation	CV	1	\leftrightarrow		
	Total		5,736	A	2.9%	+160
Civil	Warrant in Debt	WD	1,089	A	+51.0%	+368
CIVII	Garnishment	GA	720	A	+5.1%	+35
	Other	OT	291	▼	-8.8%	-28
	Unlawful Detainer	UD	269	▼	-0.4%	-1
	Preliminary Protective Order	PP	104	A	+10.6%	+10
	Protective Order	PO	100	A	+47.1%	+32
	Admin License	AL	31	A	+29.2%	+7
	Detinue	DT	23	▼	-41.0%	-16
	Show Cause	SC	23	▼	-11.5%	-3
	Impoundment	IM	18	▼	-55.0%	-22
	Bond Forfeiture	BF	7	▼	-65.0%	-13
	Interrogatory	IN	7	A	-	+7
	Motion for Judgment	MJ	7	A	+40.0%	+2
	Abstract	AJ	6	A	-	+6
	Tenants Assertion	TA	6	A	+200.0%	+4
	Overweight	OC	3	▼	-72.7%	-8
	Restricted Operators License	RL	3	▼	-25.0%	-1
	Counter Claim	CC	1	A	-	+1
	Petition-Restore Arms	PR	1	▼	-50.0%	-1
	Capias	CA	0	▼	-100.0%	-11
	Total		2,709	A	15.7%	+368
Civil	Emergency Custody Order	EC	52	▼	-8.8%	-5
Commitments	Temporary Detention Order	TD	36	▼	-2.7%	-1
Committeetts	Medical Emergency Temporary Detention Order	MT	2	A	-	+2
	Medical Emergency Custody Order	ME	1	A	-	+1
	Other	OT	1	A	-	+1
	Mental Commitment	MC	0	▼	-100.0%	-18
	Petition	PT	0	▼	-100.0%	-1
	Total		92	▼	-18.6%	-21
	GRAND TOTAL		11,294	A	1.9%	+214

^{*} Compared to same time period as previous year

^{**} Case Type Categories are defined in the 2017 Virginia Judicial Workload Assessment

January 2024 thru December 2024 Filings (Compared to January 2023 thru December 2023)

Wise District: 30 FIPS: 195

Filings by Major Case Category** Category Summary % Change **Absolute Change** Change Felony 425 -27.0% -157 Garnishment 727 ▲ +6.1% +42 General Civil 1,148 +39.8% +327 Infraction/Civil Violation 4,249 +4.7% +192 **Involuntary Civil Commitments** 1 0 Landlord /Tenant 275 ▲ +1.1% +3 Misdemeanor 3,170 -2.2% -72 Other 1,095 -163 -13.0% 204 **Protective Orders** +25.9% +42 **GRAND TOTAL** 11,294 1.9% +214

^{*} Compared to same time period as previous year

^{**} Case Type Categories are defined in the 2017 Virginia Judicial Workload Assessment

Prince William

January 2024 thru December 2024 Filings (Compared to January 2023 thru December 2023)

District: 31 FIPS: 153

2024 Overall GRAND TOTAL	Distribution of Caseload			Change*		Percentage (%) of Caselo	Percentage (%) of Caseload		
120,221 +10,926	Criminal	18,544	15%	2.4% ▲	+429	Criminal	2023 16.6%	2024 15.4%	
120,221	Traffic	70,266	58%	10.0% ▲	+6,368	Traffic	58.5%	58.4%	
2024	Civil	30,290	25%	15.5% ▲	+4,059	Civil	24.0%	25.2%	
2023	Civil Commitments	1,121	1%	6.7% ▲	+70	Civil Commitments	1.0%	0.9%	
	GRAND TOTAL	120,221	100%	10.0% ▲	+10,926	GRAND TOTAL	100%	100%	

Filings by Division & Code

Division	Case Type Description	Code	Summary	Change	% Change	Absolute Change
Criminal	Misdemeanor	M	9,622	A	+2.0%	+186
Cililina	Felony	F	4,282	▼	-7.6%	-351
	Capias	CA	3,247	A	+19.0%	+518
	Show Cause	SC	873	A	+11.6%	+91
	Civil Violation	CV	519	▼	-3.0%	-16
	Restricted Operators License	RL	1	A	-	+1
	Total	-	18,544	A	2.4%	+429
Traffic	Infraction	I	57,464	A	+11.0%	+5,692
Traffic	Misdemeanor	M	11,986	A	+4.3%	+495
	Civil Violation	CV	219	A	+59.9%	+82
	Felony	F	218	A	+17.8%	+33
	Capias	CA	187	A	+12.0%	+20
	Other	0	118	_	+100.0%	+59
	Show Cause	SC	53	▼	-14.5%	-9
	Restricted Operators License	RL	21	▼	-16.0%	-4
	Total	112	70,266	<u> </u>	10.0%	+6,368
61 11	Warrant in Debt	WD	13,288	A	+35.2%	+3,460
Civil	Garnishment	GA	7,757	_	+7.8%	+560
	Unlawful Detainer	UD	4,889	7	+3.5%	+164
	Admin License	AL	4,869 919	-	-5.8%	-57
	Other	OT	571	Ť	-4.7%	-28
	Zoning Violation	ZO		¥	-10.8%	-63
	Show Cause	SC	523	<u> </u>	-4.2%	-22
	Preliminary Protective Order	PP	497	•	+2.2%	+10
	Protective Order	PO	458	A	+10.9%	+38
			387	A		
	Interrogatory	IN AJ	373	A	+5.4%	+19 +41
	Abstract		251	A	+19.5%	
	Impoundment	IM	160	<u> </u>	+8.1%	+12
	Overweight	OC	57		-18.6%	-13
	Detinue	DT	46	<u> </u>	-22.0%	-13
	Tenants Assertion	TA	31	▼	-6.1%	-2
	Counter Claim	CC	30		-38.8%	-19
	Motion for Judgment	MJ	14	▼	-50.0%	-14
	Capias	CA	12	▼	-42.9%	-9
	Motor Carrier	MC	10	▼	-23.1%	-3
	Petition-Restore Arms	PR	7	▼	-12.5%	-1
	Bond Forfeiture	BF	5	\Leftrightarrow		-
	Petition to Require Blood Test	BT	2	A	-	+2
	Third Party Claim	TH	2	A	+100.0%	+1
	Restricted Operators License	RL	1	▼	-75.0%	-3
	Mechanic's Lien	ML	0		-100.0%	-1
	Total		30,290	A	15.5%	+4,059
Civil	Temporary Detention Order	TD	530	A	+5.2%	+26
Commitments	Mental Commitment	MC	457	A	+23.2%	+86
Communents	Emergency Custody Order	EC	114	▼	-26.9%	-42
	Petition	PT	16	A	+220.0%	+11
	Medical Emergency Custody Order	ME	2	▼	-66.7%	-4
	Medical Emergency Temporary Detention Order	MT	2	▼	-71.4%	-5
	Other	ОТ	0	▼	-100.0%	-2
	Total		1,121	A		+70

^{*} Compared to same time period as previous year

^{**} Case Type Categories are defined in the 2017 Virginia Judicial Workload Assessment

Prince William
District: 31 FIPS: 153

January 2024 thru December 2024 Filings (Compared to January 2023 thru December 2023)

	Summary	Change	% Change	Absolute Change
GRAND TOTAL	120,221	A	10.0%	+10,926
Filings by Major Case Category**				
Category	Summary	Change	% Change	Absolute Change
Felony	4,500	A	-6.6%	-318
Garnishment	8,130	A	+7.7%	+579
General Civil	13,702	▼	+33.7%	+3,450
Infraction/Civil Violation	58,387	A	+11.0%	+5,801
Involuntary Civil Commitments	16	A	+128.6%	+9
Landlord /Tenant	4,920	▼	+3.4%	+162
Misdemeanor	22,154	A	+2.8%	+612
Other	7,567	A	+8.3%	+583
Protective Orders	845	A	+6.0%	+48
GRAND TOTAL	120,221	A	10.0%	+10,926


^{*} Compared to same time period as previous year

^{**} Case Type Categories are defined in the 2017 Virginia Judicial Workload Assessment

Accomack

January 2024 thru December 2024 Filings (Compared to January 2023 thru December 2023)

District: 32 FIPS: 001



Filings by Division & Code

Division	Case Type Description	Code	Summary	Change	% Change	Absolute Change
Criminal	Misdemeanor	M	825	A	+19.2%	+133
Criminal	Felony	F	237	▼	-3.3%	-8
	Show Cause	SC	67	▼	-10.7%	-8
	Capias	CA	56	▼	-18.8%	-13
	Civil Violation	CV	23		+9.5%	+2
	Total		1,208	A	9.6%	+106
Traffic	Infraction	I	7,937	A	+11.0%	+785
Trairie	Misdemeanor	M	2,753	A	+39.7%	+783
	Capias	CA	55	▼	-1.8%	-1
	Felony	F	21	A	+23.5%	+4
	Show Cause	SC	21	A	+40.0%	+6
	Civil Violation	CV	2		+100.0%	+1
	Total		10,789	A	17.1%	+1,578
Civil	Warrant in Debt	WD	1,239	▼	-2.1%	-26
CIVII	Garnishment	GA	1,135	A	+0.6%	+7
	Unlawful Detainer	UD	173	▼	-19.9%	-43
	Other	ОТ	132	A	+1.5%	+2
	Detinue	DT	97	A	+10.2%	+9
	Preliminary Protective Order	PP	49	▼	-12.5%	-7
	Protective Order	РО	40	▼	-32.2%	-19
	Admin License	AL	29	▼	-3.3%	-1
	Abstract	AJ	25	▼	-24.2%	-8
	Impoundment	IM	14	\leftrightarrow		_
	Overweight	OC	10	▼	-80.4%	-41
	Counter Claim	CC	3	▼	-57.1%	-4
	Capias	CA	2	A	_	+2
	Interrogatory	IN	2	▼	-33.3%	-1
	Motion for Judgment	MJ	2	A	-	+2
	Tenants Assertion	TA	2	\leftrightarrow		
	Restricted Operators License	RL	1	▼	-50.0%	-1
	Show Cause	SC	1	\leftrightarrow		-
	Third Party Claim	TH	0	▼	-100.0%	-2
	Total		2,956	▼	-4.2%	-131
Civil	Temporary Detention Order	TD	59	▼	-3.3%	-2
Commitments	Emergency Custody Order	EC	26	A	+23.8%	+5
Commitments	Medical Emergency Temporary Detention Order	MT	1	A	-	+1
	Mental Commitment	MC	0	▼	-100.0%	-1
	Total		86	A	3.6%	+3
	GRAND TOTAL	1	15,039	A	11.5%	+1,556

Category	Summary	Change	% Change	Absolute Change
Felony	258	A	-1.5%	-4
Garnishment	1,137	▼	+0.5%	+6
General Civil	1,347	A	-1.0%	-14
Infraction/Civil Violation	7,972	A	+10.3%	+747

^{*} Compared to same time period as previous year

^{**} Case Type Categories are defined in the 2017 Virginia Judicial Workload Assessment

CPSS - GCMS CASELOAD STATISTICS OF THE GENERAL DISTRICT COURTS January 2024 thru December 2024 Filings (Compared to January 2023 thru December 2023)

Accomack
District: 32 FIPS: 001

Landlord /Tenant	175	▼	-19.7%	-43
Misdemeanor	3,579	A	+34.3%	+915
Other	482	A	-4.9%	-25
Protective Orders	89	▼	-22.6%	-26
GRAND TOTAL	15,039	A	11.5%	+1,556

^{*} Compared to same time period as previous year

^{**} Case Type Categories are defined in the 2017 Virginia Judicial Workload Assessment

Northampton
District: 32 FIPS: 131

January 2024 thru December 2024 Filings (Compared to January 2023 thru December 2023)

2024 Overall GRAND TOTAL Distribution of Caseload Change* Percentage (%) of Caseload 2023 2.5% 2024 +926 2% 2.2% Criminal -6.2% **▼** Criminal 680 -45 30,298 95% 95.0% 28,769 3.9% ▲ +1,08194.3% Civil Civil 831 3% -8.8% **T** -80 3.1% 2.7% 2024 **Civil Commitments** 0% -62.5% **T** 2023 -30 **Civil Commitments** 0.2% 0.1% 18 **GRAND TOTAL** 30,298 100% 3.2% ▲ +926 **GRAND TOTAL** 100% 100%

Filings by Division & Code

Division	Case Type Description	Code	Summary	Change	% Change	Absolute Change
Criminal	Misdemeanor	M	430	▼	-8.9%	-42
Criminal	Felony	F	159	A	+1.9%	+3
	Show Cause	SC	35	▼	-18.6%	-8
	Civil Violation	CV	29	A	+190.0%	+19
	Capias	CA	27	▼	-38.6%	-17
	Total		680	▼	-6.2%	-45
Traffic	Infraction	I	23,969	A	+3.7%	+858
Hailic	Misdemeanor	M	4,681	A	+5.3%	+237
	Capias	CA	83	▼	-17.0%	-17
	Show Cause	SC	26	A	+36.8%	+7
	Felony	F	10	▼	-28.6%	-4
	Total	-	28,769	A	3.9%	+1,081
Civil	Warrant in Debt	WD	352	▼	-1.7%	-6
CIVII	Garnishment	GA	281	▼	-9.9%	-31
	Unlawful Detainer	UD	71	▼	-4.1%	-3
	Other	ОТ	52	▼	-35.0%	-28
	Admin License	AL	20	▼	-9.1%	-2
	Preliminary Protective Order	PP	20	A	+81.8%	+9
	Protective Order	PO	17	A	+41.7%	+5
	Detinue	DT	6	\leftrightarrow		-
	Abstract	AJ	5	▼	-72.2%	-13
	Impoundment	IM	5	▼	-54.5%	-6
	Interrogatory	IN	2	▼	-50.0%	-2
	Bond Forfeiture	BF	0	▼	-100.0%	-1
	Overweight	OC	0	▼	-100.0%	-1
	Show Cause	SC	0	▼	-100.0%	-1
	Total		831	▼	-8.8%	-80
Civil	Temporary Detention Order	TD	12	▼	-65.7%	-23
Commitments	Emergency Custody Order	EC	6	▼	-45.5%	-5
-ominitalients	Mental Commitment	MC	0	▼	-100.0%	-1
	Other	ОТ	0	▼	-100.0%	-1
	Total		18	▼	-62.5%	-30
	GRAND TOTAL		30,298		3.2%	+926

Category	Summary	Change	% Change	Absolute Change
Felony	169	▼	-0.6%	-1
Garnishment	283	▼	-10.4%	-33
General Civil	361	▼	-2.2%	-8
Infraction/Civil Violation	23,998	A	+3.8%	+876
Involuntary Civil Commitments	0	▼	-100.0%	-1
Landlord /Tenant	71	▼	-4.1%	-3
Misdemeanor	5,111	▼	+4.0%	+195
Other	268	▼	-29.7%	-113
Protective Orders	37	A	+60.9%	+14

^{*} Compared to same time period as previous year

^{**} Case Type Categories are defined in the 2017 Virginia Judicial Workload Assessment

NorthamptonDistrict: 32 FIPS: 131

January 2024 thru December 2024 Filings (Compared to January 2023 thru December 2023)

^{*} Compared to same time period as previous year

^{**} Case Type Categories are defined in the 2017 Virginia Judicial Workload Assessment